Feodor F. Dragan

Abdulhakeem Mohammed

Algorithmic Research Laboratory, Department of Computer Science, Kent State University, Kent, OH, USA

received 15th Feb. 2018, accepted 20th Feb. 2019.

Slimness of a graph measures the local deviation of its metric from a tree metric. In a graph G = (V, E), a geodesic triangle $\Delta(x, y, z)$ with $x, y, z \in V$ is the union $P(x, y) \cup P(x, z) \cup P(y, z)$ of three shortest paths connecting these vertices. A geodesic triangle $\Delta(x, y, z)$ is called δ -slim if for any vertex $u \in V$ on any side P(x, y) the distance from u to $P(x, z) \cup P(y, z)$ is at most δ , i.e. each path is contained in the union of the δ -neighborhoods of two others. A graph G is called δ -slim, if all geodesic triangles in G are δ -slim. The smallest value δ for which G is δ -slim is called the slimness of G. In this paper, using the layering partition technique, we obtain sharp bounds on slimness of such families of graphs as (1) graphs with cluster-diameter $\Delta(G)$ of a layering partition of G, (2) graphs with tree-length λ , (3) graphs with tree-breadth ρ , (4) k-chordal graphs, AT-free graphs and HHD-free graphs. Additionally, we show that the slimness of every 4-chordal graph is at most 2 and characterize those 4-chordal graphs for which the slimness of every of its induced subgraph is at most 1.

Keywords: Metric tree-like structures, Slimness, Hyperbolicity, Layering Partition, Tree-length, Chordality

1 Introduction

Recently, there has been a surge of empirical works measuring and analyzing geometric characteristics of real-world networks, namely the *hyperbolicity* (sometimes called also the *global negative curvature*) of the network (see, e.g., [1, 2, 13, 23, 33, 34, 35, 39, 41]). Hyperbolicity measures the local deviation of a metric from a tree metric. It has been shown that a number of data networks, including Internet application networks, web networks, collaboration networks, social networks, and others, have small hyperbolicity. It has been confirmed (see [19]) that the property, observed in real-world networks (see [34, 39]), in which traffic between vertices (nodes) tends to go through a relatively small core of the network, as if the shortest path between them is curved inwards, is indeed due to global negative curvature of the network.

Fortunately, graphs and general geodesic metric spaces with small hyperbolicities have many algorithmic advantages. They allow efficient approximate solutions for a number of optimization problems. For example, Krauthgamer and Lee [37] presented a PTAS for the Traveling Salesman Problem when the set of cities lie in a hyperbolic metric space. Chepoi and Estellon [15] established a relationship between the minimum number of balls of radius $r + 2\delta$ covering a finite subset S of a δ -hyperbolic geodesic space and the size of the maximum r-packing of S and showed how to compute such coverings and packings in polynomial time. Edwards et al. [30] provided a quasilinear time algorithm for the p-center problem with an additive error less than or equal to 3 times the input graph's hyperbolicity. Chepoi et al. [16] gave efficient algorithms for quick and accurate estimations of diameters and radii of δ -hyperbolic geodesic spaces

ISSN 1365–8050 © 2019 by the author(s) Distributed under a Creative Commons Attribution 4.0 International License

and graphs. Additionally, Chepoi et al. [17] showed that every *n*-vertex δ -hyperbolic graph has an additive $O(\delta \log n)$ -spanner with at most $O(\delta n)$ edges and enjoys an $O(\delta \log n)$ -additive routing labeling scheme with $O(\delta \log^2 n)$ -bit labels and $O(\log \delta)$ time routing protocol. Efficient embeddings of hyperbolic graphs into hyperbolic spaces are provided by Verbeek and Suri [43]. Effect of hyperbolicity parameter on cuts and expansions in graphs with some algorithmic implications is considered by DasGupta et al. [22].

In case of graphs (and general geodesic metric spaces), there exist several "equivalent" definitions of δ -hyperbolicity involving different but comparable values of δ [4, 31, 32]. In this paper, we are interested in two of them, in Gromov's 4-point condition and in Rips' condition involving geodesic triangles. Let G = (V, E) be a graph, $d(\cdot, \cdot)$ be the shortest path metric defined on V, and $\delta \ge 0$.

A graph G = (V, E) is said to be δ -hyperbolic[32] if for any four vertices u, v, x, y of V, the two larger of the three distance sums d(u, v) + d(x, y), d(u, x) + d(v, y), d(u, y) + d(v, x) differ by at most 2δ . The smallest value δ for which G is δ -hyperbolic is called *the hyperbolicity* of G and denoted by hb(G).

A geodesic triangle $\triangle(x, y, z)$ with $x, y, z \in V$ is the union $P(x, y) \cup P(x, z) \cup P(y, z)$ of three shortest paths connecting these vertices. A geodesic triangle $\triangle(x, y, z)$ is called δ -slim if for any vertex $u \in V$ on any side P(x, y) the distance from u to $P(x, z) \cup P(y, z)$ is at most δ , i.e. each path is contained in the union of the δ -neighborhoods of two others (see Figure 1). We say that a graph G is δ -slim, if all geodesic triangles in G are δ -slim. The smallest value δ for which G is δ -slim is called *the slimness* of G and denoted by sl(G).

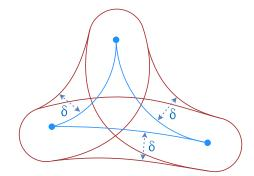


Fig. 1: A δ -slim triangle.

It is known that for every graph G, $hb(G) \le 2sl(G) + \frac{1}{2}$ [42] and $sl(G) \le 3hb(G) + \frac{1}{2}$ [4] and these inequalities are sharp for general graphs. It is clear from the definition that the hyperbolicity hb(G) of an *n*-vertex graph G can be computed in at most $O(n^4)$ time. It is less obvious, however, that the slimness sl(G) of G can also be computed in at most $O(n^4)$ time [12].

Motivated by the abundance of real-world networks with small hyperbolicities and by many algorithmic advantages that small hyperbolicity provides, a few researchers started investigating possible bounds on the hyperbolicity hb(G) of special classes of graphs (see [1, 6, 10, 11, 16, 36, 44]). ($\frac{1}{2}$)-Hyperbolic graphs were characterized in [6] and then later another characterization with more direct algorithmic applications was proposed in [20]. The hyperbolicity of chordal graphs was investigated in [10]. It was shown that the hyperbolicity of a chordal graph is at most 1. Furthermore, chordal graphs with hyperbolicity at most $\frac{1}{2}$ were characterized by two forbidden isometric subgraphs [10]. Later, *k*-chordal graphs were

studied in [44]. It was proven that every k-chordal graph $(k \ge 4)$ has hyperbolicity at most $\frac{\lfloor \frac{k}{2} \rfloor}{2}$ [44]. Additionally, all 4-chordal (5-chordal) graphs with hyperbolicity at most $\frac{1}{2}$ were characterized by three (five, respectively) forbidden isometric subgraphs [44]. The hyperbolicity of graphs with tree-length λ was considered in [16]. It was shown that it is at most λ . Recently, in [1], also graphs with bounded cluster-diameter $\Delta(G)$ (the minimum cluster-diameter over all layering partitions of G; see Section 2 for more details) were considered. It was shown that their hyperbolicity is at most $\Delta(G)$.

Graph Class	Hyperbolicity	Slimness
graphs with cluster-diameter $\Delta(G)$	$\leq \Delta(G)[1]$	$\leq \lfloor \frac{3}{2}\Delta(G) \rfloor$ [here]
graphs with tree-length λ	$\leq \lambda$ [16]	$\leq \lfloor \frac{3}{2}\lambda \rfloor$ [25], [here]
graphs with tree-breadth ρ	$\leq 2\rho$ (follows from [16])	$\leq 3\rho$ [here]
k-chordal graphs ($k \ge 4$)	$\leq \frac{\lfloor \frac{k}{2} \rfloor}{2}$ [44]	$\leq \lfloor \frac{k}{4} \rfloor + 1$ [8], [here]
4-chordal graphs	≤ 1 [44]	≤ 2 [here]
HHD-free graphs	≤ 1 [44]	≤ 1 [here]
AT-free graphs	≤ 1 [44]	≤ 1 [here]
Chordal graphs	≤ 1 [10]	≤ 1 [here]
Block graphs	0 [folklore]	0 [folklore]

Tab. 1: Hyperbolicity and slimness of some structured graph classes.

Much less is known about the slimness of particular classes of graphs. One can get straightforward bounds using the general inequality $sl(G) \leq 3hb(G) + \frac{1}{2}$ and known bounds on hb(G), but the bounds on sl(G) obtained this way are usually far from being sharp. In [25], a non-trivial result was obtained by Diestel and Müller. It was shown that the slimness of graphs with tree-length λ is at most $\lfloor \frac{3}{2}\lambda \rfloor$, and the result is sharp for every $\lambda \geq 1$. Recently, Bermudo et al. [8] proved that the slimness of a k-chordal graph is at most $\lfloor \frac{k}{4} + 1$.

In this paper, using the layering partition technique, in an unified way we obtain sharp bounds on slimness of such families of graphs as (1) graphs with cluster-diameter $\Delta(G)$ of a layering partition of G, (2) graphs with tree-length λ , (3) graphs with tree-breadth ρ , (4) k-chordal graphs, AT-free graphs and HHD-free graphs. Additionally, we show that the slimness of every 4-chordal graph is at most 2 and characterize those 4-chordal graphs for which the slimness of every of its induced subgraph is at most 1. Table 1 summarizes our results for slimness and known results for hyperbolicity in special graph classes.

1.1 Basic notions and notations

All graphs appearing here are connected, finite, unweighted, undirected, loopless and without multiple edges. For a graph G = (V, E), we use n and |V| interchangeably to denote the number of vertices in G. Also, we use m and |E| to denote the number of edges. A path P of length k in a graph G is a sequence of vertices (v_0, v_1, \ldots, v_k) such that v_i is adjacent to v_{i+1} for each $i, 0 \le i < k$. The distance $d_G(u, v)$ between vertices u and v is the length of a shortest path connecting u and v in G. The distance $d_G(v, M)$ between a vertex v and a set $M \subseteq V$ is defined by $d_G(v, M) = \min\{d_G(v, u) : u \in M\}$. The ball $B_r(s, G)$ of a graph G centered at a vertex $s \in V$ and with radius r is the set of all vertices with distance no more than r from s (i.e., $B_r(s, G) = \{v \in V : d_G(v, s) \le r\}$). We omit the graph name G and write $B_r(s)$ if the context is about only one graph. For any two vertices u, v of G, $I(u, v) = \{z \in V :$ d(u, v) = d(u, z) + d(z, v) is the (metric) *interval* between u and v, i.e., all vertices that lay on shortest paths between u and v. A subgraph H of a graph G is called *isometric* if for every two vertices u, v of $H, d_G(u, v) = d_H(u, v)$ holds. The *eccentricity* of a vertex v, denoted by $ecc_G(v)$, is the largest distance from that vertex v to any other vertex, i.e., $ecc_G(v) = \max_{u \in V} d_G(v, u)$. The *radius* rad(G) of a graph G is the minimum eccentricity of a vertex in G, i.e., $rad(G) = \min_{v \in V} \max_{u \in V} d_G(v, u)$.

Definitions of other graph parameters considered, as well as notions and notation local to a section, are given in appropriate sections.

2 Slimness and other tree-likeness parameters

In this section, we establish a relation between the slimness and the cluster-diameter of a layering partition of a graph. As a corollary, we get a recent result of Diestel and Müller [25] on a relation between the slimness and the tree-length of a graph.

2.1 Slimness and cluster-diameter of a layering partition

Layering partition is a graph decomposition procedure introduced in [9, 14] and used in [5, 9, 14, 18] for embedding graph metrics into trees.

A layering of a graph G = (V, E) with respect to a start vertex s is the decomposition of V into r + 1 layers (spheres), where $r = ecc_G(s)$

$$L^{i}(s) = \{u \in V : d_{G}(s, u) = i\}, i = 0, 1, \dots, r.$$

A layering partition

$$\mathcal{LP}(G,s) = \{L_1^i, \dots, L_{p_i}^i : i = 0, 1, \dots, r\}.$$

of G is a partition of each layer $L^i(s)$ into clusters $L_1^i, \ldots, L_{p_i}^i$ such that two vertices $u, v \in L^i(s)$ belong to the same cluster L_j^i if and only if they can be connected by a path outside the ball $B_{i-1}(s)$ of radius i-1 centered at s. Here, p_i is the number of clusters in layer i. See Figure 2 for an illustration. A layering partition of a graph can be constructed in O(n+m) time (see [14]).

A layering tree $\Gamma(G, s)$ of a graph G with respect to a layering partition $\mathcal{LP}(G, s)$ is the graph whose nodes are the clusters of $\mathcal{LP}(G, s)$ and where two nodes $C = L_j^i$ and $C' = L_{j'}^{i'}$ are adjacent in $\Gamma(G, s)$ if and only if there exist a vertex $u \in C$ and a vertex $v \in C'$ such that $uv \in E$. It was shown in [9] that the graph $\Gamma(G, s)$ is always a tree and, given a start vertex s, it can be constructed in O(n+m) time [14]. Note that, for a fixed start vertex $s \in V$, the layering partition $\mathcal{LP}(G, s)$ of G and its tree $\Gamma(G, s)$ are unique.

The cluster-diameter $\Delta_s(G)$ of the layering partition $\mathcal{LP}(G, s)$ with respect to vertex s is the largest diameter of a cluster in $\mathcal{LP}(G, s)$, i.e.,

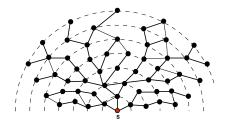
$$\Delta_s(G) = \max_{C \in \mathcal{LP}(G,s)} \max_{u,v \in C} d_G(u,v).$$

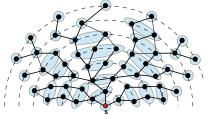
The cluster-diameter $\Delta(G)$ of a graph G is the minimum cluster-diameter over all layering partitions of G, i.e.,

$$\Delta(G) = \min_{s \in V} \Delta_s(G).$$

Let also $\widehat{\Delta}(G)$ denote the maximum cluster-diameter over all layering partitions of G, i.e.,

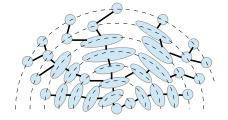
$$\widehat{\Delta}(G) = \max_{s \in V} \Delta_s(G).$$





(a) Layering of graph G with respect to s.

(b) Clusters of the layering partition $\mathcal{LP}(G, s)$.



(c) Layering tree $\Gamma(G, s)$.

Fig. 2: Layering partition and layering tree

Finding the cluster-diameter $\Delta_s(G)$ for a given layering partition $\mathcal{LP}(G, s)$ of a graph G requires O(nm) time ¹ (we need to know the distance matrix of G), although the construction of the layering partition $\mathcal{LP}(G, s)$ itself, for a given vertex s, takes only O(n + m) time.

It is not hard to show that, for any graph G and any two of its vertices $s, q, \Delta_q(G) \leq 3\Delta_s(G)$. Thus, the choice of the start vertex for constructing a layering partition of G is not that important.

Proposition 1. Let s be an arbitrary vertex of G. For every vertex q of G, $\Delta_q(G) \leq 3\Delta_s(G)$. In particular, $\widehat{\Delta}(G) \leq 3\Delta(G)$ for every graph G.

Proof: Let $\mathcal{LP}(G, s)$ be a layering partition and let $\Gamma(G, s)$ be the corresponding layering tree. Consider an arbitrary vertex q and let x, y be two vertices of a cluster of $\mathcal{LP}(G, q)$ such that $d_G(x, y) = \Delta_q(G)$. If

¹ The parameters $\Delta(G)$ and $\widehat{\Delta}(G)$ can also be computed in total O(nm) time for any graph G.

both x, y belong to the same cluster in $\mathcal{LP}(G, s)$, then $d_G(x, y) \leq \Delta_s(G)$. Thus, assume that x, y are in different nodes of $\Gamma(G, s)$. Let X, Y, Q be the nodes of $\Gamma(G, s)$ containing vertices x, y, q, respectively. Consider the median node M of nodes X, Y, Q in tree $\Gamma(G, s)$ (see Figure 3(a) for an illustration), i.e., the unique node common to three paths of tree $\Gamma(G, s)$ connecting corresponding nodes from $\{X, Y, Q\}$. We will show that $d_G(y, M)$ is at most $\Delta_s(G)$ (the same holds for $d_G(x, M)$) and since cluster M has diameter at most $\Delta_s(G)$ in G, we will get that $d_G(x, y)$ is at most $3\Delta_s(G)$.

By the definition of layering partition $\mathcal{LP}(G, q)$, there exists a path P(x, y) in G (not necessarily shortest) between x and y such that no $w \in P(x, y)$ with $d_G(q, w) < d_G(q, y)$ exists. Let w be a vertex of $M \cap P(x, y)$ and y' be a vertex from M laying on a shortest path of G between y and q (such vertices necessarily exist by the construction of tree $\Gamma(G, s)$ and choice of M; M separates in G y from x and q, or it contains some of those vertices). We know $d_G(q, y) \leq d_G(q, w)$.

Hence, $d_G(q, y') + d_G(y, y') = d_G(q, y) \le d_G(q, w) \le d_G(q, y') + d_G(y', w)$, i.e., $d_G(y, y') \le d_G(y', w)$. As $d_G(y', w) \le \Delta_s(G)$, we get $d_G(y, M) \le d_G(y, y') \le d_G(y', w) \le \Delta_s(G)$. \Box

To see that the result is sharp, consider a graph in Figure 3(b). For that graph and its vertices q and s, $\Delta_q(G) = 6$ and $\Delta_s(G) = 2$ hold. Furthermore, subdividing every edge k - 1 times yields a graph G for which $\Delta_q(G) = 6k$ and $\Delta_s(G) = 2k$ for every integer $k \ge 1$.

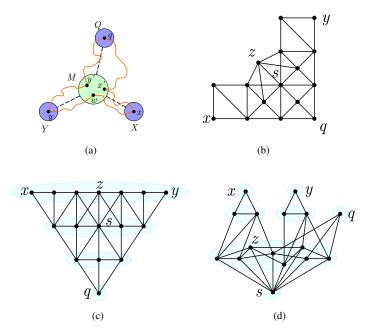


Fig. 3: (a) Illustration to the proof of Proposition 1; (b) Sharpness of inequalities in Proposition 1; (c) and (d) Clusters of the layering partitions of the graph from Figure 3(b) with respect to q and s, respectively.

The following theorem establishes a relationship between the slimness and the cluster-diameter of a layering partition of a graph.

Theorem 1. For every graph G, $sl(G) \leq \lfloor \frac{\widehat{\Delta}(G)}{2} \rfloor$.

Proof: Consider any geodesic triangle $\triangle = \triangle(x, y, z)$ of G formed by shortest paths P(x, y), P(x, z) and P(z, y) connecting corresponding vertices. Assume that c is an arbitrary vertex of P(x, y) and $\ell \ge 0$ is the maximum integer such that $B_{\ell}(c)$ does not intersect $P(x, z) \cup P(z, y)$.

Let $\mathcal{LP}(G, c)$ be a layering partition of G starting at vertex c. Consider two vertices a and b in P(x, y) such that $d_G(c, a) = d_G(c, b) = \ell$, $a \neq b$. Let also a' and b' be vertices in P(x, y) such that $d_G(c, a') = d_G(c, b') = \ell + 1$, a is adjacent to a' and b is adjacent to b' (see Figure 4 for an illustration). Since $B_{\ell+1}(c)$ intersects $P(x, z) \cup P(z, y)$ but $B_{\ell}(c)$ does not, vertices a', b' are in the same cluster of $\mathcal{LP}(G, c)$. Hence, $d_G(a', b') \leq \Delta_c(G) \leq \widehat{\Delta}(G)$. On the other hand, $d_G(a', b') = 1 + d_G(a, b) + 1 = 2\ell + 2$. Hence, $d_G(c, P(x, z) \cup P(z, y)) = \ell + 1 = \frac{d_G(a', b')}{2} \leq \frac{\widehat{\Delta}(G)}{2}$.

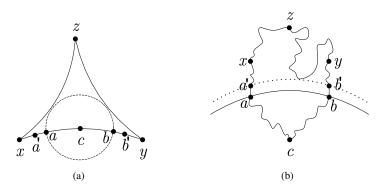


Fig. 4: Illustration to the proof of Theorem 1. Geodesic triangle $\triangle(x, y, z)$ and the Layering Partition starting with vertex *c*.

To see that the result is sharp, consider the graph in Figure 5. In a geodesic triangle $\Delta(x, y, z)$ of G, formed by shortest paths P(x, y) = (x, 9, 5, 2, c, 1, 3, 6, y), P(x, z) = (x, 15, 11, 14, z) and P(z, y) = (z, 13, 10, 12, y), vertex $c \in P(x, y)$ is at distance 4 from $P(x, z) \cup P(y, z)$. Hence, the slimness of G is at least 4. In a layering partition starting at c, all three vertices x, y, z belong to the same cluster. Therefore, $\Delta_c(G) = 8$ and, since diam(G) = 8 as well, $\widehat{\Delta}(G) = 8$. That is, $sl(G) = 4 = \frac{\widehat{\Delta}(G)}{2}$. Also, subdividing every edge k - 1 times yields a graph G for which $sl(G) = 4k = \frac{\widehat{\Delta}(G)}{2}$ for every integer $k \ge 1$.

Combining Proposition 1 with Theorem 1, one gets the following corollary.

Corollary 1. For every graph G and every vertex s of G, $sl(G) \leq \lfloor \frac{3}{2}\Delta_s(G) \rfloor$.

To see that the inequality in Corollary 1 is sharp, consider again the graph in Figure 3(b). We have $\Delta_s(G) = 2$ and $sl(G) \ge 3$ (check geodesic triangle $\Delta(x, y, z)$, formed by shortest paths P(x, z) (the north-west one), P(y, z) (the north-west one) and P(x, y) (the south-east one), and vertex q in P(x, y)). Furthermore, subdividing every edge k-1 times yields a graph G for which $\Delta_s(G) = 2k$ and $sl(G) \ge 3k$ for every integer $k \ge 1$. Hence, $sl(G) = 3k = \frac{3}{2}\Delta_s(G)$.

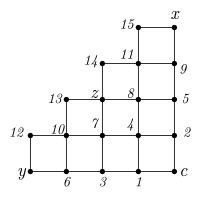


Fig. 5: Sharpness of the bounds for slimness through cluster-diameter and chordality.

2.2 Slimness and tree-length

Our next graph parameter is based on the notion of tree-decomposition introduced by Robertson and Seymour in their work on graph minors [40].

A tree-decomposition of a graph G = (V, E) is a pair $(\{X_i : i \in I\}, T = (I, F))$ where $\{X_i : i \in I\}$ is a collection of subsets of V, called *bags*, and T is a tree. The nodes of T are the bags $\{X_i : i \in I\}$ satisfying the following three conditions:

1) $\bigcup_{i \in I} X_i = V;$

2) for each edge $uv \in E$, there is a bag X_i such that $u, v \in X_i$;

3) for all $i, j, k \in I$, if j is on the path from i to k in T, then $X_i \cap X_k \subseteq X_j$.

For simplicity we denote a tree-decomposition $({X_i : i \in I}, T = (I, F))$ of a graph G by $\mathcal{T}(G)$.

The width of a tree-decomposition $\mathcal{T}(G) = (\{X_i : i \in I\}, T = (I, F))$ is $\max_{i \in I} |X_i| - 1$. The tree-width of a graph G, denoted by tw(G), is the minimum width over all tree-decompositions $\mathcal{T}(G)$ of G [40].

The *length* of a tree-decomposition $\mathcal{T}(G)$ of a graph G is $\lambda := \max_{i \in I} \max_{u,v \in X_i} d_G(u, v)$ (i.e., each bag X_i has diameter at most λ in G). The *tree-length* of G, denoted by tl(G), is the minimum length over all tree-decompositions of G [26]. The chordal graphs are exactly the graphs with tree-length 1. Note that these two graph parameters are not directly related to each other on general graphs. For instance, a clique on n vertices has tree-length 1 and tree-width n - 1, whereas a cycle on 3n vertices has tree-width 2 and tree-length n. However, if one involves also the size $\ell(G)$ of a largest isometric cycle in G, then a relation is possible: $tl(G) \leq \lfloor \ell(G)/2 \rfloor (tw(G) - 1)$ [21] (see also [3] and [25] for similar but slightly weaker bounds: $tl(G) \leq \ell(G)(tw(G) + 1)$ [3]; $tl(G) \leq \ell(G)(tw(G) - 2)$ [25]). Furthermore, the tree-width of a planar graph G is bounded by O(tl(G)) [24].

The *breadth* of a tree-decomposition $\mathcal{T}(G)$ of a graph G is the minimum integer r such that for every $i \in I$ there is a vertex $v_i \in V$ with $X_i \subseteq B_r(v_i, G)$ (i.e., each bag X_i can be covered by a ball $B_r(v_i, G)$ of radius at most r in G). The *tree-breadth* of G, denoted by tb(G), is the minimum breadth over all tree-decompositions of G [27]. Evidently, for any graph G, $1 \leq tb(G) \leq tl(G) \leq 2tb(G)$ holds.

Unfortunately, while graphs with tree-length 1 (as they are exactly the chordal graphs) can be recognized in linear time, the problem of determining whether a given graph has tree-length at most λ is

NP-complete for every fixed $\lambda > 1$ (see [38]). Judging from this result, it was conceivable that the problem of determining whether a given graph has tree-breadth at most ρ is NP-complete, too. Indeed, it was confirmed recently that the problem is NP-complete for every $\rho \ge 1$ [29]. On the positive side, both parameters tl(G) and tb(G) can be easily approximated within a factor of 3 using a layering partition of G [1, 26, 27].

The following proposition establishes a relationship between the tree-length and the cluster-diameter of a layering partition of a graph.

Proposition 2. [26] For every graph G and any vertex s, $\Delta_s(G)/3 \le tl(G) \le \Delta_s(G) + 1$.

Thus, the cluster-diameter $\Delta_s(G)$ of a layering partition provides easily computable bounds for the hard to compute parameter tl(G).

Diestel and Müller [25] proved that every graph G of tree-length tl(G) has slimness at most $\lfloor \frac{3}{2}tl(G) \rfloor$. Using Theorem 1 and Proposition 2 by Dourisboure and Gavoille [26], we obtain that result as a simple corollary.

Corollary 2. [25] For every graph G, $sl(G) \leq \lfloor \frac{3}{2}tl(G) \rfloor$.

Diestel and Müller in [25] showed also that the bound in Corollary 2 is sharp; for every integer k there is a graph G with tree-length k such that $sl(G) = \lfloor \frac{3}{2}k \rfloor$.

As for every graph G, $tl(G) \le 2tb(G)$, we have also the following inequality.

Corollary 3. For every graph G, $sl(G) \leq 3 tb(G)$.

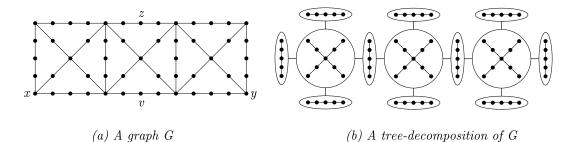


Fig. 6: Sharpness of the bound for slimness with respect to tree-breadth.

The inequality in Corollary 3 is also sharp. Consider the graph G in Figure 6. The tree-breadth of this graph is at most 2 as witnessed by the shown tree-decomposition. The slimness of G is at least 6. Indeed, consider a geodesic triangle $\triangle(x, y, v)$, formed by two horizontal shortest paths P(x, v) and P(y, v) and a shortest path P(x, y) containing vertex z. Then, vertex z of P(x, y) is at distance 6 from $P(x, v) \cup P(y, v)$. Thus, $6 \le sl(G) \le 3tb(G) \le 6$, i.e., sl(G) = 3tb(G) = 6. Clearly, this graph can be modified to get a graph G such that tb(G) = k and sl(G) = 3k (contract some edges to get k = 1; subdivide some edges to get $k \ge 3$).

3 Graphs with (small) chordality

A graph G is k-chordal if every induced cycle of G has length at most k. The parameter k is usually called the chordality of G. When k = 3, G is called a chordal graph.

Using Theorem 1, we can also obtain a sharp bound on the slimness through the chordality of a graph. In [14], Chepoi and Dragan proved that for every k-chordal graph G and every its vertex s, $\Delta_s(G) \le k/2+2$. Combining this with Theorem 1, we obtain a result of Bermudo et al. [8] as a simple corollary.

Corollary 4. [8] For every k-chordal graph G, $sl(G) \leq \lfloor k/4 \rfloor + 1$.

To see that the result is sharp, consider again the graph from Figure 5. We know that sl(G) = 4. The chordality of G is 12 as witnessed by an induced cycle (c, 2, 5, 9, 11, 14, z, 13, 10, 6, 3, 1) of length 12. Considering (half) rectilinear grids with longer or shorter sides, we obtain for every integer $k \ge 1$ a graph G with chordality 4k and slimness k + 1.

From Corollary 4 we know that every chordal graph has slimness at most 1 and every k-chordal graph with $k \leq 7$ has slimness at most 2. In this section, we also show that the graphs with slimness equal 0 are exactly the block graphs and an interesting subclass of 5-chordal graphs, namely the class of AT-free graphs, has slimness at most 1. Furthermore, we characterize those 4-chordal graphs for which every induced subgraph has slimness at most 1. As a consequence, we get that every house-hole-domino–free graph (HHD-free graph) has slimness at most 1.

3.1 AT-free graphs and block graphs

An independent set of three vertices such that each pair is joined by a path that avoids the neighborhood of the third is called an *asteroidal triple*. A graph *G* is an *AT-free graph* if it does not contain any asteroidal triples. The class of AT-free graphs contains many intersection families of graphs, including permutation graphs, trapezoid graphs, co-comparability graphs and interval graphs.

Proposition 3. Every AT-free graph has slimness at most 1.

Proof: Consider any geodesic triangle $\triangle = \triangle(x, y, z)$ of G formed by shortest paths P(x, y), P(x, z) and P(z, y) connecting corresponding vertices. Assume there is a vertex u in P(x, y) such that $B_1(u)$ does not intersect $P(x, z) \cup P(z, y)$. Then, x, y, u form an independent set in G and there is a path in $P(x, z) \cup P(z, y)$ that connects vertices x and y and avoids the neighborhood of u. Furthermore, as P(x, y) is a shortest path, its subpath P(x, u) (subpath P(y, u)) avoids the neighborhood of y (of x, respectively). Hence, vertices x, u, y form an asteroidal triple in G, contradicting with G being an AT-free graph.

A block graph is a connected graph whose blocks (i.e., maximal biconnected subgraphs) are cliques. A diamond $K_4 - e$ is a complete graph on 4 vertices minus one edge. We will need the following characterization of block graphs.

Proposition 4. [7] G is a block graph if and only if G has neither diamonds nor cycles C_k of length $k \ge 4$ as isometric subgraphs.

Proposition 5. sl(G) = 0 if and only if G is a block graph.

Proof: Let G be a block graph. Since hb(G) = 0 for a block graph, it follows immediately from the inequality $sl(G) \leq 3hb(G) + \frac{1}{2}$ and the integrality of the slimness that sl(G) = 0. Conversely, if slimness of a graph is 0 then, for every geodesic triangle $\triangle(x, y, z)$, $P(x, y) \subseteq P(x, z) \cup P(z, y)$ must hold. So, a graph G with slimness 0 cannot have a diamond or any cycles C_k of length $k \geq 4$ as an isometric subgraph. Hence, by Proposition 4, G is a block graph.

3.2 4-chordal graphs

We know that all 4-chordal graphs have slimness at most 2. In what follows, we characterize those 4chordal graphs for which every induced subgraph has slimness at most 1. As a corollary, we get that every house-hole-domino-free graph (HHD-free graph) has slimness at most 1. A *chord* in a cycle is an edge connecting two non-consecutive vertices of the cycle. Let C_k denote an induced cycle of length k.

The following two lemmata will be frequently used in what follows.

Lemma 1. (Cycle Lemma for 4-chordal graphs) [28] Let C be a cycle of length at least 5 in a 4-chordal graph G = (V, E). Then, for each edge $xy \in C$ there are vertices w_1, w_2 in C such that $xw_1 \in E$, $yw_2 \in E$, and $d_G(w_1, w_2) \leq 1$, i.e., each edge of a cycle is contained in a triangle or a 4-cycle.

A building B(w|uv) is a chain of $k C_4 s$ ($k \ge 0$) ending with a C_3 depicted in Figure 7.

Lemma 2. (building) In a 4-chordal graph G = (V, E), if an edge $uv \in E$ is equidistant from a vertex x, that is, $d_G(u, x) = d_G(v, x)$, then G contains a building B(w|uv) as an isometric subgraph (see Figure 7), where $w \in I(x, u) \cap I(x, v)$.

Proof: We proceed by induction on $k = d_G(x, u) = d_G(x, v)$. Let P(x, u), P(x, v) be two shortest paths connecting u and v with x. Note that the union of P(x, u), P(x, v) and the edge uv contains a cycle. Applying the Cycle Lemma to this cycle and its edge uv, by distance requirements, we obtain either a vertex w adjacent to both u and v and at distance k-1 from x, or two adjacent vertices u' and v' such that $uu', vv' \in E, uv', vu' \notin E$, and d(u', x) = d(v', x) = k - 1. In the former case, w, u, v form a triangle and we are done. In the latter case, by the induction hypothesis, there exists in G an isometric building B(w|u'v') with $w \in I(x, u') \cap I(x, v')$. Adding to B(w|u'v') vertices u, v and edges u'u, uv, vv' we obtain an isometric building B(w|uv) with $w \in I(x, u) \cap I(x, v)$.

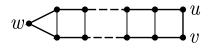


Fig. 7: A building B(w|uv): a chain of $k C_4 s$ ($k \ge 0$) ending with a C_3 .

A building with k = 1 is known as a *house*.

Theorem 2. For every 4-chordal graph G the following two statements are equivalent.

- (*i*) *G* and each its induced subgraph has slimness at most 1.
- (ii) None of the following graphs (see Figure 8) is an induced subgraph of G.

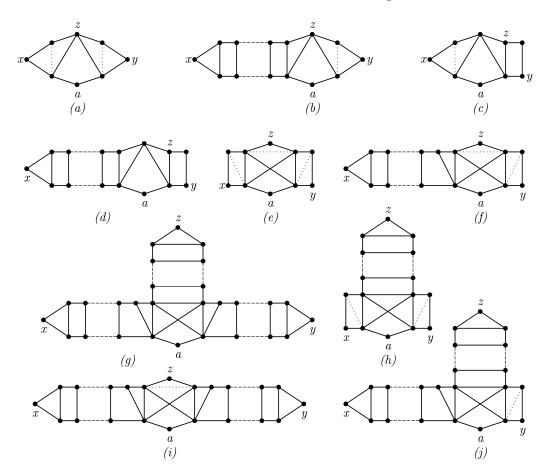


Fig. 8: Forbidden 4-chordal subgraphs with slimness 2. The dotted edges may or may not be present. E.g., (a) actually contains three forbidden subgraphs: with both dotted edges present, with only one present, none is present.

Proof: It is easy to verify that each graph in Figure 8 has slimness 2. In all graphs consider $\triangle(x, y, z)$ and vertex $a \in P(x, y)$.

For the other direction, consider three vertices x, y, z in a 4-chordal graph G and three shortest paths P(x, y), P(x, z) and P(y, z) connecting appropriate pairs. Assume, by way of contradiction, that there is a vertex a on P(x, y) which is not adjacent to any vertex on $P(x, z) \cup P(y, z)$ (i.e., the slimness of G is greater than 1). Assume also that the triple x, y, z for which such a vertex a exists is chosen with the minimum sum d(x, y) + d(y, z) + d(z, x). Let b be a neighbor of a on P(x, y) which is closer to y (see Figure 9).

By the Cycle Lemma applied to $C := P(x, y) \cup P(x, z) \cup P(y, z)$ and edge ab, there must exist vertices t and c in C such that $ac \in E$, $bt \in E$ and $d(t, c) \leq 1$. Since a is not adjacent to any vertex from $P(x, z) \cup P(y, z)$, vertex c must belong to P(x, y). As P(x, y) is a shortest path, t cannot belong to

P(x, y), implying d(t, c) = 1 and $t \in P(x, z) \cup P(y, z)$. See Figure 9 for an illustration. By symmetry, in what follows, we will assume that t is on P(x, z). To facilitate our further discussion, we introduce a few more vertices on paths P(x, y), P(x, z) and P(y, z) (see Figure 10).

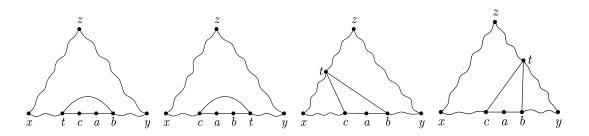


Fig. 9: Illustration to the proof of Theorem 2: (left pictures) both t and c are on P(x, y); (right pictures) c is on P(x, y) but t is not.

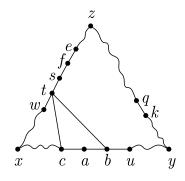


Fig. 10: Illustration to the proof of Theorem 2: t is on P(x, z).

Since paths P(x, z) and P(x, y) are shortest, $d(x, t) \le d(x, c) + 1$ and $d(x, t) + 1 \ge d(x, c) + 2$ must hold. Therefore,

$$d(x,t) = d(x,c) + 1 = d(x,a).$$
(1)

From d(x,t) = d(x,a), we also get d(x,w) = d(x,c) (see Figure 10). If vertices w and c are adjacent then, by Lemma 2, there is an isometric building B(x'|wc) in G, where $x' \in I(x,w) \cap I(x,c)$. If vertices w and c are not adjacent then, by the Cycle Lemma applied to $C := P(x,c) \cup P(x,t) \cup tc$ and edge tc, there must exist a vertex $g \in P(x,c) \cup P(x,t)$ at distance d(x,c) - 1 from x which forms a C_4 with w, t, c (see Figure 11). Note that $c \neq x$ as a is not adjacent to any vertex of P(x,z). This completes the construction of left parts (left to the vertex a) in all forbidden subgraphs from Figure 8. If t = z then, by symmetry, we get the same construction on the right side of a and, therefore, get either one of the graphs (a)-(b) from Figure 8 as an induced subgraph of G or a graph that has a graph (d) from Figure 8 as an induced subgraph. So, in what follows, we will assume that $t \neq z$.

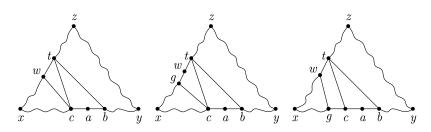


Fig. 11: Illustration to the proof of Theorem 2: (left picture) c and w are adjacent; (right and middle pictures) c and w are not adjacent and there exists a vertex $g \in P(x, c) \cup P(x, t)$ at distance d(x, c) - 1 from x.

Also, in what follows, if P(u, v) is a shortest path of G and w is a vertex of P(u, v), then by P(u, w) we denote a subpath of P(u, v) connecting u and w.

We will distinguish between two cases, whether vertices c and b have a common neighbor on path P(y, z) or not.

Case 1: Vertices c and b have also a common neighbor t' on path P(y, z)*.*

First, notice that vertices w and t' cannot be adjacent by the minimality of the sum d(x, y) + d(y, z) + d(z, x) (in case $t'w \in E$, consider geodesic triangle $\triangle(x, y, t')$, formed by shortest paths P(x, y), P(y, t') and $P(x, w) \cup \{t'\}$, and vertex a from P(x, y), where P(y, t') and P(x, w) are subpath of shortest paths P(y, z) and P(x, y), respectively). Additionally, by distance requirements, t' is not adjacent to any other vertices from $P(x, w) \cup P(x, c) \setminus \{c\}$ (otherwise, there is a path from x to b via t' which is shorter than P(x, b)).

With similar to earlier arguments, we get the needed construction on the right side of a in all forbidden subgraphs (e)-(j) from Figure 8. Furthermore, as P(x, z), P(y, z) are shortest paths and d(x, t) = d(x, c) + 1, d(y, b) + 1 = d(y, t'), necessarily, $d(z, t) \le d(z, t')$ and $d(z, t') \le d(z, t)$, i.e., d(z, t') = (z, t). If vertices t and t' are adjacent then, by Lemma 2, there is an isometric building B(z'|tt') in G, where $z' \in I(z, t) \cap I(z, t')$. If vertices t and t' are not adjacent (see Figure 12) then, by the Cycle Lemma applied to $C := P(z, t) \cup P(z, t') \cup \{ct, ct'\}$ and edge tc, there must exist a vertex $g \in P(z, t) \cup P(z, t')$ at distance d(z, t) - 1 from z which forms a C_4 with t, c, t'. This completes the construction of upper parts (upper to the vertex a) in all forbidden subgraphs (e)-(j) from Figure 8.

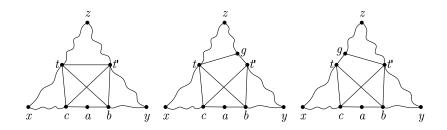


Fig. 12: Illustration to the proof of Theorem 2, Case 1: (left picture) t and t' are adjacent; (right and middle pictures) t and t' are not adjacent and there exists a vertex $g \in P(z, t) \cup P(z, t')$ at distance d(z, t) - 1 from z.

Case 2: Vertices c and b have no common neighbors on path P(y, z)*.*

In what follows, we can assume that b is not adjacent to any vertex of path $P(f, z) \subset P(t, z)$ (see Figure 10). If b is adjacent to f, then vertices f, s, t, b induce a C_4 , when $bs \notin E$, or a diamond, otherwise. Hence, G contains one of the graphs (a)-(b) from Figure 8 as an induced subgraph. Furthermore, since P(t, z) is a shortest path, b cannot have neighbors in $P(e, z) \subset P(t, z)$ (otherwise, there is a path from t to z via b which is shorter than P(t, z)).

Consider now the neighbor u of b on path $P(b, y) \subset P(x, y)$ (see Figure 10). We distinguish between three subcases.

Case 2.1: Vertex u *is adjacent to a vertex of path* P(t, z)*.*

Since P(x, y) and P(x, z) are shortest paths, u is not adjacent to t (otherwise, d(c, u) = 2 < 3) and can be adjacent only to s, f or e (otherwise, there is a path from t to z via u which is shorter than P(t, z)). If u is adjacent to s, then vertices u, s, t, b induce a C_4 , when $bs \notin E$, or a diamond, otherwise. Hence, G contains one of the graphs (a)-(b) from Figure 8 as an induced subgraph. If u is adjacent to f but not to s, then vertices u, f, s, t, b form a 5-cycle. This cycle must have a chord. The only possible chord is bs (see Figure 13). Hence, G contains one of the graphs (c)-(d) from Figure 8 as an induced subgraph. If u is adjacent to e but not to s, f, then vertices u, e, f, s, t, b form a 6-cycle. This cycle must have chords and the only possible chord is bs. Hence, we get a forbidden C_5 or C_6 in G. We conclude that u has no neighbors in $P(t, z) \subset P(x, z)$.

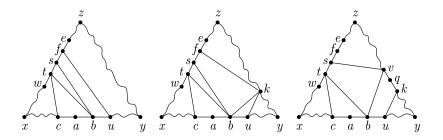


Fig. 13: Illustration to the proof of Theorem 2, Case 2: (left picture) u is adjacent to f; (middle picture) k is adjacent to f; (right picture) v is adjacent to s.

Case 2.2: Vertex u *has no neighbors in* P(t, z) *but has a neighbor in* P(y, z)*.*

Let k be a neighbor of u in P(y, z) closest to z. Hence, u has no other neighbors in $P(k, z) \subset P(y, z)$ except k. By the distance requirements, k is not adjacent to any vertex from $P(x, w) \cup P(x, c)$ (otherwise, there is a path from x to u via k which is shorter than P(x, u)). Assume k has a neighbor in P(t, z) and pick such a neighbor v which is closest to t. Consider a cycle Z formed by vertices b, u, k and subpath P(t, v) of P(t, z). In this cycle of length at least 4, the only possible chords are bs and bk. To avoid induced cycles of length at least 5, v must coincide with t, s or f. If v = t, then vertices u, k, t, b induce a C_4 , when $bk \notin E$, or a diamond, otherwise. Hence, G contains one of the graphs (a)-(b) from Figure 8 as an induced subgraph. If v = s, then vertices u, k, s, t, b form a 5-cycle. This cycle must have chords. The only possible chords are bk and bs. Hence, G contains one of the graphs (a)-(d) from Figure 8 as an induced subgraph. If v = f, then vertices u, k, f, s, t, b form a 6-cycle (see Figure 13). This cycle must have chords and the only possible chords are bs and bk. Hence, again G contains one of the graphs (c)-(d) from Figure 8 as an induced subgraph.

Thus, k cannot have any neighbors in P(t, z). Recall also that u has no neighbors in $P(t, z) \cup P(k, z) \setminus \{k\}$. Applying the Cycle Lemma to edge bu, we get $bk \in E$ or $bq \in E$, where q is the neighbor of k in P(k, z).

Denote by v the neighbor of b in P(k, z) closest to z. Note that v is not adjacent to c as c and b do not have common neighbors in P(y, z). By the minimality of the sum d(x, y) + d(y, z) + d(z, x), v is not adjacent to w (in case $vw \in E$, consider geodesic triangle $\Delta(x, y, v)$, formed by shortest paths P(x, y), P(y, v) and $P(x, w) \cup \{v\}$, and vertex a from P(x, y)). Additionally, by distance requirements, v is not adjacent to any other vertices from $P(x, w) \cup P(x, c)$ (otherwise, there is a path from x to b via v which is shorter than P(x, b)).

As P(k, z) is a shortest path, $d(v, k) \leq 3$, when $bk \notin E$, and $d(v, k) \leq 2$, when $bk \in E$. Applying the Cycle Lemma to edge bv, we get $vt \in E$, or $vs \in E$, or $vf \in E$ (and hence, $bs \in E$, otherwise, we get a C_5 in G), or G contains an induced C_4 formed by vertices b, s, v', v or vertices t, b, v, v', where v' is the neighbor of v in P(v, z). If v is adjacent to t, then vertices t, b with some vertices of path $P(v, k) \subset P(y, z)$ and possibly with u (e.g., when v = q) induce a C_4 or a house or a diamond in G (we leave these small technical details to the reader; one needs to analyze a subgraph on at most 7 vertices). Note that in this case $v \neq k$ as k has no neighbors in P(t, z). So, G contains one of the graphs (a)-(d) from Figure 8 as an induced subgraph. Now, we assume that $tv \notin E$. If v is adjacent to s, then vertices v, s, t, b induce a C_4 , when $bs \notin E$, or a diamond, otherwise (see Figure 13). Hence, G contains one of the graphs (a)-(b) from Figure 8 as an induced subgraph. If v is adjacent to f but not to s, then vertices v, f, s, b form an induced C_4 . Hence, G contains one of the graphs (c)-(d) from Figure 8 as an induced subgraph. So, we can assume that $tv, vs, vf \notin E$.

If vertices b, s, v', v or vertices t, b, v, v' form an induced C_4 in G, then G contains one of the graphs (a)-(d) from Figure 8 as an induced subgraph. In this case, one needs to notice only that v' is not adjacent to any vertex from $P(x, w) \cup P(x, c)$. If v' is adjacent to a vertex w' from $P(x, w) \cup P(x, c) \setminus \{c, w\}$, then we get a contradiction with distance requirements (subpath P(x, b) of a shortest path P(x, y) is a shortest path) or with the minimality of the sum d(x, y) + d(y, z) + d(z, x) (consider geodesic triangle $\triangle(x, y, v')$, formed by shortest paths P(x, y), P(y, v') and $P(x, w') \cup \{v'\}$, and vertex a from P(x, y)). If v' is adjacent to c then G has an induced C_5 formed by c, a, b, v, v', which is impossible. If v' is adjacent to w then G has an induced C_6 formed by c, a, b, v, v', w, when $wc \in E$, or an induced C_7 formed by c, a, b, v, v', w, g, otherwise (vertex g can be seen in Figure 11). Both induced cycles are forbidden in G.

Case 2.3: Vertex u *has no neighbors in* $P(y, z) \cup P(t, z)$ *.*

In this case, we have a contradiction to our assumption that the triple x, y, z certifying sl(G) > 1 has the smallest sum d(x, y) + d(y, z) + d(z, x). For triple c, z, y with shortest paths $P(c, y) \subset P(x, y)$, P(z, y) and $P(c, z) = \{c\} \cup P(t, z), u \in P(c, y)$ has no neighbors in $P(c, z) \cup P(z, y)$ and d(x, y) + d(y, z) + d(z, x) > d(c, y) + d(y, z) + d(z, c). Here, $P(c, z) = \{c\} \cup P(t, z)$ is a shortest path since d(x, w) = d(x, c) and hence d(c, z) = d(w, z) = 1 + d(t, z).

A *hole* is an induced cycle of length at least 5. A *domino* is an induced cycle on 6 vertices with one additional chord dividing it into two cycles of length 4 each. A *house-hole-domino–free graph* (*HHD-free graph*) is a graph not containing holes, houses and dominoes as induced subgraphs. As 4-chordal graphs

do not contain any induced holes and the graphs shown in Figure 8 have houses or dominoes as induced subgraphs, we have.

Corollary 5. For every HHD-free graph G, $sl(G) \leq 1$.

Acknowledgements

We would like to thank anonymous reviewers for many useful suggestions and comments.

References

- M. Abu-Ata and F. F. Dragan. Metric tree-like structures in real-world networks: an empirical study. *Networks*, 67(1):49–68, 2016. doi: 10.1002/net.21631. URL http://dx.doi.org/10.1002/ net.21631.
- [2] A. B. Adcock, B. D. Sullivan, and M. W. Mahoney. Tree-like structure in large social and information networks. In 13th International Conference on Data Mining (ICDM), IEEE, pages 1–10, 2013.
- [3] A. B. Adcock, B. D. Sullivan, and M. W. Mahoney. Tree decompositions and social graphs. *Internet Mathematics*, 12(5):315–361, 2016.
- [4] J. M. Alonso, T. Brady, D. Cooper, V. Ferlini, M. Lustig, M. Mihalik, M. Shapiro, and H. Short. Notes on word hyperbolic groups. In *Group theory from a geometrical viewpoint*. World Scientific, Singapore, 1991.
- [5] M. Badoiu, P. Indyk, and A. Sidiropoulos. Approximation algorithms for embedding general metrics into trees. In SODA, pages 512–521, 2007.
- [6] H. Bandelt and V. Chepoi. 1-hyperbolic graphs. SIAM J. Discrete Math., 16(2):323–334, 2003. URL http://epubs.siam.org/sam-bin/dbq/article/38090.
- [7] H.-J. Bandelt and H. M. Mulder. Distance-hereditary graphs. *Journal of Combinatorial Theory, Series B*, 41(2):182–208, 1986.
- [8] S. Bermudo, W. Carballosa, J. M. Rodríguez, and J. M. Sigarreta. On the hyperbolicity of edgechordal and path-chordal graphs. *Filomat*, 30(9):2599–2607, 2016.
- [9] A. Brandstädt, V. Chepoi, and F. F. Dragan. Distance approximating trees for chordal and dually chordal graphs. *J. Algorithms*, 30(1):166–184, 1999.
- [10] G. Brinkmann, J. Koolen, and V. Moulton. On the hyperbolicity of chordal graphs. Annals of Combinatorics, 5(1):61-69, 2001. URL https://ueaeprints.uea.ac.uk/21813/.
- J. Chalopin, V. Chepoi, P. Papasoglu, and T. Pecatte. Cop and robber game and hyperbolicity. SIAM J. Discrete Math., 28(4):1987–2007, 2014. doi: 10.1137/130941328. URL http://dx.doi. org/10.1137/130941328.

- [12] J. Chalopin, V. Chepoi, F. F. Dragan, G. Ducoffe, A. Mohammed, and Y. Vaxès. Fast approximation and exact computation of negative curvature parameters of graphs. In 34th International Symposium on Computational Geometry, SoCG 2018, June 11-14, 2018, Budapest, Hungary, pages 22:1–22:15, 2018. doi: 10.4230/LIPIcs.SoCG.2018.22. URL https://doi.org/10.4230/LIPIcs.SoCG.2018.22.
- [13] W. Chen, W. Fang, G. Hu, and M. W. Mahoney. On the hyperbolicity of small-world and treelike random graphs. In Algorithms and Computation - 23rd International Symposium, ISAAC 2012, Taipei, Taiwan, December 19-21, 2012. Proceedings, pages 278–288, 2012. doi: 10.1007/ 978-3-642-35261-4_31. URL https://doi.org/10.1007/978-3-642-35261-4_31.
- [14] V. Chepoi and F. F. Dragan. A note on distance approximating trees in graphs. *Eur. J. Comb.*, 21(6): 761–766, 2000.
- [15] V. Chepoi and B. Estellon. Packing and covering δ -hyperbolic spaces by balls. In *Approximation, Randomization, and Combinatorial Optimization. Algorithms, and Techniques (APPROX-RANDOM)*, pages 59–73, 2007.
- [16] V. Chepoi, F. F. Dragan, B. Estellon, M. Habib, and Y. Vaxès. Diameters, centers, and approximating trees of delta-hyperbolic geodesic spaces and graphs. In *Symposium on Computational Geometry*, pages 59–68, 2008.
- [17] V. Chepoi, F. F. Dragan, B. Estellon, M. Habib, Y. Vaxès, and Y. Xiang. Additive spanners and distance and routing labeling schemes for hyperbolic graphs. *Algorithmica*, 62(3-4):713–732, 2012.
- [18] V. Chepoi, F. F. Dragan, I. Newman, Y. Rabinovich, and Y. Vaxès. Constant approximation algorithms for embedding graph metrics into trees and outerplanar graphs. *Discrete & Computational Geometry*, 47(1):187–214, 2012.
- [19] V. Chepoi, F. F. Dragan, and Y. Vaxès. Core congestion is inherent in hyperbolic networks. In Proceedings of the Twenty-Eighth Annual ACM-SIAM Symposium on Discrete Algorithms, SODA 2017, Barcelona, Spain, Hotel Porta Fira, January 16-19, pages 2264–2279, 2017. doi: 10.1137/1. 9781611974782.149. URL http://dx.doi.org/10.1137/1.9781611974782.149.
- [20] D. Coudert and G. Ducoffe. Recognition of c_4-free and 1/2-hyperbolic graphs. SIAM Journal on Discrete Mathematics, 28(3):1601–1617, 2014.
- [21] D. Coudert, G. Ducoffe, and N. Nisse. To approximate treewidth, use treelength! SIAM Journal on Discrete Mathematics, 30(3):1424–1436, 2016.
- [22] B. DasGupta, M. Karpinski, N. Mobasheri, and F. Yahyanejad. Node expansions and cuts in gromovhyperbolic graphs. *CoRR*, abs/1510.08779, 2015. URL http://arxiv.org/abs/1510. 08779.
- [23] F. de Montgolfier, M. Soto, and L. Viennot. Treewidth and hyperbolicity of the internet. In Proceedings of The Tenth IEEE International Symposium on Networking Computing and Applications, NCA 2011, August 25-27, 2011, Cambridge, Massachusetts, USA, pages 25–32, 2011. doi: 10.1109/NCA.2011.11. URL https://doi.org/10.1109/NCA.2011.11.

- [24] Y. Dieng and C. Gavoille. On the tree-width of planar graphs. *Electronic Notes in Discrete Mathematics*, 34:593–596, 2009. doi: 10.1016/j.endm.2009.07.099. URL http://dx.doi.org/10.1016/j.endm.2009.07.099.
- [25] R. Diestel and M. Müller. Connected tree-width. Combinatorica, pages 1–18, 2014.
- [26] Y. Dourisboure and C. Gavoille. Tree-decompositions with bags of small diameter. *Discrete Mathematics*, 307(16):2008–2029, 2007.
- [27] F. F. Dragan and E. Köhler. An approximation algorithm for the tree t-spanner problem on unweighted graphs via generalized chordal graphs. Algorithmica, 69(4):884–905, 2014. doi: 10.1007/s00453-013-9765-4. URL http://dx.doi.org/10.1007/s00453-013-9765-4.
- [28] F. F. Dragan, F. Nicolai, and A. Brandstädt. Convexity and hhd-free graphs. SIAM Journal on Discrete Mathematics, 12(1):119–135, 1999.
- [29] G. Ducoffe, S. Legay, and N. Nisse. On the complexity of computing treebreadth. In *Combinatorial Algorithms 27th International Workshop, IWOCA 2016, Helsinki, Finland, August 17-19, 2016, Proceedings*, pages 3–15, 2016. doi: 10.1007/978-3-319-44543-4_1. URL https://doi.org/10.1007/978-3-319-44543-4_1.
- [30] K. L. Edwards, W. S. Kennedy, and I. Saniee. Fast approximation algorithms for p-centers in large δ -hyperbolic graphs. *Algorithmica*, 80:3889–3907, 2018.
- [31] E. Ghys and P. de la Harpe eds. Sur les groupes hyperboliques d'après M. Gromov. Progress in Mathematics, 83, 1990.
- [32] M. Gromov. Hyperbolic groups: Essays in group theory. MSRI Publ., 8:75-263, 1987.
- [33] E. Jonckheere, P. Lohsoonthorn, and F. Bonahon. Scaled gromov hyperbolic graphs. J. Graph Theory, 57(2):157–180, Feb. 2008. ISSN 0364-9024. doi: 10.1002/jgt.v57:2. URL http://dx. doi.org/10.1002/jgt.v57:2.
- [34] E. A. Jonckheere, M. Lou, F. Bonahon, and Y. Baryshnikov. Euclidean versus hyperbolic congestion in idealized versus experimental networks. *Internet Mathematics*, 7(1):1–27, 2011. doi: 10.1080/15427951.2010.554320. URL http://dx.doi.org/10.1080/15427951.2010. 554320.
- [35] W. S. Kennedy, I. Saniee, and O. Narayan. On the hyperbolicity of large-scale networks and its estimation. In *Big Data (Big Data)*, 2016 IEEE International Conference on, pages 3344–3351. IEEE, 2016.
- [36] J. H. Koolen and V. Moulton. Hyperbolic bridged graphs. *European Journal of Combinatorics*, 23 (6):683–699, 2002.
- [37] R. Krauthgamer and J. R. Lee. Algorithms on negatively curved spaces. In 47th Annual IEEE Symposium on Foundations of Computer Science (FOCS 2006), 21-24 October 2006, Berkeley, California, USA, Proceedings, pages 119–132, 2006. doi: 10.1109/FOCS.2006.9. URL https: //doi.org/10.1109/FOCS.2006.9.

- [38] D. Lokshtanov. On the complexity of computing treelength. *Discrete Applied Mathematics*, 158(7): 820–827, 2010.
- [39] O. Narayan and I. Saniee. Large-scale curvature of networks. *Physical Review E*, 84(6):066108, 2011.
- [40] N. Robertson and P. D. Seymour. Graph minors II: Algorithmic aspects of tree-width. *Journal Algorithms*, 7:309–322, 1986.
- [41] Y. Shavitt and T. Tankel. Hyperbolic embedding of internet graph for distance estimation and overlay construction. *IEEE/ACM Trans. Netw.*, 16(1):25–36, 2008.
- [42] M. Soto. *Quelques propriétés topologiques des graphes et applications à internet et aux réseaux.* PhD thesis, Université Paris Diderot, 2011.
- [43] K. Verbeek and S. Suri. Metric embedding, hyperbolic space, and social networks. In 30th Annual Symposium on Computational Geometry, SOCG'14, Kyoto, Japan, June 08 11, 2014, page 501, 2014. doi: 10.1145/2582112.2582139. URL https://doi.org/10.1145/2582112.2582139.
- [44] Y. Wu and C. Zhang. Hyperbolicity and chordality of a graph. *Electr. J. Comb.*, 18(1):Paper #P43, 2011.