Tetrahedral 4α and ${}^{12}C + \alpha$ cluster structures in ${}^{16}O$

Yoshiko Kanada-En'yo

Department of Physics, Kyoto University, Kyoto 606-8502, Japan

We have investigated structures of the ground and excited states of ¹⁶O with the method of variation after spin-parity projection in the antisymmetrized molecular dynamics model combined with the generator coordinate method of ¹²C + α cluster. The calculation reasonably reproduces the experimental energy spectra, E2, E3, E4, IS1 transitions, and α -decay properties. The formation of 4 α clusters has been confirmed from nucleon degrees of freedom in the AMD model without assuming existence of any clusters. They form "tetrahedral" 4α - and ¹²C + α -cluster structures. The ¹²C + α structure constructs the $K^{\pi} = 0^+$ band consisting of the 0^+_2 , 2^+_1 , and 4^+_1 states and the $K^{\pi} = 0^-$ band of the 1^-_2 , 3^-_2 , and 5^-_1 states. The 0^+_1 , 3^-_1 , and 4^+_2 states are assigned to the ground band constructed from the tetrahedral 4α structure. The 0^+_1 and 3^-_1 are approximately interpreted as T_d band members with the ideal tetrahedral configuration. The ground state 4α correlation plays an important role in enhancement of the E3 transition strength to the 3^-_1 . The 4^+_2 state is not the ideal T_d member but constructed from a distorted tetrahedral 4α structure. Moreover, significant state mixing of the tetrahedral 4α and 12 C + α cluster structures occurs between 4^+_1 and 4^+_2 states, indicating that the T_d configuration of 4α is rather fragile at $J^{\pi} = 4^+$.

I. INTRODUCTION

Nuclear deformation is one of typical collective motions in nuclear systems. Not only axial symmetric quadrupole deformations but also triaxial and octupole deformations have been attracting interests. In light nuclear systems, further exotic shapes have been expected because of cluster structures. For instance, a triangle shape in ¹²C and a tetrahedral one in ¹⁶O have been discussed by assuming 3α - and 4α -cluster structures. In old days, non-microscopic α -cluster models have been applied in order to understand energy spectra of ${}^{12}C$ and ${}^{16}O$ [1, 2]. Wheeler has suggested a low-lying 3^- state of ¹⁶O as vibration of the tetrahedral configuration of 4 α particles [1]. This state has been assigned to the lowest negativeparity state ${}^{16}O(3_1^-, 6.13 \text{ MeV})$, which has been experimentally established later. Since 1970's, microscopic and semi-microscopic cluster models have been applied in order to investigate cluster structures of ^{16}O [3–17].

The T_d symmetry of the tetrahedral 4α -cluster structure has been discussed for a long time to understand energy spectra of ${}^{16}O[1, 3, 8, 18, 19]$. The ideal tetrahedral 4α configuration with the T_d symmetry constructs a rotational band of $0^+, 3^-, 4^+, \ldots$, states. The ground state and the 3^-_1 at 6.13 MeV have been assigned to the T_d -invariant 4α band. This assignment is supported by the observed strong E3 transition [18, 20] and α -transfer cross sections on ${}^{12}C$ [19]. However, the assignment of the 4^+ state in the tetrahedral 4α band has not been confirmed yet. Robson assigned the 4_1^- at 10.36 MeV as the T_d band [18]. This assignment describes the significantly strong E4 transition. However, it contradicts to the large α -decay width of the 4_1^- . Alternatively, the $4_1^{-}(10.36 \text{ MeV})$ has been considered to belong to a ${}^{12}\text{C}+\alpha$ cluster band starting from the $0^+_2(6.05 \text{ MeV})$ [4, 5, 7, 9– 11]. The strong α -transfer and weak two-nucleon transfer cross sections for the $4^+_1(10.36 \text{ MeV})$ support the ${}^{12}\text{C} + \alpha$ cluster structure with the predominant 4p4h component [21–23]. Elliott has discussed α -transfer cross sections

and assigned the 0_1^+ , 3_1^- (6.13 MeV), and 4_2^+ (11.10 MeV) to the T_d band constructed from a tetrahedrally deformed intrinsic state [19]. Very recently, algebraic approaches for the 4α system has been revived by Bijker and Iachello [24, 25] to describe the experimental energy spectra of ¹⁶O based on the T_d symmetry and its excitation modes, which has been proposed by Wheeler. In their works, the 4_1^+ (10.36 MeV) was assigned again to the T_d band. Although the 4α models in Refs. [18, 24, 25] describe the experimental B(E4) for $0_1^+ \rightarrow 4_1^+$ (10.36 MeV), the calculated form factors disagree to the experimental data measured by (e, e') scattering as already pointed out in Ref. [20].

In addition to the tetrahedral 4α structure, ${}^{12}C + \alpha$ cluster states appear in a similar energy region. The lowest positive-parity ${}^{12}C + \alpha$ band is the $K^{\pi} = 0^+$ band and its counterpart of the parity doublet is the $K^{\pi} = 0^-$ band [26]. The 0^+_2 (6.06 MeV), 2^+_1 (6.92 MeV), 4^+_1 (10.36 MeV), and 6^+_2 (16.23 MeV) are assigned to the $K^{\pi} = 0^+$ band, and the 1^-_2 (9.59 MeV), 3^-_2 (11.60 MeV), and 5^-_1 (14.66 MeV) are assigned to the $K^{\pi} = 0^-$ band because these states have similar features of α -transfer and α -decay properties.

In spite of rich cluster phenomena in ^{16}O , there is no microscopic calculation that sufficiently describes lowenergy spectra and cluster structures of ¹⁶O. Firstly, most of microscopic cluster model calculations fail to reproduce excitation energies of the ${}^{12}C + \alpha$ cluster states except for the case using a particularly strong exchange nuclear interaction [8]. For instance, in ${}^{12}C + \alpha$ and 4α cluster model calculations, the band-head energy of the $K^{\pi} = 0^{+12}C + \alpha$ band is calculated to be about $E_x(0_2^+) = 16$ MeV, which largely overestimates the experimental value $E_x(0^+_2) = 6.06$ MeV [6, 11]. Therefore, it was difficult to solve the problem of possible coexistence of ${}^{12}C + \alpha$ and tetrahedral 4α states in a similar energy region. Secondly, both non-microscopic and microscopic cluster models a priori assume existence of α clusters and/or a ¹²C cluster, and are not

able to check whether clusters are actually formed from nucleon degrees of freedom. In mean-field calculations, the spherical *p*-shell closed state is usually obtained for the ground state solution except for the cases using particularly strong exchange nuclear interactions [27–29]. Even though significant mixing of higher-shell components in the ground state of ¹⁶O has been suggested in recent works with extended mean-field and shell-model approaches [30–32], neither intrinsic shape nor cluster structure has been discussed explicitly. Moreover, it is generally difficult for mean-field approaches to describe well developed cluster structures in excited states.

Recently, we applied the antisymmetrized molecular dynamics (AMD) method [33–36] to ¹⁶O and found a tetrahedral shape with the 4α -cluster structure in a fully microscopic calculation based on nucleon degrees of freedom without assuming existence of clusters [37]. More recently, in a first principle calculation using the chiral nuclear effective field theory, the tetrahedral 4α structure has been found in the ground state of ¹⁶O[38].

Our aim is to investigate cluster structures of low-lying states of ¹⁶O. We focus on the possible coexistence of the tetrahedral 4α and ${}^{12}C + \alpha$ states and discuss, in particular, 4^+ states in the tetrahedral 4α and ${}^{12}C + \alpha$ bands. To answer to the questions whether 16 nucleons form 4 α clusters and whether they are arranged in a tetrahedral configuration, we first apply the method of variation after spin-parity projection (VAP) in the framework of AMD, which we call the AMD+VAP [39]. Then we combine the AMD+VAP with the generator coordinate method (GCM) [40] of ${}^{12}C(AMD) + \alpha$, in which we use the ${}^{12}C(AMD)$ cluster wave functions obtained by the AMD+VAP for ¹²C. The AMD+VAP method has been proved to be useful to describe structures of light nuclei and succeeded to reproduce properties of the ground and excited states of ¹²C [39, 41]. The ¹²C(AMD) + α GCM has been applied in our previous work to investigate positive-parity states of ${}^{16}O$ [16]. By combining the AMD+VAP with the ${}^{12}C(AMD) + \alpha$ GCM, we obtain better description of asymptotic behavior and excitation energies of ${}^{12}C + \alpha$ states. We calculate the positive- and negative-parity levels, transition strengths, and α -decay widths, and discuss cluster structures of ¹⁶O.

The paper is organized as follows. In the next section, the framework of the present calculation is explained. Section III describes the adopted effective interactions. The results of 16 O are shown in Sec. IV. Finally, we give a summary and outlooks in Sec. V.

II. FORMULATION

The present method is the AMD+VAP combined with the ${}^{12}C(AMD) + \alpha$ GCM. The details of the AMD+VAP are described in Refs. [39, 41]. For the formulation of the ${}^{12}C(AMD) + \alpha$ GCM, the reader is referred to Ref. [16].

A. AMD wave function and VAP

We define the AMD model wave function and perform energy variation to obtain the energy-minimum solution in the AMD model space. An AMD wave function for an A-nucleon system is given by a Slater determinant of Gaussian wave packets,

$$\Phi_{\text{AMD}}(\boldsymbol{Z}) = \frac{1}{\sqrt{A!}} \mathcal{A}\{\varphi_1, \varphi_2, ..., \varphi_A\},$$
(1)

where the ith single-particle wave function is written by a product of the spatial, intrinsic spin, and isospin wave functions as

$$\varphi_i = \phi_{\boldsymbol{X}_i} \chi_i^{\sigma} \chi_i^{\tau}, \qquad (2)$$

$$\phi_{\boldsymbol{X}_i}(\boldsymbol{r}_j) = \left(\frac{2\nu}{\pi}\right)^{4/3} \exp\left\{-\nu(\boldsymbol{r}_j - \frac{\boldsymbol{X}_i}{\sqrt{\nu}})^2\right\},\qquad(3)$$

$$\chi_i^{\sigma} = \left(\frac{1}{2} + \xi_i\right)\chi_{\uparrow} + \left(\frac{1}{2} - \xi_i\right)\chi_{\downarrow}.$$
 (4)

Here, $\phi_{\mathbf{X}_i}$ and χ_i^{σ} are the spatial and intrinsic spin functions, and χ_i^{τ} is the isospin function fixed to be proton or neutron. The width parameter ν is chosen to be a common value.

Thus, the AMD wave function is specified by a set of variational parameters, Z= $\{X_1, X_2, \ldots, X_A, \xi_1, \xi_2, \ldots, \xi_A\}$ for Gaussian center positions (X_1, \ldots, X_A) and intrinsic spin orientations (ξ_1,\ldots,ξ_A) of all single-nucleon wave functions, which are independently treated as variational parameters. In the AMD framework, existence of neither clusters nor a core nucleus is assumed, but nuclear structures are described based on nucleon degrees of freedom. Nevertheless, the AMD model space covers various cluster structures as well as shell-model structures owing to flexibility of spatial configurations of single-nucleon Gaussian wave functions, which are fully antisymmetrized. Therefore, if a cluster structure is favored in a system, the cluster structure is automatically obtained in the energy variation.

To express a J^{π} state, an AMD wave function is projected onto the spin-parity eigenstate,

$$\Phi^{J\pi}(\boldsymbol{Z}) = P_{MK}^{J\pi} \Phi_{\text{AMD}}(\boldsymbol{Z}), \qquad (5)$$

where $P_{MK}^{J\pi}$ is the spin-parity projection operator. To obtain the wave function for the J^{π} state, the VAP is performed for the J^{π} -projected AMD wave function,

$$\delta \frac{\langle \Phi^{J\pi}(\boldsymbol{Z}) | H | \Phi^{J\pi}(\boldsymbol{Z}) \rangle}{\langle \Phi^{J\pi}(\boldsymbol{Z}) | \Phi^{J\pi}(\boldsymbol{Z}) \rangle} = 0, \qquad (6)$$

with respect to variation $\delta \mathbf{Z}$. After the VAP, we obtain the optimum parameter set $\mathbf{Z}_{J^{\pi}}^{\text{opt}}$ for the J^{π} state. This method is called the AMD+VAP. The obtained AMD wave function $\Phi_{\text{AMD}}(\mathbf{Z}_{J^{\pi}}^{\text{opt}})$ expressed by a single Slater determinant is regarded as the intrinsic state of the J^{π} state. Note that the J^{π} -projected AMD wave function is no longer a Slater determinant and, in principle, contains higher correlations beyond the Hartree-Fock approach.

When a local minimum solution is obtained by the VAP for J^{π} , it is regarded as the second (or higher) J^{π} state. Another way to obtain the AMD configuration $\mathbf{Z}_{J_{2}^{\pi}}^{\text{opt}}$ optimized for the J_{2}^{π} state is VAP for the component orthogonal to the obtained J_{1}^{π} state,

$$\Phi_{\mathrm{exc}}^{J\pi}(\boldsymbol{Z}) = \left(1 - \frac{|\Phi^{J\pi}(\boldsymbol{Z}_{J_{1}^{\pi}}^{\mathrm{opt}})\rangle\langle\Phi^{J\pi}(\boldsymbol{Z}_{J_{1}^{\pi}}^{\mathrm{opt}})|}{\langle\Phi^{J\pi}(\boldsymbol{Z}_{J_{1}^{\pi}}^{\mathrm{opt}})|\Phi^{J\pi}(\boldsymbol{Z}_{J_{1}^{\pi}}^{\mathrm{opt}})\rangle}\right)\Phi^{J\pi}(\boldsymbol{Z}).$$
(7)

In the AMD+VAP method, all the AMD wave functions obtained by VAP for various $J_{n'}^{\prime \pi'}$ are superposed to obtain the final wave function for the J_n^{π} state,

$$\Psi_{\text{VAP}}^{^{16}\text{O}(J_n^{\pi})} = \sum_{K} \sum_{\beta = J_{n'}^{\pi'}} c_{\text{vap}}(J_n^{\pi}; K, \beta) P_{MK}^{J\pi} \Phi_{\text{AMD}}(\boldsymbol{Z}_{\beta}^{\text{opt}}),$$
(8)

where coefficients $c_{\text{vap}}(J_n^{\pi}; K, \beta)$ for the J_n^{π} state are determined by diagonalization of the norm and Hamiltonian matrices.

B. $^{12}C(AMD) + \alpha$ **GCM**

In the ¹²C(AMD) + α GCM, the ¹²C- α distance is treated as a generator coordinate. For the description of the ¹²C cluster, we use ¹²C wave functions $\Phi_{AMD}^{^{12}C}(\boldsymbol{Z}_{\beta_C}^{opt})$ obtained by the AMD+VAP for ¹²C. Here the label $\beta_{\rm C} = J_n^{\pi}$ is used for the ¹²C(J_n^{π}) state. In the present calculation we use three configurations, $\beta_{\rm C} = 0_1^+$, 0_2^+ , and 1_1^- , corresponding to ¹²C(0_1^+), ¹²C(0_2^+), and ¹²C(1_1^-), respectively. These three configurations describe well energy spectra of ¹²C as shown in Ref. [16].

To describe inter-cluster motion between ¹²C and α clusters, we superpose the ¹²C + α wave functions with various distance d using the ¹²C-cluster wave function $\Phi_{AMD}^{^{12}C}(-d/4; \mathbf{Z}_{\beta_{C}}^{\text{opt}})$ localized at a mean center-of-mass position -d/4 (d = (0, 0, d)) and the $(0s)^4 \alpha$ -cluster wave function $\Phi_{\alpha}(3d/4)$ at 3d/4. A ¹²C-cluster configuration, $\Phi_{AMD}^{^{12}C}(\mathbf{Z}_{\beta_{C}}^{\text{opt}})$, has a cluster structure with an intrinsic deformation oriented in a specific direction. To take into account angular momentum projection of the subsystem ¹²C, we consider rotation $\tilde{R}(\Omega)$ of the $\Phi_{AMD}^{^{12}C}(-d/4; \mathbf{Z}_{\beta_{C}}^{\text{opt}})$ around -d/4.

The total wave function for ${}^{16}O(J_n^{\pi})$ of the ${}^{12}C(AMD) + \alpha$ GCM model is written as

$$\Psi_{\alpha \text{GCM}}^{J_n^{\pi}} = \sum_{K, i, j, \beta_{\text{C}}} c_{\text{gcm}}(J_n^{\pi}; K, i, j, \beta_{\text{C}}) \Phi_{^{12}\text{C}+\alpha}^{J\pi K}(d_i, \Omega_j, \boldsymbol{Z}_{\beta_{\text{C}}}^{\text{opt}}),$$

$$(9)$$

$$\Phi_{^{12}C+\alpha}^{^{j}}(d,\Omega_j, \mathbf{Z}^{^{opt}}_{\beta_C}) \equiv P_{MK}^{J\pi} \mathcal{A}\left\{\tilde{R}(\Omega)\Phi_{^{12}C}^{^{AMD}}(-\mathbf{S}/4; \mathbf{Z}^{^{opt}}_{\beta_C}) \cdot \Phi_{\alpha}(3\mathbf{d}/4)\right\},$$
(10)

where coefficients $c_{\rm gcm}(J_n^{\pi}; K, i, j, \beta_{\rm C})$ are determined by solving the Hill-Wheeler equation [40], i.e. diagonalizing the norm and Hamiltonian matrices. The superposition of rotated ¹²C-cluster wave functions is equivalent to linear combination of various spin states of the ¹²C cluster projected from the intrinsic state. In addition to ¹²Ccluster rotation, excitation of the ¹²C cluster is taken into account by superposing configurations, $\beta_{\rm C} = 0_1^+, 0_2^+, 1_1^-$. Moreover, 3α breaking is already taken into account in $\Phi_{\rm AMD}^{12}(\mathbf{Z}_{\beta_{\rm C}}^{\rm opt})$.

C. AMD+VAP combined with ${}^{12}C(AMD) + \alpha$ GCM

We combine the AMD+VAP method with the ${\rm ^{12}C(AMD)} + \alpha$ GCM by superposing all basis wave functions,

$$\Psi_{\text{VAP}+\alpha\text{GCM}}^{^{16}\text{O}(J_n^{\pi})} = \sum_{K,\beta} c_{\text{vap}}(J_n^{\pi}; K, \beta) P_{MK}^{J\pi} \Phi_{\text{AMD}}(\boldsymbol{Z}_{\beta}^{\text{opt}})$$
(11)
+
$$\sum_{K,i,j,\beta_{\text{C}}} c_{\text{gcm}}(J_n^{\pi}; K, i, j, \beta_{\text{C}}) \Phi_{^{12}\text{C}+\alpha}^{J\pi K}(d_i, \Omega_j, \boldsymbol{Z}_{\beta_{\text{C}}}^{\text{opt}}),$$
(12)

where coefficients, c_{vap} and c_{gcm} , are determined by the diagonalization of the norm and Hamiltonian matrices. We call this method "VAP+ α GCM,".

III. EFFECTIVE NUCLEAR INTERACTIONS

In the present calculation, we use the effective nuclear interactions with the parametrization same as that used for ¹²C in the AMD+VAP calculation [39, 41]. They are the MV1 central force [42] and the G3RS spin-orbit force [43, 44]. The MV1 force contains finite-range twobody and zero-range three-body terms. We use the case-1 parametrization of the MV1 force and set the Bartlett (b), Heisenberg (h), and Majorana (m) parameters as b = h = 0 and m = 0.62. As for strengths of the tworange Gaussian of the G3RS spin-orbit force, we use $u_I = -u_{II} \equiv u_{ls} = 3000$ MeV to reproduce the 2_1^+ excitation energy of ¹²C with the MV1 force. The Coulomb force is approximated using a seven-range Gaussian form.

With these interactions, properties of the ground and excited states of ¹²C are described well by the AMD+VAP calculation [39, 41]. As for a symmetric nuclear matter, the MV1 force with the present parametrization gives the saturation density $\rho_s = 0.192$ fm⁻³, the saturation energy $E_s = -17.9$ MeV, the effective nucleon mass $m_{\text{SNM}}^* = 0.59m$, and the incompressibility K = 245 MeV.

It is known that usual two-body effective nuclear interactions with mass-independent parameters have an overshooting problem of nuclear binding and density with increase of the mass number and are not able to describe the saturation property. The overshooting problem is improved with the use of the MV1 force, because it contains a zero-range three-body force, which is equivalent to a density-dependent force for spin and isospin saturated systems. In the sense that the MV1 force consists of finite-range two-body and "density-dependent" zerorange forces, it can be categorized to a similar type interaction to Gogny forces.

The present interaction parameters gives reasonable result for the α , ¹²C, and ¹⁶O bindings compared with the experimental binding energies (B.E.) of α (28.30 MeV), ¹²C (92.16 MeV), and ¹⁶O (127.62 MeV): the calculated B.E. of the $(0s)^4 \alpha$ particle is 27.8 MeV, that of ¹²C obtained by the AMD+VAP with 3 configurations (¹²C(0₁⁺), ¹²C(0₂⁺), and ¹²C(1₁⁻)) is 87.6 MeV, and that of ¹⁶O with the AMD+VAP (VAP+ α GCM) is 123.0 (123.5) MeV. The calculated α -decay threshold of ¹⁶O is about 8 MeV, which is in reasonable agreement with the experimental value 7.16 MeV.

IV. RESULTS

A. Procedure and parameter setting

The width parameter ν for all wave functions of α , ¹²C, and ¹⁶O is chosen to be a common value so that the center of mass motion can be exactly removed. In the present calculation, we use $\nu = 0.19$ fm⁻², which minimizes the energies of ¹²C and ¹⁶O.

In the AMD+VAP calculation of ¹⁶O, we obtain 9 configurations (β) for $J_n^{\pi} = 0_{1,2}^+$, 2_1^+ , $4_{1,2}^+$, 1_1^- , 2_1^- , 3_1^- , and 5_1^- . First we obtain the 0_1^+ configuration $Z_{0_1^+}^{\text{opt}}$ with the VAP without the orthogonal condition, and next obtain the 0_2^+ configuration $Z_{0_2^+}^{\text{opt}}$ with the VAP with the condition orthogonal to the 0_1^+ . For other J^{π} , we iteratively achieve the VAP without the orthogonal condition by starting from $Z_{0_1^+}^{\text{opt}}$ and $Z_{0_2^+}^{\text{opt}}$ as initial configurations. In the VAP for $J^{\pi} = 4^+$, we found minimum and local minimum solutions for the 4_1^+ and 4_2^+ configurations. For J^{π} other than 4^+ , we did not obtain local minimum solutions but obtained only a minimum solution in two cases of initial configurations.

In the ¹²C(AMD) + α GCM, we use inter-cluster distances $d_i = 1.2, 2.4, 3.6, \ldots, 8.4$ fm (7 points with 1.2 fm interval) for $\beta_{\rm C} = 0_1^+$ and 0_2^+ of the ¹²C configurations. For $\beta_{\rm C} = 1_1^-$, we adopt $d_i = 1.2, 2.4, 3.6 \cdots$, 6.0 fm (5 points with 1.2 fm interval) to save computational costs. For Euler angles Ω_j of the ¹²C-cluster rotation $\tilde{R}(\Omega_j)$ we use seventeen points $(j = 1, \ldots, 17)$, as described in Ref. [16].

In the K-mixing, we truncate $|K| \ge 5$ components to save computational resources.

As described previously, we combine the AMD+VAP and $^{12}C(AMD) + \alpha$ GCM to obtain final result. In the

AMD+VAP, each ¹⁶O wave function is essentially expressed by the J^{π} state projected from a Slater determinant, and therefore, it is useful to discuss an intrinsic shape of the state. In other words, strong-coupling cluster structures are obtained within the AMD+VAP. On the other hand, the ¹²C(AMD) + α GCM is essential to describe weak-coupling ¹²C + α cluster states, for which the angular momentum projection of the subsystem ¹²C is necessary. In the present paper, we start from the AMD+VAP result (hereafter we call it the VAP result) and then analyze the VAP+ α GCM result to discuss how the VAP result is affected by mixing of ¹²C(AMD) + α configurations. Note that the obtained VAP states show predominantly 4α structures, which are approximately included by the ¹²C(AMD) + α model space.

B. Energies, radius, and transitions

The calculated and experimental values for B.E., rootmean-square(r.m.s.) radius, and $^{12}\mathrm{C}+\alpha$ threshold are listed in Table I. The ground state properties calculated by the VAP and VAP+ $\alpha\mathrm{GCM}$ are similar to each other, and they are in reasonable agreement with the experimental data.

TABLE I: The calculated and experimental values of B.E., r.m.s. radius, and the $^{12}\mathrm{C}+\alpha$ threshold energy. The experimental r.m.s radius is reduced from the charge radius in Ref. [45]

| | VAP | $\mathrm{VAP}{+}\alpha\mathrm{GCM}$ | exp. |
|-------------------------|-------|-------------------------------------|--------|
| B.E. (MeV) | 123.0 | 123.5 | 127.62 |
| r.m.s. radius (fm) | 2.69 | 2.73 | 2.55 |
| $^{12}C + \alpha (MeV)$ | 7.6 | 8.2 | 7.16 |

Energy levels are shown in Fig. 1. In the figure, the energy levels in the ground and ${}^{12}C + \alpha$ bands are connected by dashed and solid lines, respectively. In a usual assignment, the experimental 0^+_2 , 2^+_1 , 4^+_1 , 1^-_2 , 3^-_2 , and 5^-_1 states are considered to belong to the $K^{\pi} = 0^{\pm} {}^{12}C + \alpha$ cluster bands from α -decay and α -transfer properties of these states. For the ground band, we tentatively assign the experimental 0^+_1 , 3^-_1 , and 4^+_2 states as band members following the assignment of Ref. [19]. In the VAP and VAP+ α GCM results, we can categorize calculated energy levels into the ground and ${}^{12}C + \alpha$ bands based on E2 transition properties as well as analysis of intrinsic structures. In the VAP calculation, the 4^+ , 1^- , and 3^- states of the ${}^{12}C + \alpha$ band are not obtained as local minimum solutions, but they are constructed by the J^{π} projection from the ${}^{12}C + \alpha$ cluster structure obtained for 0^+_2 , 2^+_1 , and 5^-_1 .

Excitation energies of the ¹²C + α states are much overestimated by the VAP calculation compared with the experimental data. The $K^{\pi} = 0^+$ band-head energy of the VAP is $E_x(0_2^+) = 13.1$ MeV, which is about

twice higher than the experimental value (7.16 MeV). The VAP+ α GCM calculation gives a better result for the ${}^{12}C + \alpha$ band energies owing to rotation and internal excitation of the ¹²C cluster. The VAP+ α GCM gives $E_x(0_2^+) = 9.7$ MeV of the band-head energy. The energy is still higher than the experimental value, but the overestimation is significantly improved by the present VAP+ α GCM calculation compared with the theoretical value $E_x(0^+_2) \sim 16$ MeV of microscopic cluster model calculations with the Volkov interaction. As a result of the significant energy reduction of the ${}^{12}C + \alpha$ states, the ordering of the ground and ${}^{12}C + \alpha$ bands is reversed at $J^{\pi} = 4^+$ from the VAP to the VAP+ α GCM. The 4^+_1 state is the ground band member in the VAP, whereas it belongs to the $K^{\pi} = 0^{+12}C + \alpha$ band in the VAP+ α GCM consistently to the usual assignment of the experimental levels and also that of Ref. [19]. Strictly speaking, state mixing occurs between the 4_1^+ and 4_2^+ states as discussed later.

In Table II, the calculated E2, E3, E4, and isoscalar dipole (IS1) transition strengths are shown compared with experimental data. We also show the theoretical values of Ref. [5] calculated by a semi-microscopic $^{12}C + \alpha$ cluster model with the orthogonal condition model (OCM) [46]. In the VAP result, the E2 transition for $4^+_1 \rightarrow 2^+_1$ is weak because these states belong to different bands, which contradicts to the experimental strong E2 transition. On the other hand, the B(E2)value calculated by the VAP+ α GCM is as large as the experimental data. Relatively large B(E2) values for the in-band transitions in the $^{12}C + \alpha$ bands are consistent with experimental data.

The E3 transition strength for $3_1^- \rightarrow 0_1^+$ is considerably large in both calculations because of the dominant tetrahedral 4α component in the 0_1^+ and 3_1^- states. The calculated B(E3) is in good agreement with the experimental data. It should be pointed out that the ground state 4α correlation gives important contribution to the enhancement of $B(E3; 3_1^- \rightarrow 0_1^+)$. Indeed, if we assume the *p*-shell closed configuration of the final 0^+ state, the strength from the 3_1^- state of the VAP+ α GCM becomes as small as $B(E3) = 26 \ e^2$ fm, indicating that higher shell components contribute to the dominant part of the E3 strength. The 12 C + α OCM calculation fails to reproduce the large B(E3) value because spatially developed 3α configurations in the 12 C cluster are ignored in the calculation.

The calculated values of B(E4) for $4^+_1 \rightarrow 0^+_1$ are consistent with the experimental value in both of the VAP and VAP+ α GCM calculations. Naively, it seems to contradict to the different assignments of the 4^+_1 state in two calculations. In the VAP result, the 4^+_1 state belongs to the ground band with a dominant tetrahedral 4α component. The tetrahedral intrinsic state gives $B(E4) = 260 \ e^2 \text{fm}^8$ in the VAP. On the other hand, in the VAP+ α GCM, the 4^+_1 is dominant tetrahedral 4α component different from the dominant tetrahedral 4α component of the 0^+_1 . However, in the VAP+ α GCM

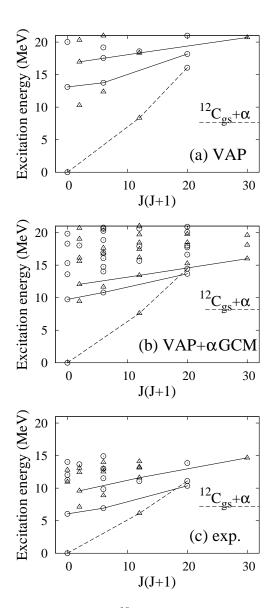


FIG. 1: Energy levels of ¹⁶O calculated by (a) the VAP, (b) VAP+ α GCM, and (c) those of the experimental data. The positive- and negative-parity levels are shown by circles and triangles, respectively. The ground and ¹²C + α bands are connected by dashed and solid lines, respectively.

result, mixing of the tetrahedral 4α and ${}^{12}C + \alpha$ components occurs in the 4_1^+ and 4_2^+ states and enhances the $B(E4; 4_1^+ \rightarrow 0_1^+)$ value. Moreover, slight mixing of the ${}^{12}C + \alpha$ component in the 0_1^+ also increases the E4strength in the VAP+ α GCM. Consequently, the calculated $B(E4; 4_1^+ \rightarrow 0_1^+)$ is $B(E4; 4_1^+ \rightarrow 0_1^+) = 360 \ e^2 \text{fm}^8$ in the VAP+ α GCM. Note that the ground state 4α correlation gives significant contribution to the E4 transition. If we assume the *p*-shell closed 0^+ state, the B(E4) values for the 4_1^+ state of the VAP is reduced to be B(E4) = 17 $e^2 \text{fm}^8$ and that of the VAP+ α GCM is $B(E4) = 4 \ e^2 \text{fm}^8$. It indicates again that higher shell components enhance the E4 strength. In the experimental measurement of E4 transitions by (e, e') scattering [20], it has been reported that the E4 transition strength for $0_1^+ \rightarrow 4_2^+$ is the same order as that for $0_1^+ \rightarrow 4_1^+$. It may support the strong state mixing between two 4^+ states.

For the IS1 strength, it has been experimentally known that the low-energy IS1 strength exhausts significant fraction of the energy weighted sum rule (EWSR) [47]. The present calculation gives the significant IS1strength for $0_1^+ \rightarrow 1_1^-$ with 4-5% of the EWSR, which is consistent with the experimental data.

TABLE II: E2, E3, E4, and IS1 transition strengths in ¹⁶O. The calculated and experimental values, and theoretical values of Ref. [5] are listed. For the IS1 transition strengths, values in parentheses are ratio to the energy weighted sum rule [47]. Experimental data are taken from Refs. [47, 48].

| $J_i^{\pi} \to J_f^{\pi}$ | VAP | $VAP + \alpha GCM$ | exp. | Ref. [5] | | | | |
|--|-------------------|--------------------|--------------------|----------|--|--|--|--|
| B(E2) (e ² fm ⁴) | | | | | | | | |
| $2^+_1 \rightarrow 0^+_1$ | 4.5 | 3.1 | $7.4{\pm}0.2$ | 2.48 | | | | |
| $2_1^+ \to 0_1^+$ | 51 | 141 | 65 ± 7 | 60.1 | | | | |
| $2_2^+ \to 0_1^+$ | 0.1 | 2.5 | $0.07 {\pm} 0.007$ | 0.489 | | | | |
| $2^+_2 \rightarrow 0^+_2$ | 8.4 | 44 | $2.9{\pm}0.7$ | 4.64 | | | | |
| $4_1^+ \to 2_1^+$ | 5.7 | 180 | $156{\pm}14$ | 96.2 | | | | |
| $4_2^+ \to 2_1^+$ | 58 | 68 | _ | _ | | | | |
| $1^1 \rightarrow 3^1$ | 27 | 35 | 50 ± 12 | 27.6 | | | | |
| $2^1 \rightarrow 1^1$ | 8.5 | 10.6 | 25 ± 4 | 17.5 | | | | |
| $2^1 \rightarrow 3^1$ | 11.4 | 14.9 | 20 ± 2 | 9.74 | | | | |
| $1^2 \to 3^1$ | 1.5 | 0.9 | _ | _ | | | | |
| B(E3) | $(e^2 fm^6)$ | | | | | | | |
| $3^1 \rightarrow 0^+_1$ | 191 | 218 | 205 ± 11 | 29.6 | | | | |
| $3^1 \to 0^+_2$ | 19.2 | 0.3 | — | _ | | | | |
| $B(E4) \ (e^2 fm^8)$ | | | | | | | | |
| $4^+_1 \rightarrow 0^+_1$ | 260 | 360 | 380 ± 130 | | | | | |
| $4_1^+ \rightarrow 0_2^+$ | 430 | 4.0×10^4 | — | — | | | | |
| $4_2^+ \rightarrow 0_1^+$ | 110 | 78 | — | — | | | | |
| $4_2^+ \to 0_2^+$ | 4.8×10^3 | 1.50×10^4 | _ | _ | | | | |
| $B(IS1) \ (\text{fm}^6) \ (\text{EWSR ratio})$ | | | | | | | | |
| $0^+_1 \rightarrow 1^1$ | 125~(4.0%) | 165~(4.6%) | (4.2%) | _ | | | | |
| $0^+_1 \rightarrow 1^2$ | 7.9 | 4.8 | _ | _ | | | | |

C. Intrinsic structures

Since a single AMD wave function is given by a Slater determinant, the AMD wave function $\Phi_{AMD}(\mathbf{Z}_{J_n^{\pi}}^{opt})$ optimized for J_n^{π} in the VAP is regarded as the intrinsic state of the corresponding state. Density distribution of the intrinsic states obtained by the VAP is shown in Figs. 2 and 3.

The intrinsic density shows that four α clusters are predominantly formed in the ground and excited states of ¹⁶O. The 0⁺₁, 4⁺₁, 1⁻₁, 2⁻₁, and 3⁻₁ states show tetrahedral 4α structures. The shapes are not an ideal tetrahedral configuration with the T_d symmetry but somewhat distorted tetrahedral ones. On the other hand, the 0^+_2 , 2^+_1 , 4^+_2 , and 5^-_1 states show ${}^{12}\text{C} + \alpha$ cluster structures, in which an α cluster is located far from the ${}^{12}\text{C}$ cluster with 3α structures. In particular, in the 4^+_2 state, the 3α structure of the ${}^{12}\text{C}$ cluster is clearly seen and the last α cluster is aligned almost on the 3α plane. It is a similar structure to the planer 4α configuration suggested in Ref. [8] for the excited $K^{\pi} = 0^+$ band.

In the VAP+ α GCM, the ¹⁶O wave functions are expressed by superposition of the VAP and ${}^{12}C(AMD) + \alpha$ wave functions. In general, a strong-coupling cluster having a specific intrinsic shape such as the tetrahedral or planar 4α structures may have a large overlap with the dominant configuration, whereas a weak-coupling cluster state such as the $^{12}\mathrm{C}(0^+_1)+\alpha$ structure should contain components of various configurations. For the 0_1^+ , 1_1^- , 2_1^- , and 3_1^- states, the VAP+ α GCM wave functions contain significant components of the corresponding VAP states with more than 80% overlap, meaning that these states are understood as strong-coupling cluster states with the specific intrinsic shapes. For each state, the dominant VAP wave function can be approximately regarded as the intrinsic state. On the other hand, the $^{12}C + \alpha$ band members of the VAP+ α GCM contain the VAP component with less than 55% and somewhat show weak-coupling cluster features. As discussed later, the states in the $K^{\pi} = 0^{\pm 12}C + \alpha$ bands contain significant ${}^{12}C(0^+_1) + \alpha$ component with a rather large inter-cluster distance indicating that they are understood as weakcoupling ${}^{12}C(0_1^+) + \alpha$ states. For 4^+ states, the 4_1^+ of the VAP+ α GCM has minor (30%) VAP 4_1^+ component and major (50%) VAP 4_2^+ component, whereas the 4_2^+ of the VAP+ α GCM has dominant (55%) VAP 4⁺₁ and minor (30%) VAP 4^+_2 components. It indicates that the level inversion occurs between the VAP and VAP+ α GCM calculations: the 4_1^+ and 4_2^- states in the VAP+ α GCM are approximately assigned to the ${}^{12}C + \alpha$ and tetrahedral 4α bands, respectively. However, they still contain minor VAP components by 30% indicating significant state mixing between two 4^+ states.

As discussed in 1937 by Wheeler [1], the ideal tetrahedral 4α configuration with the T_d symmetry and its vibration construct specific band structures. We here discuss how much components of the T_d modes are contained in the 0⁺, 3⁻, 4⁺, and 1⁻ states obtained in the present calculation. We introduce the Brink-Bloch(BB) 4α -cluster wave function [49] with the T_d symmetry and that for the vibration mode and calculate overlap with the VAP and VAP+ α GCM wave functions. The BB 4α cluster wave function is written as

$$\Phi^{4\alpha}(S_1, \boldsymbol{S}_2, \boldsymbol{S}_3, \boldsymbol{S}_4) = \mathcal{A} \left\{ \Phi_{\alpha}(\boldsymbol{S}_1) \Phi_{\alpha}(\boldsymbol{S}_2) \Phi_{\alpha}(\boldsymbol{S}_3) \Phi_{\alpha}(\boldsymbol{S}_4) \right\}.$$
(13)

For the BB 4 α -cluster wave function $\Phi_{T_d}^{4\alpha}(d)$ with the T_d

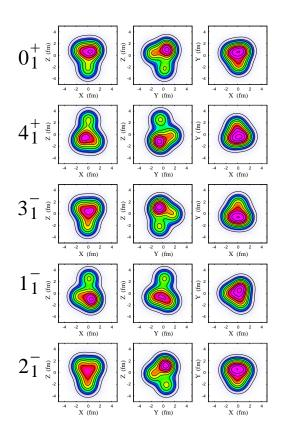


FIG. 2: (Color on-line) Density distributions in the intrinsic states obtained by the VAP for the 0_1^+ , 4_1^+ , 3_1^- , 1_1^- , and 2_1^- states. The densities integrated along the Y, X, and Z axes are plotted on the (left) X-Z, (middle) Y-Z, and (right) X-Y planes, respectively.

symmetry, we choose the 4α configuration S_i

$$\mathbf{S}_1 = \frac{d}{\sqrt{3}}(1, 1, -1),\tag{14}$$

$$\mathbf{S}_2 = \frac{d}{\sqrt{3}}(1, -1, 1),\tag{15}$$

$$S_3 = \frac{d}{\sqrt{3}}(-1, -1, -1), \tag{16}$$

$$S_4 = \frac{d}{\sqrt{3}}(-1, 1, 1). \tag{17}$$

Here d is the size parameter of the T_d -invariant tetrahedral configuration of 4α . For the wave function $\Phi^{4\alpha}_{T_d(F)}(d)$ corresponding to the mode "F", which is a vibration mode for the 1^- state on the T_d -invariant tetrahedral

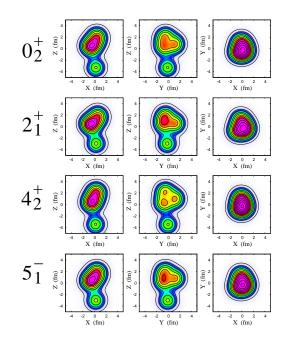


FIG. 3: (Color on-line) Same as Fig. 2 but for the $0^+_2,\,2^+_1,\,4^+_2,\,5^-_1$ states.

configuration, we set

$$\boldsymbol{S}_1 = \frac{d}{\sqrt{3}} (1, 1 + \epsilon, -(1 + \epsilon)), \qquad (18)$$

$$\boldsymbol{S}_2 = \frac{d}{\sqrt{3}}(1, -1+\epsilon), 1+\epsilon), \qquad (19)$$

$$S_3 = \frac{d}{\sqrt{3}}(-1, -(1-\epsilon), -(1-\epsilon)), \qquad (20)$$

$$S_4 = \frac{d}{\sqrt{3}}(-1, (1-\epsilon), (1-\epsilon)), \qquad (21)$$

where ϵ is taken to be an enough small value.

The VAP wave functions for the 0_1^+ , 3_1^- , and 4_1^+ states have maximum overlaps with the J^{π} -projected T_d wave function and that for the 1_1^- state has maximum overlap with the J^{π} -projected $T_d(F)$ wave function at a finite size d=1.5-1.7 fm. Table III shows calculated values of the T_d and $T_d(F)$ components in the VAP and VAP+ α GCM wave functions at d = 1.6 fm. It also shows the components in the single-base VAP wave function $\Phi^{J\pi}(\mathbf{Z}_{J_{\tau}^{\pi}}^{\text{opt}})$ without configuration mixing of the VAP wave functions. The 0^+_1 and 3^-_1 states contain significant T_d component as 90% and 60-70%, respectively, leading to an interpretation that they are approximately regarded as the T_d band members. However, there is no 4^+ state having dominant T_d component. Since the single-base VAP wave function for the 4_1^+ state has a distorted tetrahedral intrinsic structure, two 4⁺ states obtained from K = 0 and K = 2components by the J^{π} projection share the T_d component. These two 4^+ states correspond to the 4^+_1 and 4^+_3 states in the VAP result. In the VAP+ α GCM result, the T_d component is fragmented further because of mixing

with ${}^{12}C + \alpha$ components. As a result of the distortion from the T_d symmetry of the intrinsic 4α structure and the mixing with ${}^{12}C + \alpha$ components the T_d component of the 4_2^+ state is reduced to 16% in the VAP+ α GCM result. For the vibration $T_d(F)$ mode, the obtained $1_1^$ state contains significant $T_d(F)$ component as 50 - 60%meaning that the 1_1^- state can be roughly categorized into the $T_d(F)$ band.

Elliott assigned the 0_1^+ , 3_1^- , and 4_2^+ states as the T_d band [19], whereas Bijker and Iachello assigned the 0_1^+ , 3_1^- , and 4_1^+ states as the T_d band and the 1_1^- state as the vibration $T_d(F)$ band [24, 25]. For the 0^+_1 , 3^-_1 , and 1^-_1 states, our result is approximately consistent with their assignment. However for the 4^+ state, it is indicated that the T_d symmetry is not stable at $J^{\pi} = 4^+$ and its identity does not remain in 4^+ states of ${}^{16}O$. As discussed previously, we assigned the 0_1^+ , 3_1^- , and 4_2^+ states as the ground band members in the VAP+ α GCM because they contain more than 55% components of the corresponding VAP wave functions, which clearly show the similar tetrahedral 4α structure. Our assignment of the 4^+_2 to the ground band is consistent with that by Elliott, but the ground band is constructed from tetrahedral 4α structure somewhat distorted from the ideal T_d symmetry in the present result. It should be also noted again that significant state mixing occurs between 4_1^+ and 4_2^+ states.

TABLE III: Tetrahedral 4α component in the ¹⁶O wave functions obtained by the VAP and VAP+ α GCM calculations. Calculated overlaps with the T_d and $T_d(F)$ wave functions with the size d = 1.6 fm are shown.

| | 1-base VAP | | VAP | | $\mathrm{VAP}{+}\alpha\mathrm{GCM}$ | |
|-------------|------------|----------|-------|----------|-------------------------------------|----------|
| | E_x | T_d | E_x | T_d | E_x | T_d |
| 0_{1}^{+} | 0.0 | 0.92 | 0.0 | 0.91 | 0.0 | 0.89 |
| 0_{2}^{+} | | | 13.1 | 0.01 | 9.7 | 0.01 |
| 3_{1}^{-} | 9.4 | 0.69 | 8.3 | 0.65 | 7.6 | 0.61 |
| 3_{2}^{-} | | | 18.3 | 0.05 | 13.4 | 0.02 |
| 4_{1}^{+} | 17.1 | 0.36 | 16.1 | 0.29 | 13.7 | 0.09 |
| 4_{2}^{+} | 21.9 | 0.20 | 18.2 | 0.02 | 14.5 | 0.16 |
| 4_{3}^{+} | | | 21.0 | 0.28 | 16.6 | 0.05 |
| 4_{4}^{+} | | | | | 17.7 | 0.02 |
| 4_{5}^{+} | | | | | 18.0 | 0.16 |
| | E_x | $T_d(F)$ | E_x | $T_d(F)$ | E_x | $T_d(F)$ |
| 1_{1}^{-} | 11.0 | 0.65 | 10.3 | 0.60 | 9.4 | 0.52 |
| 1_{2}^{-} | | | 17.0 | 0.04 | 12.1 | 0.06 |

D. 12 **C** + α cluster feature

Figures 4 and 5 show ${}^{12}C(0_1^+) + \alpha$ component in the positive- and negative-parity states, respectively. The component is calculated by overlap with a ${}^{12}C(0_1^+) + \alpha$ cluster wave function at a certain distance (d) in the same way as Ref. [50]. The ${}^{12}C(0_1^+)$ cluster configuration is

determined in an asymptotic region (d = 8.4 fm is chosen in the present case) by diagonalization within a fixed-dmodel space of

$$\Phi_{^{12}C+\alpha}^{J\pi K}(d=8.4 \text{ fm}, \Omega_j, \boldsymbol{Z}_{\beta_C}^{\text{opt}}).$$
(22)

We truncate intrinsic configurations of ¹²C as $\beta_{\rm C} = 0_1^+$ and 0_2^+ for simplicity. In Figs. 4 and 5, the calculated result for positive- and negative-parity states of the VAP+ α GCM is shown as functions of d. The 0_2^+ , 2_1^+ , and 4_1^+ states have large ¹²C(0_1^+) + α component with maximum amplitude around d = 5 fm, indicating that these states have the spatially developed ¹²C(0_1^+) + α cluster structure. The 1_2^- , 3_2^- , and 5_1^- states also have large ¹²C(0_1^+) + α component with maximum amplitude around d = 6 - 7 fm and show further development of the ¹²C(0_1^+) + α cluster structure. It indicates that these states belong to the $K^{\pi} = 0^{\pm}$ bands constructed from the ¹²C(0_1^+) + α structure, consistently with the strong in-band E2 transitions.

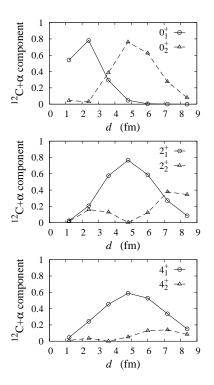


FIG. 4: ${}^{12}C(0_1^+) + \alpha$ component in the positive-parity states obtained by the VAP+ α GCM.

In Table IV, calculated α -decay widths are compared with experimental data. We also show the theoretical values of a semi-microscopic $^{12}C + \alpha$ calculation in Ref. [5]. The reduced widths are evaluated from the $^{12}C(0_1^+) + \alpha$ component at a channel radius a [51]. The squared dimensionless α -decay width θ_{α}^2 evaluated from the experimental α -decay widths are remarkably large for the 0_2^+ , 2_1^+ , 4_1^+ , 1_2^- , 3_2^- , 5_1^- states. The calculated θ_{α}^2 values at a = 6.0 fm reasonably agree with the experimental values and also are consistent with the theoretical values of

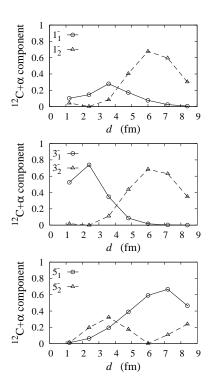


FIG. 5: Same as Fig. 4 but for the negative-parity states.

Ref. [5].

Figures 6 and 7 show occupation probability of oscillator quanta N shells in a harmonic oscillator basis expansion. Here we use the size parameter $b = 1/\sqrt{2\nu}$ of the harmonic oscillator. For the ${}^{12}C + \alpha$ cluster states, the occupation probability is distributed widely in a higher shell region. In particular, the distribution is very broad in the VAP+ α GCM result because of the spatially developed ${}^{12}C + \alpha$ cluster structure. The 0^+_1 , 1^-_1 , 3^-_1 , and 4^+_1 states of the VAP result are dominated by the N = 12, 13, 13, 14 shell component corresponding to the 0p0h, 1p1h, 1p1h, and 2p2h on the p shell, respectively. However, they also contain more than 50% higher shell components, which come from cluster correlations in the finite size 4α configurations. The higher shell mixing in these states becomes large in the VAP+ α GCM result. It should be stressed that the significant higher shell mixing in the 0_1^+ state, i.e. the ground state cluster correlation enhances $B(E3; 0^+_1 \rightarrow 3^-_1)$ and $B(E3; 0^+_1 \rightarrow 4^-_1)$ as mentioned previously.

SUMMARY AND OUTLOOKS V.

We have investigated structures of the ground and excited states of ¹⁶O with the AMD+VAP method combined with the ${}^{12}C(AMD) + \alpha$ GCM. The present result reasonably reproduces the experimental data of energy spectra, E2, E3, E4, and IS1 transitions as well as α decay properties.

The formation of 4 α clusters has been confirmed from

TABLE IV: α -decay properties. Experimental α -decay energies $(E_{\alpha}(\text{MeV}))$, the widths $\Gamma(\text{MeV})$, and the squared dimensionless reduced widths θ_{α}^2 . The experimental values of θ_{α}^2 are reduced by assuming the single channel ${}^{12}C(0^+) + \alpha$ decay. Theoretical values are calculated by the VAP+ α GCM. The values of the ${}^{12}C + \alpha$ OCM calculation in Ref. [5] are also shown. The channel radii a = 4.8 fm and a = 6 fm are chosen.

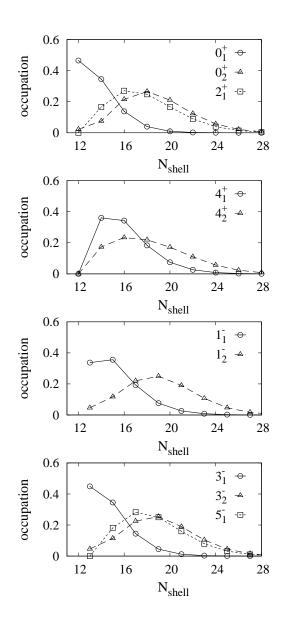
| | E_{α} | Г | $	heta_{lpha}^2$ | | | | |
|-------------|--------------|--------|------------------|---------|---------|-------|----------|
| | | | exp. | | cal. | | Ref. [5] |
| | | | a = 4.8 | a = 6 | a = 4.8 | a = 6 | a = 6 |
| 0_{2}^{+} | -1.11 | | | | 0.23 | 0.19 | |
| 0_{3}^{+} | 4.89 | 1.5 | 0.00036 | 0.00039 | 0.005 | 0.032 | 0.075 |
| 2_{1}^{+} | -0.24 | | | | 0.23 | 0.18 | |
| | | | | 0.00090 | | | 0.0063 |
| 2^{+}_{3} | 4.36 | 71 | 0.035 | 0.029 | 0.002 | 0.003 | 0.039 |
| 4_{1}^{+} | 3.19 | 26 | 0.60 | 0.14 | 0.18 | 0.16 | 0.21 |
| 4_{2}^{+} | 0.28 | 0.0018 | 0.00054 | 0.016 | 0.039 | 0.023 | |
| 1_1^- | -0.05 | | | | 0.052 | 0.023 | |
| 1_{2}^{-} | 2.42 | 420 | 0.76 | 0.48 | 0.12 | 0.20 | 0.33 |
| 3_{1}^{-} | 03 | | | | 0.026 | 0.005 | |
| 3_{2}^{-} | 4.4 | 800 | 0.79 | 0.47 | 0.13 | 0.21 | 0.29 |
| 5_{1}^{-} | 7.50 | 670 | 0.69 | 0.31 | 0.12 | 0.18 | 0.16 |
| | | | | | | | |

nucleon degrees of freedom in the present calculation without assuming existence of any clusters. They form the (distorted) tetrahedral 4α structure in the low-lying states, 0_1^+ , 3_1^- , 4^+ , 1_1^- , and 2_1^- , and the ${}^{12}C + \alpha$ cluster structures in the excited states near and above the $^{12}\mathrm{C} + \alpha$ threshold.

The $0_1^+, 3_1^-$, and 4_2^+ states are assigned to the ground band constructed from the tetrahedral 4α structure. The tetrahedral 4α structure does not necessarily have the ideal tetrahedral configuration with the T_d symmetry, but a somewhat distorted tetrahedral shape. Nevertheless, the 0_1^+ and 3_1^- have significant (90% and 60%) component of the T_d -invariant 4α configuration projected onto the J^{π} eigen state, and therefore, they can be approximately interpreted as the T_d band members. In 4⁺ states, the T_d component is shared mainly by two 4⁺ states because of the distortion of the tetrahedral shape from the T_d symmetry, and fragmented further by mixing of $^{12}\mathrm{C}+\alpha$ states. It indicates that the tetrahedral 4α structure may be rather fragile at $J^{\pi} = 4^+$, and the ideal T_d member with 4^+ does not appear in ¹⁶O. The 1_1^- state can be roughly categorized into the vibration mode, $T_d(F)$ band.

Our assignment of the 4^+_2 to the ground band is consistent with that of Ref. [19]. However, the 4_2^+ state is not the ideal T_d member but has the distorted tetrahedral 4α shape as the dominant component. It should be also noted that significant state mixing occurs between 4_1^+ and 4_2^+ states.

The ${}^{12}C + \alpha$ cluster structure constructs the $K^{\pi} = 0^+$



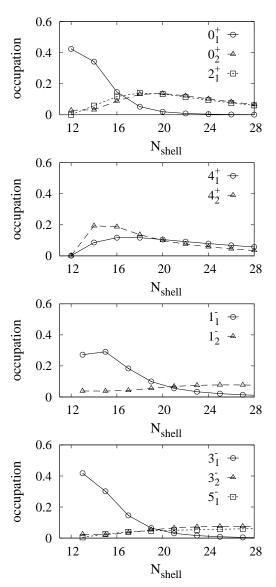


FIG. 6: Occupation probability of N shells in the harmonic oscillator expansion in the states obtained by the VAP.

band consisting of the 0_2^+ , 2_1^+ , 4_1^+ and the $K^{\pi} = 0^$ band of 1_1^- , 3_2^- , 5_1^- . These states contain the dominant ${}^{12}C(0_1^+) + \alpha$ component and large α -decay widths, which are consistent with experimental observations. The present result for the $K^{\pi} = 0^{\pm} {}^{12}C(0_1^+) + \alpha$ bands are consistent with those of the semi-microscopic and microscopic cluster model calculations [4, 5, 9–11]. The present assignment of the 4_1^+ state to the ${}^{12}C + \alpha$ band is supported by experimental data of the strong E2 transition to the 2_1^+ and the large α -decay width.

The E3 and E4 transition strengths have been discussed. The calculated $B(E3; 3^- \rightarrow 0^+_1)$ is in good agreement with the experimental data. The E3 strength is enhanced because of the tetrahedral 4α structure in the 0^+_1 and 3^-_1 states. The ground state 4α correlation plays an

FIG. 7: Occupation probability of N shells in the harmonic oscillator expansion in the states obtained by the VAP+ α GCM.

important role in the enhancement of the E3 strength. For the E4 strength, the present calculation reproduces well the experimental $B(E4; 4^+_1 \rightarrow 0^+_1)$. Historically, the significant B(E4) measured by (e, e') scattering has often drown attention to cluster structure of the 4^+_1 , which could be the ground band member with the T_d symmetry. In the present result of the VAP+ α GCM, the 4^+_1 belongs to not the ground band but the ${}^{12}C + \alpha$ band starting from the 0^+_2 state. Although, inter-band transitions are generally weak, however, the $B(E4; 4^+_1 \rightarrow 0^+_1)$ is increased by the significant state mixing of the ${}^{12}C + \alpha$ and tetrahedral 4α structures between 4^+_1 and 4^+_2 states and also by slight mixing of the ${}^{12}C + \alpha$ component in the 0^+_1 . As a result, the calculated $B(E4; 4^+_1 \rightarrow 0^+_1)$ is as large as the experimental data in spite of the different structures in the initial and final states. In the experimental measurement using (e, e') scattering [20], it has been reported that the E4 transition strength for $4_2^+ \rightarrow 0_1^+$ is the same order as that for $4_1^+ \rightarrow 0_1^+$. It may support significant state mixing between two 4^+ states.

In the traditional microscopic cluster model calculations with the Volkov interaction (a density-independent two-body interaction), it has been known that excitation energies of the ${}^{12}C + \alpha$ cluster states are highly overestimated. The excitation energies of ${}^{12}C + \alpha$ cluster states are largely improved in the present calculation. One of the main reasons is that we used the effective interaction with the zero-range three-body term, with which the α decay threshold energy is reproduced. Internal excitation and angular momentum projection of the subsystem ¹²C cluster also give significant contribution to the energy reduction of the ${}^{12}C + \alpha$ cluster states. However, the theoretical excitation energies is still higher than the experimental data. For better reproduction of the experimental energy spectra, further improvement of the model space with more sophisticated effective interactions including the tensor force may be necessary. Moreover, the present calculation is based on the bound state approximation. Coupling with continuum states should be carefully taken into account to discuss detailed proper-

- J. A. Wheeler, Phys. Rev. 52, 1083 (1937); *ibid.* 52, 1107 (1937).
- [2] D. M. Dennison, Phys. Rev. 96, 378 (1954).
- [3] D. M. Brink, H. Friedrich, A. Weiguny and C. W. Wong, Phys. Lett. B33, 143 (1970).
- [4] Y. Suzuki, Prog. Theor. Phys. 55, 1751 (1976).
- [5] Y. Suzuki, Prog. Theor. Phys. 56, 1751 (1976).
- [6] Y. Fujiwara *et al.*, Prog. Theor. Phys. Suppl.68, 29 (1980).
- [7] M. Libert-Heinemann, D. Baye and P.-H. Heenen, Nucl. Phys. A **339**, 429 (1980).
- [8] W. Bauhoff, H. Schultheis, R. Schultheis Phys. Rev. C 29, 1046 (1984).
- [9] P. Descouvemont, Nucl. Phys. A 470, 309 (1987).
- [10] P. Descouvemont, Phys. Rev. C 44, 306 (1991).
- [11] P. Descouvemont, Phys. Rev. C 47, 210 (1993).
- [12] K. Fukatsu and K. Katō, Prog. Theor. Phys. 87, 151 (1992).
- [13] Y. Funaki, T. Yamada, H. Horiuchi, G. Röpke, P. Schuck and A. Tohsaki, Phys. Rev. Lett. 101, 082502 (2008).
- [14] Y. Funaki, T. Yamada, A. Tohsaki, H. Horiuchi, G. Röpke and P. Schuck, Phys. Rev. C 82, 024312 (2010).
- [15] T. Yamada, Y. Funaki, T. Myo, H. Horiuchi, K. Ikeda, G. Röpke, P. Schuck and A. Tohsaki, Phys. Rev. C 85, 034315 (2012).
- [16] Y. Kanada-En'yo, Phys. Rev. C 89, no. 2, 024302 (2014).
- [17] W. Horiuchi and Y. Suzuki, Phys. Rev. C 89, no. 1, 011304 (2014).
- [18] D. Robson, Phys. Rev. Lett. 42, 876 (1979).
- [19] J. P. Elliott, J. A. Evans and E. E. Maqueda, Nucl. Phys. A 437, 208 (1985).
- [20] T. N. Buti et al., Phys. Rev. C 33, 755 (1986).

ties of resonances. In particular, since the state mixing between the 4_1^+ and 4_2^+ is very sensitive to their relative energy positions, further improvement and fine tuning of the model calculation are needed to discuss detailed properties of these states.

Acknowledgments

The author thanks to Dr. Y. Hidaka for fruitful discussions. The computational calculations of this work were performed by using the supercomputers at YITP. This work was supported by Grant-in-Aid for Scientific Research from Japan Society for the Promotion of Science (JSPS) Grant Number 26400270. It was also supported by the Grant-in-Aid for the Global COE Program "The Next Generation of Physics, Spun from Universality and Emergence" from the Ministry of Education, Culture, Sports, Science and Technology (MEXT) of Japan.

References

- [21] M. S. Zisman, E. A. McClatchie and B. G. Harvey, Phys. Rev. C 2, 1271 (1970).
- [22] J. Lowe and A. R. Barnett, Nucl. Phys. A 187, 323 (1972).
- [23] F. D. Becchetti, D. Overway, J. Jnecke and W. W. Jacobs, Nucl. Phys. A **344**, 336 (1980).
- [24] R. Bijker and F. Iachello, Phys. Rev. Lett. 112, no. 15, 152501 (2014).
- [25] R. Bijker and F. Iachello, Nucl. Phys. A 957, 154 (2017).
- [26] H. Horiuchi and K. Ikeda, Prog. Theo. Phys. 40, 277 (1968).
- [27] J. Eichler, A. Faessler Nucl. Phys., A157,166 (1970).
- [28] N. Onishi, R.K. Sheline Nucl. Phys. A165, 180 (1971).
- [29] S. Takami, K. Yabamna, K. Ikeda, Prog. Theor. Phys. 96, 407 (1996).
- [30] M. Bender and P. H. Heenen, Nucl. Phys. A 713, 390 (2003).
- [31] T. Dytrych, K. D. Sviratcheva, C. Bahri, J. P. Draayer and J. P. Vary, Phys. Rev. Lett. 98, 162503 (2007).
- [32] Y. Utsuno and S. Chiba, Phys. Rev. C 83, 021301 (2011).
- [33] Y. Kanada-En'yo, H. Horiuchi and A. Ono, Phys. Rev. C 52, 628 (1995);
- [34] Y. Kanada-En'yo and H. Horiuchi, Phys. Rev. C 52, 647 (1995).
- [35] Y. Kanada-En'yo and H. Horiuchi, Prog. Theor. Phys. Suppl. 142, 205 (2001).
- [36] Y. Kanada-En'yo, M. Kimura and A. Ono, PTEP 2012 (2012) 01A202.
- [37] Y. Kanada-En'yo and Y. Hidaka, arXiv:1208.3275 [nuclth].
- [38] E. Epelbaum, H. Krebs, T. A. L'ahde, D. Lee, Ulf-G. Meissner and G. Rupak, Phys. Rev. Lett. 112, no.

10, 102501 (2014).

- [39] Y. Kanada-En'yo, Phys. Rev. Lett. 81, 5291 (1998)
- [40] D. L. Hill and J. A. Wheeler, Phys. Rev. 89, 1102 (1953);
 J. J. Griffin and J. A. Wheeler, Phys. Rev. 108, 311 (1957).
- [41] Y. Kanada-En'yo, Prog. Theor. Phys. 117, 655 (2007)
 [Erratum-ibid. 121, 895 (2009)].
- [42] T. Ando, K. Ikeda and A. Tohsaki, Prog. Theory. Phys. 64, 1608 (1980).
- [43] N. Yamaguchi, T. Kasahara, S. Nagata and Y. Akaishi, Prog. Theor. Phys. 62, 1018 (1979).
- [44] R. Tamagaki, Prog. Theor. Phys. 39, 91 (1968).
- [45] I. Angeli and K. P. Marinova, At. Data Nucl. Data Tables

99, 69 (2013).

- [46] S. Saito, Prog. Theor. Phys. 40, 893 (1968).
- [47] M. N. Harakeh and A. E. L. Dieperink, Phys. Rev. C 23, 2329 (1981).
- [48] D. R. Tilley, H. R. Weller and C. M. Cheves, Nucl. Phys. A 564, 1 (1993).
- [49] D. M. Brink, International School of Physics "Enrico Fermi", XXXVI, p. 247 (1966).
- [50] Y. Yoshida, Y. Kanada-En'yo and F. Kobayashi, PTEP 2016, no. 4, 043D01 (2016).
- [51] Y. Kanada-En'yo, T. Suhara and Y. Taniguchi, PTEP 2014, 073D02 (2014).