# Testing Violation of the Leggett-Garg Inequality in Neutrino Oscillations of Daya Bay Experiment

Qiang Fu<sup>1,2,3</sup> and Xurong Chen<sup>1\*</sup>

<sup>1</sup> Institute of Modern Physics,

Chinese Academy of Sciences,

Lanzhou, 730000, China

<sup>2</sup> Lanzhou University, Lanzhou 730000, China

<sup>3</sup> University of Chinese Academy of Sciences,

Beijing 100049, China

(Dated: December 14, 2024)

The Leggett-Garg inequality (LGI), derived under the assumption of realism, acts as the temporal Bell's inequality. It is studied in electromagnetic and strong interaction like photonics, superconducting qubits and nuclear spin. Until the weak interaction two-state oscillations of neutrinos affirmed the violation of LGI. We make a test for the deviation of experimental results with the classical limits by analyzing the survival probability data of reactor neutrinos at a distinct range of baseline divide energies, as an analog to a single neutrino detected at different time. A study of the updated data of Daya Bay experiment unambiguously depicts an obvious cluster of data over the classical bound of LGI and shows a  $6.1\sigma$  significance of the violation of LGI.

PACS numbers: 11.30.Er, 03.65.Ta, 13.25.Es, 14.60.Pq

<sup>\*</sup> xchen@impcas.ac.cn

#### I. INTRODUCTION

Nonclassical features of the quantum system have experienced extensive study since the inception of quantum mechanics. After a long debate between the believer of local realism and quantum mechanics, a breakthrough study, Bell's inequality (BI), was provided by Bell [1]. The unique feature of BI is its testable formula from the consequence of the famous hypothesis called the local realism (LR). The LR believers assume that any observable value of an object, even not detected, must have a definite value and that results of any individual measurement of the observables remain unaffected if they were in space-like separation. Extensive experimental investigations [2–4] over past several decades tested the violation of BI. These studies conclude that any local realism view of a microscopic object needs to be nonlocal.

Based on these studies of BI, Leggett and Garg furtherly derived a new series of inequalities [5] on the assumption of Macrorealism, now known as the LeggettGarg inequalities (LGIs), that any system behaving as a macroscopic realism must obey. From the structure of the LGIs, we can see them as a analogue of Bell's inequalities in temporal notion, which also makes it possible to implement a rigorous test of quantum mechanics in a macroscopic level which is usually very difficult in designing experiments in space-like separation condition. By testing the LGIs, we can also perform a rigorously loophole-free test of quantum mechanics [2, 6–8]. Neutrino flavor oscillation is such a special process that it merely only affected by their own properties like mass square differences, mixing angles and the energies. Since neutrinos just interact with matters by weak interaction with quite low cross-section. The influence of the environment act on neutrinos' propagation is much more negligible comparing with optical or electrical system, which makes neutrinos an ideal particle on testing the LGIs. As the mass eigenstate of a neutrino is not the same with its flavor eigenstate, during propagation, neutrinos undergo flavor mixing among the three flavored eigenstates. The MINOS experiment has been studied in Ref. [9], which observed the violation of Leggett-Garg inequalities, K3 and K4 terms, in a significance greater than  $6\sigma$  [9]. The MINOS experiment is an accelerator neutrino experiment using decay in flight neutrinos with fixed baseline distance 735 km and a large range of  $v_{\mu}$  energy from 0.5 GeV to 50 GeV, which happens to cover the largest violation of LGIs K3 and K4. The Daya Bay Collaboration reported an updated data analysis of electron antineutrino disappearance channel [10], which gives a best fit of  $sin^2 2\theta_{13} = 0.084 \pm 0.005$ , we will investigate whether the Daya Bay Reactor Neutrino Experiment can observe the violation of LGIs.

### II. THE LEGGETT-GARG INEQUALITY

We focus on the simplest LGIs which is constructed as follows. Consider a system with two states and an observable quantity  $\hat{Q}(t)$ . Assuming that whenever it is measured it occupies values of either +1 or -1 for being in state 1 or 2 respectively. Then we can define a macroscopic observable Q(t) for the macroscopic system. And  $C_{ij} = \langle Q(t_i)Q(t_j)\rangle$  as its two-time correlation function, where  $Q(t_i)$  and  $Q(t_j)$  are observable quantity's value when measured at time  $t_i$  and time  $t_j$ . Next, consider a sequence of times  $t_1, t_2, t_3$  and  $t_4$ (here,  $t_1 < t_2 < t_3 < t_4$ ). If we take a series of

measurements for  $\hat{Q}(t)$  in these four times, it is straightforward to determine four time correlations  $(C_{12}, C_{23}, C_{34} \text{ and } C_{14})$ . According to the argument by Leggett [11]. It is possible to adopt the standard LGI procedure leading to K3 involving three correlation functions. For any sequence of measurements, any  $Q(t_i)$  has the definite observable value, regardless of the choice of the pair  $Q(t_i)Q(t_j)$  it belongs to. So, combination  $Q(t_1)Q(t_2) + Q(t_2)Q(t_3) + Q(t_3)Q(t_4) - Q(t_1)Q(t_4)$  lies always between -2 and +2. Similarly,  $K_3$  inequality lies between -1 and +1. If all the terms in the above formula are replaced by time correlations (average), the LGI is then written in:

$$K_3 \equiv C_{12} + C_{23} - C_{13} \le 1.$$

$$K_4 \equiv C_{12} + C_{23} + C_{34} - C_{14} \le 2.$$
(1)

The above inequalities imposes a constraint on macroscopic realism on temporal separated joint probabilities in any two-state system.

#### III. OSCILLATING NEUTRINOS

It is extensively verified that the flavor component of a neutrino oscillates during its propagation. The oscillation properties of different neutrino flavors are determined by there mixing angles ( $\theta_{12}$ ,  $\theta_{23}$ , and  $\theta_{13}$ ), a CP phase of the Pontecorvo-Maki-Nakagawa-Sakata matrix and there mass-squared differences ( $\Delta m_{32}^2$ ,  $\Delta m_{21}^2$ ) [12, 13]. Here, we will treat the LGIs using the updated measurement of  $\overline{\nu_e}$  survival channel in the work of the Daya Bay experiment, where give the newest best fit of mixing angle  $\theta_{13}$  with large significance [10]. The measurement was updated later with full detector configuration [10]. For  $\theta_{13}$  measurement, they used the baseline length over  $\overline{\nu_e}$  energy as the variable to depict the survival probability of  $\overline{\nu_e}$ , given as:

$$P_{\overline{\nu}_e \to \overline{\nu}_e} = 1 - \cos^4 \theta_{13} \sin^2 2\theta_{12} \sin^2 \frac{1.267 \Delta m_{21}^2 L}{E} - \sin^2 2\theta_{13} \sin^2 \frac{1.267 \Delta m_{ee}^2 L}{E}.$$
 (2)

where E is the energy of  $\overline{\nu_e}$  in MeV, L is the propagation distance between near and far point detector,  $\theta_{12}$  is the solar neutrino mixing angle and  $\Delta m_{21}^2$  is their mass-squared difference in  $eV^2$ . Notice that  $\Delta m_{ee}^2$  is an effective mass-squared difference [14] in anti electron neutrino disappearance with the form of

$$\Delta m_{ee}^2 = \cos^2 \theta_{12} \Delta m_{31}^2 + \sin^2 \theta_{12} \Delta m_{32}^2. \tag{3}$$

Since the  $m_{12}^2 = (7.50 \pm 0.20) \times 10^{-5} \text{ eV}^2$ , while the  $m_{ee}^2 = (2.42 \pm 0.11) \times 10^{-3} \text{ eV}^2$  according to Ref. [10], we can choose a appropriate value of the ratio L/E to make one of a term of  $sin^2 \frac{1.267 \Delta m^2 L}{E}$  vanishing. For Daya Bay experiment, the effect of parameter  $\theta_{12}$  becomes far less enough than that from  $\theta_{13}$  to make  $\theta_{12}$  regarded as negligibly small. Given that there is an initial pure electron antineutrino source, after a time t propagation, the survival probability of  $\overline{\nu}_e$  will be:

$$P_{\overline{\nu}_e \to \overline{\nu}_e} = 1 - \sin^2 2\theta_{13} \sin^2 \frac{1.267 \Delta m_{ee}^2 ct}{E}.$$
 (4)

Then, one can derive the four joint probabilities  $P_{\nu_{\alpha},\nu_{\beta}}(t_i,t_j)$ , here  $\alpha$  and  $\beta$  stands for  $\overline{\nu}_e$  and another neutrino flavor, i and j are from 1 to 4 defined above. The two-time correlation function  $C_{12}$  in this  $P_{\overline{\nu}_e \to \overline{\nu}_e}$  is given by

$$C_{12} = 1 - \left[ \sin 2\theta_{13} \sin \left( \frac{1.267 \Delta m_{ee}^2}{E} c(t_2 - t_1) \right) \right]^2 = 2P_{\overline{\nu}_e \to \overline{\nu}_e}(t_2 - t_1) - 1.$$
 (5)

Similarly, the correlation functions  $C_{23}$ ,  $C_{34}$ , and  $C_{14}$  can be calculated in the same way. Using the Eq. 4, the quantity  $K_n^Q$  can be evaluated as defined in Eq. 1. By choosing the time intervals in a particular way, we can achieve maximum value of  $K_4$  when  $t_4 - t_3 = t_3 - t_2 = t_2 - t_1 = \delta t$ . Under this condition, the correlation functions depend on the baseline length L and neutrino energy  $E_v$ . We select the neutrinos measured  $L_{eff}/E$  to make the oscillation phase  $\psi_a = \frac{1.267\Delta m^2}{E}c(\delta t)$  obey the sum rule:  $\psi_{12} + \psi_{23} + \psi_{34} = \psi_{14}$ . With an experimental arrangement in which measurements occur at some fixed distance from the neutrino sources. Assuming the neutrino begins in the pure  $|\overline{\nu}_e\rangle$ 

$$K_n^Q = -2 + 2\sum_{a=1}^{n-1} P_{ee}(\psi_a) - 2P_{ee}(\sum_{a=1}^{n-1} \psi_a).$$
 (6)

Where the n can be 3 or 4 in this paper, which corresponds to  $K_3$  or  $K_4$  LGI. In quantum mechanical, the commutators of operators can be nonvanishing. While in a classical system, operators observable values must commute, then the macrorealism derived  $K_n$  will become:

$$K_n^C = \sum_{a=1}^{n-1} C_{i,i+1} - \prod_{a=1}^{n-1} C_{i,i+1}.$$
 (7)

The Daya Bay Collaboration released updated oscillation results as a function of effective baseline distance  $L_{eff}$  over the average energy  $\langle E_{\nu} \rangle$  in bins [10]. For their six antineutrino detectors (ADs) placed in three separate experimental halls (EHs) and three nuclear reactors neutrino sources, the effective baseline varies for each detected antineutrino. The Daya Bay experiment covers energy between 1 to 8 MeV. The range of effective baseline and energy correspond to a phase range of  $(0, 3/4\pi)$ , within which the violations of LGI will be observed near the minimum point of the antineutrino survival probability.

To test the violations of the LGIs, we make an operation on the data from the Daya Bay neutrino experiment. Daya Bay experiment extracted the survival probabilities of neutrinos using Daya Bay and Ling-Ao nuclear power stations' reactors. We use all the measurement positions including EH1, EH2 and EH3 of Daya Bay. The reactors provide different sources of neutrinos with several fixed baseline and an energy spectrum with peaks. We made a  $\theta_{12}$  fit over the Daya Bay updated data and got the fit error band and center value of  $P_{ee}$  shown in Fig. 1. With the best fit of  $sin^2 2\theta_{13}$  and the  $1\sigma$  error band of it, we generated a large sets of pseudodata. Then we select all sets of data points in Fig 2 which obey the sum rule of phase with the precision of 0.5% ( $\psi_1 + \psi_2 \in \psi_3$ ) and 0.1% ( $\psi_1 + \psi_2 + \psi_3 \in \psi_4$ ) for the  $K_3$  and  $K_4$  respectively. For  $K_3$  ( $K_4$ ) situation, 48 (56) correlation triples (quadruples) satisfy the sum rule. While the updated measurement only includes the static errors and we simply assumed that the errors at small phase of the oscillation probability are the fitting error.

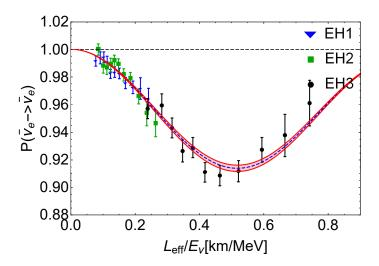


FIG. 1. (color online). The electron antineutrino survival probability versus effective propagation distance  $L_{eff}$  over antineutrino energy  $E_{\nu}$ . The dashed blue curve indicates the prediction fitting directly to the measured Daya Bay values of  $P_{ee}$ . The red band indicates a  $1\sigma$  confidence interval around the fitted prediction. The blue triangles, green rectangles and black dots are the binned data of Daya Bay EH1, EH2 and EH3 from Ref. [10] respectively.

The violation of LGI has been tested and confirmed by the MINOS experiment with the  $K_3$  and  $K_4$  being inconsistent with realism prediction over  $5\sigma$  [9]. Since the violation of LGI happens when the mixing angle of two flavors is not zero, we suppose that the violation of LGIs could be observed in the  $\overline{\nu_e}$  survival channel at Daya Bay. In order to estimate the significance from events number of the LGI violations, we simulated the statistical quantity by creating large sample of pseudodata based on the fitting result of observed  $P_{ee}$  values. The pseudodata are generated by a Gaussian distribution model with the means and variances matched to the center values and deviations of the best fit. Each set of simulated data gives an artificial number of LGI violations for  $K_3$  and  $K_4$ , from which we can calculate the level of inconsistency of the predictions between quantum and classical  $K_n$ .

To estimate the confidence level of these results being inconsistent with a realism expected prediction, we make a fit of histogram filled by predicted LGI violations number under realism model 6 to a beta-binomial distribution, thus to estimate the deviation of classical predictions from the actually observed number of LGI violations. For the actual number of LGI violations (41 in 48 data points), there exists a  $6.1\sigma$  deviation from the expected distribution of the classical prediction.

A similar statistical test is made for LGI  $K_4$ . Using the filter of the phase sum rule described above, we get a number of 30 (in total of 56 data points) exceed the classical limits. As Fig. 3 shows, there are obvious clusters of points over the classical bound of  $K_3$  and  $K_4$ . The discrepancy between the observed events number and the classical predicted events originating from the fluctuation is very clear. Our  $K_4$  data also possesses  $6\sigma$  deviation from the classical prediction.

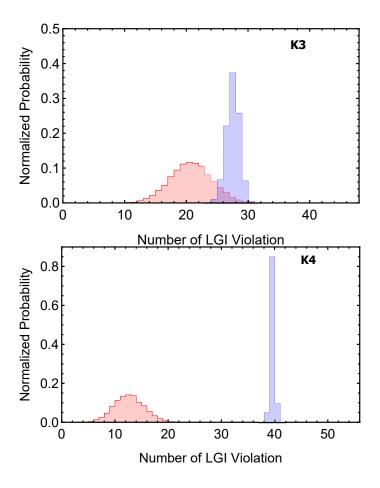


FIG. 2. (color online). The histograms of number of K3 (upper) and K4 (lower) values that violate the LGI bound. The left curves with red filling indicate the expected classical distributions, while the right cures with blue filling indicate the quantum corresponding quantity.

## IV. DISCUSSION

The results mentioned above clearly constrain the validity of quantum mechanics in such a macroscopic area. Values of LGI  $K_3$  and  $K_4$  are violated by the QM at the confidence level of over  $6\sigma$  comparing with the classical bound for the neutrino  $\theta_{13}$  mixing in our estimation. We get to present that anti-electron neutrino oscillations also violate the limits of Leggett-Garg inequality. The detected violations act as a new affirmation of quantum nonlocality existing in neutrino system during its long range propagation. These violations were observed over the near and far detectors placed at three experimental halls (EHs) with the baseline long enough to make the test not being a Bell-like inequality test. Besides, it should be worthwhile to make a detailed data analysis on the Daya Bay experiment involving three-flavor neutrino oscillation, in order to achieve more data points of LGI  $K_3$  and  $K_4$ . It could be worth to test the quantum mechanics in such a weak interaction context. Although tests of incompatible of LGI and QM have been achieved by photonics and electronic experiments [15, 16], nuclear spin qubits [17] and even condensed states [18], there are few reports of LGI violation in particle physics. The Daya Bay experiment provides a good opportunity to investigate a three-level system's LGI.

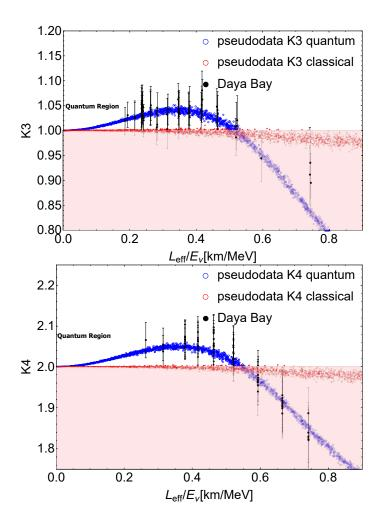


FIG. 3. (color online). The distribution of K3 (upper) and K4 (lower) versus the effective propagation length divided by neutrino energy reconstructed from  $P_{ee}$ . The black dot data show a cluster over the LGI bound. We also show the expected distributions of classical (red circles) and quantum (blue circle) predictions. Note that the  $K_3$  and  $K_4$  can be multiple values, since there are many triples and quadruple satisfy the phase sum rule.

**Acknowledgments**: The authors thank Jarah Evslin for helpful discussions and thank J. A. Formaggio for the illuminating suggestions and answers for our questions. This work was supported by the Key Research Program of Frontier Sciences, CAS, under the Grants Number NO. QYZDY-SSW-SLH006 of Chinese Academy of Sciences.

<sup>[1]</sup> J. S. Bell, Physics 1, 195 (1964).

<sup>[2]</sup> B. Hensen et al., Nature 526, 682 (2015), arXiv:1508.05949 [quant-ph].

<sup>[3]</sup> G. Weihs, T. Jennewein, C. Simon, H. Weinfurter, and A. Zeilinger, Phys. Rev. Lett. **81**, 5039 (1998), arXiv:quant-ph/9810080 [quant-ph].

<sup>[4]</sup> A. Aspect, P. Grangier, and G. Roger, Phys. Rev. Lett. 49, 91 (1982).

- [5] A. J. Leggett and A. Garg, Phys. Rev. Lett. **54**, 857 (1985).
- [6] L. K. Shalm, E. Meyer-Scott, B. G. Christensen, P. Bierhorst, M. A. Wayne, M. J. Stevens, T. Gerrits, S. Glancy, D. R. Hamel, M. S. Allman, K. J. Coakley, S. D. Dyer, C. Hodge, A. E. Lita, V. B. Verma, C. Lambrocco, E. Tortorici, A. L. Migdall, Y. Zhang, D. R. Kumor, W. H. Farr, F. Marsili, M. D. Shaw, J. A. Stern, C. Abellán, W. Amaya, V. Pruneri, T. Jennewein, M. W. Mitchell, P. G. Kwiat, J. C. Bienfang, R. P. Mirin, E. Knill, and S. W. Nam, Phys. Rev. Lett. 115, 250402 (2015).
- [7] M. Giustina, M. A. M. Versteegh, S. Wengerowsky, J. Handsteiner, A. Hochrainer, K. Phelan, F. Steinlechner, J. Kofler, J.-A. Larsson, C. Abellán, W. Amaya, V. Pruneri, M. W. Mitchell, J. Beyer, T. Gerrits, A. E. Lita, L. K. Shalm, S. W. Nam, T. Scheidl, R. Ursin, B. Wittmann, and A. Zeilinger, Phys. Rev. Lett. 115, 250401 (2015).
- [8] J. Gallicchio, A. S. Friedman, and D. I. Kaiser, Phys. Rev. Lett. **112**, 110405 (2014), arXiv:1310.3288 [quant-ph].
- [9] J. A. Formaggio, D. I. Kaiser, M. M. Murskyj, and T. E. Weiss, Phys. Rev. Lett. 117, 050402 (2016).
- [10] F. P. An, A. B. Balantekin, and H. R. e. Band (Daya Bay Collaboration), Phys. Rev. Lett. **115**, 111802 (2015).
- [11] A. J. Leggett, Reports on Progress in Physics **71**, 022001 (2008).
- [12] B. Pontecorvo, Sov. Phys. JETP 26, 984 (1968), [Zh. Eksp. Teor. Fiz.53,1717(1967)].
- [13] Z. Maki, M. Nakagawa, and S. Sakata, Prog. Theor. Phys. 28, 870 (1962).
- [14] H. Nunokawa, S. Parke, and R. Z. Funchal, Phys. Rev. D 72, 013009 (2005).
- [15] C. Emary, Phys. Rev. B **86**, 085418 (2012).
- [16] J. Kofler and i. c. v. Brukner, Phys. Rev. A 87, 052115 (2013).
- [17] G. Waldherr, P. Neumann, S. F. Huelga, F. Jelezko, and J. Wrachtrup, Phys. Rev. Lett. **107**, 090401 (2011).
- [18] Z.-Q. Zhou, S. F. Huelga, C.-F. Li, and G.-C. Guo, Phys. Rev. Lett. 115, 113002 (2015).

