Multi-cluster dynamics in $^{13}_{\ \Lambda}C$ and analogy to clustering in ^{12}C

Y. Funaki^{*a,b*}, M. Isaka^{*c*}, E. Hiyama^{*b*}, T. Yamada^{*d*}, and K. Ikeda^{*b*}

^aSchool of Physics and Nuclear Energy Engineering and IRCNPC, Beihang University, Beijing 100191, China

^bNishina Center for Accelerator-Based Science, The Institute of Physical and Chemical Research (RIKEN), Wako 351-0198, Japan

^cResearch Center for Nuclear Physics (RCNP), Osaka University,

Ibaraki 567-0047, Japan

^dLaboratory of Physics, Kanto Gakuin University, Yokohama 236-8501, Japan

Abstract

Abstract We investigate structure of ${}^{13}_{-1}$ C and discuss the difference and similarity between the structures of 12 C and ${}^{13}_{-1}$ C by answering the gravity existing if the linear-chain and gaslike cluster states, which are proposed to appear in 12 C, survives, or new structure states appear or not. We introduce a microscopic cluster model called, Hyper-Tohsaki-Horiuchi-Schuck-Röpke (H-THSR) wave function, which is an extended version of the THSR wave function so as to describe Λ hyperruclei. We obtained two bound states for $J^{=} = 0^{\circ}$ in ${}^{13}_{-}$ C, corresponding to the four 0° states in ${}^{12}_{-}$ C however, the inversion of level ordering between the spectra of 12 C and ${}^{13}_{-}$ C, i.e. that the 0°_{+} and 0°_{+} states in ${}^{13}_{-}$ C correspond to the 0°_{+} and 0°_{+} states is no half of the other states, in spite of the fact that attractive $\Lambda - N$ interaction makes nucleus contracted so much when the Λ and Λ and Λ and Λ and Λ states in ${}^{13}_{-}$ C correspond to the 0°_{+} and 0°_{+} state is on by and of the other states, in spite of the fact that attractive $\Lambda - N$ interaction makes nucleus contracted so much when the Λ and Λ and Λ and Λ are and Λ an

sider that if a certain system involves a variety of thresholds, a variety of corresponding cluster states likely to appear.

This threshold rule for nuclear clustering seems to be more important in light Λ hypernuclei [5]. For example, in ¹²C, the lowest threshold is the one to decay into 3α clusters located at 7.27 MeV. The famous Hoyle state [6, 7, 8] exists at 0.38 MeV above the threshold and is known to have well developed 3α cluster structure. However, the situation amazingly changes if a Λ particle joins in ¹²C, namely being ${}^{13}_{\Lambda}$ C. There appear new cluster species with the Λ particle, i.e. ${}^{5}_{\Lambda}$ He and ${}^{9}_{\Lambda}$ Be, which are bound by 3.12 MeV and 6.71 MeV below the $\alpha + \Lambda$ and $2\alpha + \Lambda$ thresholds, respectively. The ground state of ${}^{13}_{\Lambda}$ C is further bound by 11.69 MeV, relative to the ${}^{12}C + \Lambda$ threshold.

The above argument may then give an important hint to answer this question.

Although in Λ hypernuclei, two-body cluster systems like ⁷_ALi, ⁹_ABe, etc [9, 10, 11, 12, 13, 14, 15, 16, 17], have well been investigated, more-body cluster systems were only poorly discussed so far. In ${}^{13}_{\Lambda}$ C, which is obviously a typical example of multi-clustered hypernuclei, several authors have discussed its nature by using cluster models, like the Resonating Group Method (RGM) [9, 18] and Orthogonality Condition Model (OCM) [10, 19, 20]. Concerning the structure aspect, however, a special emphasis was only put on the difference of properties that appears when the Λ particle couples with the shell-modellike state or the cluster state. They considered the $(1/2)_2^+$ state

to correspond to the Hoyle analog state in which the Λ particle couples with the Hoyle state. They found that the $(1/2)_2^+$ state has much smaller r.m.s. radius than that of the Hoyle state in ¹²C, due to a gluelike role of the Λ particle, while the ground state has negligibly small contraction by the Λ particle, due to its saturation property. This is because the Hoyle state has very dilute density which is about 1/3 of saturation [21], so that a much larger shrinkage effect was obtained when the Λ particle is added to the Hoyle state. On the other hand, the energy gain due to the additional Λ particle for the Hoyle state is only a half of that for the ground state, which derives from difference between the ${}^{12}C(0_2^+) + \Lambda$ and ${}^{12}C(0_1^+) + \Lambda$ folding potentials, reflecting the difference of density distributions of both states [9].

We should also mention that contrary to the situation in ${}^{13}_{\Lambda}$ C, the excited states of ¹²C have been extensively studied by using the cluster models such as the RGM [22], Generator Coordinate Method (GCM) [23, 24, 25, 26], and OCM [27]. All these models could succeed in reproducing the experimental data for the low-lying states including the Hoyle state [28]. In particular, in the last 15 years, it was established that the Hoyle state has a "Bose-condensate" like feature, where the 3α clusters weakly interact with each other like a gas and occupy an identical orbit [29, 30, 31, 32, 33, 34, 35, 36, 37, 38, 39, 40]. The important contribution to the establishment of this concept was given by the so-called Tohsaki-Horiuchi-Schuck-Röpke (THSR) wave function of the α condensate type character [29, 41], in which the RGM and GCM wave functions for the Hoyle state were shown to be almost equivalent to a single configuration of the THSR wave function [30].

While it is now widely accepted that the Hoyle state has the new feature as α condensate, exploration of excited states above the Hoyle state is in a frontier of nuclear structure problems. For example, the second $J^{\pi} = 2^+$ and 4^+ states were very recently observed at around 10 MeV [42, 43, 44, 45, 46] and 13.3 MeV [47], respectively. Their relation with the Hoyle state, whether or not they form a rotational band with the Hoyle state, has been strongly argued [28, 48, 49, 50].

Furthermore, there has been known a $J^{\pi} = 0^+$ state at 10.3 MeV with about 3 MeV width above the Hoyle state, but very recently it was reported in experiment that this broad 0^+ state is decomposed into two peaks at 9.04 MeV and 10.56 MeV, with widths of 1.45 MeV and 1.42 MeV, corresponding to the 0_3^+ and 0_4^+ states, respectively [44, 51]. Theoretically the 0_3^+ and 0_4^+ states were obtained around the 10 MeV region by using the 3α OCM, with a proper resonance boundary condition [52, 53]. In Ref. [52], it was mentioned that the 0_3^+ has an S-wave dominant structure, according to an extrapolation method. On the other hand, the Antisymmetrized Molecular Dynamics (AMD) and Fermionic Molecular Dynamics (FMD) calculations predicted that the 0^+_4 state has a bent-armed shape of the 3α clusters, which resembles a linear-chain structure of 3α clusters [54, 55, 56], though in these calculations the 0_3^+ state is missing [57, 58, 59].

Very recently these 0^+ states above the Hoyle state are also investigated by using the THSR wave function with an extension to include ⁸Be + α asymptotic configuration [50, 60, 61] and a treatment of resonances [34], since this wave function is known to be highly reliable for the description of the Hoyle state [30]. The both 0^+ states are reproduced well, and it is concluded that the 0^+_4 state predominantly has the linear-chain configuration composed of the 3α clusters and the 0^+_3 state is considered to be a family of the Hoyle state [60], in which the internal motions of the 3α clusters experience a monopole excitation from the Hoyle state.

The purpose of this study is to investigate ${}^{13}_{\Lambda}$ C to exhibit what happens when the Λ particle is added to 12 C. Not only whether the Hoyle analog state appears or not, which has been explored in neighboring nuclei such as 16 O [62, 63], 11 B [64, 65, 66], and 13 C [67, 68], but also what kind of structural change is expected, whether the linear-chain state in the 0^+_4 state of 12 C remains or not, and whether a new state appears or not, are of highly interest. By using the extended version of the THSR wave function, which can successfully describe the excited states of the core 12 C nucleus, we discuss the similarities and differences between the structures of 12 C and ${}^{13}_{\Lambda}$ C.

In the recent works on the 3α cluster structures in 12 C, one of the authors (Y. F.) employed the following microscopic cluster model that is referred to as the THSR wave function [69, 70, 50, 60]:

$$\Phi_{3\alpha}^{\text{THSR}}(\boldsymbol{\beta}_1, \boldsymbol{\beta}_2) = \mathcal{A}\Big[\exp\Big\{-\sum_{i=1}^2 \mu_i \sum_{k=x,y,z} \frac{\xi_{ik}^2}{b^2 + 2\beta_{ik}^2}\Big\}\phi(\alpha_1)\phi(\alpha_2)\phi(\alpha_3)\Big], \quad (1)$$

with

$$\phi(\alpha_i) \propto \exp\left[-\sum_{1 \le k < l \le 4} (\boldsymbol{r}_{i,k} - \boldsymbol{r}_{i,l})^2 / (8b^2)\right],\tag{2}$$

where β_i (i = 1, 2) are variational parameters to characterize a size and shape of the nucleus, while the other parameter *b* is fixed at 1.348 fm, which is close to the size of the α particle in free space, throughout this paper. ξ_i (i = 1, 2) are the Jacobi coordinates between the 3α clusters, $\xi_1 = R_1 - R_2$ and $\xi_2 = R_3 - (R_1 + R_2)/2$, where $R_i = (r_{4(i-1)+1} + \cdots + r_{4(i-1)+4})/4$ (i = 1, 2, 3), and $\mu_i = 2i/(i + 1)$. \mathcal{A} is the antisymmetrizer acting on 12 nucleons. We should mention that this model was employed in the previous study of ¹²C and is shown to reproduce very well the excited states above the Hoyle state, the Hoyle band $(0_2^+, 2_2^+, 4_2^+)$, and 0_3^+ and 0_4^+ states [50, 60].

In the present work, we add one Λ particle to this THSR wave function in the following way,

$$\Phi_{3\alpha}^{\text{H-THSR}}(\boldsymbol{\beta}_1, \boldsymbol{\beta}_2, \boldsymbol{\kappa}) = \mathcal{A}\Big[\exp\Big\{-\sum_{i=1}^2 \mu_i \sum_{k=x,y,z} \frac{\xi_{ik}^2}{b^2 + 2\beta_{ik}^2}\Big\}\phi^3(\alpha)\Big]\varphi_{\Lambda}(\boldsymbol{\kappa}),$$
(3)

with

$$\varphi_{\Lambda}(\boldsymbol{\kappa}) = \exp\Big(-\mu_{\Lambda} \sum_{k=x,y,z} \frac{\xi_{3k}^2}{2b^2 + \kappa_k^2}\Big),\tag{4}$$

where the $\varphi_{\Lambda}(\kappa)$ is the wave function of the Λ particle with its width parameter, κ , which is out of the antisymmetrization, $\mu_{\Lambda} = 12m_{\Lambda}/(12m_N + m_{\Lambda})$ with m_N and m_{Λ} being nucleon and Λ -particle masses, respectively, and $\xi_3 = R_4 - (R_1 + R_2 + R_3)/3$ with R_4 a position vector of the Λ particle. We refer to this wave function as the Hyper-THSR (H-THSR) wave function [71] in this work.

We should note that the present model wave function breaks rotational symmetry for the center-of-mass motions of the α particles and Λ particle, though in our previous work the Λ particle motion is kept spherical [71]. Throughout this work, axially symmetric deformation is taken into account, i.e. $\beta_x = \beta_y \neq \beta_z$ and $\kappa_x = \kappa_y \neq \kappa_z$. This allows for coupling of the Λ particle in non-zero spin partial waves with the deformable ¹²C core. The rotational symmetry is restored by introducing the angularmomentum projection operator, like $\Phi_{JM}^{\text{H-THSR}} = N\widehat{P}_M^J \Phi_{3\alpha}^{\text{H-THSR}}$ with N a normalization constant. Then we suppose the following linear combination in terms of the parameters, β_1 , β_2 , and κ , to obtain the energy eigenstates:

$$\Psi_{JM}^{(\lambda)} = \sum_{\beta_1,\beta_2,\kappa} f_{\lambda}(\beta_1,\beta_2,\kappa) \Phi_{JM}^{\text{H-THSR}}(\beta_1,\beta_2,\kappa).$$
(5)

The coefficients of the linear combination, $f_{\lambda}(\beta_1, \beta_2, \kappa)$ can be determined by solving the Hill-Wheeler equation as follows:

$$\sum_{\boldsymbol{\beta}_{1}^{\prime},\boldsymbol{\beta}_{2}^{\prime},\boldsymbol{\kappa}^{\prime}} \langle \Phi_{JM}^{\mathrm{H-THSR}}(\boldsymbol{\beta}_{1},\boldsymbol{\beta}_{2},\boldsymbol{\kappa}) | \hat{H} - E_{\lambda} \\ | \Phi_{JM}^{\mathrm{H-THSR}}(\boldsymbol{\beta}_{1}^{\prime},\boldsymbol{\beta}_{2}^{\prime},\boldsymbol{\kappa}^{\prime}) \rangle f_{\lambda}(\boldsymbol{\beta}_{1}^{\prime},\boldsymbol{\beta}_{2}^{\prime},\boldsymbol{\kappa}^{\prime}) = 0.$$
(6)

In this calculation, we adopt the following values of the parameter set: $(\beta_{1x} = \beta_{1y}, \beta_{1z}, \beta_{2x} = \beta_{2y}, \beta_{2z}) = (0.75 \times 1.5^{i-1}, 0.75 \times 1.5^{j-1}, 0.75 \times 1.5^{i-1}, 0.75 \times 1.5^{i-1}, 0.75 \times 1.5^{j-1}$ fm), (1.5, 3.0, 0.75 × $1.5^{i-1}, 0.75 \times 1.5^{j-1}$ fm), with $i, j = 1, \dots, 7$, and $(\kappa_x = \kappa_y, \kappa_z) = (0.75 \times 1.5^{k-1}, 0.75 \times 1.5^{l-1}$ fm), with $k, l = 1, \dots, 6$, with restrictions, $\beta_{1z} \ge \beta_{1x} = \beta_{1y}, \beta_{2z} \ge \beta_{2x} = \beta_{2y}, \kappa_z \ge \kappa_x = \kappa_y, \beta_{1x}\beta_{1y}\beta_{1z} \le 450, \beta_{2x}\beta_{2y}\beta_{2z} \le 450$, and $\kappa_x\kappa_y\kappa_z \le 450$.

For Hamiltonian, we use the following microscopic one composed of the kinetic energy T_i , the effective nucleon-nucleon force, $V_{ij}^{(NN)}$, the Coulomb force $V_{ij}^{(C)}$, and ΛN force $V_i^{\Lambda N}$:

$$H = \sum_{i=1}^{13} T_i - T_G + \sum_{i$$

where T_G is the spurious center-of-mass kinetic energy and the negligibly small $N\Lambda$ spin-orbit force is not taken into account in this work. For $V_{ij}^{(NN)}$ we adopt the same NN force as used in Refs. [50, 60], Volkov No. 2 force [72], where the strength parameters are slightly modified [28]. For the $N\Lambda$ interaction, we adopt the spin-independent parts of the YNG interaction, ESC04a [73, 74], where the fermi-momentum parameter is taken to be $k_F = 1.0734$ fm⁻¹, for which the empirical values of Λ binding energy of ${}_{\Lambda}^{5}$ He and ${}_{\Lambda}^{9}$ Be, i.e. $B_{\Lambda}({}_{\Lambda}^{5}$ He) = 3.12 MeV and $B_{\Lambda}({}_{\Lambda}^{9}$ Be) = 6.71 MeV, respectively, are well reproduced by the present H-THSR ansatz.

In Fig. 1, the calculated $J^{\pi} = 0^+$ spectra of ${}^{12}C$ and ${}^{13}_{\Lambda}C$ and the observed $J^{\pi} = 0^+$ spectrum of ${}^{12}C$ are shown. The four 0^+ states in ${}^{12}C$ shown in this figure are also obtained by the THSR ansatz [50, 60]: The 0^+_1 state of ${}^{12}C$ has a shell-modellike structure and the observed energy and r.m.s. radius are well reproduced [70]. The 0^+_2 state, i.e. the Hoyle state, is located very closely to the 3α breakup threshold, and accordingly has

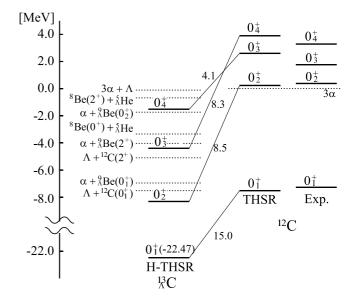


Figure 1: (color online) Spectra of ${}^{12}C$ and ${}^{13}_{\Lambda}C$ calculated with THSR and H-THSR wave functions. Experimental spectrum of ${}^{12}C$ is also shown [44]. Numbers, 15.0, 8.5, 8.3, and 4.1, are \mathcal{E}_{Λ} values in a unit of MeV, which are defined as differences of binding energies of the states of ${}^{13}_{\Lambda}C$ from those of the corresponding states in ${}^{12}C$ (see the text for more detailed definition of \mathcal{E}_{Λ}). Spectrum of ${}^{12}C$ calculated with THSR wave function is taken from Refs. [50, 60].

the loosely coupled 3α cluster structure like a gas. The 0^+_3 state has a higher nodal structure in the internal motions of the α clusters than in the Hoyle state [60]. In Ref. [61], this state is also discussed and is concluded to be the vibrational excitation from the Hoyle state. On the other hand, the 0^+_4 state is shown to have a 3α linear-chain component as a dominant configuration. Thus, while the 0^+_3 state is considered to be a family of the Hoyle state, the 0^+_4 state has a quite different structure from the 0^+_2 and 0^+_3 states.

In ${}^{13}_{\Lambda}$ C, first we should mention that we simply denote the spectrum of ${}^{13}_{\Lambda}$ C as $J^{\pi} = 0^+$ states, neglecting the intrinsic spectrum of Λ^{C} to τ^{0} be stated, neglecting in infinite spin 1/2 of the Λ particle, for simplicity. From this figure, one can see that ${}^{13}_{\Lambda}$ C gives more decay channels than 12 C, i.e. $\Lambda + {}^{12}$ C(0⁺₁), $\alpha + {}^{9}_{\Lambda}$ Be(0⁺₁), $\Lambda + {}^{12}$ C(2⁺₁), $\alpha + {}^{9}_{\Lambda}$ Be(2⁺₁), 8 Be(0⁺) + ${}^{5}_{\Lambda}$ He, $\alpha + {}^{9}_{\Lambda}$ Be(0⁺₂), and 8 Be(2⁺) + ${}^{5}_{\Lambda}$ He. Up to the $3\alpha + \Lambda$ threshold, we have the four $J^{\pi} = 0^+$ states, which appear to correspond to the four $J^{\pi} = 0^+$ states in ¹²C. We can see that the 0_2^+ in ${}^{13}_{\Lambda}$ C is obtained as a bound state which is located below the lowest threshold, $\Lambda + {}^{12}C(0^+_1)$, by 0.8 MeV. Although the 0^+_3 and 0^+_4 states are obtained below the $3\alpha + \Lambda$ threshold, the new decay thresholds open, as mentioned above, and hence they inherently exist as resonances. Then one might suspect that these resonance states are difficult to handle in the present bound state approximation, in which nevertheless we obtain them as quasi stable states. However, according to the energy gain for all these states, we can see the contraction of the size of them, as we will discuss in the next in Table 1. This indicates that the amplitudes of the wave functions of those states

are pushed toward the inside, which can play a role in preventing the states from decaying in a short life time, i.e. from having a broad decay width. Although we have checked the stability of the solutions in Eq. (6) by varying the adopted values of the parameter set, we further calculated the widths decaying into the possible channels, by using the separation energy method based on the *R*-matrix theory [75]. The 0^+_3 state is found to mainly decay into the $\Lambda + {}^{12}C(0^+_1)$ and $\alpha + {}^9_{\Lambda}Be(0^+_1)$ channels, whose partial decay widths are calculated to be at most 0.6 MeV and 0.4 MeV, respectively. Decay width into the other channel, $\Lambda + {}^{12}C(2^+)$, is negligibly small. These values are much smaller than the corresponding decay energies, 3.1 MeV and 2.6 MeV, respectively. The 0_4^+ state mainly decays into the $\alpha + {}^9_{\Lambda}\text{Be}(0_1^+)$, $\alpha + {}^9_{\Lambda}\text{Be}(2_1^+)$, and ${}^8\text{Be}(0^+) + {}^5_{\Lambda}\text{He}$ channels with their partial widths, at most, 1.1 MeV, 1.0 MeV, and 0.4 MeV, respectively, while the widths decaying into the other channels are negligibly small. The decay energies, 5.4 MeV, 2.5 MeV, and 1.8 MeV, respectively, are smaller enough than the corresponding widths. This is different from the situation in the 0^+_2 state of ${}^{12}C$, whose decay energy and width are comparable, 1.77 MeV and 1.45 MeV, respectively [44], in which therefore some techniques to impose resonance boundary condition are necessary in theoretical treatment [50, 52, 53, 76]. These results thus allow us to safely discuss these states in $^{13}_{\ \Lambda}C$ within the bound state approximation. Actually the energy deviation of the 0^+_3 and 0^+_4 states against the variation of adopted mesh points to solve Eq. (6) is still within only a few hundred keV, while the convergence of the bound 0_1^+ and 0_2^+ states is in an order of ten keV.

We note here that also within the bound state approximation, we predict the existence of ${}^{9}_{\Lambda}\text{Be}(0^+_2)$ state at 1.4 MeV above the $\alpha + {}^{5}_{\Lambda}$ He threshold (1.7 MeV blow the $2\alpha + \Lambda$ threshold, see Fig. 1). Although this state has not yet been discussed before, our calculation by using the $2\alpha + \Lambda$ H-THSR wave function for ${}^{9}_{\Lambda}$ Be gives the eigenstate at this energy position, as a very much stable solution against the variation of basis functions. Since this state is still located below the $2\alpha + \Lambda$ threshold and only the $\alpha + {}^{5}_{\Lambda}$ He decay channel is open, it must have an $\alpha + {}^{5}_{\Lambda}$ He resonant nature. In fact, our calculation of reduced width amplitude (RWA) of $\alpha + {}^{5}_{\Lambda}$ He channel shows a well developed $\alpha + {}^{5}_{\Lambda}$ He cluster structure with 3 nodes (the ground state ${}^{9}_{\Lambda}\text{Be}(0^+_1)$ has 2 nodes for the RWA). We will discuss in more detail the resonance nature of this state in a forthcoming paper.

In Table 1, we show the root mean square (r.m.s.) radius of the core $R_{\rm rms}^{(c)}$, the r.m.s. distance between the core and Λ particle $R_{\rm rms}^{(c-\Lambda)}$, and the r.m.s. radius of ${}_{\Lambda}^{13}$ C, $R_{\rm rms}$, together with the r.m.s. radius of isolated 12 C calculated in Ref. [50]. We can see that the higher excited state has a larger r.m.s. radius. The most important result that can be deduced from the calculated r.m.s. radii for these states is that only the 0_4^+ state is qualified to be a gaslike cluster state, since only this state has a larger r.m.s. radius 4.3 fm than the one of the Hoyle state 3.7 fm, which is the typical gaslike cluster state of the 3α clusters. The r.m.s. radii for the other states are small enough compared with the Hoyle state radius. We will later discuss the mechanism in detail.

We also show in Table 1 the Λ binding energies, \mathcal{E}_{Λ} , which are defined as the binding energies for the 0^+_{λ} ($\lambda = 1, \dots, 4$)

Table 1: Root mean square radii of ${}^{13}_{\Lambda}C(R_{rms})$ and of the ${}^{12}C$ core $(R^{(c)}_{rms})$, r.m.s. distance between the Λ particle and ${}^{12}C$ core, for the $0^+_1 - 0^+_4$ states of ${}^{13}_{\Lambda}C$, and for comparison, r.m.s. radius of the $0^+_1 - 0^+_4$ states in ${}^{12}C$, are shown in a unit of fm. \mathcal{E}_{Λ} values for the $0^+_1 - 0^+_4$ states in ${}^{13}_{\Lambda}C$ shown in Fig. 1, which are defined as differences of binding energies of the states of ${}^{13}_{\Lambda}C$ from those of the corresponding states in ${}^{12}C$, and excitation energies E_{exc} , are also shown, together with the corresponding experimental data.

			12			12
	$^{13}_{\Lambda}C$					^{12}C
	$R_{ m rms}^{ m (c)}$	$R_{\rm rms}^{({ m c}-\Lambda)}$	$R_{\rm rms}$	$E_{\rm exc}$	\mathcal{E}_{Λ}	$R_{\rm rms}$
0_{1}^{+}	2.2	2.1	2.2		15.0 (exp : 11.69)	2.4
0^{+}_{2}	2.8	3.4	2.9	14.4	8.5	3.7
$0_{3}^{\tilde{+}}$	3.1	4.8	3.2	18.1	8.3	$4.2(0_4^+)$
0_{4}^{+}	4.3	4.8	4.3	20.9	4.1	$4.7 (0_3^+)$

states relative to the corresponding ${}^{12}C(0^+_{\lambda}) + \Lambda \ (\lambda = 1, \cdots, 4)$ thresholds. Here we should note that concerning the correspondence between both the spectra in ${}^{13}_{\Lambda}$ C and 12 C, the counterparts of the 0_3^+ and 0_4^+ states in ${}^{13}_{\Lambda}C$ are most likely the 0_4^+ and 0_3^+ states in ¹²C, respectively, as we indicate in Fig. 1. We will later explain why this assignment should be better and this inversion of level ordering happens, with analysis of S²-factor in Figs. 2 and 3. Then the \mathcal{E}_{Λ} values of the 0^+_1 , 0^+_2 , 0^+_3 , and 0^+_4 states in ${}^{13}_{\Lambda}$ C are accordingly defined as the binding energies measured from the ${}^{12}C(0^+_1) + \Lambda$, ${}^{12}C(0^+_2) + \Lambda$, ${}^{12}C(0^+_4) + \Lambda$, and $^{12}C(0_3^+) + \Lambda$ states, respectively. We also show in Table 1 the experimental data of \mathcal{E}_{Λ} for the ground state, and this value, 11.69 MeV, is sizably smaller than the calculated one 15.0 MeV. This is, however, well known to happen when using the $N\Lambda$ YNG potential, in which its density dependence is controlled by the adjustable fermi-momentum parameter k_F , since the present k_F value adopted to reproduce the binding energy of ${}_{\Lambda}^{9}$ Be with clustering nature, as well as that of ${}^{5}_{\Lambda}$ He, is not appropriate for the ground state of ${}^{13}_{\Lambda}$ C with more compact shell-model-like structure [10].

As mentioned in Introduction, the ground state that has saturation density experiences almost no shrinkage by the additional Λ particle but gains much larger binding energy than cluster states like the Hoyle state whose density is far below the saturation. That difference can be seen for the 0_1^+ and 0_2^+ states. With the Λ particle injected, the density of the Hoyle state becomes $(3.7/2.8)^3 = 2.4$ times larger, though $\mathcal{E}_{\Lambda} = 8.5$ MeV is only about a half of that of the ground state, $\mathcal{E}_{\Lambda} = 15.0$ MeV. The 0^+_3 state also behaves like the Hoyle state, i.e. $(4.2/3.1)^3 = 2.5$ times larger density and $\mathcal{E}_{\Lambda} = 8.3$ MeV. However, further mechanism appears to work for the cluster states, considering the behavior of the 0_4^+ state. For this state, the change of density and the energy gain, $(4.7/4.3)^3 = 1.3$ and $\mathcal{E}_{\Lambda} = 4.1$ MeV, respectively, are only halves of those of the 0^+_2 and 0^+_3 states. The injected Λ particle does not appear to play an efficient role as a glue and does not gain so much the binding energy for this state. We then have to answer the question of what this quite a large difference comes from, as well as to explain the reason why the reversal assignment of both 0^+_3 and

 0^+_4 states in ^{12}C and $^{13}_\Lambda C$ is justified.

These questions can be answered with the analysis of S^2 -factor for the four 0⁺ states decaying into various channels, defined as,

$$S_i^2 = \int (r \mathcal{Y}_i(r))^2 dr, \qquad (8)$$

where $\mathcal{Y}_i(r)$, the reduced width amplitudes (RWAs), are defined below,

$$\mathcal{Y}_{i}(r) = \begin{cases} \sqrt{\frac{12!}{12!1!}} \langle [\Psi_{i}(^{12}\mathrm{C}), Y_{00}(\widehat{\xi}_{i})]_{00} \frac{\delta(\xi_{i} - r)}{\xi_{i}^{2}} | \Psi_{J=0}^{(\lambda)} \rangle \\ (i = 1, \cdots, 5) \end{cases} \\ \sqrt{\frac{12!}{8!4!}} \langle [\Psi_{i}(^{8}\mathrm{Be}), Y_{00}(\widehat{\xi}_{i})]_{00} \frac{\delta(\xi_{i} - r)}{\xi_{i}^{2}} \Psi(_{\Lambda}^{5}\mathrm{He}) | \Psi_{J=0}^{(\lambda)} \rangle \\ (i = 6, 7) \end{cases} \\ \sqrt{\frac{12!}{8!4!}} \langle [\Psi_{i}(_{\Lambda}^{9}\mathrm{Be}), Y_{00}(\widehat{\xi}_{i})]_{00} \frac{\delta(\xi_{i} - r)}{\xi_{i}^{2}} \Psi(\alpha) | \Psi_{J=0}^{(\lambda)} \rangle \\ (i = 8, \cdots, 10). \end{cases}$$

In the above equations, ξ_i are relative distances between ¹²C and Λ particle for $i = 1, \dots, 5$, ⁸Be and ⁵_{Λ}He for i = 6, 7, and ⁹_{Λ}Be and α cluster for $i = 8, \dots, 10$. $\Psi_i(^{12}\text{C})$ with i = 1, 2, 3, 4, and 5 denote the wave functions of the 0⁺₁, 0⁺₂, 0⁺₃, 0⁺₄, and 2⁺ states of ¹²C, respectively, calculated by using the THSR ansatz. $\Psi_i(^8\text{Be})$ with i = 6, 7 denote the wave functions of the 0⁺ and 2⁺ states of ⁸Be, respectively, also calculated by the THSR ansatz. $\Psi_i(^9_{\Lambda}\text{Be})$ with i = 8, 9, and 10 denote the wave functions of the 0⁺₁, 2⁺ and 0⁺₂ states of ⁹_{Λ}Be, respectively, calculated by the present H-THSR ansatz.

In Figs. 2 and 3, the S^2 -factors for the four 0⁺ states decaying into various channels (Fig. 2 for the 0^+_1 and 0^+_2 states and Fig. 3 for the 0_3^+ and 0_4^+ states) are shown. First we explain which 0^+ states in ¹²C are the counterparts of the 0_1^+ - 0_4^+ states in ¹³_{Λ}C, by focusing on the $\Lambda + {}^{12}C(0_i^+)$ channels with $i = 1, \dots, 4$ only. The 0^+ states in ${}^{13}_{\Lambda}$ C must have large contributions from the corresponding $\Lambda + {}^{12}C(0^+)$ channels. For example, in Fig. 2, the 0^+_1 state and 0^+_2 state have the largest components in the $\Lambda + {}^{12}C(0^+_1)$ and $\Lambda + {}^{12}C(0^+_2)$ channels, respectively, within $i = 1, \dots, 4$. This means that the 0_1^+ and 0_2^+ states in ${}^{13}_{\Lambda}C$ correspond to the 0_1^+ and 0_2^+ states in ${}^{12}C$, respectively. However, for the 0_3^+ state the largest contribution, within $i = 1, \dots, 4$, is from the $\Lambda + {}^{12}C(0_4^+)$ channel and almost nothing from the $\Lambda + {}^{12}C(0^+_3)$ channel. On the contrary, the 0_4^+ state has very little from $\Lambda + {}^{12}C(0_4^+)$ channel and large Λ + ¹²C(0⁺₃) component is seen, though Λ + ¹²C(0⁺₂) component is slightly larger. We can therefore conclude that the 0_3^+ and 0_4^+ states in ${}^{13}_{\Lambda}C$ come from the Λ -particle coupling with the 0_4^+ and 0_3^+ states in ¹²C, respectively. The fact that the 0_4^+ state includes rather large $\Lambda + {}^{12}C(0^+_2)$ component allows us to consider that this state is a gaslike cluster state.

Next let us try to answer the question of why the shrinkage and the energy gain for the 0_4^+ state are much different from those for the 0_2^+ and 0_3^+ states. We should first investigate the nature of the 0_2^+ state. From Fig. 2, we can understand that the dominant component included in this state is $\alpha + {}_{\Lambda}^9 \text{Be}(0_1^+)$ configuration, though ${}_{\Lambda}^5 \text{He} + {}^8 \text{Be}(0^+)$ configuration is also largely

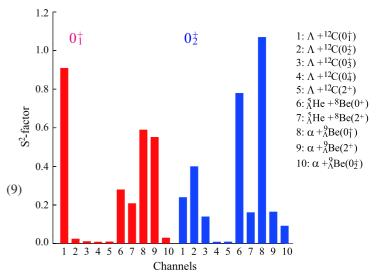


Figure 2: (color online) S^2 -factor of the 0_1^+ and 0_2^+ states for various channels, $\Lambda + {}^{12}C(0_1^+, 0_2^+, 0_3^+, 0_4^+, \text{ and } 2^+)$, which are denoted as 1, 2, 3, 4, and 5, respectively, and ${}^5_{\Lambda}He + {}^8Be(0^+)$, ${}^5_{\Lambda}He + {}^8Be(2^+)$, $\alpha + {}^9_{\Lambda}Be(0_1^+)$, $\alpha + {}^9_{\Lambda}Be(2_1^+)$, and $\alpha + {}^9_{\Lambda}Be(0_2^+)$, which are denoted as 6, 7, 8, 9, and 10, respectively.

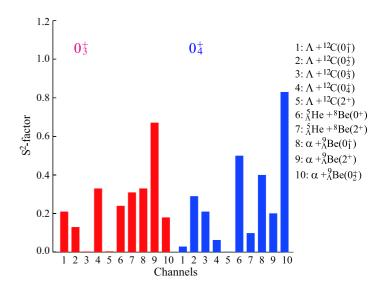


Figure 3: (color online) S^2 -factor of the 0_3^+ and 0_4^+ states for various channels, $\Lambda + {}^{12}C(0_1^+, 0_2^+, 0_3^+, 0_4^+, \text{ and } 2^+)$, which are denoted as 1, 2, 3, 4, and 5, respectively, and ${}^5_{\Lambda}He + {}^8Be(0^+), {}^5_{\Lambda}He + {}^8Be(2^+), \alpha + {}^9_{\Lambda}Be(0_1^+), \alpha + {}^9_{\Lambda}Be(2_1^+)$, and $\alpha + {}^9_{\Lambda}Be(0_2^+)$, which are denoted as 6, 7, 8, 9, and 10, respectively.

included. This is because the binding energy of the ${}^{9}_{\Lambda}$ Be is so large that it is energetically favored that the injected Λ particle shrinks the core and forms $\alpha + {}^{9}_{\Lambda}$ Be(0 $^{+}_{1}$) cluster configuration. In fact, this state is located at around the $\alpha + {}^{9}_{\Lambda}$ Be(0 $^{+}_{1}$) threshold as well as around the $\Lambda + {}^{12}C(0^{+}_{1})$ threshold (see Fig. 1), which follows the so-called threshold rule, indicating that cluster states appear around the corresponding threshold energy. It is to be noted that this state is overbound below the thresholds and appears as the bound state, since the shrinkage effect of the Λ particle is strong enough to make this state very compact object. One can again see in Table 1 that the r.m.s. radius 2.9 fm of this state is much smaller than that of the Hoyle state 3.7 fm.

On the other hand, the 0_4^+ state has the largest component of $\alpha + {}^{9}_{\Lambda}\text{Be}(0^+_2)$, and in the second, ${}^{8}\text{Be}(0^+) + {}^{5}_{\Lambda}\text{He component}$, though a large contribution from the $\alpha + {}^{9}_{\Lambda}Be(0^{+}_{1})$ channel can still also be seen. Let us be reminded that the ${}^{9}_{\Lambda}Be(0^{+}_{2})$ state has a loosely coupled $\alpha + {}_{\Lambda}^{5}$ He structure. This energy of the $\alpha + {}^{9}_{\Lambda}\text{Be}(0^+_2)$ state is quite close to the position of the 0^+_4 state of $^{13}_{\Lambda}$ C, 1.6 MeV higher than the $2\alpha + ^{5}_{\Lambda}$ He threshold, so that this state must dominantly include this component, i.e. loosely coupled $2\alpha + {}^{5}_{\Lambda}$ He component. This situation gives us the answer of the question of why the Λ particle cannot increase the density of this state so much and accordingly cannot gain enough the binding energy. For the 0^+_4 state the Λ particle couples with only one α cluster, to form ⁵_AHe. The smaller overlap with nucleons reduces the shrinkage as well as the gain of the Λ binding energy. In fact, this state appears around the $2\alpha + \frac{5}{\Lambda}$ He threshold energy, for the threshold rule. The slightly higher energy position, 1.6 MeV above the $2\alpha + \frac{5}{4}$ He threshold, allows for the diluteness of this state.

The reason why this structure state emerges can be attributed to an orthogonality condition. Since the 0_2^+ state largely has a configuration of $\alpha + {}_{\Lambda}^9 \text{Be}(0_1^+)$, where the Λ particle moves inside the ⁸Be nucleus, the orthogonality to the 0_2^+ state, which is satisfied by the 0_4^+ state, prevents the Λ particle from overlapping with the ⁸Be core (2α clusters). This orthogonality to the 0_2^+ state with rather compact structure, as well as to the ground state, makes the 0_4^+ state quite a large object, where the r.m.s. radius of the core amounts to $R_{\text{rms}}^{(c)} = 4.3$ fm. As a result, the loosely-coupled $2\alpha + {}_{\Lambda}^5$ He cluster state, considered as an analog of the Hoyle state in ${}^{12}\text{C}$, is built. We should mention that a configuration space used in the 0_3^+ state is completely different from the ones used in the 0_4^+ and 0_2^+ states, as we will discuss later, so that, to good approximation, the configuration space used in the 0_3^+ state satisfies the orthogonality to the ones used in the 0_2^+ and 0_4^+ states.

We further investigate the structural change of the 0_4^+ state in ${}^{13}_{\Lambda}$ C from the 0_3^+ state in 12 C by adding the Λ particle. In Refs. [50, 60] the author pointed out that the Hoyle state is further excited by strong monopole transition, to give rise to the 0_3^+ state in 12 C, which has a higher nodal structure in the internal motions of the 3α clusters than what the Hoyle state has.

We show in Fig. 4 the RWAs defined in Eq. (9), $r \mathcal{Y}_{i=6}^{(\lambda)}(r)$, of the 0_2^+ state (solid curve in red), with $\lambda = 2$, and the 0_4^+ state (solid curve in blue), with $\lambda = 4$, in ${}_{\Lambda}^{13}$ C for the ${}_{\Lambda}^{5}$ He + 8 Be(0_1^+) channel, i.e. i = 6, as a function of relative distance between

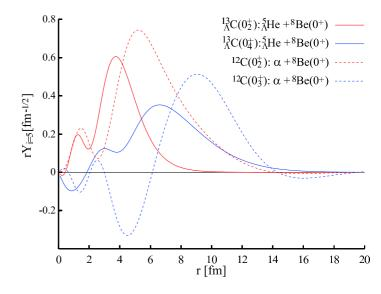


Figure 4: (color online) RWAs of the 0_2^+ (dotted curve in red) and 0_3^+ (dotted curve in blue) state of ${}^{12}C$ in the channel $\alpha + {}^{8}Be(0^+)$ and of the 0_2^+ (solid curve in red) and 0_4^+ (solid curve in blue) states of ${}^{13}_{\Lambda}C$ in the channel ${}^{5}_{\Lambda}He + {}^{8}Be(0^+)$ are shown.

 ${}_{\Lambda}^{5}$ He and 8 Be. In comparison, the corresponding RWAs of the Hoyle state (dotted curve in red) and the 0_{3}^{+} state (dotted curve in blue) in 12 C for the $\alpha + {}^{8}$ Be (0_{1}^{+}) channel as a function of relative distance between α and 8 Be, are also shown.

We can see that the 0_3^+ state in ¹²C (dotted curve in blue) has four nodes while in the Hoyle state (dotted curve in red) three nodes disappear and the corresponding oscillation remains. It is argued that these nodes appear as a result of the Pauli principle acting on the nucleons between the two clusters (in this case α and ⁸Be) and outermost nodal point corresponds to the core radius, or the touching radius between the two clusters [77]. Then the disappearance of the nodes indicates dissolution of the core and is the evidence that dilute gaslike cluster state appears, as long as a long tail behavior also remains, as in the Hoyle state [33, 36, 50, 63].

Let us now consider the RWAs for the 0_2^+ (solid curve in red) and 0_4^+ (solid curve in blue) states in ${}^{13}_{\Lambda}$ C. While the both curves are dragged in inner region compared with those in 12 C, the most prominent feature is the disappearance of nodes for the 0_4^+ state, though the innermost node only remains. This means that the ⁸Be core is dissolved in the 0_4^+ state, completely unlike the case of the 0_3^+ state in 12 C. We should also be aware that for the 0_4^+ state a long tail is still very much developed, which is similar to the Hoyle state. This is also completely different from the 0_2^+ state, in which the whole amplitude is pushed inside with no long tail any more. All these results again give strong support of our idea that the 0_4^+ state has a gaslike structure of $2\alpha + {}^5_{\Lambda}$ He clusters, as a Hoyle analog state.

It is important to mention that this Hoyle analog state uniquely appears in ${}^{13}_{\Lambda}C$ and we cannot expect in ${}^{13}C 2\alpha + {}^{5}He$ gas, since ${}^{5}He$ is not bound [68], whereas ${}^{5}_{\Lambda}He$ is bound by 3.1 MeV. Furthermore, in this Hoyle analog state, it is not energetically favored that, for example, the Λ particle covalently exchanges with the gaslike 3α clusters, rather than forming the $2\alpha + {}^{5}_{\Lambda}$ He gas, in which the potential energy gain due to its formation of ${}^{5}_{\Lambda}$ He cluster prevails against the loss of kinetic energy by its localization around an α cluster. This again raises the importance of the threshold rule.

We can also say that the fact that the 0_4^+ state, which can be connected to the 0_3^+ in ¹²C, plays a role as the Hoyle analog state implies that the Hoyle state and the 0_3^+ in ¹²C are intimately related to each other, like a family, as proposed in Refs. [50, 60, 61].

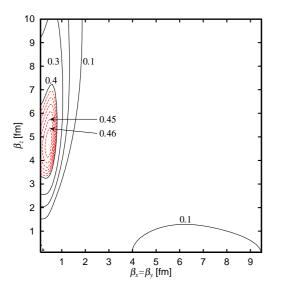


Figure 5: (color online) Contour map of the squared overlap $O_{\lambda=3}(\beta_1 = \beta_2)$ in Eq. (10) for the 0_3^+ state, in two parameter space, $\beta_1 = \beta_2 = (\beta_x = \beta_y, \beta_z)$. Black solid curves are drawn in a step of 0.1 and red dotted curves, which cover the region of $O_{\lambda=3}(\beta_1 = \beta_2) \ge 0.41$, are in a step of 0.01.

Next we discuss the structure of the 0_3^+ state. Since this state can be regarded as Λ coupling to ${}^{12}C(0_4^+)$ state that dominantly has a linear-chain configuration of the 3α clusters, we can expect that such an exotic structure like the linear-chain is also realized in hypernuclei. According to Refs. [28, 52, 57, 50], the 0_4^+ state in ${}^{12}C$ with the linear-chain-like configuration dominantly has $\alpha + {}^8Be(2^+)$ component. From Fig. 3, we can see that the 0_3^+ state in ${}^{13}_{\Lambda}C$ also has the similar nature to the 0_4^+ state in ${}^{12}C$. The 0_3^+ state in ${}^{13}_{\Lambda}C$ has the largest component of $\alpha + {}^9_{\Lambda}Be(2^+)$ configuration, and sizable ${}^5_{\Lambda}He + {}^8Be(2^+)$ component is also included, though the latter component appears to be suppressed since the energy of this channel is much higher than the position of the 0_3^+ state (see Fig. 1). These results suggest that the 0_3^+ state in ${}^{13}_{\Lambda}C$ considerably takes over the feature of the 0_4^+ state in ${}^{12}C$.

In order to further clarify this aspect for the 0_3^+ state, we calculate the following squared overlap with the single THSR wave function,

$$O_{\lambda=3}(\boldsymbol{\beta}_1 = \boldsymbol{\beta}_2) = \max_{\boldsymbol{\kappa}} |\langle \Phi_{J=0}^{\mathrm{H-THSR}}(\boldsymbol{\beta}_1 = \boldsymbol{\beta}_2, \boldsymbol{\kappa})|\Psi_{J=0}^{(\lambda=3)}\rangle|^2, \quad (10)$$

where the κ values are taken to give maximum values of the squared overlap for a given $\beta_1 = \beta_2$ parameter value.

In Fig. 5, the contour map of the squared overlap Eq. (10) is shown. This figure corresponds to Fig. 6 in the previous publication [60], in which essentially the same quantity was calculated for the 0_4^+ state in 12 C, i.e. for the linear-chain state in 12 C. We can see that, in principle, the behavior does not change. Only the parameter values $\beta_x = \beta_y$, β_z giving the maximum shift from ($\beta_x = \beta_y$, β_z) = (0.6, 6.7 fm) to ($\beta_x = \beta_y$, β_z) = (0.4, 4.6 fm). This rather large shift along *z*-axix is due to the shrinkage effect by the Λ particle. The optimal parameter value for the Λ particle is then calculated ($\kappa_x = \kappa_y$, κ_z) = (1.7, 4.8 fm), indicating that the Λ particle also keeps strongly prolately-deformed shape so as to cover the whole region occupied by the 3α clusters. This helps to gain overlap between the Λ particle and the 3α clusters, and hence to gain the Λ binding energy.

We also show in Fig. 6 (Left) the intrinsic density profile of nucleons at the optimal parameter value ($\beta_x = \beta_y$, β_z) = (0.4, 4.6 fm), cut at *yz*-plane. In comparison, the one of the 0⁴₄ state in ¹²C is also shown at right, which is taken from Fig. 7 in Ref. [60] and is calculated at the optimal parameter value ($\beta_x = \beta_y$, β_z) = (0.6, 6, 7 fm) in the same THSR ansatz. The distinct linear-chain structure of the 3α clusters can be seen. This component is included in the 0⁺₃ state by 47 % as a main configuration, which is almost the same as in the 0⁺₄ state of ¹²C, 47 %. The nucleons are contracted along the *z*-direction from $\beta_z = 6.7$ fm for ¹²C to $\beta_z = 4.6$ fm for ${}^{13}_{\Lambda}$ C, which we can also clearly see from both the figures. We can thus conclude that the Λ particle makes the linear-chain structure in the 0⁺₄ state of ¹²C kept as it is and only shrinks the 3α clusters along *z*-axis.

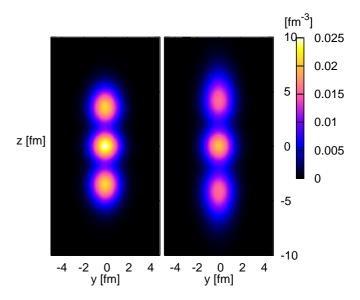


Figure 6: (color online) (Left): Intrinsic density profile generated from the THSR wave function before angular-momentum projection, with $\beta_1 = \beta_2 = (\beta_x = \beta_y, \beta_z) = (0.4, 4.6 \text{ fm})$ and $(\kappa_x = \kappa_y, \kappa_z) = (1.7, 4.8 \text{ fm})$, which gives the maximal squared overlap, 0.47, in Fig. 5. (Right): in comparison with the left, intrinsic density profile for the 0_4^+ state in 12 C, which is taken from Fig. 7 in Ref. [60], is also shown (see Ref. [60] for details).

In conclusion, we investigated $J^{\pi} = 0^+$ states in ${}^{13}_{\Lambda}$ C by using the THSR-type wave function, which very successfully repro-

duces the Hoyle state and the other two $J^{\pi} = 0^+$ states in ¹²C recently observed above the Hoyle state. We obtained the four 0^+ states in ${}^{13}_{\Lambda}$ C, corresponding to the four 0^+ states in 12 C. We showed that the coupling of the Λ particle with the Hoyle state forces the ${}^{13}_{\Lambda}C(0^+_2)$ state to become a compact object with the $\alpha + {}^{9}_{\Lambda}\text{Be}(0^+_1)$ structure and largely to lose its nature as a gas of the α clusters. Instead, as a result of the orthogonalization to the $\alpha + {}^{9}_{\Lambda}\text{Be}(0^+_1)$ configuration, ${}^{13}_{\Lambda}\text{C}(0^+_4)$ state plays a role as the Hoyle analog state, in which gaslike $2\alpha + {}^{5}_{\Lambda}$ He cluster structure is formed. We also predict the existence of the linear-chain state in ${}^{13}_{\Lambda}$ C, as the 0^+_3 state, which is considered to be the Λ particle coupling to the 0_4^+ state in ¹²C. It is remarkable that all these states appear around the corresponding cluster-breakup thresholds, according to the threshold rule, which is an important basis to describe cluster dynamics. Although the ${}^{13}_{\Lambda}C(0^+_3)$ and ${}^{13}_{\Lambda}C(0^+_4)$ states are located above the lowest particle-decay threshold as resonances, we hope that this study will trigger interest of experimentalists and in near future all these excited states, including the ${}^{13}_{\Lambda}C(0^+_2)$ state, are observed in experiment.

Acknowledgements

This work was partially performed with the financial support by HPCI Strategic Program of Japanese MEXT, JSPS KAK-ENHI Grant Number JP25400288, JP26400283, and RIKEN Incentive Research Projects.

References

- [1] K. Wildermuth and Y. C. Tang, A Unified Theory of the Nucleus (Vieweg, Braunschweig, 1977).
- H. Horiuchi, K. Ikeda and K. Katō, Prog. Theor. Phys. Suppl. 192 (2012) [2]
- [3] K. Ikeda, N. Takigawa and H. Horiuchi, Prog. Theor. Phys. Suppl. Extra Num. 464 (1968) 1.
- [4] B. Zhou, Y. Funaki, H. Horiuchi and A. Tohsaki, to be submitted to Front. Phys. (2017).
- [5] E. Hiyama and T. Yamada, Prog. Part. Nucl. Phys. 63 (2009) 339; and references therein.
- [6] F. Hoyle, Astrophys. J. Suppl. Ser. 1 (1954) 121.
- [7] C. W. Cook et al., Phys. Rev. 107 (1957) 508.
- [8] H.O.U. Fynbo and M. Freer, Physics 4 (2011) 94; and references therein.
- T. Yamada, T. Motoba, K. Ikeda and H. Bandō, Prog. Theor. Phys. Suppl. [9] 81 (1985) 104.
- [10] E. Hiyama, M. Kamimura, T. Motoba, T. Yamada, and Y. Yamamoto, Prog. Theor. Phys. 97 (1997) 881.
- [11] T. Motoba, H. Bandō, K. Ikeda, Prog. Theor. Phys. 70 (1983) 189; 71 (1984) 222.
- T. Yamada, K. Ikeda, H. Bandō, and T. Motoba, Prog. Theor. Phys. 71 [12] (1984) 985.
- Y. You-Wen, T. Motoba and H. Bandō, Prog. Theor. Phys. 76 (1986) 861. [13]
- [14] E. Hiyama, M. Kamimura, K. Miyazaki, and T. Motoba, Phys. Rev. C. 59 (1999) 2351
- M. Isaka, M. Kimura, A. Doté, and A. Ohnishi, Phys. Rev. C 83 (2011) [15] 044323; (2011) 054304.
- [16] H. Bandō, K. Ikeda, and T. Motoba, Prog. Theor. Phys. 69 (1983) 918.
- [17] T. Yamada, K. Ikeda, H. Bandō, and T. Motoba, Prog. Theor. Phys. 73 (1985) 397; Phys. Rev. C 38 (1988) 854.
- [18] J. A. Wheeler, Phys. Rev. 52 (1937) 1083; 52 (1937) 1107.
- [19] S. Saito, Prog. Theor. Phys. 40 (1968) 893; 41 (1969) 705.
- [20] E. Hiyama, M. Kamimura, T. Motoba, T. Yamada, and Y. Yamamoto, Phys. Rev. Lett. 85 (2000) 270.
- [21] Y. Funaki, H. Horiuchi, G. Röpke, P. Schuck, A. Tohsaki, and T. Yamada, Phys. Rev. C 77 (2008) 064312.

- [22] Y. Fukushima and M. Kamimura, J. Phys. Soc. Jpn. Suppl. 44 (1978) 225; M. Kamimura, Nucl. Phys. A 351 (1981) r456.
- [23] D. M. Brink, in Proceedings of the International School of Physics "Enrico Fermi", Course 36, edited by C. Bloch (Academic, New York/London, 1966) 247.
- D. L. Hill, J. A. Wheeler, Phys. Rev. 89 (1953) 1120. [24]
- [25] E. Uegaki, S. Okabe, Y. Abe, and H. Tanaka, Prog. Theor. Phys. 57 (1977) 1262; E. Uegaki, Y. Abe, S. Okabe, and H. Tanaka, ibid. 62 (1979) 1621.
- [26] P. Descouvemont and D. Baye, Phys. Rev. C 36 (1987) 54.
- [27] H. Horiuchi, Prog. Theor. Phys. 51 (1974) 1266; 53 (1975) 447.
- [28] Y. Fujiwara, H. Horiuchi, K. Ikeda, M. Kamimura, K. Katō, Y. Suzuki, and E. Uegaki, Prog. Theor. Phys. Suppl. 68 (1980) 29. [29] A. Tohsaki, H. Horiuchi, P. Schuck, and G. Röpke, Phys. Rev. Lett. 87
- (2001) 192501.
- [30] Y. Funaki, A. Tohsaki, H. Horiuchi, P. Schuck, and G. Röpke, Phys. Rev. C 67 (2003) 051306(R).
- [31] T. Yamada, P. Schuck, Phys. Rev. C 69 (2004) 024309.
- [32] H. Matsumura, Y. Suzuki, Nucl. Phys. A 739 (2004) 238.
- T. Yamada and P. Schuck, Eur. Phys. J A 26 (2005) 185. [33]
- [34] Y. Funaki, A. Tohsaki, H. Horiuchi, P. Schuck, G. Röpke, Eur. Phys. J. A 24 (2005) 321.
- [35] Y. Funaki, A. Tohsaki, H. Horiuchi, P. Schuck, G. Röpke, Eur. Phys. J. A 28 (2006) 259.
- [36] Y. Funaki, H. Horiuchi, W. von Oertzen, G. Röpke, P. Schuck, A. Tohsaki, and T. Yamada, Phys. Rev. C 80 (2009) 064326.
- Y. Funaki, H. Horiuchi, A. Tohsaki, Prog. Part. Nucl. Phys. 82 (2015) 78.
- [38] P. Schuck, Y. Funaki, H. Horiuchi, G. Röpke, A. Tohsaki, and T. Yamada, Phys. Scr. 91 (2016) 123001.
- [39] A. Tohsaki, H. Horiuchi, P. Schuck, and G. Röpke, Rev. Mod. Phys. 89 (2017) 011002.
- [40] M. Freer, H. Horiuchi, Y. Kanada-En'yo, D. Lee and U.-G. Meißner, arXiv:1705.06192 [nucl-th].
- Y. Funaki, H. Horiuchi, A. Tohsaki, P. Schuck, and G. Röpke, Prog. [41] Theor. Phys. 108 (2002) 297.
- [42] M. Itoh et al., Nucl. Phys. A 738 (2004) 268.
- [43] M. Freer et al., Phys. Rev. C 80 (2009) 041303(R).
- [44] M. Itoh et al., Phys. Rev. C 84 (2011) 054308.
- W. R. Zimmerman, N. E. Destefano, M. Freer, M. Gai, and F. D. Smit, [45] Phys. Rev. C 84 (2011) 027304.
- [46] W. R. Zimmerman, et al., Phys. Rev. Lett 110 (2013) 152502.
- [47] M. Freer et al., Phys. Rev. C 83 (2011) 034314.
- R. Bijker and F. Iachello, Phys. Rev. C 61 (2000) 067305; Ann. Phys. [48] (Amsterdam) 298 (2002) 334.
- [49] D. J. Marín-Lámbarri, R. Bijker, Ml Freer, M. Gai, Tz. Kokalova, D. J. parker, and C. Wheldon, Phys. Rev. Lett. 113 (2014) 012502.
- Y. Funaki, Phys. Rev. C 92 (2015) 021302(R). [50]
- [51] M. Itoh et al., J. Phys.: Conf. Ser. 436 (2013) 012006.
- C. Kurokawa and K. Katō, Phys. Rev. C 71 (2005) 021301; Nucl. Phys. [52] A 792 (2007) 87.
- [53] S. Ohtsubo, Y. Fukushima, M. Kamimura, and E. Hiyama, Prog. Theor. Exp. Phys. (2013) 073D02.
- [54] H. Morinaga, Phys. Rev. 101 (1956) 254; Phys. Lett. 21 (1966) 78.
- [55] Y. Suzuki, H. Horiuchi and K. Ikeda, Prog. Theor. Phys. 47 (1972) 1517. [56] T. Suhara, Y. Funaki, B. Zhou, H. Horiuchi, and A. Tohsaki, Phys. Rev.
- Lett. 112 (2014) 062501. [57] Y. Kanada-En'yo, Prog. Theor. Phys. 117 (2007) 655.
- M. Chernykh, H. Feldmeier, T. Neff, P. von Neumann-Cosel, and A. [58] Richter, Phys. Rev. Lett. 98 (2007) 032501.
- [59] T. Suhara and Y. Kanada-En'yo, Phys. Rev. C 91 (2015) 024315.
- [60] Y. Funaki, Phys. Rev. C 94 (2016) 024344.
- [61] B. Zhou, A. Tohsaki, H. Horiuchi, Z. Z. Ren, Phys. Rev. C 94 (2016) 044319
- Y. Funaki, T. Yamada, H. Horiuchi, G. Röpke, P. Schuck, A. Tohsaki, [62] Phys. Rev. Lett 101 (2008) 082502.
- Y. Funaki, T. Yamada, A. Tohsaki, H. Horiuchi, G. Röpke, and P. Schuck, [63] Phys. Rev. C 82 (2010) 024312.
- T. Kawabata et al., Phys. Lett. B 646 (2007) 6. [64]
- [65] Y. Kanada-En'yo, Phys. Rev. C 75 (2007) 024302.
- [66] T. Yamada and Y. Funaki, Phys. Rev. C 82 (2010) 064315.
- T. Yamada and Y. Funaki, Int. J. Mod. Phys. E 17 (2008) 2101. [67]
- T. Yamada and Y. Funaki, Phys. Rev. C 92 (2015) 034326. [68]

- [69] B. Zhou, Y. Funaki, H. Horiuchi, Z. Z. Ren, G. Röpke, P. Schuck, A. Tohsaki, C. Xu, and T. Yamada, Phys. Rev. Lett. 110 (2013) 262501.
- [70] B. Zhou, Y. Funaki, A. Tohsaki, H. Horiuchi, and Z. Z. Ren, Prog. Theor. Exp. Phys. (2014) 101D01.
- [71] Y. Funaki, T. Yamada, E. Hiyama, B. Zhou, and K. Ikeda, Prog. Theor. Exp. Phys. (2014) 113D01.
- [72] A. B. Volkov, Nucl. Phys. A 74 (1965) 33.
- [73] Th. A. Rijken, Phys. Rev. C 73 (2006) 044007.
- [74] Y. Yamamoto, T. Motoba, and Th. A. Rijken, Prog. Theor. Phys. Suppl. 185 (2010) 72.
- [75] A. M. Lane and R. G. Thomas, Rev. Mod. Phys. 30 (1958) 257.
- [76] Y. Funaki, H. Horiuchi, and A. Tohsaki, Prog. Theor. Phys. 115 (2006) 115.
- [77] J. Hiura and R. Tamagaki, Prog. Theor. Phys. Suppl. 52 (1972) 25.