Incompressible wind accretion

Emilio Tejeda*

Instituto de Astronomía, Universidad Nacional Autónoma de México, AP 70-263, Ciudad de México, 04510, Mexico

(Dated: November 2, 2021)

We present a simple, analytic model for the accretion flow of an incompressible wind onto a gravitating object. This solution corresponds to the Newtonian limit of a previously known relativistic model for a fluid obeying a stiff equation of state for which the sound speed is constant everywhere and equal to the speed of light. The new solution should be useful as a benchmark test for numerical hydrodynamics codes and, moreover, it can be used as an illustrative example in a gas dynamics course.

I. INTRODUCTION

The study of wind accretion phenomena has been an active field of research since the pioneering work of Hoyle & Lyttleton¹ and Bondi & Hoyle.² In its basic formulation, this problem deals with the accretion flow onto a massive, gravitating object traveling at a constant velocity across an otherwise unperturbed, homogeneous gaseous medium. Alternatively, this same situation can be reversed to consider instead a constant wind accreting onto a massive object held fixed at the origin of coordinates. Hovle & Lyttleton provided a semi-analytical description of this problem by approximating the incoming accretion flow by ballistic trajectories. Analytic solutions have been found in the spherical symmetric case in which the relative velocity between the central object and the surrounding medium is zero.^{3,4} Advances for the more general case of a non-zero velocity have been mostly based on numerical studies.⁵⁻¹⁵ For general reviews on wind accretion see, e.g. Livio¹⁶ and Edgar.¹⁷

The only full analytic solution to a wind accretion problem has been that found by Petrich, Shapiro & Teukolsky¹⁸ (PST hereafter). The PST model describes the relativistic wind accretion flow onto a black hole under the approximation of a fluid obeying a stiff equation of state for which the fluid sound speed equals the speed of light everywhere. Because of this, the PST model was thought to have no Newtonian analogue. In this article, however, we present a simple, analytic solution for an incompressible wind accreting onto a Newtonian gravitating object and show that it corresponds to the nonrelativistic limit of the PST solution. Besides filling this blank in the literature, this simple solution constitutes in itself an interesting example that can be discussed as part of a gas dynamics course. The incompressible flow approximation is valid whenever pressure gradients lead to a negligible variation in fluid density. Although this approximation has a rather limited applicability in astrophysics (with the possible exception of the dense interior of a neutron star), the analytic model presented in this article should be useful as a test solution for benchmarking numerical codes.

II. ANALYTIC SOLUTION

Consider a steady wind passing by a gravitating object of mass M sitting at the origin of coordinates. We assume that the gas consists of an incompressible fluid described by a constant density ρ and two variables: its pressure Pand a velocity field \vec{v} . Furthermore, we take the central object as a spherically symmetric, passive sink of gas. Far away from the central object, the fluid is described by the boundary conditions

$$P|_{\infty} = P_{\infty},\tag{1}$$

$$\vec{v}|_{\infty} = v_{\infty} \,\hat{z},\tag{2}$$

where we have aligned the z axis with the incoming wind direction.

In general, the flow dynamics will be governed by the continuity and Euler equations:

$$\frac{\partial \rho}{\partial t} + \nabla \cdot (\rho \, \vec{v}) = 0, \qquad (3)$$

$$\frac{\partial \vec{v}}{\partial t} + \vec{v} \cdot \nabla \vec{v} = -\frac{1}{\rho} \nabla P - \frac{GM}{r^2}.$$
(4)

Under the assumptions of stationarity and incompressibility, Eq. (3) reduces to

ć

$$\nabla \cdot \vec{v} = 0, \tag{5}$$

while integration of Eq. (4) leads to the Bernoulli constant

$$B = \frac{v^2}{2} + \frac{P}{\rho} - \frac{GM}{r} = \frac{v_{\infty}^2}{2} + \frac{P_{\infty}}{\rho},$$
 (6)

where we have imposed the boundary conditions in Eqs. (1) and (2).

The boundary condition for the velocity field at infinity in Eq. (2) corresponds to an irrotational flow, i.e. $\nabla \times \vec{v} = 0$. Given the axisymmetry of the problem, we shall expect this condition to hold everywhere else. We can then propose a velocity potential Φ such that $\vec{v} = \nabla \Phi$ which, according to Eq. (5), satisfies the Laplace equation

$$\nabla^2 \Phi = 0. \tag{7}$$

Adopting spherical coordinates, an axisymmetric solution to this equation is given by

$$\Phi = \sum_{n=0}^{\infty} \left(A_n r^n + B_n r^{-(n+1)} \right) P_n(\cos \theta), \qquad (8)$$

where A_n and B_n are constant coefficients and $P_n(\cos \theta)$ is the Legendre polynomial of degree n. With these same coordinates, the boundary condition in Eq. (2) is

$$\vec{v}|_{\infty} = v_{\infty} \, \hat{z} = v_{\infty} \left(\cos \theta \, \hat{r} - \sin \theta \, \hat{\theta} \right),$$
 (9)

from where it follows that

$$\left. \left(\frac{\partial \Phi}{\partial r} \right) \right|_{\infty} = \left. \left(\frac{\mathrm{d}r}{\mathrm{d}t} \right) \right|_{\infty} = v_{\infty} \, \cos \theta, \tag{10}$$

$$\left. \left(\frac{1}{r} \frac{\partial \Phi}{\partial \theta} \right) \right|_{\infty} = \left. \left(r \frac{\mathrm{d}\theta}{\mathrm{d}t} \right) \right|_{\infty} = -v_{\infty} \sin \theta. \tag{11}$$

Substituting Φ from Eq. (8) into Eqs. (10) and (11) we obtain

$$A_1 = v_\infty, \tag{12}$$

$$A_n = 0 \qquad \text{for} \qquad n \ge 2. \tag{13}$$

On the other hand, since we are interested in finding a steady-state solution, we have the additional condition of a constant accretion rate \dot{M} across any closed surface surrounding the central object. In particular, if we take a sphere of radius r centered at the origin, we have

$$\dot{M} = \int_{0}^{2\pi} \int_{0}^{\pi} \rho \left(\vec{v} \cdot \hat{r} \right) r^{2} \sin \theta \, \mathrm{d}\theta \, \mathrm{d}\phi$$
$$= 2\pi r^{2} \int_{0}^{\pi} \rho \left(-\frac{\mathrm{d}r}{\mathrm{d}t} \right) \sin \theta \, \mathrm{d}\theta \qquad (14)$$
$$= 4\pi \rho B_{0},$$

which implies that

$$B_0 = \frac{M}{4\pi\rho}.$$
 (15)

Note that at this point we do not have any restriction on the coefficients B_n for n > 0 since, due to the orthogonality of the Legendre polynomials, it will always be guaranteed that

$$\int_0^{\pi} P_n(\cos\theta) \sin\theta \,\mathrm{d}\theta = 0. \tag{16}$$

These higher order multipoles can in principle be used to match some given inner boundary condition close to the accretor. In the absence of any such boundary condition, we take the lowest order solution given by

$$\Phi = v_{\infty} r \cos \theta + \frac{\dot{M}}{4\pi\rho r}, \qquad (17)$$

which leads to the velocity field

$$\frac{\mathrm{d}r}{\mathrm{d}t} = v_{\infty} \left(\cos \theta - \frac{s^2}{r^2} \right), \tag{18}$$

$$\frac{\mathrm{d}\theta}{\mathrm{d}t} = -\frac{v_{\infty}}{r}\,\sin\theta,\tag{19}$$

where we have introduced the stream length scale

$$s = \sqrt{\frac{\dot{M}}{4\pi\rho \, v_{\infty}}}.\tag{20}$$

An equation for the streamlines can be obtained by combining Eqs. (18) and (19), which results in the differential equation

$$\frac{\mathrm{d}r}{\mathrm{d}\theta} = \frac{s^2 \csc\theta}{r} - r \cot\theta.$$
(21)

Eq. (21) can be integrated at once to give

$$r = \frac{\sqrt{b^2 - 2s^2(\cos\theta + 1)}}{\sin\theta},\tag{22}$$

where b is an integration constant which we have chosen in such a way that it corresponds to the impact parameter of each streamline, i.e.

$$(r\,\sin\theta)|_{\theta=\pi} = b. \tag{23}$$

In Figure 1 we show the streamlines of this model together with isocontours of the magnitude of the velocity field. The red cross in this figure indicates the location of the so-called stagnation point where, according to Eqs. (18) and (19), the velocity field vanishes. From these equations we can see that it is located at $r = s, \theta = 0$. On the other hand, from Eq. (22) we can show that the unique streamline that ends up at the stagnation point is characterized by the critical impact parameter $b_c = 2s$. Moreover, this same streamline separates the flow into two regions: all the streamlines with an impact parameter $b < b_c$ end up accreting onto the central object while those with $b > b_c$ escape to infinity. It is also interesting to note that the equation for the streamlines in Eq. (22)is independent of both the mass of the central object Mand the fluid pressure.

The pressure field can now be recovered from the Bernoulli constant in Eq. (6) as

$$P = P_{\infty} + \frac{\mathrm{G}M\,\rho}{r} + \rho\,v_{\infty}^2\frac{s^2}{r^2}\left(\cos\theta - \frac{s^2}{2\,r^2}\right),\qquad(24)$$

where we have used the velocity components given in Eqs. (18) and (19).

From Eq. (24) we see that P will become negative at sufficiently small radii. In order to prevent this from happening, we can take the accretor to have a finite radius R and require the central object to fully enclose the region where $P \leq 0$. Using Eq. (24), it is easy to see that

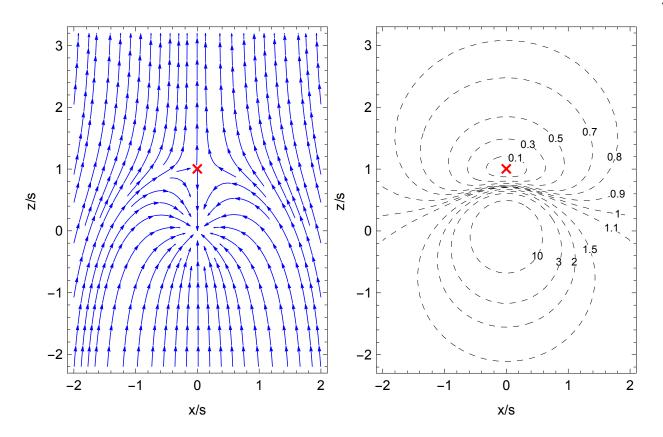


FIG. 1. Wind accretion of an incompressible fluid. The left-hand panel shows the streamlines as described by Eq. (22). The right-hand panel shows the isocontour levels of the magnitude of the velocity field in Eqs. (18) and (19), the contour labels being expressed in units of v_{∞} . The stagnation point is marked with a red cross in both panels.

this condition can be expressed as an upper limit on the accretion rate, namely

$$\dot{M} \le 4\pi \,\rho \,v_{\infty} \,R^2 \left(\sqrt{1 + \frac{2 \,P_{\infty}}{\rho \,v_{\infty}^2} + \frac{2 \,\mathrm{G}M}{R \,v_{\infty}^2}} - 1 \right). \quad (25)$$

Finally, we can also require that s > R, i.e. that the stagnation point is located outside the central accretor. This condition, together with Eq. (25), leads to the following upper limit for the wind speed at infinity

$$v_{\infty} < \sqrt{\frac{2}{3} \left(\frac{\mathrm{G}M}{R} + \frac{P_{\infty}}{\rho}\right)}.$$
 (26)

III. RELATIVISTIC MODEL

The relativistic solution found by Petrich, Shapiro & Teukolsky¹⁸ (PST) describes a wind accreting onto a rotating black hole (Kerr spacetime) under the conditions of stationarity and irrotational flow. Similarly to the Newtonian case, an irrotational flow in general relativity can be described by a velocity potential Φ such that¹⁹

$$h u^{\mu} = g^{\mu\nu} \frac{\partial \Phi}{\partial x^{\nu}}, \qquad (27)$$

where $h = (e + P)/\rho c^2$ is the relativistic enthalpy, e the relativistic internal energy density,²⁰ $u^{\mu} = dx^{\mu}/d\tau$ the four-velocity, and $g^{\mu\nu}$ the inverse of the spacetime metric. Substituting Eq. (27) into the continuity equation (in this case $\nabla_{\mu}(\rho u^{\mu}) = 0$, where ∇_{μ} stands for the covariant derivative) leads to

$$g^{\mu\nu}\nabla_{\mu}\left(\frac{\rho}{h}\frac{\partial\Phi}{\partial x^{\nu}}\right) = 0.$$
(28)

In general, Eq. (28) is a non-linear equation in Φ except in the special case where $h \propto \rho$. Specifically, PST considered a stiff equation of state for which $P \propto \rho^2$ and $P = e^{.21}$ With this choice, the fluid's sound speed is constant and equal to the speed of light c everywhere in the fluid.²²

In the case of a non-rotating black hole (i.e. Schwarzschild spacetime), PST found the following expression for the velocity potential

$$\Phi = -\Gamma_{\infty} \left[t c^{2} + 2 c r_{g} \ln \left(1 - 2 \frac{r_{g}}{r} \right) - v_{\infty} (r - r_{g}) \cos \theta \right],$$
(29)

where $r_q = GM/c^2$ is the gravitational radius and Γ_{∞} is

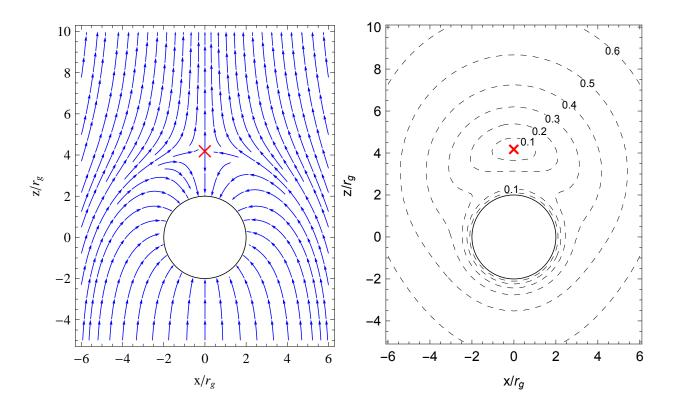


FIG. 2. Wind accretion of the PST model for a Schwarzschild black hole. In this case we have taken $\sigma = 3 r_g$ (which corresponds to $v_{\infty} \simeq 0.44 \,\mathrm{c}$). The left-hand panel shows the streamlines as described by Eq. (40). The right-hand panel shows the isocontour levels of the magnitude of the velocity field in Eqs. (36) and (37), the contour labels being expressed in units of v_{∞} . The stagnation point (located at $\theta = 0$, $r = r_g + (r_g^2 + \sigma^2)^{1/2} \simeq 4.2 r_g$) is marked with a red cross in both panels. The black circle shows the black hole's event horizon located at the Schwarzschild radius $2 r_g$.

the Lorentz factor as measured at infinity

$$\Gamma_{\infty} \equiv \left(\frac{\mathrm{d}t}{\mathrm{d}\tau}\right)\Big|_{\infty} = \frac{1}{\sqrt{1 - v_{\infty}^2/\mathrm{c}^2}}.$$
 (30)

Substituting the velocity potential Φ into Eq. (27) leads to the velocity field

$$\rho \frac{\mathrm{d}t}{\mathrm{d}\tau} = \Gamma_{\infty} \,\rho_{\infty} \left(1 - 2 \,\frac{r_g}{r}\right)^{-1} \tag{31}$$

$$\rho \frac{\mathrm{d}r}{\mathrm{d}\tau} = \Gamma_{\infty} \,\rho_{\infty} \left[v_{\infty} \left(1 - 2 \, \frac{r_g}{r} \right) \cos \theta - 4 \, \mathrm{c} \, \frac{r_g^2}{r^2} \right], \quad (32)$$

$$\rho \frac{\mathrm{d}\theta}{\mathrm{d}\tau} = -\Gamma_{\infty} \,\rho_{\infty} \frac{v_{\infty}}{r^2} (r - r_g) \sin \theta. \tag{33}$$

The special restrictions that arise in general relativity from demanding a regular solution across the black hole's event horizon (located at $2r_g$ for a Schwarzschild spacetime) imply that the PST model is characterized by the unique accretion rate

$$\dot{M} = 16\pi \frac{(\mathrm{G}M)^2}{\mathrm{c}^3} \rho_{\infty} \Gamma_{\infty}.$$
(34)

This is an important difference with respect to the Newtonian solution discussed in the previous section where the accretion rate was a free parameter (only restricted by the inequality in Eq. 23).

Let us now define the constant

$$\sigma = \sqrt{\frac{\dot{M}}{4\pi\rho_{\infty}v_{\infty}\Gamma_{\infty}}} = \frac{s}{\sqrt{\Gamma_{\infty}}},\tag{35}$$

as a natural extension of the stream length scale s introduced in Eq. (20). Using this definition together with Eq. (31), we can rewrite the velocity components in Eqs. (32) and (33) in terms of the coordinate time t as

$$\frac{\mathrm{d}r}{\mathrm{d}t} = v_{\infty} \left(1 - 2\frac{r_g}{r}\right) \left[\left(1 - 2\frac{r_g}{r}\right) \cos\theta - \frac{\sigma^2}{r^2} \right], \quad (36)$$

$$\frac{\mathrm{d}\theta}{\mathrm{d}t} = -\frac{v_{\infty}}{r} \left(1 - 2\frac{r_g}{r}\right) \left(1 - \frac{r_g}{r}\right) \sin\theta,\tag{37}$$

and consider the non-relativistic limit, that is, the regime in which $v_{\infty}/c \ll 1$ and $r_g/r \ll 1$. Within this limit, we have that $\Gamma_{\infty} \to 1$ and $\sigma \to s$. It then follows that, within this same limit, the velocity components in Eqs. (36) and (37) reduce to the ones corresponding to the Newtonian model in Eqs. (18) and (19).

In contrast to the Newtonian solution, the mass density ρ in the PST model is not a constant field. An expression for ρ can be found by imposing the normaliza-

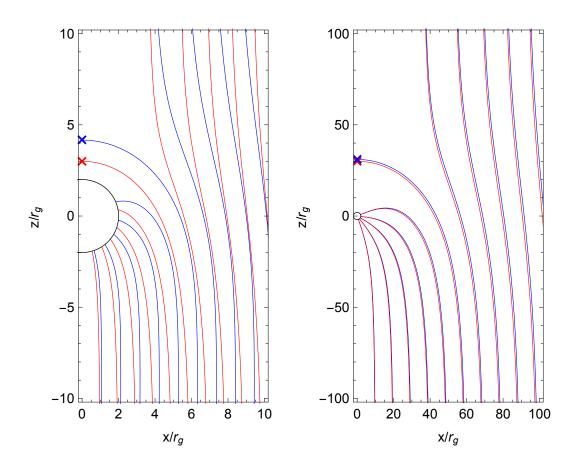


FIG. 3. Comparison between the streamlines of the relativistic PST model (blue lines) and the Newtonian model discussed in Section II (red lines). In the left-hand panel we have taken $s = \sigma = 3 r_g$ while, for the right-hand one we have $s = \sigma = 30 r_g$. In both panels, the black circle shows the black hole's event horizon located at the Schwarzschild radius $2 r_g$.

tion condition of the four-velocity $(g_{\mu\nu}u^{\mu}u^{\nu} = -c^2)$ in Eqs. (31)–(33), which results in

$$\rho = \Gamma_{\infty} \rho_{\infty} \left[\left(1 + 2 \frac{r_g}{r} \right) \left(1 + 4 \frac{r_g^2}{r^2} \right) + 8 \frac{v_{\infty}}{c} \frac{r_g^2}{r^2} \cos \theta - \frac{v_{\infty}^2}{c^2} \left(1 - 2 \frac{r_g}{r} + \frac{r_g^2}{r^2} \sin^2 \theta \right) \right]^{1/2}.$$
(38)

From this expression it is simple to see that, in the non-relativistic limit, we have $\rho \rightarrow \rho_{\infty} = \text{const.}$ In other words, within this limit we recover the incompressible flow approximation on which we based our Newtonian solution.

Just as in the Newtonian case, an equation for the streamlines can be obtained by first combining Eqs. (36) and (37) as²³

$$\frac{\mathrm{d}r}{\mathrm{d}\theta} = \frac{\sigma^2 \csc\theta}{r - r_g} - r\left(\frac{r - 2r_g}{r - r_g}\right)\cot\theta,\tag{39}$$

and then integrating this differential equation to obtain

the following expression

r

$$r = r_g + \sqrt{\frac{b^2 - 2\,\sigma^2(\cos\theta + 1)}{\sin^2\theta} + r_g^2},$$
 (40)

where, as before, the integration constant b corresponds to the impact parameter characterizing each individual streamline.

From the velocity components in Eqs. (36) and (37) we can see that the stagnation point in this case is located at $r = r_g + (r_g^2 + \sigma^2)^{1/2}$, $\theta = 0$. Completely analogously to the Newtonian case, from Eq. (40) it can be shown that the critical impact parameter $b_c = 2 \sigma$ corresponds to the unique streamline ending up at the stagnation point. By combining Eqs. (34) and (35) we obtain the following relationship between the stream length scale σ and the wind speed at infinity

$$\frac{v_{\infty}}{c} = 4 \frac{r_g^2}{\sigma^2},\tag{41}$$

from which it can be shown that even in the limit $v_{\infty} \to c$, the stagnation point reaches a minimum radius of $r \simeq 3.2 r_g$, i.e. it is always located outside the event horizon.

6

Note that the velocity field in Eqs. (36) and (37) also vanishes at the event horizon $r = 2r_g$. This is only a coordinate effect related to the fact that the light cones close onto themselves when described in terms of the coordinate time t, which implies that t is not well suited for describing physical processes close to the event horizon. Indeed, from Eqs. (31)–(33), it is simple to see that the velocity components $dr/d\tau$ and $d\theta/d\tau$ do not show this behavior.

Contrary to the Newtonian model where the resulting flow was described by only one characteristic length scale, namely the stream length scale s, the relativistic model is characterized by two length scales: the stream length scale σ and the gravitational radius r_g . In Figure 2 we show the streamlines and isocontour levels of the velocity field of the PST model for the particular case $\sigma = 3 r_g$ which, from Eq. (41), corresponds to a wind speed at infinity of $v_{\infty} \simeq 0.44 \,\mathrm{c}$.

In order to facilitate the comparison between the Newtonian and the PST models, in Figure 3 we show the corresponding streamlines side by side for two cases: $s = \sigma = 3 r_g$ and $s = \sigma = 30 r_g$. From Eq. (41) it is simple to see that $\sigma \gg r_g$ implies $v_{\infty} \ll c$. Therefore, as the ratio σ/r_g grows, the non-relativistic limit should be recovered, just as we can confirm by comparing the left and right panels of this figure.

IV. SUMMARY

In this paper, we have presented a simple analytic model of wind accretion for an incompressible fluid falling onto a massive gravitating object. We have shown that this model corresponds to the Newtonian limit of the relativistic solution of wind accretion onto a black hole found by Petrich, Shapiro & Teukolsky¹⁸ (PST). The fluid in

the PST model obeys a stiff equation of state P = e for which the sound speed is constant everywhere and equal to the speed of light. In hindsight, it is not surprising that the Newtonian limit of such a fluid corresponds precisely to an incompressible fluid for which the sound speed is, formally, equal to infinity.

The Newtonian model features only one characteristic length scale: the stream length scale $s = (\dot{M}/4\pi\rho v_{\infty})^{1/2}$. In addition to this the PST model is also characterized by the gravitational radius $r_g = GM/c^2$. The existence of these two characteristic length scales leads to a richer variety of flow morphologies than for the Newtonian model (see Figure 3). The Newtonian model is recovered in the limit $s \gg r_g$ which naturally coincides with the non-relativistic limit $v_{\infty} \ll c$.

Another difference between the Newtonian and relativistic models is that, in the former, the accretion rate \dot{M} is a free parameter while, in the latter, it has to have the fixed value $\dot{M} = 16\pi (GM)^2 \rho_{\infty} \Gamma_{\infty}/c^3$ in order to guarantee a regular solution across the black hole's event horizon.

The Newtonian model presented in this article can be used as an illustrative example during a gas dynamics course. Moreover, it should be useful as a benchmark for testing Newtonian hydrodynamics codes.

ACKNOWLEDGMENTS

I gratefully acknowledge John Miller, Sergio Mendoza and Olivier Sarbach for helpful comments and suggestions. This work was supported by the CONACyT grants 290941 and 291113.

- ¹ F. Hoyle and A. Lyttleton, "The effect of interstellar matter on climatic variation," Mathematical Proceedings of the Cambridge Philosophical Society, **35**, 405–415 (1939).
- ² H. Bondi and F. Hoyle, "On the mechanism of accretion by stars," Monthly Notices of the Royal Astronomical Society, **104**, 273 (1944).
- ³ H. Bondi, "On spherically symmetrical accretion," Monthly Notices of the Royal Astronomical Society, **112**, 195 (1952).
- ⁴ F. C. Michel, "Accretion of Matter by Condensed Objects," Astrophysics and Space Science, **15**, 153–160 (1972).
- ⁵ R. Hunt, "A fluid dynamical study of the accretion process," Monthly Notices of the Royal Astronomical Society, **154**, 141 (1971).
- ⁶ G. S. Bisnovatyi-Kogan, I. M. Kazhdan, A. A. Klypin, A. E. Lutskii, and N. I. Shakura, "Accretion onto a rapidly moving gravitating center," Astronomicheskii Zhurnal, 56, 359–367 (1979).

- ⁷ L. I. Petrich, S. L. Shapiro, R. F. Stark, and S. A. Teukolsky, "Accretion onto a moving black hole - A fully relativistic treatment," Astrophysical Journal, **336**, 313–349 (1989).
- ⁸ T. Matsuda, N. Sekino, K. Sawada, E. Shima, M. Livio, U. Anzer, and G. Boerner, "On the stability of wind accretion," Astronomy and Astrophysics, **248**, 301–314 (1991).
- ⁹ J. A. Font and J. M. Ibáñez, "A Numerical Study of Relativistic Bondi-Hoyle Accretion onto a Moving Black Hole: Axisymmetric Computations in a Schwarzschild Background," Astrophysical Journal, **494**, 297–316 (1998).
- ¹⁰ T. Foglizzo, P. Galletti, and M. Ruffert, "A fresh look at the unstable simulations of Bondi-Hoyle-Lyttleton accretion," Astronomy and Astrophysics, 435, 397–411 (2005).
- ¹¹ A. J. Penner, "General relativistic magnetohydrodynamic Bondi-Hoyle accretion," Monthly Notices of the Royal Astronomical Society, **414**, 1467–1482 (2011).
- ¹² O. Zanotti, C. Roedig, L. Rezzolla, and L. Del Zanna, "General relativistic radiation hydrodynamics of accretion flows - I. Bondi-Hoyle accretion," Monthly Notices of the

^{*} etejeda@astro.unam.mx

Royal Astronomical Society, 417, 2899–2915 (2011).

- ¹³ A. Cruz-Osorio, F. D. Lora-Clavijo, and F. S. Guzmán, "Is the flip-flop behaviour of accretion shock cones on to black holes an effect of coordinates?" Monthly Notices of the Royal Astronomical Society, **426**, 732–738 (2012).
- ¹⁴ J. M. Blondin and E. Raymer, "Hoyle-Lyttleton Accretion in Three Dimensions," Astrophysical Journal, **752**, 30 (2012).
- ¹⁵ F. D. Lora-Clavijo and F. S. Guzmán, "Axisymmetric Bondi-Hoyle accretion on to a Schwarzschild black hole: shock cone vibrations," Monthly Notices of the Royal Astronomical Society, **429**, 3144–3154 (2013).
- ¹⁶ M. Livio, "On accretion by compact objects from a stellar wind," in *Frontier Objects in Astrophysics and Particle Physics.*, edited by F. Giovannelli and G. Mannocchi (1991), pp. 67–80.
- ¹⁷ R. Edgar, "A review of Bondi-Hoyle-Lyttleton accretion," New Astronomy Review, **48**, 843–859 (2004).
- ¹⁸ L. I. Petrich, S. L. Shapiro, and S. A. Teukolsky, "Accretion onto a moving black hole - an exact solution," Physical Review Letters, **60**, 1781–1784 (1988).
- ¹⁹ Greek indices run over spacetime components, e.g. $x^{\mu} =$

 (ct, r, θ, ϕ) . We adopt Einstein's summation convention over repeated indices.

- ²⁰ Note that in the PST paper¹⁸ the authors use the symbol ρ to denote the relativistic internal energy density and work with the baryon number density n. For an average baryonic rest mass m, n is related to the mass density by $\rho = mn$.
- ²¹ The relativistic energy density is defined as $e = \rho(u + c^2)$, where u is the non-relativistic internal energy (per unit mass). For a polytropic equation of state $P = K \rho^2$ one has $u = K \rho$. Thus, the equations $P \propto \rho^2$ and P = eare incompatible unless the rest-mass energy is negligible compared to the internal energy, i.e. $u \gg c^2$. These two equations will also be compatible for the case of a massless scalar field, in which case the number density n plays the role of a comoving marker.
- ²² The relativistic expression for the sound speed is $a = c\sqrt{\partial P/\partial e|_s}$ as opposed to $a = \sqrt{\partial P/\partial \rho|_s}$ in non-relativistic physics.
- ²³ V. Karas and R. Mucha, "Accretion onto a rotating compact object in general relativity," American Journal of Physics, **61**, 825–828 (1993).