Nesting-induced Local Electronic Patterns around a Single As (Te, Se) Vacancy in Iron-based Superconductors

Degang Zhang,^{1,2} Zhihai Liu,¹ Jianming Ma,¹ Jiangshan Liu,¹ Zhengwei Xie,^{1,2} and C. S. Ting³

¹College of Physics and Electronic Engineering, Sichuan Normal University, Chengdu 610101, China

²Institute of Solid State Physics, Sichuan Normal University, Chengdu 610101, China

³Texas Center for Superconductivity and Department of Physics,

University of Houston, Houston, Texas 77204, USA

The local electronic states around a single As (Te, Se) vacancy are investigated in order to shed light on the role of ligands in a series of iron-based superconductors. Such a vacancy can produce a local hopping correction ranging from -0.22 eV to 0.12 eV and always induce two in-gap resonance peaks in the local density of states (LDOS) at the fixed symmetrical bias voltages, which are rather robust and irrelevant to the phase of superconducting order parameter. The LDOS images near the defect predominantly possess 0° and 45° stripes. These energy-dependent charge modulations created by quasiparticle interference are originated in the nesting effect between the inner (outer) hole Fermi surface around Γ point and the inner (outer) electron Fermi surface around M point.

PACS numbers: 71.10.Fd, 71.18.+y, 71.20.-b, 74.20.-z

The mechanism of high temperature superconductivity has been one of the great challenges in the condensed matter physics community since the discovery of the cuprates in 1986 [1]. A series of high T_c cuprate superconductors commonly possesses layered crystal structures consisting of the conducting CuO_2 planes separated by the other elements and oxygen layers. The ligand O ions in the CuO_2 planes just locate on the Cu-Cu bonds and are believed to play an important role in forming superconductivity. The surface effects of the cuprates can be neglected due to the positions of the O ions. However, it is difficult to evaluate the impact of the O ions on the electronic states in the CuO₂ planes due to the lattice distortion or in-plane disorders. Fortunately, new family of high T_c superconductors, i.e. iron-based superconductors, was found in 2008 [2-7]. The iron-based superconductors also have a layer crystal structure and each unit cell contains two Fe ions (A and B) and two As (Te, Se) ions (A and B) (see Fig. 1). The high temperature superconductivity is originated in the electron pairing in the Fe-Fe plane by doping electrons or holes. The ligand As (Te, Se) ions A and B are located just below and above the center of each face of the Fe square lattice, respectively, rather than in the conducting plane. Such a crystal structure provides us an excellent platform for exploring the ligand effects on the electronic states, which can easily distinguish from the disorders in the conducting plane. Obviously, the impacts of As (Te, Se) ions A and B in the surface layer of the iron-based superconductors on the local density of states (LDOS) are inequivalent due to their different environments. It is known that the experimental results observed by both angle resolved photoemission spectroscopy (ARPES) and scanning tunneling microscopy (STM) contain unavoidably this kind of surface effect.

In order to figure out the origin of high temperature superconductivity in iron-based superconductors, we first

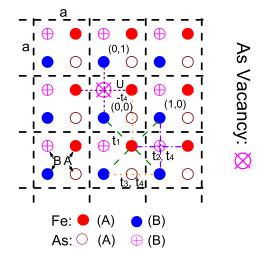


FIG. 1: (Color online) Schematic of a single As (Te, Se) vacancy in the Fe-As (Te, Se) layer with each unit cell containing two Fe (A and B) and two As (Te, Se) (A and B) ions. The As (Te, Se) ions A and B are located just below and above the center of each face of the Fe square lattice, respectively. Here, t_1 is the nearest neighboring hopping between the same orbitals d_{xz} or d_{yz} , t_2 and t_3 are the next nearest neighboring hoppings between the same orbitals mediated by the As (Te, Se) ions B and A, respectively, t_4 is the next nearest neighboring hopping between the different orbitals, and U is the local hopping correction to t_1 due to the ligand vacancy situated at the point $(0, \frac{1}{2})$ in the Fe sublattice B or the point $(-\frac{1}{2}, 0)$ in the Fe sublattice A.

understand the role of the ligand As (Te, Se) ions. Recently, Li and Yin investigated the As vacancies on the surface of optimally electron-doped $BaFe_{2-x}Co_xAs_2$ by performing STM observations and found a pair of LDOS peaks within superconducting energy gap [8,9]. In this work, motivated by the interesting STM experiments, we study the influence of a single As (Te, Se) vacancy on the LDOS in the Fe-Fe plane by employing a two-orbit four-

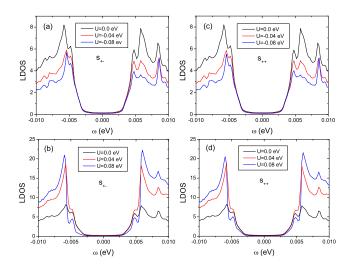


FIG. 2: (Color online) The LDOS on the nearest neighboring Fe sites of the As (Te, Se) vacancy as a function of the bias voltage ω under different U at optimal electron doping (15%) for s_{+-} pairing symmetry $\Delta_{uv\mathbf{k}} = \frac{1}{2}\Delta_0(\cos k_x + \cos k_y)$ in (a) and (b) and s_{++} pairing symmetry $\Delta_{uv\mathbf{k}} = \frac{1}{2}\Delta_0|\cos k_x + \cos k_y|$ in (c) and (d), respectively. Here, $\Delta_0 = 5.8$ meV is the superconducting energy gap measured by STM experiments.

band tight binding model [10], which takes the asymmetric effect of the ligand As (Te, Se) ions in the surface Fe-As (Te, Se) layer into account. Such an empirical model can fit excellently the energy band structure of iron-based superconductors and its evolution with electron or hole doping measured by ARPES experiments [11-20]. This model also explained successful a series of STM experiments in iron-based superconductors, e.g. in-gap impurity bound states [10,21], the negative energy resonance peak in the vortex core [22,23], the 90° domain walls and anti-phase domain walls[24-27], the zero-energy bound state induced by the interstitial excess Fe ions[28-30], etc., and especially repeated the phase diagram observed by nuclear magnetic resonance and neutron scattering experiments [31-33].

The Hamiltonian describing a single As (Te, Se) vacancy located at point $(0, \frac{1}{2})$ in Fe sublattice B or $\left(-\frac{1}{2},0\right)$ in Fe sublattice A (see Fig. 1) can be written as $H = H_0 + H_{BCS} + H_V$, where H_0 is the two-orbit four-band tight binding model proposed in Ref. $[10], H_{BCS}$ is the mean field BCS pairing Hamiltonian in the Fe-Fe plane, H_V = $U\sum_{\alpha,\sigma} [c^{+}_{A,\alpha,(0,0),\sigma}c_{A,\alpha,(-1,0),\sigma} + c^{+}_{B,\alpha,(0,1),\sigma}c_{B,\alpha,(0,0),\sigma} +$ h.c.] + $W \sum_{\alpha,\sigma} [c^+_{A,\alpha,(0,0),\sigma} c_{A,1-\alpha,(-1,0),\sigma} + c^+_{B,\alpha,(0,1),\sigma} \times$ $c_{B,1-\alpha,(0,0),\sigma}$ + h.c.], $\alpha = 0$ and 1 represent the degenerate orbitals d_{xz} and d_{yz} , respectively, $c^+_{A(B),\alpha,(i,j),\sigma}$ $(c_{A(B),\alpha,(i,j),\sigma})$ creates (destroys) an α electron with spin $\sigma (=\uparrow \text{ or }\downarrow)$ in the unit cell (i, j) of the Fe sublattice A (B), and U(W) is the loca hopping correction between the same (different) orbitals due to the As (Te, Se) vacancy. Because a vacancy cannot mix d_{xz} orbital and d_{yz}

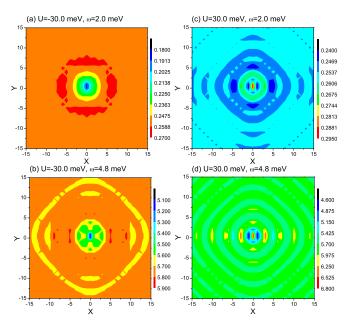


FIG. 3: (Color online) The LDOS images near the As (Te, Se) vacancy in the Fe sublattice *B* under different *U* and ω at optimal electron doping (15%) for s_{+-} pairing symmetry $\Delta_{uv\mathbf{k}} = \frac{1}{2}\Delta_0(\cos k_x + \cos k_y)$ with $\Delta_0 = 5.8$ meV.

orbital, we always have $W = -t_4$.

After introducing first the Fourier transformations $c_{A(B),\alpha,(i,j),\sigma} = \frac{1}{\sqrt{N}} \sum_{\mathbf{k}} c_{A(B),\alpha,\mathbf{k},\sigma} e^{i(k_x x_i + k_y y_j)}$ with N the number of unit cells and the canonical transformation tions for $c_{A,\alpha,\mathbf{k},\sigma}$ and $c_{B,\alpha,\mathbf{k},\sigma}$, and then taking the Bogoliubov transformations for new fermion operators, we can solve exactly the Hamiltonian H for a single ligand vacancy in iron-based superconductors by using the Tmatrix approach [10,29,34]. The analytic formulas for the Green's functions in momentum space have been derived. The LDOS on the Fe sites at different bias voltages and the Fourier component of LDOS (FCLDOS) can be obtained through the Green's functions. Here we have calculated a square Fe lattice with $N = 500 \times 500$ unit cells, which is enough to ensure the accuracy of theoretical results. We have also employed the energy band parameters: $t_1 = -0.5 \text{ eV}, t_2 = -0.2 \text{ eV}, t_3 = 1.0 \text{ eV},$ and $t_4 = -0.02$ eV, which are same with the previous works [10,23,26,27,29,30,33]. We note that the electrondoped $BaFe_{2-x}Co_xAs_2$ has a superconducting energy gap $\Delta_0 = 5.8 \text{ meV}$ observed by the STM experiments [8,9,35]. After a lots of numerical calculations, we found that when U > 0.12 eV or U < -0.22 eV, the LDOS is negative at some bias voltages, which is unphysical. In other words, An As (Te, Se) vacancy can produce a local hopping modification in the interval [-0.22, 0.12] eV. This manifests that the ligand ions play an important role in forming high temperature superconductivity in iron-based superconductors.

We plot the LDOS on the point (0,0) or (0,1) in the

Fe sublattice B as a function of the bias voltage ω under different U and the optimal electron doping (15%) for the s_{+-} pairing symmetry $\Delta_{uv\mathbf{k}} = \frac{1}{2}\Delta_0(\cos k_x + \cos k_y)$ in Figs. 2(a) and 2(b) and the s_{++} pairing symmetry $\Delta_{uv\mathbf{k}} = \frac{1}{2}\Delta_0 |\cos k_x + \cos k_y|$ in Fig. 2(c) and 2(d), respectively. Here, u = 0(1) represents the Fermi surfaces around M (Γ) point while v = 0(1) denotes the outer (inner) Fermi surfaces around M or (Γ) point [10]. Obviously, the curves of the LDOS for the s_{+-} pairing symmetry coincide completely with those for the s_{++} pairing symmetry when all the other parameters are fixed. Two resonance peaks exhibit in the LDOS at $\omega = \pm 4.8$ meV and their locations don't move with increasing U. These results agree well the recent STM observations [8,9]. However, even if U = 0, two resonance peaks still stand there. This means that the hybridization among Fe d and As (Te, Se) p orbitals cannot be neglected. When U < 0, with decreasing U, the superconducting coherence peaks and the resonance peaks are suppressed, and their heights at positive bias voltages become lower than those at negative bias voltages. It is quite obvious that the resonance peak is higher than the coherence peak at the positive energy side for enough small U [see Fig. 2(a)]. If U > 0, with increasing U, the superconducting coherence peaks grow up, but the resonance peaks first become higher, then become lower. However, the coherence peaks and the resonance peaks are symmetric with respect to the bias voltage in Fig. 2(b). We note that the in-gap resonance peaks is irrelative to the phase of the superconducting order parameter, similar to those induced by interstitial excess Fe impurities in iron-based superconductor Fe(Te, Se) [28-30]. Therefore, very different from nonmagnetic impurities on the Fe sites [10], such a ligand vacancy cannot be used to distinguish the s_{+-} and s_{++} pairing symmetries.

Fig. 3 shows the LDOS images at different U and ω under optimal electron doping for the s_{+-} pairing symmetry in the Fe sublattice B with 31×31 sites due to quasiparticle interference. The As (Te, Se) vacancy is located at the point $(0, \frac{1}{2})$. Because up As (Te, Se) and down As (Te, Se) are inequivalent in the surface layer, all the LDOS images have a C_2 symmetry. Obviously, the LDOS on the points (0,0) and (0,1) has a maximum (minimum) value for U > 0 < 0). Hence we can judge that the As (Te, Se) vacancy is attractive or repulsive according to the extreme value of the LDOS on the nearest neighboring Fe sites around it. When U = -30.0 meV, the LDOS has 0° modulation at $\omega = 2.0$ meV in Fig. 3(a). With increasing ω , both 0° and 45° stripes show up in Fig. 3(b). If U = 30.0 meV, the real space LDOS also possesses energy-dependent modulations along both 0° and 45° directions at $\omega = 2.0$ meV and 4.8 meV [see Figs. 3(c) and 3(d)].

To understand the origin of the LDOS modulations produced by quasiparticle interference and the modulation periods, we have obtained the FCLDOS at different

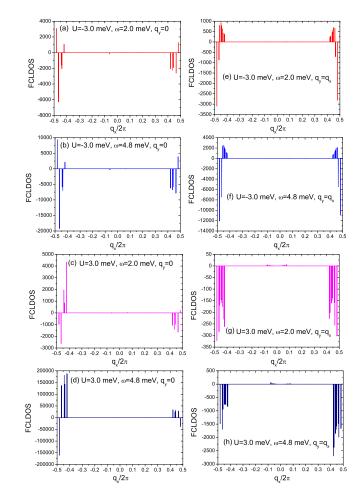


FIG. 4: (Color online) The FCLDOS along $(\pi, 0)$ direction in (a)-(d) and (π, π) direction in (e)-(h) under different Uand ω at optimal electron doping (15%) for the s_{+-} pairing symmetry $\Delta_{uv\mathbf{k}} = \frac{1}{2}\Delta_0(\cos k_x + \cos k_y)$ with $\Delta_0 = 5.8$ meV.

U and ω . Figs. 4(a)-4(d) and Figs. 4(e)-4(h) exhibit the modulation wave vectors and their intensities along 0° and 45° directions, respectively, corresponding to the real space LDOS images in Fig. 3. It is very interesting that all the modulation wave vectors are independent of U and ω . Therefore, the energy-dependent charge modulations are due to the variations of the FCLDOS intensities at the modulation wave vectors with energy. Comparing carefully Figs. 4(e)-4(h) with Figs. 4(a)-4(d), we can see clearly that the modulation wave vectors along 0^{o} direction are nothing but the x components of those along 45° direction. The magnitudes of the modulation wave vectors along 45° direction mainly distribute in the range of $0.84\sqrt{2\pi} \sim 0.97\sqrt{2\pi}$. Because the single vacancy is not located at the center of the Fe sublattice B, the modulation wave vectors have fine structures with double lines, which are never reported. Obviously, this quasiparticle interference phenomenon is different from that in the cuprate superconductors, where the charge modulation wave vectors shift with the bias voltage, and

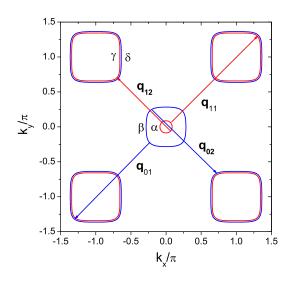


FIG. 5: (Color online) The Fermi surfaces of iron-based superconductors at optimal electron doping (15%) and the allowed nesting vectors.

their change trends along 0° (antinodal) and 45° (nodal) directions are just opposite with increasing energy [36-38].

Now we determine the modulation wave vectors in the LDOS images. Fig. 5 depicts two hole Fermi surfaces (i.e. α band with u = v = 1 and β band with u = 1 and v = 0) around Γ point and two electron Fermi surfaces (i.e. γ band with u = 0 and v = 1 and δ band with u = v = 0) around M point of iron-based superconductors at optimal electron doping [10]. According to the analytic expression of the Green's function or the LDOS, we found that the interband transition is only allowed for those bands with the same index v. In Fig. 5, $\mathbf{q}_{0\tau}$ $(\mathbf{q}_{1\tau})$ ($\tau = 1$ and 2) represent the allowed nesting vectors connecting to two outer (inner) Fermi surfaces around Γ and M points, and $|\mathbf{q}_{11}| > |\mathbf{q}_{01}| > |\mathbf{q}_{02}| > |\mathbf{q}_{12}|$. We analyze in detail the numerical values of the modulation wave vectors in Fig. 4 and the nesting vectors in Fig. 5, and conclude firmly that the nesting vectors $\mathbf{q}_{v\tau}$ and their vector differences $\mathbf{q}_{v1} - \mathbf{q}_{v2}$ are nothing but the the modulation wave vectors in the LDOS images.

In summary, we have explored the impact of a single As (Te, Se) vacancy on the electronic states in iron-based superconductors. The ligand vacancy can induce two robust resonance peaks in the superconducting energy gap at the fixed symmetric positions about zero energy, which are consistent with the STM experiments. The resonance peaks are independent of the phase of the superconducting order parameter in the bulk, similar to zero energy bound state produced by the interstitial Fe ions. Because a magnetic field that is not too strong changes predominately the phase of the superconducting order parameter, we predict that these two bound states keep unchanged with increasing the magnetic field strength, which could be detected by STM experiments. The energy-dependent LDOS images possess 0° and 45° stripes with multiple periods. The modulation wave vectors come from the nesting vectors of the Fermi surfaces, which are independent of the local hoping correction and the bias voltage. The quasiparticle interference patterns induced by As (Te, Se) vacancies are undoubtedly originated in the nesting effect in iron-based superconductors.

The authors would like to thank Jiaxin Yin and Ang Li for useful discussions. This work was supported by the Sichuan Normal University, the "Thousand Talents Program" of Sichuan Province, China, the Texas Center for Superconductivity at the University of Houston, and by the Robert A. Welch Foundation under grant No. E-1146.

- J. G. Bednorz and K. A. Muller, Zeitschrift Fur Physik B 64,189 (1986).
- [2] Y. Kamihara *et al.*, J. Am. Chem. Soc. **130**, 3296 (2008).
- [3] Z. A. Ren *et al.*, Chin. Phys. Lett. **25**, 2215 (2008).
- [4] X. H. Chen *et al.*, Nature (London) **453**, 761 (2008).
- [5] C. de la Cruz *et al.*, Nature (London) **453**, 899 (2008).
- [6] G. F. Chen et al., Phys. Rev. Lett. 100, 247002 (2008).
- [7] H.-H Wen et al., Europhys. Lett. 82, 17009 (2008).
- [8] Ang Li et al., arXiv:1602.04937.
- [9] J.-X. Yin *et al.*, in preparation.
- [10] Degang Zhang, Phys. Rev. Lett. 103, 186402 (2009); *ibid.* 104, 089702 (2010).
- [11] H. Ding et al., Europhys. Lett. 83, 47001 (2008).
- [12] D. H. Lu et al., Nature (London) 455, 81 (2008).
- [13] C. Liu et al., Phys. Rev. Lett. 101, 177005 (2008).
- [14] T. Kondo et al., Phys. Rev. Lett. 101, 147003 (2008).
- [15] D. V. Evtushinsky et al., Phys. Rev. B 79, 054517 (2009).
- [16] K. Nakayama et al., Europhys. Lett. 85, 67002 (2009).
- [17] V. Zabolotnyy et al., Nature (London) 457, 569 (2009).
- [18] K. Terashima et al., PNAS 106, 7330 (2009).
- [19] Y. Sekiba et al., New J. Phys. 11, 025020 (2009).
- [20] H. Miao et al., Phys. Rev. B 85, 094506 (2012).
- [21] S. Grothe et al., Phys. Rev. B 86, 174503 (2012).
- [22] L. Shan et al., Nature Phys. 7, 325 (2011).
- [23] Yi Gao et al., Phys. Rev. Lett. 106, 027004 (2011).
- [24] T.-M Chuang *et al.*, Science **327**, 181 (2010).
- [25] Guorong Li et al., Phys. Rev. B 86, 060512(R) (2012).
- [26] Huaixiang Huang et al., Phys. Rev. B 83, 134517 (2011).
- [27] Bo Li et al., New J. Phys. 15, 103018 (2013).
- [28] J.-X. Yin et al., Nature Physics 11, 543 (2015).
- [29] Degang Zhang, Physica C **519**, 43 (2015).
- [30] Huaixiang Huang et al., Phys. Rev. B 93, 064519 (2016).
- [31] Y. Laplace *et al.*, Phys. Rev. B **80**, 140501 (2009).
- [32] M.-H. Julien et al., Europhys. Lett. 87, 37001 (2009).
- [33] Tao Zhou, Degang Zhang, and C. S. Ting, Phys. Rev. B 81, 052506 (2010).
- [34] A. V. Balatsky, I. Vekhter, and J.-X. Zhu, Rev. Mod. Phys. 78, 373 (2006).
- [35] Y. Yin et al., Phys. Rev. Lett. 102, 097002 (2009).
- [36] J. E. Hoffman *et al.*, Science **295**, 466 (2002).
- [37] Qiang-Hua Wang and Dung-Hai Lee, Phys. Rev. B 67, 020511 (2003).
- [38] Degang Zhang and C. S. Ting, Phys. Rev. B 67, 100506

(2003); *ibid.* **69**, 012501 (2004).