Controlling the time discretization bias for the supremum of Brownian Motion

Krzysztof Bisewski^{*1}, Daan Crommelin^{1,2} and Michel Mandjes²

¹Centrum Wiskunde & Informatica, Amsterdam ²Kortweg de Vries Institute for Mathematics, University of Amsterdam

March 17, 2017

Abstract

We consider the bias arising from time discretization when estimating the threshold crossing probability $w(b) := \mathbb{P}(\sup_{t \in [0,1]} B_t > b)$, with $(B_t)_{t \in [0,1]}$ a standard Brownian Motion. We prove that if the discretization is equidistant, then to reach a given target value of the bias, the number of grid points has to grow quadratically in b, as b grows. When considering non-equidistant discretizations (i.e., with b-dependent grid-points), we can substantially improve in this: we show that for such adaptive grids the required number of grid points is independent of b, and in addition we point out how they can be used to construct a strongly efficient algorithm for the estimation of w(b).

1 Introduction

Extreme values of random processes play a prominent role in a broad range of practical problems. It is often of interest to find the tail of the distribution of the supremum of a real, continuous Gaussian process $(X_t)_{t \in [0,1]}$ over a finite time interval. That is, the interest is in the level crossing probability $w(b) := \mathbb{P}(\sup_{t \in [0,1]} X_t > b)$ (without loss of generality we choose the interval [0,1] for convenience of notation). There are only few Gaussian processes for which such tail probabilities are known explicitly [Adler, 1990]. When the answer is known, it is usually expressed in terms of various special functions (see for example representations of threshold-crossing probability for the Ornstein-Uhlenbeck process [Alili et al., 2005]) making it non-trivial to compute. When an explicit expression for w(b) is unavailable it is estimated numerically using high-dimensional integration and simulation-based methods, see e.g. [Genz and Bretz, 2009] for further reading.

For most of the available numerical methods, the underlying Gaussian process needs to be discretized in time. One chooses a certain *finite grid* $T \subset [0,1]$ and then approximates w(b) with $w_T(b) := \mathbb{P}(\sup_{t \in T} X_t > b)$. We note that this always leads to an underestimation, i.e., $w_T(b) \leq w(b)$. We quantify this underestimation by $\beta_T(b) := (w(b) - w_T(b))/w(b)$, the (relative¹) discretization bias. Typically T is chosen to be an equidistant grid $T = \{\frac{1}{n}, \frac{2}{n}, \ldots, 1\}$ and in that case, $\beta_T(b)$ can be reduced only by changing the grid size n. The finer the grid, the smaller the bias, but also, the larger the computational effort to estimate $w_T(b)$. The main drawback of using equidistant grids is that typically, to reach a given target value of the discretization bias, the grid

^{*}Email: bisewski@cwi.nl

¹As b approaches infinity, both $w_T(b)$ and w(b) become extremely small, and therefore the *absolute* bias is not a meaningful measure of distance.

size n has to grow with the threshold b. In that case, for large b, the appropriate grid size can become so large that the computation is not feasible. Two central questions arise from these observations: How fast does n have to grow in b? Furthermore, can we identify a more efficient family of grids?

In this paper we address these issues for standard Brownian Motion. Although in this case w(b) can be computed explicitly, there are no available expressions for $\beta_T(b)$. We conduct a thorough study of the influence of the choice of the grid on the corresponding relative bias. Furthermore, we argue that exploring the casus of standard Brownian Motion is a first step towards finding efficient grids for a more general class of Gaussian processes.

The contributions of this paper are the following. In the first place, we show that to uniformly $control^2$ the relative bias, the size n of the equidistant grid must grow at least quadratically in b; see Theorem 1 in Section 3. In the second place, we develop an *adaptive* family of grids, meaning that gridpoints change their location with b but the number of points does not increase. The discretization bias induced by this particular family of grids is uniformly controlled without having to increase the number of gridpoints; see Theorem 2 in Section 4. According to the best of the authors' knowledge, this is the first result which shows that a careful choice of the grid can drastically increase the accuracy of the discrete estimator of w(b). Using adaptive grids makes it feasible to estimate w(b) with moderate grid sizes even for very high thresholds b, which would be impossible to estimate using equidistant grids. In particular, in Section 5 we present a strongly efficient algorithm for the estimation of w(b) that relies on adaptive grids.

An efficient grid (both small in size and inducing a small discretization bias) is particularly relevant for situations with large b. In this respect, the work presented here connects to the rare event simulation literature. As b approaches infinity, w(b) decays exponentially to 0 and standard simulation-based methods like Crude Monte Carlo to estimate w(b) become extremely time consuming. We emphasize that rare event simulation methods commonly aim to control the sampling error, not the bias due to the discretization. [Adler et al., 2012] develop an algorithm that is strongly efficient (with bounded relative sampling error) for estimation of $w_T(b)$ (rather than w(b)). We will show that combining their algorithm with the use of adaptive grids provides a strongly efficient algorithm for estimation of w(b).

There are several approaches to tackle the discretization bias available in the literature. Arguably, the most widely applicable method is *Multilevel Monte Carlo* (MLMC) [Giles, 2008]. It can be applied together with any numerical method that relies on discretization. The idea is to use several different *levels of discretization* and spend less computational effort (draw less samples) at the finest levels of discretization. MLMC effectively reduces the computational effort, and the time saved can be used to produce even finer levels of discretization. It could be interesting to explore the combination of MLMC method together with the idea of adaptive grids but further exploiting this procedure lies beyond the scope of this article.

One of the methods that aims to directly decrease the bias is continuity correction. Since the discrete-time approximation $w_T(b)$ is always smaller than w(b), one could slightly lower the threshold b to compensate for the underestimation. However, it remains a non-trivial problem how much b should be decreased (see for example [Broadie et al., 1997] and references therein). Also, there is no direct way of making sure whether lowering b decreased the absolute relative bias, as lowering b by too much leads to overcompensation and thus to an estimate that is larger than w(b) instead of smaller. By contrast, it is straightforward to compare the bias induced by two different grids — the larger the discrete estimator $w_T(b)$, the smaller the relative bias.

²Uniform control means that for a fixed $\varepsilon > 0$, we have that $\beta_T(b) < \varepsilon$ for all b > 0; the grid T can change in b.

There are also several simulation-based algorithms that do not rely on pre-discretization. [Li and Liu, 2015] propose a strongly efficient algorithm for estimation of w(b) for a large class of Gaussian processes (most prominently, processes with constant variance function). However, when the underlying process has a unique point of maximal variance (such as Brownian Motion), the algorithm requires simulation of a random time $\tau \in [0,1]$ from a density $f(t) \propto \mathbb{P}(X_t > b)$, which becomes a rare event simulation problem when b is large. While for an arbitrary process, the random discretization proposed in the algorithm requires a computational effort cubic in the number of gridpoints (in order to simulate a discrete Gaussian path), pre-discretization requires only quadratic effort, see the discussion in Section 5.

This paper is organized as follows. Section 2 provides definitions, preliminaries, and develops a general intuition. In Section 3 we introduce useful upper and lower bounds for the discretization bias (see Lemma 1) and show that the number of points on the equidistant grid has to grow quadratically in the threshold b in order to uniformly control the discretization bias. In Section 4, as an alternative to equidistant grids, we study adaptive grids, which control the relative bias with a constant grid size, independently of b. The proofs of all lemmas and a proposition are postponed to Section 7. In Section 5 we present an algorithm by [Adler et al., 2012], that we use throughout the paper for producing the numerical results; combining this algorithm with the use of adaptive grids yields a strongly efficient algorithm for estimation of w(b), see Corollary 1. Lastly, in Section 6 we present concluding remarks and discuss some ideas for future research of *optimal grids*. In the appendices we collect various technical results used throughout the paper.

2 Preliminary results

Let $(B_t)_{t \in [0,1]}$ be a standard Brownian Motion on the time interval [0,1] with $B_0 = 0$. We consider the probability of crossing a positive threshold b, that is

$$w(b) := \mathbb{P}\bigg(\sup_{t \in [0,1]} B_t > b\bigg).$$
(1)

For a standard Brownian Motion, an explicit formula for the threshold-crossing probability (1) is known, namely $w(b) = 2 \mathbb{P}(B_1 > b)$, which follows directly using the *reflection principle* (see e.g. [Mörters and Peres, 2010]). Given a *finite grid* T we define a discrete-time approximation of w(b):

$$w_T(b) := \mathbb{P}\bigg(\sup_{t \in T} B_t > b\bigg),\tag{2}$$

where $T = \{t_1, \ldots, t_n\}$ is a finite subset of the interval [0, 1], ordered such that $t_1 < \ldots < t_n$. As we are mostly interested in choosing the grid T efficiently, we define the following performance measure.

Definition 1. Let T be a finite grid on [0, 1], then

$$\beta_T(b) := \frac{w(b) - w_T(b)}{w(b)} = \mathbb{P}\Big(\sup_{t \in T} B_t < b \ \Big| \sup_{t \in [0,1]} B_t > b\Big)$$

is called the relative bias induced by the grid T.

The second representation of relative bias in Definition 1 is especially intuitive. It means that the relative bias is the probability that B_t stays below b on the grid T, given that its supremum over [0, 1] is greater than b. Notice that any grid which includes the endpoint t = 1 will induce a relative bias

no greater than $\frac{1}{2}$. Indeed, if $1 \in T$, then $w_T(b) = \mathbb{P}(\sup_{t \in T} B_t > b) \geq \mathbb{P}(B_1 > b)$ and thus

$$\beta_T(b) = 1 - \frac{w_T(b)}{w(b)} \le 1 - \frac{\mathbb{P}(B_1 > b)}{2\mathbb{P}(B_1 > b)} = \frac{1}{2}.$$

Our objective is to accurately estimate w(b) using discrete approximations $w_T(b)$, in a computationally efficient manner. Brownian Motion has continuous paths and thus it is always possible for a given bto find a fine enough grid to bound the bias up to a desired accuracy. However, the computational cost of estimating $w_T(b)$ grows in the grid size and thus it might be infeasible to numerically compute $w_T(b)$ for large grids.

At this point, we emphasize that we are not as much interested in the behaviour of $\beta_T(b)$ for a fixed b or a fixed n but rather in asymptotic regimes in which b and/or n approach infinity. For every b we allow to use a different grid so it seems natural to treat the grid as a function of threshold. For every b we define a collection of grids of all possible sizes $\{T_1(b), T_2(b), \ldots\}$, where $T_n(b)$ has n elements, and we denote $\beta_n(b) := \beta_{T_n(b)}(b)$. For a given family of grids we are interested in behavior of $\beta_n(b)$ as n or b tend to infinity. The most straightforward choice for the family of grids is the following.

Definition 2. The family $\{T_n\}_{n\in\mathbb{N}}$, where $T_n := \{t_1^n, \ldots, t_n^n\}$ with $t_k^n := \frac{k}{n}$ is called the equidistant family of grids.

Notice that the location of gridpoints on the equidistant grid is independent of b. Since the distance between neighboring points is equal to $\frac{1}{n}$, and since Brownian paths are continuous, it follows that $\beta_n(b) \to 0$, as $n \to \infty$ for any fixed b. It has been established in [Asmussen et al., 1995] that for T_n , equidistant grid, the difference between the continuous-time and discrete-time supremum $\varepsilon_n =$ $\sup_{t \in [0,1]} B_t - \sup_{t \in T_n} B_t$ is of order $n^{-1/2}$. More precisely, the sequence $(\sqrt{n}\varepsilon_n)_{n \in \mathbb{N}}$ has a tight and non-degenerate weak limit.

Proposition 1. Let $(B_t)_{t \in [0,1]}$ denote standard Brownian Motion and $\{T_n\}_{n \in \mathbb{N}}$ be the equidistant family of grids from Definition 2 with $\beta_n(b) := \beta_{T_n}(b)$. For any threshold b > 0 there exist positive constants C_1, C_2 such that

$$C_1 n^{-1/2} \le \beta_n(b) \le C_2 n^{-1/2}.$$

The proof of the Proposition 1 is given in Section 7. The proof we give strongly resembles the proof of Theorem 1 below in Section 3, but we remark that it is also possible to derive it using the tools developed in [Broadie et al., 1997].

Proposition 1 states that $\beta_n(b)$ decays like $n^{-1/2}$, when n grows large for a fixed b but it does not describe the behavior of the relative bias when b varies. In Theorem 1 in the following section, we derive an upper bound for $\beta_n(b)$ for n and b simultaneously.

Figure 1 shows the evolution of the relative bias for four different thresholds b = 5, 6, 7, 8 against the size of the equidistant grid. Even though all four graphs show the $n^{-1/2}$ decay, the graphs rise up with growing threshold. In particular, for thresholds b = 5 and 8 respectively n = 700 and 1700 points are needed to arrive at around 10% relative bias. It indicates that, as b grows increasingly many grid-points are needed to arrive at the target relative bias. Using the adaptive grid that we develop in Section 4 one can arrive at 10% relative bias using approximately n = 100 grid-points, independently of the value of the threshold. This amounts to a substantial improvement of the computational efficiency.

In some cases, the equidistant family of grids is the best possible choice, in the sense that other grid families require at least equally fast asymptotic growth of n as b increases, in order to control the relative bias. [Adler et al., 2012] prove that for *centered*, *homogeneous and twice continuously differentiable (in a mean squared sense) Gaussian processes,* n has to grow linearly in b to uniformly control the relative bias. Moreover, if n grows sublinearly in b, then the relative bias of any family of

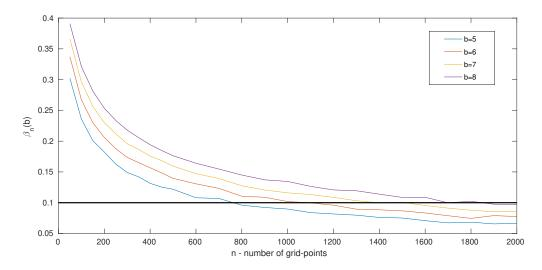


Figure 1: Plots of the relative bias $\beta_n(b)$ against the grid size *n* for the equidistant family of grids for four different thresholds. The numerical results are computed using an algorithm described in Section 5.

grids (not necessarily equidistant) tends to its maximal value, as b approaches infinity. It is noted, however, that Brownian Motion does not belong to the family of Gaussian processes for which the result of [Adler et al., 2012] applies.

In the following two sections we analyze the asymptotic behavior of the relative bias $\beta_n(b)$ for two families of grids. We prove that the equidistant grid requires quadratic growth of n in b (see Theorem 1 in Section 3). As an alternative, we develop an adaptive family of grids, for which we prove that the relative bias can be made arbitrarily small, uniformly in b for fixed n (see Theorem 2 in Section 4). We obtain a uniform rate of convergence in n and also provide a closed-form expression for the adaptive family of grids (see Definition (9) in Section 4).

3 Equidistant family of grids for Brownian Motion

This section is devoted to analyzing the asymptotic behavior of the relative bias for the equidistant family of grids. The methodology developed in this section will be used later to prove Theorem 2; in particular, the crucial part of the proof concerns bounds for the relative bias induced by an arbitrary finite grid, developed in Lemma 1.

The following theorem describes the asymptotic behaviour of the relative bias, under the equidistant family of grids.

Theorem 1. Let $(B_t)_{t \in [0,1]}$ denote standard Brownian Motion and $\{T_n\}_{n \in \mathbb{N}}$ be the equidistant family of grids from Definition 2 with $\beta_n(b) := \beta_{T_n}(b)$.

(a) Let b_0 be any positive, real number. There exist positive constants C_0, C_1 , independent of b and n such that

$$\beta_n(b) \le C_0 \cdot bn^{-1/2},$$

for all $b \ge b_0$, and

$$\beta_n(b) \le C_1 \cdot n^{-1/2}$$

for all $b \in (0, b_0]$.

(b) Let $m: (0,\infty) \to (0,\infty)$ be such that $\lim_{b\to\infty} m(b)/b^2 = 0$. Then, as $b\to\infty$,

$$\inf_{n \le m(b)} \beta_n(b) \longrightarrow \frac{1}{2}$$

Part (a) of Theorem 1 states that if we restrict ourselves to the equidistant family of grids, to uniformly control³ the relative bias, it is enough to increase the grid-size n proportionally to b^2 , as $b \to \infty$. Furthermore, part (b) states that if n grows slower than quadratically in b, then the relative bias tends is guaranteed to converge to $\frac{1}{2}$ as $b \to \infty$, hence to the largest possible relative bias (see the discussion below the Definition 1 in Section 2). Parts (a) and (b) combined imply that in order to uniformly control the relative bias with equidistant grids, the number of points has to grow at least quadratically in b, as b grows.

The crucial part of the proof of Theorem 1 is the method of bounding the relative bias. Since no explicit expressions for $w_T(b)$ or $\beta_T(b)$ are known (even if T is an equidistant grid) we develop a general upper bound in the following lemma, in which we use $a_j(b) := \mathbb{P}(B_{t_j-t_{j-1}} < 0, \ldots, B_{t_n-t_{j-1}} < 0)$, $a_{n+1}(b) := \frac{1}{2}$, $w_j(b) := \mathbb{P}(\tau_b \in (t_{j-1}, t_j] \mid \tau_b \in (0, 1])$, and $\tau_b := \inf\{t \ge 0 : B_t > b\}$.

Lemma 1. Let $T = \{t_1, \ldots, t_n\} \subset [0, 1]$, where $0 < t_1 < \ldots < t_n \leq 1$, and let $t_0 = 0$. The following lower and upper bounds for $\beta_T(b)$ apply:

$$\underline{\beta}_T(b) \le \beta_T(b) \le \overline{\beta}_T(b)$$

with

$$\underline{\beta}_T(b) := \frac{1}{2} \sum_{j=1}^n a_{j+1}(b) \, w_j(b), \qquad \bar{\beta}_T(b) := \sum_{j=1}^n a_j(b) \, w_j(b).$$

A short proof of Lemma 1 is included in Section 7. The bounds consist of elements of two types: $a_j(b)$, the probability that B_t stays negative at times $t_j - t_{j-1}, \ldots, t_n - t_{j-1}$, and $w_j(b)$, the probability that B_t hits b for the first time in the interval $[t_{j-1}, t_j]$ given that its supremum over [0, 1] is greater than b.

For a general grid T, the a_j are difficult to control. However, when T is equidistant, the a_j are independent of b and there exists a tight asymptotic bound for them (see Lemma 2 below). We were inspired to look into such quantities while reading Section 5 of [Mörters and Peres, 2010]. The elements of the second type, i.e. the w_j , are controlled using a mean value theorem, see Appendix B.V.

Lemma 2. There exist constants $C_1^*, C_2^* > 0$ such that:

$$C_1^* n^{-1/2} \le \mathbb{P}\Big(B_1 > 0, \dots, B_n > 0\Big) \le C_2^* n^{-1/2}$$

for all $n \in \mathbb{N}$.

³Uniform control means that for a fixed $\varepsilon > 0$, we have that $\beta_n(b) < \varepsilon$ for all b > 0; n can change in b.

In fact, the assertion in Lemma 2 is true for any symmetric random walk. For a general proof see [Feller, 2008]. Before proving Theorem 1 we introduce one more lemma.

Lemma 3. Let $T = \{t_1, \ldots, t_n\}$ be such that $t_k = \frac{k}{n}$ and let $t_0 = 0$. Then the upper bound $\bar{\beta}_T(b)$ developed in Lemma 1 is an increasing function of b.

An important implication of Lemma 3 is that for any $b_0 > 0$ we have that $\beta_T(b) \leq \overline{\beta}_T(b) \leq \overline{\beta}_T(b_0)$ uniformly for all $b \leq b_0$, which completely covers the statement on the situation that $b \leq b_0$ in part (a) of Theorem 1. The proof of Lemma 3 is given in Section 7.

Proof of Theorem 1(a). Thanks to Lemma 3 it suffices to prove the first part of Theorem 1(a), i.e. we assume that $b \ge b_0$. Without loss of generality we put $b_0 = 1$. Exploiting the upper bound developed in Lemma 1 we decompose the sum $\sum_{j=1}^{n} a_j(b)w_j(b)$ into three parts, which we treat separately:

$$\beta_n(b) \le a_1(b)w_1(b) + \sum_{j=2}^{n-1} a_j(b)w_j(b) + a_n(b)w_n(b), \tag{3}$$

Using the definition of the equidistant grid and the scaling property of Brownian motion we can see that $a_j(b) = \mathbb{P}(B_{t_j-t_{j-1}} < 0, \ldots, B_{t_n-t_{j-1}} < 0) = \mathbb{P}(B_1 < 0, \ldots, B_{n-j+1} < 0)$ and the bound in Lemma 2 yields $a_j(b) \leq C_2^*(n-j+1)^{-1/2}$ for all $j \in \{1, \ldots, n\}$. Since all $w_j(b) \leq 1$, we thus have a straightforward bound for the first term in (3):

$$a_1(b)w_1(b) \le C_2^* n^{-1/2}$$

The second term we bound in the following fashion, relying on the closed-form expression that we have for $w_i(b)$ (stated in Result B.V),

$$\sum_{j=2}^{n-1} a_j(b) w_j(b) \le \sum_{j=2}^{n-1} C_2^* (n-j+1)^{-1/2} \cdot \frac{b(b+\sqrt{b^2+4})}{4} \frac{\sqrt{n}}{(j-1)^{3/2}} e^{-\frac{b^2}{2} \cdot \left(\frac{n}{j}-1\right)} \\ \le C_1 \cdot bn^{-1/2} \cdot \sum_{j=2}^{n-1} \frac{1}{n} \cdot \left(\frac{b}{\sqrt{1-\frac{j}{n}}} \cdot \left(\frac{j}{n}\right)^{-3/2} e^{-\frac{b^2}{2} \cdot \left(\frac{n}{j}-1\right)}\right)$$
(4)

$$\leq C_1 \cdot bn^{-1/2} \cdot \int_0^1 \frac{b}{\sqrt{1-x}} \cdot x^{-3/2} \cdot e^{-\frac{b^2}{2}(1/x-1)} dx$$

$$\leq C_1 \cdot bn^{-1/2},$$
(5)

where C_2^* comes from Lemma 2 and C_1 is a positive constant, independent of b and n. To arrive at (4) we use that $2(j-1) \ge j$ for all relevant j. In the transition from (4) to (5) we use the definition of the Riemann sum for the function

$$f(b,x) := \frac{b}{\sqrt{1-x}} x^{-3/2} e^{-\frac{b^2}{2}(1/x-1)};$$

note that, since f(b, x) is an increasing function of x when $b \ge 1$ (see Result B.VI in the Appendix), the Riemann sum in (4) underestimates the integral, i.e., $\sum_{j=2}^{n} \frac{1}{n} f(b, \frac{j-1}{n}) \le \int_{0}^{1} f(b, x) dx = \sqrt{2\pi}$. Lastly, since $a_n(b) = \mathbb{P}(B_{t_n} < 0) = \frac{1}{2}$ we have

$$a_n(b)w_n(b) \le \frac{1}{2} \cdot \frac{b(b+\sqrt{b^2+4})}{4} \frac{\sqrt{n}}{(n-1)^{3/2}} \le C_2 \frac{b^2}{n},$$

where C_2 is a positive constant independent of n and b. Since $w_n(b) \leq 1$ this results in

$$a_n(b)w_n(b) \le \min\left\{C_2 \frac{b^2}{n}, \frac{1}{2}\right\} \le \sqrt{\min\left\{C_2 \frac{b^2}{n}, \frac{1}{2}\right\}} \le \sqrt{C_2} bn^{-1/2}.$$

Combining the above bounds,

$$\beta_n(b) \le a_1(b)w_1(b) + \sum_{j=2}^{n-1} a_j(b)w_j(b) + a_n(b)w_n(b) \le C_2^* n^{-1/2} + C_1 b n^{-1/2} + \sqrt{C_2} b n^{-1/2} \\ \le C_0 b n^{-1/2},$$

where C_0 is a positive constant independent of b and n. This concludes the proof.

Proof of Theorem 1(b). Without loss of generality we can assume $m(b) \to \infty$ as $b \to \infty$. Similar to the proof of Lemma 1 in Section 7 we obtain:

$$w(b) \beta_T(b) = \mathbb{P}\Big(\sup_{t \in T} B_t < b, \sup_{t \in [0,1]} B_t > b\Big) = \mathbb{P}\Big(\sup_{t \in T} B_t < b, \tau_b \in [0,1]\Big)$$
$$= \sum_{j=1}^n \mathbb{P}\Big(\sup_{t \in \{t_j, \dots, t_n\}} B_t < b, \tau_b \in (t_{j-1}, t_j]\Big) \ge \mathbb{P}\Big(B_{t_n} < b, \tau_b \in (t_{n-1}, t_n]\Big)$$
$$= \int_{t_{n-1}}^{t_n} \mathbb{P}(B_{t_n} < b|B_s = b)\mathbb{P}(\tau_b \in ds) = \frac{1}{2}\mathbb{P}(\tau_b \in (t_{n-1}, t_n))$$

Dividing both sides of the inequality by w(b) yields an elementary lower bound on $\beta_T(b)$:

$$\beta_T(b) \ge \frac{1}{2} \mathbb{P}\big(\tau_b \in (t_{n-1}, t_n] \mid \tau_b \in (0, 1]\big) = \frac{1}{2} \cdot \frac{\Phi(-b/\sqrt{t_n}) - \Phi(-b/\sqrt{t_{n-1}})}{\Phi(-b)}.$$
(6)

In our case $t_n = 1$ and $t_{n-1} = \frac{n-1}{n} \le \frac{m-1}{m}$, so that

$$\inf_{n \le m(b)} \beta_n(b) \ge \frac{1}{2} - \frac{1}{2} \frac{\Phi(-b/\sqrt{(m-1)/m})}{\Phi(-b)}.$$
(7)

Taking the limit $b \to \infty$ on both sides of inequality (7) yields:

$$\lim_{b \to \infty} \inf_{n \le m(b)} \beta_n(b) \ge \frac{1}{2} - \frac{1}{2} \lim_{b \to \infty} \frac{\Phi(-b/\sqrt{(m-1)/m})}{\Phi(-b)}$$
$$= \frac{1}{2} - \frac{1}{2} \lim_{b \to \infty} \frac{\frac{\sqrt{(m-1)/m}}{b}\phi(b/\sqrt{(m-1)/m})}{\frac{1}{b}\phi(b)}$$
$$= \frac{1}{2} - \frac{1}{2} \lim_{b \to \infty} e^{-b^2/(2(m-1))} = \frac{1}{2}$$
(8)

where we use result B.II in (8), and the last equality is a consequence of the assumption that $\lim_{b\to\infty} m(b)/b^2 = 0.$

In this section we have proven that in order to uniformly control the relative bias, the size of the equidistant grid must grow at least quadratically in b, as b approaches infinity. In the next section we present an adaptive (in b) grid, which yields a uniform bound on the relative bias with a constant grid size. In other words, in order to control the relative bias with increasing b, instead of adding more and more points to the grid, it suffices to suitably shift their location.

4 Adaptive family of grids for Brownian Motion

In this section we prove the main result of the paper. We explicitly present an adaptive family of grids which uniformly (in b) bounds the relative bias.

Before we introduce the result, we give some intuition why it is possible to control the relative bias as b grows, without increasing n. Firstly, one can show that for any $\varepsilon > 0$,

$$\frac{\mathbb{P}(\sup_{t \in [1-\varepsilon,1]} B_t > b\})}{\mathbb{P}(\sup_{t \in [0,1]} B_t > b)} \longrightarrow 1,$$

as $b \to \infty$. It means that with growing b, the 'hitting of the threshold' occurs closer and closer to time t = 1. It indicates that the grid points should be gradually shifted towards the point t = 1, as b is increasing. Moreover, the result in Theorem 1 indicates how fast the points should be shifted. It states that for the family of equidistant grids, the uniform bound on the bias is achieved if the number of gridpoints grows quadratically in b. Equivalently, the distances between neighboring points are decreasing proportionally to b^{-2} . It turns out that this is indeed the pace at which the points should be shifted towards t = 1.

In the following result, $\Phi(\cdot)$ and $\Phi^{-1}(\cdot)$ denote the standard normal cdf and its inverse, respectively.

Theorem 2. Let $(B_t)_{t\in[0,1]}$ be a standard Brownian Motion. Fix $b_0 > 0$ and let $\{T_n(b)\}_{n\in\mathbb{N},b>0}$ be a family of grids such that $T_n(b) = \{t_1^n(b), \ldots, t_n^n(b)\}$; here $t_k^n(b) := \frac{k}{n}$ for $b \leq b_0$, and

$$t_k^n(b) := \left(\frac{b}{\Phi^{-1}\left(\frac{k}{n}\Phi(-b)\right)}\right)^2,\tag{9}$$

for $b > b_0$. Denote $\beta_n(b) := \beta_{T_n(b)}(b)$. There exists a positive C, independent of b and n, such that

$$\beta_n(b) \le C \, n^{-1/4}$$

for all b > 0.

We emphasize that the bound for the relative bias $\beta_n(b)$ developed above does not depend on the threshold *b* and thus holds *uniformly*, for all *b*. Figure 2 shows the comparison between the relative bias of the equidistant and the adaptive grid, both of size n = 100. The bias induced by the adaptive grid remains uniformly bounded (by circa 0.1), while the former tends to 0.5, the worst possible relative bias, see Theorem 1, part (b).

Notice that for small b, $\{T_n(b)\}_{n \in \mathbb{N}, b \in (0, b_0]}$ in Theorem 2 is identical to the equidistant family of grids. In fact this is exactly the setting of part (b) of the Theorem 1. The real contribution of Theorem 2 is the regime when $b > b_0$. The grid defined in (9) is the unique solution to the set of equations

$$\mathbb{P}\Big(\tau_b \in (t_{k-1}^n(b), t_k^n(b)] \ \Big| \ \tau_b \in (0, 1]\Big) = \frac{1}{n}$$
(10)

for all $k \in \{1, ..., n\}$ and $t_0 := 0$. To see this, we sum up the first k equations in (10) and obtain an explicit equation for $t_k^n(b)$:

$$\mathbb{P}\Big(\tau_b \in (0, t_k^n(b)] \mid \tau_b \in (0, 1]\Big) = \frac{k}{n}.$$
(11)

Since for Brownian Motion it holds that $\mathbb{P}(\tau_b \in (0, t_k^n(b)]) = 2 \Phi(-b/\sqrt{t_k^n(b)})$ and in particular $\mathbb{P}(\tau_b \in (0, 1]) = 2 \Phi(-b)$, (11) can be equivalently expressed in terms of the cdf $\Phi(\cdot)$:

$$\Phi\left(-b/\sqrt{t_k^n(b)}\right) = \frac{k}{n}\Phi(-b)$$

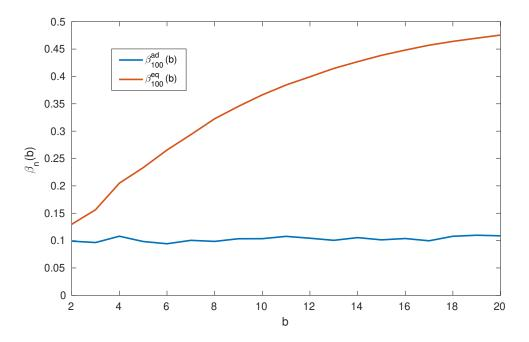


Figure 2: A plot of the relative bias of the equidistant grid $\beta_{100}^{\text{eq}}(b)$ and the adaptive grid $\beta_{100}^{\text{ad}}(b)$, both with fixed grid size n = 100, as a function of b. Notice that $\beta_{100}^{\text{eq}}(b)$ tends to 0.5 with growing b (the largest possible bias), while $\beta_{100}^{\text{ad}}(b)$ remains bounded by about 0.1. The numerical results are computed with the algorithm discussed in Section 5. The relative error due to finite sample size is negligible (smaller than 0.006).

Finally, after taking the inverse $\Phi^{-1}(\cdot)$ from both sides of the equation above we see that $t_k^n(b)$ satisfies (9). Figure 4 shows the placement of the grid-points on the grid $T_5(b)$, as defined in (9), for increasing b. In fact, one can prove that

$$b^2 (1 - t_k^n(b)) \xrightarrow{b \to \infty} -2 \log(k/n)$$
 (12)

and thus

$$t_k^n(b) \approx 1 - \frac{2\log(n/k)}{b^2}$$

for large b. It means that the points of the grid (9) are clustered around t = 1, with distances between the points proportional to b^{-2} . Here we see the connection with part (a) of Theorem 1, where the distances between grid-points decrease at the same pace, as already mentioned in the opening paragraph of this section.

Remark 1. We hypothesize that the rate of decay of $\beta_n(b)$ in Theorem 2 is of order $n^{-1/2}$ instead of $n^{-1/4}$. This is supported by numerical experiments; see Figure 3 where plots of $\beta_n(b)$ versus n are shown for the adaptive grid (9).

For $b > b_0$, the points $t_1^n(b), \ldots, t_n^n(b)$ of the adaptive grid (9) do not coincide with the equidistant grid, entailing that we can not directly use Lemma 2 to control the terms of type $a_j(b)$ in the upper bound developed in Lemma 1 in Section 3. The following lemma resolves this issue.

Lemma 4. Let $t_0 = 0 < t_1 < t_2 < \ldots < t_n < \infty$. Then

$$\mathbb{P}\Big(B_{t_1}>0,\ldots,B_{t_n}>0\Big)\leq\mathbb{P}\Big(B_1>0,\ldots,B_N>0\Big),$$

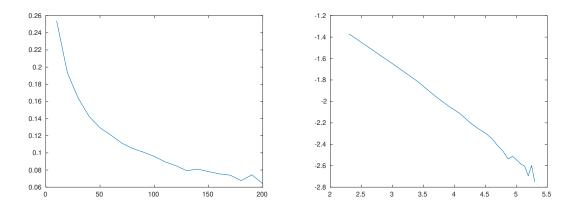


Figure 3: Relative bias $\beta_n(b)$ versus grid size n for the adaptive grid (9). The threshold is fixed at b = 3. The right panel shows a loglog plot, left panel a linear plot. The results suggest that $\beta_n(b)$ decays proportionally to $n^{-1/2}$ rather than $n^{-1/4}$.

for any $N \leq N_n$, where

$$N_n := \left(\frac{t_n}{\max_{k=1,\dots,n}(t_k - t_{k-1})}\right)^{1/2}$$

A proof of this lemma is provided in Section 7. Lemma 2 applied to the upper bound in Lemma 4 yields a simple upper bound for $\mathbb{P}(B_{t_1} > 0, \ldots, B_{t_n} > 0)$ for any choice of $t_0 = 0 < t_1 < t_2 < \ldots < t_n < \infty$. In our case, after applying Lemma 1 we have to control probabilities of the type $\mathbb{P}(B_{t_j-t_{j-1}} < 0, \ldots, B_{t_n-t_{j-1}} < 0)$, and thus we need a lower bound on

$$\frac{t_n - t_{j-1}}{\max_{k=j,\dots,n}(t_k - t_{k-1})},$$

which we give in the following lemma.

Lemma 5. For the grid in (9), for k > j, b > 0 and $n \in \mathbb{N}$ we have:

(a)
$$\frac{t_n^n(b) - t_j^n(b)}{t_k^n(b) - t_j^n(b)} \ge \frac{\log n - \log j}{\log k - \log j}$$

and when additionally $b \ge \sqrt{3}$ we have

(b)
$$\max_{k=j,\dots,n} (t_k^n(b) - t_{k-1}^n(b)) = t_j^n(b) - t_{j-1}^n(b)$$

Lemma 5 is proven in Section 7. The lower bound in part (a) of Lemma 5 is in fact

$$\lim_{b \to \infty} \frac{1 - t_j^n(b)}{t_k^n(b) - t_j^n(b)}$$

With these lemmas we can prove Theorem 2.

Proof of Theorem 2. Part (a) of Theorem 1 states that for any choice of b_0 there exists positive C_1 such that $\beta_n(b) \leq C_1 n^{-1/2}$ for $b \leq b_0$ and thus also $\beta_n(b) \leq C_1 n^{-1/4}$. Without the loss of generality, from now on we assume that $b > b_0 = \sqrt{3}$. Fix $n \in \mathbb{N}$ and denote $t_k := t_k^n(b)$ for notational simplicity.

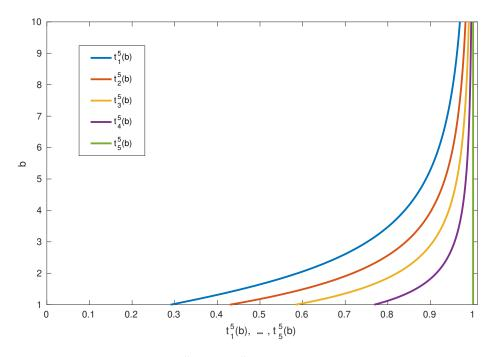


Figure 4: Location of the grid-points $t_1^5(b), \ldots, t_5^5(b)$ defined in (9) with increasing threshold b. Note that with growing b all the points are gradually shifted towards the end-point t = 1.

After combining the general upper bound from Lemma 1 with the equivalent definition (10) of the adaptive grid (9) we obtain

$$\beta_n(b) \le \sum_{j=1}^n a_n(b)w_n(b) = \frac{1}{n} \sum_{j=1}^n a_n(b);$$

observe that in our setting $w_n(b) = \frac{1}{n}$. Moreover, Lemma 4 yields (recalling the definition of $a_n(b)$)

$$\beta_n(b) \le \frac{1}{2n} + \frac{1}{n} \sum_{j=2}^{n-1} \mathbb{P}(B_1 > 0, \dots, B_{N_n(j)} > 0) + \frac{1}{2n},$$

where

$$N_n(j) := \left[\left(\frac{t_n^n(b) - t_{j-1}^n(b)}{\max_{k \ge j} |t_k^n(b) - t_{k-1}^n(b)|} \right)^{1/2} \right].$$

Combining Lemma 2 with Lemma 5 gives

$$\beta_n(b) \le \frac{1}{n} + C \frac{1}{n} \sum_{j=2}^{n-1} \widetilde{N}_n(j)^{-1/4}, \text{ where } \widetilde{N}_n(j) := \frac{\log n - \log(j-1)}{\log j - \log(j-1)}$$

with a constant C > 0 that is independent of n and b. Notice that $\widetilde{N}_n(j)$ does not depend on b. For

 $b > b_0$ we thus obtain

$$\beta_n(b) \leq \frac{1}{n} + C n^{-1} \sum_{j=2}^{n-1} \left(\frac{\log j - \log(j-1)}{\log n - \log(j-1)} \right)^{1/4}$$

$$= \frac{1}{n} + C n^{-1} \sum_{j=2}^{n-1} \left(\frac{\log \left(1 + \frac{1}{j-1}\right)}{\log \left(\frac{n}{j-1}\right)} \right)^{1/4}$$

$$\leq \frac{1}{n} + C n^{-1/4} \sum_{j=2}^{n-1} \frac{1}{n} \left(\frac{\frac{n}{j-1}}{\log \left(\frac{n}{j-1}\right)} \right)^{1/4}$$
(13)

$$\leq \frac{1}{n} + C n^{-1/4} \int_0^1 \left(\frac{1}{-x \log x}\right)^{1/4} dx$$

$$< C n^{-1/4}$$
(14)

where C is a constant, independent from n and b, that might differ from line to line. In (13) we use the inequality $\log(1+x) \le x$ and in (14) we use the convergence of the Riemann sum to the integral. This concludes the proof of Theorem 2.

5 Numerical algorithm for estimation of w(b)

As mentioned in the introduction, the family of adaptive grids (9) can be used to construct a strongly efficient algorithm for estimation of w(b), see Corollary 1 below. In this paper, by 'strongly efficient' we mean that for any given accuracy $\varepsilon > 0$ and confidence level $\alpha > 0$ the computational time of an estimator $\hat{w}(b)$ for w(b) that satisfies

$$\mathbb{P}\left(\left|\frac{\widehat{w}(b)}{w(b)} - 1\right| > \varepsilon\right) < \alpha$$

is bounded independently of the threshold b.

In all numerical experiments throughout this paper we used an algorithm developed by [Adler et al., 2012], see Algorithm 1 below. Although it is applicable for estimation of quantities such as $\mathbb{P}(\max_{i \in \{1,...,n\}} X_i > b)$, where $X \in \mathbb{R}^n$ is normally distributed with an arbitrary positive-definite covariance matrix, we present their algorithm for the specific case of Brownian Motion, as considered in this paper.

Algorithm 1 ([Adler et al., 2012]). Choose a threshold b and a finite grid $T = \{t_1, \ldots, t_n\} \in [0, 1]$. The estimator $\widehat{w}_T(b)$, computed according to the following algorithm, is an unbiased estimator of $w_T(b)$.

1. Generate a random time τ on the grid, i.e. $\tau \in T$, according to the law

$$\mathbb{P}(\tau = t_k) = \frac{\mathbb{P}(B_{t_k} > b)}{\sum_{j=1}^n \mathbb{P}(B_{t_j} > b)}.$$

- 2. Generate B_{τ} under the condition $B_{\tau} > b$.
- 3. Generate a discrete path of the Brownian Motion $(B_{t_1}, \ldots, B_{t_n})$ conditioned on the pair (τ, B_{τ}) generated in the previous steps.

4. Compute

$$\widehat{w}_T(b) := \frac{\sum_{j=1}^n \mathbb{P}(B_{t_j} > b)}{\sum_{j=1}^n \mathbb{I}(B_{t_j} > b)}$$

[Adler et al., 2012] prove that the Algorithm 1 gives an unbiased estimator of $w_T(b)$ (not of w(b)) and that for a fixed T (independent of b), the relative variance $\operatorname{Var}(\widehat{w}_T(b))/w_T^2(b) \to 0$, as $b \to \infty$. The authors also propose an estimator for w(b), which relies on a random discretization. However, with growing b, one needs increasingly many random grid-points in order to control the relative bias, therefore the continuous-time algorithm is not strongly efficient. In order to reduce the sampling error one generates multiple replicas of the estimator and takes their average. Since every replica is based on a different grid, one must repeatedly calculate the Cholesky decomposition (whose computational time is cubic in the number of grid-points) in order to sample discrete Gaussian paths in Step 3 of Algorithm 1. Choosing a predefined grid speeds up this computation, as in that case the Cholesky decomposition has to be performed only once, making its computational cost negligible.

Combining the adaptive grids as proposed in Section 4 with Algorithm 1 yields a strongly efficient estimator for w(b) which is given in the corollary below.

Corollary 1 (Strongly efficient algorithm for the estimation of w(b)). Fix an accuracy $\varepsilon > 0$ and a confidence level $\alpha > 0$. Choose a grid $T := T_n(b)$ from the family of grids defined in (9) such that $\beta_T(b) := \beta_n(b) < \varepsilon$ (this is possible due to the result in Theorem 2). Let $\widehat{w}_T^{(1)}(b), \ldots, \widehat{w}_T^{(N)}(b)$ be i.i.d copies of the estimator from Algorithm 1, with

$$N \ge \frac{n^2}{\alpha(\varepsilon - \beta_T(b))^2}.$$

Then

$$\widehat{w}(b) := \frac{1}{N} \sum_{i=1}^{N} \widehat{w}_T^{(i)}(b)$$

satisfies

$$\mathbb{P}\left(\left|\frac{\widehat{w}(b)}{w(b)} - 1\right| > \varepsilon\right) < \alpha,\tag{15}$$

and the computational effort to simulate $\widehat{w}(b)$ is bounded independently of b.

Proof. First notice that since $\beta_T(b)$ is uniformly bounded in b (see Theorem 2), so that N is fixed independently of b, it follows that $\widehat{w}(b)$ can be computed in bounded time, independently of b. It remains to prove that $\widehat{w}(b)$ satisfies the strong efficiency property (15). Note that $\widehat{w}(b)$ is an unbiased estimator of $w_T(b)$, not of w(b). The relative variance of $\widehat{w}(b)$ with respect to $w_T(b)$ can be bounded independently of b for an arbitrary choice of the grid in terms of the grid size n,

$$\frac{\mathbb{V}\mathrm{ar}(\widehat{w}_{T}(b))}{(w_{T}(b))^{2}} \leq \frac{\mathbb{E}(\widehat{w}_{T}(b))^{2}}{(w_{T}(b))^{2}} \leq \left(\frac{\sum_{j=1}^{n} \mathbb{P}(B_{t_{j}} > b)}{\max_{j \in \{1, \dots, n\}} \mathbb{P}(B_{t_{j}} > b)}\right)^{2} \leq n^{2}.$$

Due to Chebyshev's inequality,

$$\mathbb{P}\left(\left|\frac{\widehat{w}(b)}{w(b)} - 1\right| > \varepsilon\right) = \mathbb{P}\left(\left|\frac{\widehat{w}(b) - w_T(b)}{w(b)} + \frac{w_T(b) - w(b)}{w(b)}\right| > \varepsilon\right) \le \mathbb{P}\left(\left|\frac{\widehat{w}(b) - w_T(b)}{w(b)}\right| > \varepsilon - \beta_T(b)\right) \le \frac{\mathbb{Var}(\widehat{w}(b))}{(\varepsilon - \beta_T(b))^2(w(b))^2} = \frac{1}{N} \cdot \frac{\mathbb{Var}(\widehat{w}_T(b))}{(\varepsilon - \beta_T(b))^2(w(b))^2} \le \frac{1}{N} \cdot \frac{n^2}{(\varepsilon - \beta_T(b))^2} \le \alpha.$$

This concludes the proof.

We conclude this section by a remark on the simulation of the conditioned Brownian Motion in Step 3 of Algorithm 1. The naïve method would be to construct the covariance matrix of the conditioned process, calculate the Cholesky decomposition of that matrix (cubic in the number of gridpoints) and then simulate the process in a standard manner. Notice that this step must be repeated for every replica $\hat{w}_T^{(i)}(b)$ and thus its computational cost scales with the number of samples. The following algorithm, which can be found e.g. in [Doucet, 2010], requires only a single calculation of the Cholesky decomposition for all replicas.

Algorithm 2 ([Doucet, 2010]). Let $X = (X_1, X_2)^T \in \mathbb{R}^n$, where $X_1 \in \mathbb{R}^{n-1}$ and $X_2 \in \mathbb{R}$, be normally distributed with mean μ and covariance matrix Σ ,

$$\mu = \begin{pmatrix} \mu_1 \\ \mu_2 \end{pmatrix}, \text{ where } \mu_1 \in \mathbb{R}^{n-1} \text{ and } \mu_2 \in \mathbb{R},$$

$$\Sigma = \begin{pmatrix} \Sigma_{11} & \Sigma_{12} \\ \Sigma_{12}^T & \Sigma_{22} \end{pmatrix}, \text{ where } \Sigma_{11} \in \mathbb{R}^{(n-1) \times (n-1)}, \Sigma_{12} \in \mathbb{R}^{n-1} \text{ and } \Sigma_{22} \in \mathbb{R}.$$

The following algorithm generates a sample $\overline{X} \sim (X_1 | X_2 = x_2)$:

- 1. Sample $Z = (X_1, X_2)^T \sim N(\mu, \Sigma)$
- 2. Compute $\overline{X} = X_1 + \Sigma_{12}\Sigma_{22}^{-1}(x_2 X_2).$

Note that the computational effort to produce the conditioned Gaussian random variable \overline{X} in Step 2 of Algorithm 2 is linear in the dimension n. Thus, this algorithm significantly reduces the computation time of Step 3 of Algorithm 1 when that step is repeated for each replica.

6 Concluding remarks and discussion

In this paper we have demonstrated that the errors due to time discretization when estimating threshold-crossing probabilities w(b) can be significantly reduced by using other grids than the commonly used equidistant grid. We have analyzed this in considerable detail for the case of standard Brownian Motion. In particular, we have shown that in order to control the error as b grows large, it suffices to properly *shift* the gridpoints instead of refining the grid with more and more points. At the same time, controlling the error using equidistant grids requires *quadratic* growth of the number of gridpoints, as b grows large.

Numerical estimation is evidently not needed for Brownian Motion due to the availability of analytical results. Our study should be seen as a first step towards constructing such efficient grids for a broader class of stochastic processes (notably, Gaussian processes, such as Fractional Brownian Motion). The results presented in this paper are intended to develop valuable insight and useful heuristics for tackling the estimation of tail probabilities of these more general classes of processes. In particular, for an arbitrary Gaussian process $(X_t)_{t\in[0,1]}$, the following procedure is anticipated to work well: (i) identify the unique point of maximal variance (given this exists), i.e., $t_{\max} := \arg \max_{t\in[0,1]} \operatorname{Var} X_t$, and (ii) construct a grid clustered around it, with distances proportional to $b^{-\alpha}$ for α depending on specific properties of the process – for Brownian Motion we used $\alpha = 2$ for the limiting behavior of the adaptive grid as b grows large, cf. (12). It is also noted that it is straightforward to compare two different grids: the larger the value of $w_T(b)$, the closer it is to the target quantity w(b).

A natural question that arises in relation to Theorem 2 is whether we can find a grid that is even better than the one defined in (9). Constructing an *optimal n-grid* $T_n^*(b)$, i.e. a grid of size *n* that minimizes the relative bias for a given b, remains elusive. However we have been able to find an explicit formula for an optimal 2-grid, namely $T_2^*(b) = \{t_1^*(b), t_2^*(b)\}$, with

$$t_1^*(b) = \frac{\pi b^2}{4} \left(\sqrt{1 + \frac{8}{\pi b^2}} - 1 \right), \quad and \quad t_2^*(b) = 1$$

where $\lim_{b\to\infty} \beta_{T_2^*(b)}(b) = 1 - \frac{1}{2}\Phi(\sqrt{2/\pi}) - \frac{1}{4}e^{-1/\pi} \approx 0.4244$. For comparison, the adaptive grid defined in (9) yields $\lim_{b\to\infty} \beta_2(b) = \frac{3}{8} + \frac{1}{2}\Phi(-\sqrt{2\log 2}) \approx 0.4348$, hence the grid (9) is not minimizing the bias (although the difference with the optimal 2-grid is small). Additionally, we were able to prove that for an optimal n-grid, $T_n^*(b) = \{t_1^*(b), \ldots, t_n^*(b)\}$, the limits $\lim_{b\to\infty} b^2(1 - t_k^*(b))$ must exist, and are all finite and pairwise distinct. As a result we were able to numerically calculate the limit $\lim_{b\to\infty} \beta_{T_3^*(b)} \approx 0.3796$. Finding optimal grids for larger *n* remains an open problem. We note, however, that with the adaptive grid we can bound the relative bias uniformly in *b* (see Theorem 2) and in this sense the grid (9) is already (asymptotically) optimal.

7 Proofs of Lemmas 1, 3, 4, 5 and Proposition 1

Proof of Proposition 1. In part (a) of Theorem 1 it has been proven already that $\beta_n(b) \leq C_0 b n^{-1/2}$. Thus, when b is fixed it is straightforward that the upper bound in the assertion of the theorem holds. The lower bound developed in Lemma 1 reads $\beta_n(b) \geq \frac{1}{2} \sum_{j=1}^{n-1} a_{j+1}(b) w_j(b) + \frac{1}{2} w_n(b)$. Since we have $a_j < a_{j+1}$ for the equidistant grid and all a_j and w_j are non-negative, we may use the weaker inequality

$$\beta_n(b) \ge \frac{1}{2} \sum_{j=2}^n a_j(b) w_j(b).$$

In the following we use Lemma 2 for a lower bound on terms a_j and Result B.V for a lower bound on w_j .

$$\sum_{j=2}^{n} a_{j}(b)w_{j}(b) \geq \frac{b\left(3b + \sqrt{b^{2} + 8}\right)}{8} \sum_{j=2}^{n} C_{1}^{*}(n - j + 1)^{-1/2} \frac{\sqrt{n}}{j^{3/2}} e^{-\frac{b^{2}}{2}\left(\frac{n}{j - 1} - 1\right)}$$

$$\geq C n^{-1/2} \sum_{j=2}^{n} \frac{1}{n} \left(\frac{b}{\sqrt{1 - \frac{j - 1}{n}}} \left(\frac{j - 1}{n}\right)^{-3/2} e^{-\frac{b^{2}}{2}\left(\frac{n}{j - 1} - 1\right)}\right)$$

$$\geq C n^{-1/2} \int_{0}^{1} \frac{b}{\sqrt{1 - x}} x^{-3/2} e^{-\frac{b^{2}}{2}\left(1/x - 1\right)} dx \tag{16}$$

$$\geq C n^{-1/2},$$

where C is a positive constant independent of n (but dependent on b) that may vary from line to line. To arrive at (16) we use the convergence of the Riemann sum, noting that b is fixed and that the function

$$f(x) := \frac{b}{\sqrt{1-x}} x^{-3/2} e^{-\frac{b^2}{2}(1/x-1)}$$

is integrable on (0, 1). This concludes the proof.

Proof of Lemma 1. Notice that the events $\{\sup_{t \in [0,1]} B_t > b\}$ and $\{\tau_b \in (0,1]\}$ are equivalent. We

thus find

$$w(b) \beta_{T}(b) = \mathbb{P}\left(\sup_{t \in T} B_{t} < b, \sup_{t \in [0,1]} B_{t} > b\right) = \mathbb{P}\left(\sup_{t \in T} B_{t} < b, \tau_{b} \in [0,1]\right)$$
$$= \sum_{j=1}^{n} \mathbb{P}\left(\sup_{t \in \{t_{j}, \dots, t_{n}\}} B_{t} < b, \tau_{b} \in (t_{j-1}, t_{j}]\right)$$
$$= \sum_{j=1}^{n} \int_{t_{j-1}}^{t_{j}} \mathbb{P}\left(\sup_{t \in \{t_{j}, \dots, t_{n}\}} B_{t} < b \mid B_{s} = b\right) \mathbb{P}(\tau_{b} \in ds)$$
$$= \sum_{j=1}^{n} \int_{t_{j-1}}^{t_{j}} \mathbb{P}\left(B_{t_{j}-s} < 0, \dots, B_{t_{n}-s} < 0\right) \mathbb{P}(\tau_{b} \in ds)$$

To prove the upper bound we use the fact that $\mathbb{P}(B_{t_j-s} < 0, \ldots, B_{t_n-s} < 0)$ is a non-increasing function of $s \in [t_{j-1}, t_j]$ (see Appendix A, Transformation T2), so that

$$w(b) \beta_T(b) \le \sum_{j=1}^n \int_{t_{j-1}}^{t_j} \mathbb{P}\Big(B_{t_j - t_{j-1}} < 0, \dots, B_{t_n - t_{j-1}} < 0\Big) \mathbb{P}(\tau_b \in ds)$$
$$= \sum_{j=1}^n \mathbb{P}\Big(B_{t_j - t_{j-1}} < 0, \dots, B_{t_n - t_{j-1}} < 0\Big) \cdot \mathbb{P}\big(\tau_b \in (t_{j-1}, t_j]\big).$$

Dividing both sides of the inequality by $w(b) = \mathbb{P}(\tau_b \in (0, 1])$ gives $\beta_T(b) \leq \overline{\beta}_T(b)$. To prove the lower bound we use Result B.IV from the Appendix, so as to obtain

$$w(b) \beta_{T}(b) = \sum_{j=1}^{n} \int_{t_{j-1}}^{t_{j}} \mathbb{P}\Big(B_{t_{j-s}} < 0, \dots, B_{t_{n-s}} < 0\Big) \mathbb{P}(\tau_{b} \in ds)$$

$$\geq \sum_{j=1}^{n-1} \int_{t_{j-1}}^{t_{j}} \frac{1}{2} \mathbb{P}\Big(B_{t_{j+1}-t_{j}} < 0, \dots, B_{t_{n}-t_{j}} < 0\Big) \mathbb{P}(\tau_{b} \in ds) + \frac{1}{2} \mathbb{P}\big(\tau_{b} \in (t_{n-1}, t_{n}]\big) \quad (17)$$

$$\geq \sum_{j=1}^{n-1} \frac{1}{2} \mathbb{P}\Big(B_{t_{j+1}-t_{j}} < 0, \dots, B_{t_{n}-t_{j}} < 0\Big) \cdot \mathbb{P}\big(\tau_{b} \in (t_{j-1}, t_{j}]\big) + \frac{1}{2} \mathbb{P}\big(\tau_{b} \in (t_{n-1}, t_{n}]\big).$$

Dividing both sides of the inequality by w(b) leads to $\beta_T(b) \ge \underline{\beta}_T(b)$ and concludes the proof. \Box

Proof of Lemma 3. Recall the definitions of $a_j(b)$ and $w_j(b)$, and $\bar{\beta}_T(b) := \sum_{j=1}^n a_j(b)w_j(b)$. Notice that if we put $t_k = \frac{k}{n}$, then by the scaling property of Brownian Motion

$$a_j(b) = \mathbb{P}(B_1 < 0, \dots, B_{1+n-j} < 0)$$

and thus $a_1 < a_2 < \ldots < a_n$ (since the $a_j(b)$'s are independent of b, we abbreviate $a_j := a_j(b)$).

Assume that for any $0 < b_1 < b_2$ there exists $k \in \{1, \ldots, n-1\}$ such that

$$w_j(b_1) \ge w_j(b_2), \text{ for } j \le k \text{ and } w_j(b_1) \le w_j(b_2), \text{ for } j > k.$$
 (18)

Since the weights $w_j(b)$ must satisfy $\sum_{j=1}^n w_j(b) = 1$ we have $\sum_{j=1}^n (w_j(b_2) - w_j(b_1)) = 0$ and thus

$$\sum_{j=k+1}^{n} (w_j(b_2) - w_j(b_1)) = \sum_{j=1}^{k} (w_j(b_1) - w_j(b_2)).$$

Finally,

$$\bar{\beta}_T(b_2) - \bar{\beta}_T(b_1) = \sum_{j=1}^n a_j \left(w_j(b_2) - w_j(b_1) \right) = \sum_{j=k+1}^n a_j \left(w_j(b_2) - w_j(b_1) \right) - \sum_{j=1}^k a_j \left(w_j(b_1) - w_j(b_2) \right)$$
$$\geq a_{k+1} \sum_{j=k+1}^n \left(w_j(b_2) - w_j(b_1) \right) - a_k \sum_{j=1}^k \left(w_j(b_2) - w_j(b_1) \right)$$
$$= \left(a_{k+1} - a_k \right) \sum_{j=k+1}^n \left(w_j(b_2) - w_j(b_1) \right) > 0.$$

For the remainder of the proof we prove the existence of $k \in \{1, ..., n-1\}$ satisfying (18). Let $\tau_b := \inf\{t \ge 0 : B_t \ge b\}$ be the first hitting time of level b and let f(b,t) be the density of τ_b given that $\tau_b \le 1$, i.e.,

$$f(b,t) := \frac{b}{2\Phi(-b)} t^{-3/2} \phi\left(-\frac{b}{\sqrt{t}}\right),$$

where b > 0, $t \in (0, 1)$, and $\phi(\cdot)$ denotes the density of a standard normal random variable. We will prove that for any $0 < b_1 < b_2$ there exists t^* such that:

$$f(b_1,t) > f(b_2,t)$$
, for $t \in (0,t^*)$ and $f(b_1,t) < f(b_2,t)$, for $t \in (t^*,1]$. (19)

Then the weights

$$w_j(b) := \int_{t_{j-1}}^{t_j} f(b,t) \, dt$$

are decreasing for all $\frac{j}{n} \leq t^*$, and increasing for all $\frac{j}{n} \geq \frac{1}{n} + t^*$. If nt^* is not an integer, it is not known whether $w_{[t^*n]+1}(b)$ increases or not, but for sure there exists $k \in \{1, \ldots, n-1\}$ satisfying (18). For the remainder we prove the existence of t^* satisfying (19). For $t \in (0, 1)$:

$$f(b_1,t) - f(b_2,t) = \frac{1}{2} t^{-3/2} \left(\frac{b_1 \phi\left(-\frac{b_1}{\sqrt{t}}\right)}{\Phi(-b_1)} - \frac{b_2 \phi\left(-\frac{b_2}{\sqrt{t}}\right)}{\Phi(-b_2)} \right)$$
$$= \frac{1}{2} t^{-3/2} \frac{b_2 \phi\left(-\frac{b_2}{\sqrt{t}}\right)}{\Phi(-b_2)} \left(\frac{b_1 \phi\left(-\frac{b_1}{\sqrt{t}}\right) \Phi(-b_2)}{b_2 \phi\left(-\frac{b_2}{\sqrt{t}}\right) \Phi(-b_1)} - 1 \right)$$
$$= \underbrace{\frac{1}{2} t^{-3/2} \frac{b_2 \phi\left(-\frac{b_2}{\sqrt{t}}\right)}{\Phi(-b_2)}}_{>0} \underbrace{\left(e^{\frac{b_2^2 - b_1^2}{2t}} \frac{b_1 \Phi(-b_2)}{b_2 \Phi(-b_1)} - 1\right)}_{=:g(t)}$$

Note that $\lim_{t\to 0^+} g(t) = +\infty$ and g(1) < 0 (for example due to the Result B.VII in the Appendix) and that $g(\cdot)$ is strictly decreasing, hence $g(\cdot)$ has exactly one zero t^* and g(t) > 0 for $t < t^*$ and g(t) < 0 for $t > t^*$. The observation that $\operatorname{sign}(f(b_1, t) - f(b_2, t)) = \operatorname{sign}(g(t))$ concludes the proof. \Box

Proof of Lemma 4. Let $h := \max_{k=1,\dots,n} (t_k - t_{k-1})$. We transform the grid $T = \{t_1, \dots, t_n\}$ with Transformations T1–T3, see Appendix A, in such a way that after all transformations we end up with $\{h, \dots, Nh\}$.

1. Using Transformation T2, translate the grid to the right by $h - t_1$, i.e., put

$$t_j := t_j + h - t_1$$
 for all $j \in \{1, ..., n\}$

- 2. Put $\sigma_1 := 1$, $c_1 = 1$ and k := 2. While $k \leq N$ do:
 - Put $\sigma_k := \inf\{j : t_j \ge kh\}.$
 - Using Transformation T3, contract the grid after time $t_{\sigma_{k-1}}$ by a factor c_k , where c_k is defined by $h/(t_{\sigma_k} t_{\sigma_{k-1}})$. Formally, we put

$$t_j := \begin{cases} t_j, & j \in \{1, \dots, \sigma_{k-1}\} \\ t_{\sigma_{k-1}} + c_k(t_j - t_{\sigma_{k-1}}), & j \in \{\sigma_{k-1} + 1, \dots, n\} \end{cases}$$

Notice that after this operation $t_{\sigma_k} = kh$.

- Put k := k + 1.
- 3. Using Transformation T1, delete all the points t_k such that $t_k \notin \{h, \ldots, hN\}$.

Now we prove that the algorithm is well-defined, more precisely, we confirm that all σ_k 's exist. First, see that σ_1 is well-defined. By induction, assume that σ_k is well-defined and prove that σ_{k+1} is well-defined as well. Notice that after the *k*th loop in Step 2 of the algorithm, the distances between the points shrunk at most by a factor $p_k = \prod_{j=1}^k c_j$ compared with the initial maximal distance *h*. Moreover, we observe that

$$c_k = \frac{h}{t_{\sigma_k} - t_{\sigma_{k-1}}} \ge \frac{h}{h + (t_{\sigma_k} - t_{\sigma_{k-1}})} \ge \frac{h}{h + \max_{j \ge \sigma_{k-1}} |t_{j+1} - t_j|} \ge \frac{1}{1 + \prod_{j=1}^{k-1} c_j}$$
(20)

We prove by induction that $p_k = \prod_{j=1}^k c_j \ge \frac{1}{k}$ for all $k \in \{1, \ldots, N\}$. Obviously $p_2 = c_2 \ge \frac{1}{2}$. Assume that $p_{k-1} \ge \frac{1}{k-1}$. After multiplying inequality (20) by p_{k-1} we obtain

$$p_k \ge \frac{p_{k-1}}{1+p_{k-1}} = 1 - \frac{1}{1+p_{k-1}} \ge 1 - \frac{1}{1+\frac{1}{k-1}} = \frac{1}{k},$$

which ends the inductive proof. Next, in order to show that σ_{k+1} is well defined for $k \in \{1, \ldots, N-1\}$ it suffices to prove that the endpoint t_n , after the kth loop of Step 2, is greater than h(k+1). We prove a stronger statement, namely that the endpoint t_n after being shrunk by a factor p_k is still greater than h(k+1), i.e. $h(k+1) \leq t_n p_k$. By the definition of N, h satisfies the inequality $h \leq t_n/N^2$, thus

$$h(k+1) \le \frac{t_n(k+1)}{N^2} = \frac{t_n(k+1)}{N^2 p_k} p_k = \frac{k(k+1)}{N^2} t_n p_k \le t_n p_k,$$

which concludes the proof that σ_{k+1} is well-defined. As all transformations used in steps 1-3 satisfy (24) we have

$$\mathbb{P}(B_{t_1} > 0, \dots, B_{t_n} > 0) \le \mathbb{P}(B_h > 0, \dots, B_{Nh} > 0)$$

We finish the proof by observing that $\mathbb{P}(B_h > 0, \dots, B_{Nh} > 0) = \mathbb{P}(B_1 > 0, \dots, B_N > 0)$, due to the scaling property of Brownian Motion.

Proof of Lemma 5. Notice that the gridpoints $t_k^n(b)$ defined in (9) depend only on the threshold b and the ratio $\frac{k}{n} \in [0, 1]$. We are able to extend the definition of $t_k^n(b)$ to $t : (0, 1] \times (0, \infty) \to [0, 1]$,

$$t(s,b) := \left(\frac{b}{\Phi^{-1}(s\,\Phi(-b))}\right)$$

such that $t_k^n(b) = t(\frac{k}{n}, b)$. Equivalently, t(s, b) can be defined as the unique solution to

$$\Phi\left(-\frac{b}{\sqrt{t(s,b)}}\right) = s \Phi\left(-b\right) \tag{21}$$

This extension makes it possible to inspect the derivative of $t_k^n(b)$ with respect to the ratio $\frac{k}{n}$. Using the extension function of $t_k^n(b)$, we aim to prove the more general statement that for $0 < s_1 < s_2 < 1$,

$$\frac{1 - t(s_1, b)}{t(s_2, b) - t(s_1, b)} \ge \frac{-\log s_1}{\log s_2 - \log s_1} \iff \frac{1 - t(s_1, b)}{-\log s_1} \le \frac{1 - t(s_2, b)}{-\log s_2}.$$
(22)

Moreover, using the definition (21) we may substitute

$$s = \Phi\Big(-\frac{b}{\sqrt{t(s,b)}}\Big)/\Phi\left(-b\right)$$

and arrive at another equivalent form of inequality (22):

$$\frac{1 - t(s_1, b)}{\log(\Phi(-b)) - \log(\Phi(-b/\sqrt{t(s_1, b)}))} \le \frac{1 - t(s_2, b)}{\log(\Phi(-b)) - \log(\Phi(-b/\sqrt{t(s_2, b)}))},$$
(23)

which is Result B.IX in the Appendix. For part (b) see that the density of the first hitting time,

$$\mathbb{P}(\tau_b \in ds) = \frac{b}{\sqrt{2\pi}} s^{-3/2} e^{-b^2/(2s)} \, ds, \text{ for } s > 0$$

is an increasing function on the interval $s \in [0, \frac{b^2}{3}]$ and thus part (b) follows from the second definition of the gridpoints $t_k^n(b)$ in (10).

A Grid transformations

Let $T = \{t_1, \ldots, t_n\}$ with $0 < t_1 < \ldots < t_n < \infty$. We introduce three grid transformations, i.e. operations $T \mapsto \widetilde{T}$ satisfying

$$\mathbb{P}(B_t > 0 \text{ for all } t \in T) \le \mathbb{P}(B_t > 0 \text{ for all } t \in \widetilde{T}).$$
(24)

(T1) **Deleting**. For any $k \in \{1, \ldots, n\}$

$$\mathbb{P}\Big(B_{t_1} > 0, \dots, B_{t_n} > 0\Big) \le \mathbb{P}\Big(B_{t_1} > 0, \dots, B_{t_{k-1}} > 0, B_{t_{k+1}} > 0, \dots, B_{t_n} > 0\Big)$$

(T2) Translation to the right of the whole sequence. For any s > 0

$$\mathbb{P}\Big(B_{t_1} > 0, \dots, B_{t_n} > 0\Big) \le \mathbb{P}\Big(B_{t_1+s} > 0, \dots, B_{t_n+s} > 0\Big)$$

(T3) Contraction of time after some point. For any $k \in \{1, ..., n-1\}$ and $c \in (0, 1)$:

$$\mathbb{P}\Big(B_{t_1} > 0, \dots, B_{t_n} > 0\Big) \le \mathbb{P}\Big(B_{t_1} > 0, \dots, B_{t_k} > 0, B_{t_k + c(t_{k+1} - t_k)} > 0, \dots, B_{t_k + c(t_n - t_k)} > 0\Big)$$

Proof that Transformations T1-T3 satisfy (24). Assertion T1 is straightforward to verify. Observe for T2 that

$$\begin{split} \mathbb{P}\big(B_{t_1} > 0, \dots, B_{t_n} > 0\big) &= \int_0^\infty \mathbb{P}\big(B_{t_2} > 0, \dots, B_{t_n} > 0 \mid B_{t_1} = x\big) \frac{1}{\sqrt{2\pi t_1}} e^{-x^2/(2t_1)} \, dx \\ &= \int_0^\infty \mathbb{P}\big(B_{t_2 - t_1} < x, \dots, B_{t_n - t_1} < x\big) \frac{1}{\sqrt{2\pi t_1}} e^{-x^2/(2t_1)} \, dx \\ &= \int_0^\infty \mathbb{P}\big(B_{t_2 - t_1} < y\sqrt{t_1}, \dots, B_{t_n - t_1} < y\sqrt{t_1}\big) \frac{1}{\sqrt{2\pi}} e^{-y^2/2} \, dy \\ &\leq \int_0^\infty \mathbb{P}\big(B_{t_2 - t_1} < y\sqrt{t_1 + s}, \dots, B_{t_n - t_1} < y\sqrt{t_1 + s}\big) \frac{1}{\sqrt{2\pi}} e^{-y^2/2} \, dy \\ &= \int_0^\infty \mathbb{P}\big(B_{t_2 - t_1} < x, \dots, B_{t_n - t_1} < x\big) \frac{1}{\sqrt{2\pi(t_1 + s)}} e^{-x^2/(2(t_1 + s))} \, dx \\ &= \mathbb{P}\big(B_{t_1 + s} > 0, \dots, B_{t_n + s} > 0\big) \end{split}$$

and for T3 that

$$\begin{split} \mathbb{P}(B_{t_1} > 0, \dots, B_{t_n} > 0) \\ &= \int_0^\infty \mathbb{P}(B_{t_1} > 0, \dots, B_{t_{k-1}} > 0 \mid B_{t_k} = x) \, \mathbb{P}(B_{t_{k+1}} > 0, \dots, B_{t_n} > 0 \mid B_{t_k} = x) \frac{1}{\sqrt{2\pi t_k}} e^{-x^2/(2t_k)} \, dx \\ &= \int_0^\infty \mathbb{P}(B_{t_1} > 0, \dots, B_{t_{k-1}} > 0 \mid B_{t_k} = x) \, \mathbb{P}(B_{t_{k+1}-t_k} < x, \dots, B_{t_n-t_k} < x) \frac{1}{\sqrt{2\pi t_k}} e^{-x^2/(2t_k)} \, dx \\ &\leq \int_0^\infty \mathbb{P}(B_{t_1} > 0, \dots, B_{t_{k-1}} > 0 \mid B_{t_k} = x) \, \mathbb{P}\left(B_{t_{k+1}-t_k} < \frac{x}{\sqrt{c}}, \dots, B_{t_n-t_k} < \frac{x}{\sqrt{c}}\right) \frac{1}{\sqrt{2\pi t_k}} e^{-x^2/(2t_k)} \, dx \\ &= \int_0^\infty \mathbb{P}(B_{t_1} > 0, \dots, B_{t_{k-1}} > 0 \mid B_{t_k} = x) \, \mathbb{P}\left(B_{c(t_{k+1}-t_k)} < x, \dots, B_{c(t_n-t_k)} < x\right) \frac{1}{\sqrt{2\pi t_k}} e^{-x^2/(2t_k)} \, dx \\ &= \mathbb{P}(B_{t_1} > 0, \dots, B_{t_{k-1}} > 0 \mid B_{t_k} = x) \, \mathbb{P}(B_{c(t_{k+1}-t_k)} < x, \dots, B_{c(t_n-t_k)} < x) \frac{1}{\sqrt{2\pi t_k}} e^{-x^2/(2t_k)} \, dx \\ &= \mathbb{P}(B_{t_1} > 0, \dots, B_{t_k} > 0, B_{t_k+c(t_{k+1}-t_k)} > 0, \dots, B_{t_k+c(t_n-t_k)} > 0) \end{split}$$

B Miscellaneous results

Let $\Phi(\cdot)$ denote the standard normal cumulative distribution function and $\phi(\cdot)$ the standard normal density function. Below we list various results that we use. Results B.I–B.III are standard, and not proven here.

(B.I) For x > 0:

$$\frac{x}{1+x^2} \le \frac{\Phi(-x)}{\phi(x)} \le \frac{1}{x} \tag{25}$$

(B.II) As $x \to \infty$,

$$\lim_{x \to \infty} \frac{\Phi(-x)}{\frac{1}{x}\phi(x)} \to 1.$$

(B.III) [Szarek and Werner, 1999]. For x > -1:

$$\frac{2}{x + (x^2 + 4)^{1/2}} \le \frac{\Phi(-x)}{\phi(x)} \le \frac{4}{3x + (x^2 + 8)^{1/2}}$$
(26)

(B.IV) Let $0 < t_1 < \ldots < t_n < \infty$, then:

$$\mathbb{P}\Big(B_{t_1} > 0, \dots, B_{t_n} > 0\Big) \ge \frac{1}{2} \mathbb{P}\Big(B_{t_2 - t_1} > 0, \dots, B_{t_n - t_1} > 0\Big)$$

(B.V) Let $T = \{t_1, \ldots, t_n\}$, where $t_j := \frac{j}{n}$, $\tau_b := \inf\{t \ge 0 : B_t \ge b\}$ and b > 0, then:

$$\mathbb{P}\Big(\tau_b \in (t_{j-1}, t_j] \mid \tau_b \in (0, 1]\Big) \le \frac{b(b + \sqrt{b^2 + 4})}{4} \cdot \frac{\sqrt{n}}{(j-1)^{3/2}} e^{-\frac{b^2}{2} \cdot \left(\frac{n}{j} - 1\right)}$$

and

$$\mathbb{P}\Big(\tau_b \in (t_{j-1}, t_j] \mid \tau_b \in (0, 1]\Big) \ge \frac{b(3b + \sqrt{b^2 + 8})}{8} \cdot \frac{\sqrt{n}}{j^{3/2}} e^{-\frac{b^2}{2} \cdot \left(\frac{n}{j-1} - 1\right)}$$

for $j \in \{2, ..., n\}$.

(B.VI) Let $f: (0,\infty) \times (0,1) \to (0,\infty)$ such that

$$f(b,x) := \frac{b}{\sqrt{1-x}} x^{-3/2} e^{-\frac{b^2}{2}(1/x-1)}$$

Then f(b, x) is an increasing function of x, when $b \ge 1$.

(B.VII) Let $f:(0,\infty)\to(0,\infty)$ such that

$$f(x) := \frac{\Phi(-x)}{\phi(x)}$$

Then f is a strictly decreasing function.

(B.VIII) Let $f:(0,\infty) \to (0,\infty)$ such that

$$f(x) := \frac{\Phi(-x)}{\frac{1}{x}\phi(x)}$$

Then f is a strictly increasing function.

(B.IX) Let $f:[0,1] \to [0,\infty)$ be such that

$$f(t) := \begin{cases} 0, & t = 0; \\ \frac{1-t}{\log(\Phi(-b)) - \log(\Phi(-b/\sqrt{t}))}, & t \in (0,1); \\ \frac{2\Phi(-b)}{b\phi(b)}, & t = 1. \end{cases}$$

Then f is continuous and increasing.

B.1 Proofs of results B.IV–B.IX

Proof of B.IV. The proof is very similar to the proofs from Appendix A. Note that

$$\mathbb{P}\Big(B_{t_1} > 0, \dots, B_{t_n} > 0\Big) = \int_0^\infty \mathbb{P}\Big(B_{t_2} > 0, \dots, B_{t_n} > 0 \mid B_{t_1} = x\Big) \frac{1}{\sqrt{2\pi t_1}} e^{-x^2/(2t_1)} dx$$
$$= \int_0^\infty \mathbb{P}\Big(B_{t_2-t_1} < x, \dots, B_{t_n-t_1} < x\Big) \frac{1}{\sqrt{2\pi t_1}} e^{-x^2/(2t_1)} dx$$
$$\ge \int_0^\infty \mathbb{P}\Big(B_{t_2-t_1} < 0, \dots, B_{t_n-t_1} < 0\Big) \frac{1}{\sqrt{2\pi t_1}} e^{-x^2/(2t_1)} dx$$
$$= \frac{1}{2} \mathbb{P}\Big(B_{t_2-t_1} > 0, \dots, B_{t_n-t_1} > 0\Big),$$

which concludes the proof.

Proof of B.V. Using the mean value theorem and monotonicity of $\phi(\cdot)$ on the negative half-line, we have $|\Phi(-x) - \Phi(-y)| \le |x - y| \cdot \phi(-y)$ for 0 < y < x. Furthermore,

$$\mathbb{P}\Big(\tau_b \in (t_{j-1}, t_j]\Big) = 2\Phi(-b/\sqrt{t_j}) - 2\Phi(-b/\sqrt{t_{j-1}}) \le 2\left(\frac{b}{\sqrt{t_j}} - \frac{b}{\sqrt{t_j}}\right)\phi\left(\frac{b}{\sqrt{t_j}}\right)$$

Thus, for b > 0 and $j \in \{2, ..., n\}$, after substituting $t_j = \frac{j}{k}$, the above combined with the inequality B.III yield:

$$\mathbb{P}\Big(\tau_b \in (t_{j-1}, t_j] \mid \tau_b \in (0, 1]\Big) \le \frac{1}{\Phi(-b)} \left(\frac{b}{\sqrt{t_{j-1}}} - \frac{b}{\sqrt{t_j}}\right) \phi\left(\frac{b}{\sqrt{t_j}}\right) \\ = \frac{b\sqrt{n}}{\sqrt{2\pi}\Phi(-b)} \frac{\sqrt{j} - \sqrt{j-1}}{\sqrt{(j-1)j}} e^{-b^2 n/(2j)} \\ \le \frac{b\sqrt{n}}{2\sqrt{2\pi}\Phi(-b)} \frac{1}{(j-1)^{3/2}} e^{-b^2 n/(2j)} \\ \le \frac{b(b+\sqrt{b^2+4})}{4} \frac{\sqrt{n}}{(j-1)^{3/2}} e^{-\frac{b^2}{2}\left(\frac{n}{j}-1\right)}$$

The proof of the second inequality is analogous.

Proof of B.VI. It suffices to prove that $\frac{d}{dx}f(b,x) \ge 0$ for $b \ge 1$. See that

$$\begin{aligned} \frac{d}{dx}f(b,x) &= be^{b^2/2} \frac{d}{dx} \frac{e^{-b^2/(2x)}}{\sqrt{1-x}x^{3/2}} \\ &= \frac{be^{b^2/2}}{(1-x)x^3} \left(\frac{b^2}{2x^2}e^{-b^2/(2x)}\sqrt{1-x}x^{3/2} - e^{-b^2/(2x)}\left(-\frac{x^{3/2}}{2\sqrt{1-x}} + \frac{3}{2}\sqrt{x(1-x)}\right)\right) \\ &= \frac{be^{b^2/2(1-1/x)}}{2(1-x)^{3/2}x^{7/2}} \left(b^2(1-x) + x^2 - 3x(1-x)\right) \\ &= \underbrace{\frac{be^{b^2/2(1-1/x)}}{2(1-x)^{3/2}x^{7/2}}}_{>0} \left(\underbrace{4x^2 - (b^2 + 3)x + b^2}_{=:g(x)}\right) \end{aligned}$$

Note that g(x) has at most one root when $b \in [1,3]$ thus $g(x) \ge 0$ for $b \in [1,3]$. Moreover, when b > 3, then $g'(x) = 8x - (b^2 + 3) < -1$ (for $x \in [0,1]$) thus g(x) is strictly decreasing for $x \in [0,1]$. From the observation that $g(0) = b^2 > 0$ and g(1) = 1 > 0 we conclude that g(x) is nonnegative on the interval [0,1] for $b \ge 1$ and thus $\frac{d}{dx}f(b,x) \ge 0$, when $b \ge 1$.

Proof of B. VII. We have that

$$f'(x) = \frac{-\phi(x) + \Phi(-x)x}{\phi(x)},$$

thus $f'(x) \leq 0$ iff $-\phi(x) + \Phi(-x) x \leq 0$, which is equivalent to Result B.I.

Proof of B. VIII. See that

$$f'(x) = \frac{\Phi(-x) - x\phi(x) + x^2\Phi(-x)}{\phi(x)},$$

thus $f'(x) \ge 0$ iff $\frac{\Phi(-x)}{\phi(x)} \ge \frac{x}{1+x^2}$, which is an implication of the lower bound from result B.III.

Proof of B.IX. It is easy to see that $\lim_{t\to 0^+} f(t) = 0$. To see that $\lim_{t\to 1^-} f(t) = \frac{2\Phi(-b)}{b\phi(b)}$ we expand $\log\left(\Phi(-b/\sqrt{t})\right)$ in a series around $t_0 = 1$ and obtain

$$\log\left(\Phi(-b/\sqrt{t})\right) = \log\left(\Phi(-b)\right) + \frac{b\,\phi(b)}{2\Phi(-b)}(t-1) + o(t-1)$$

Thus

$$\lim_{t \to 1^{-}} f(t) = \lim_{t \to 1^{-}} \frac{1 - t}{\frac{b \phi(b)}{2\Phi(-b)}(1 - t) + o(t - 1)} = \frac{2 \Phi(-b)}{b \phi(b)}$$

To prove that f is increasing we study the first derivative. For $t \in (0, 1)$:

$$\frac{d}{dt}f(t) = \frac{-\log\left(\frac{\Phi(-b)}{\Phi(-b/\sqrt{t})}\right) + \frac{(1-t)\Phi(-b/\sqrt{t})\Phi(-b)}{\Phi(-b)} \cdot \frac{bt^{-3/2}}{2\Phi(-b/\sqrt{t})^2}\phi(-b/\sqrt{t})}{\left(\log\left(\Phi(-b)\right) - \log\left(\Phi(-b/\sqrt{t})\right)\right)^2} \\
= \frac{\log\left(\frac{\Phi(-b/\sqrt{t})}{\Phi(-b)}\right) + \frac{b(1-t)}{2t^{3/2}} \cdot \frac{\phi(-b/\sqrt{t})}{\Phi(-b/\sqrt{t})}}{\left(\log\left(\Phi(-b)\right) - \log\left(\Phi(-b/\sqrt{t})\right)\right)^2} \tag{27}$$

Due to Result B.VII we have the lower bound

$$\frac{\phi(-b/\sqrt{t})}{\Phi(-b/\sqrt{t})} \ge \frac{\phi(-b)}{\Phi(-b)}$$

and thus the numerator of the fraction in (27) can be bounded from below by the function $g: (0,1) \to \mathbb{R}$ defined as below:

$$g(t) := \log\left(\frac{\Phi(-b/\sqrt{t})}{\Phi(-b)}\right) + \frac{b(1-t)}{2t^{3/2}} \frac{\phi(b)}{\Phi(-b)}$$

Notice that $g(t) \ge 0$ implies $\frac{d}{dt}f(t) \ge 0$ which is exactly what we want to establish. For the remainder of the proof we show that g(t) is non-negative. Since $\lim_{t\to 0^+} g(t) = +\infty$ and g(1) = 0, it suffices to show that g'(t) is monotone (non-increasing). We study the first derivative

$$g'(t) = \frac{b}{2t^{3/2}} \frac{\phi(b/\sqrt{t})}{\Phi(-b/\sqrt{t})} + \frac{b}{4t^{3/2}} \frac{\phi(b)}{\Phi(-b)} - \frac{3b}{4t^{5/2}} \frac{\phi(b)}{\Phi(-b)}$$
$$= \frac{b^2}{4t^2} \left(2 \frac{\frac{\sqrt{t}}{b}\phi(b/\sqrt{t})}{\Phi(-b/\sqrt{t})} + \left(t^{1/2} - 3t^{-1/2}\right) \frac{\frac{1}{b}\phi(b)}{\Phi(-b)} \right)$$
$$\leq \frac{b^2}{4t^2} \left(2 \frac{\frac{\sqrt{t}}{b}\phi(b/\sqrt{t})}{\Phi(-b/\sqrt{t})} - 2 \frac{\frac{1}{b}\phi(b)}{\Phi(-b)} \right) \leq 0,$$

where the last inequality is a consequence of the application of Result B.VIII, that is

$$t \longmapsto \frac{\frac{\sqrt{t}}{b}\phi(b/\sqrt{t})}{\Phi(-b/\sqrt{t})}$$

is an increasing function of t.

Acknowledgments. This work is part of the research programme 'Rare Event Simulation for Climate Extremes' with grant number 657.014.033, which is (partly) financed by the Netherlands Organisation for Scientific Research (NWO). Michel Mandjes' research is partly funded by the NWO Gravitation Programme NETWORKS, grant number 024.002.003.

References

- [Adler, 1990] Adler, R. J. (1990). An introduction to continuity, extrema, and related topics for general Gaussian processes. *Lecture Notes-Monograph Series*, pages i–155.
- [Adler et al., 2012] Adler, R. J., Blanchet, J. H., and Liu, J. (2012). Efficient Monte Carlo for high excursions of Gaussian random fields. *The Annals of Applied Probability*, 22(3):1167–1214.
- [Alili et al., 2005] Alili, L., Patie, P., and Pedersen, J. L. (2005). Representations of the first hitting time density of an Ornstein-Uhlenbeck process. *Stochastic Models*, 21(4):967–980.
- [Asmussen et al., 1995] Asmussen, S., Glynn, P., and Pitman, J. (1995). Discretization error in simulation of one-dimensional reflecting Brownian motion. *The Annals of Applied Probability*, pages 875–896.
- [Broadie et al., 1997] Broadie, M., Glasserman, P., and Kou, S. (1997). A continuity correction for discrete barrier options. *Mathematical Finance*, 7(4):325–349.
- [Doucet, 2010] Doucet, A. (2010). A note on efficient conditional simulation of Gaussian distributions. Departments of Computer Science and Statistics, University of British Columbia.
- [Feller, 2008] Feller, W. (2008). An introduction to probability theory and its applications, volume 2. John Wiley & Sons.
- [Genz and Bretz, 2009] Genz, A. and Bretz, F. (2009). Computation of Multivariate Normal and t Probabilities, volume 195. Springer Science & Business Media.
- [Giles, 2008] Giles, M. B. (2008). Multilevel Monte Carlo path simulation. Operations Research, 56(3):607–617.
- [Li and Liu, 2015] Li, X. and Liu, J. (2015). Rare-event simulation and efficient discretization for the supremum of Gaussian random fields. Advances in Applied Probability, 47(3):787–816.
- [Mörters and Peres, 2010] Mörters, P. and Peres, Y. (2010). *Brownian Motion*, volume 30. Cambridge University Press.
- [Szarek and Werner, 1999] Szarek, S. J. and Werner, E. (1999). A nonsymmetric correlation inequality for gaussian measure. *Journal of Multivariate Analysis*, 68(2):193–211.