# Collaborative Descriptors: Convolutional Maps for Preprocessing

Hirokatsu Kataoka, Yutaka Satoh AIST

{hirokatsu.kataoka, yu.satou}@aist.go.jp

Kaori Abe AIST, Tokyo Denki University

abe.keroko@aist.go.jp

Akio Nakamura Tokyo Denki University

nkmr-a@cck.dendai.ac.jp

### Abstract

The paper presents a novel concept for collaborative descriptors between deeply learned and hand-crafted features. To achieve this concept, we apply convolutional maps for pre-processing, namely the convolutional maps are used as input of hand-crafted features. We recorded an increase in the performance rate of +17.06% (multiclass object recognition) and +24.71% (car detection) from grayscale input to convolutional maps. Although the framework is straight-forward, the concept should be inherited for an improved representation.

### **1. Introduction**

Neural networks computationally mirror the architecture of the human brain. Recent architectures have been made deeper in order to provide higher-level representations of object. Especially in computer vision, deep convolutional neural networks (DCNN) are becoming increasingly widely used for image recognition and object detection. Representative deep models such as VGGNet [5] have been proposed in the field of computer vision.

The use of neural net and hand-crafted feature is repeated in the computer vision field (see Figure 1). The suggestive knowledge motivates us to study an advanced handcrafted feature after the DCNN in the recent  $3^{rd}$  AI. We anticipate that the hand-crafted feature should collaborate with deeply learned parameters since an outstanding performance is achieved with the automatic feature learning.

In the paper, we present a novel concept for collaborative descriptors which jointly work both DCNN and handcrafted feature. We apply convolutional maps for preprocessing as a first implementation. The framework is simple, but it is effective for recognition tasks. We di-




Figure 1. The  $1^{st}$ ,  $2^{nd}$  and  $3^{rd}$  AI booms and winters:  $(1^{st}$  boom) perceptron,  $(1^{st}$  winter) edge/line detection,  $(2^{nd}$  boom) neocognitron,  $(2^{nd}$  winter) HOG/SIFT/BoF/SVM,  $(3^{rd}$  boom [now]) deep learning. Here we anticipate a next framework after  $3^{rd}$  AI.

rectly access the convolutional maps in order to improve the performance rate of hand-crafted features. We try to evaluate several hand-crafted features such as scale invariant feature transform (SIFT) and bag-of-words (BoW) [2] (object recognition) and higher-order local autocorrelation (HLAC) [4] (car detection). Then, the recognition rates for all hand-crafted features are compared using convolutional maps and grayscale images that have the same settings for the image description.

### 2. Convolutional maps for preprocessing

Here, we introduce a framework for combining convolutional maps and hand-crafted features. Figure 2 shows the process for using convolutional maps as a preprocessor. We employ hand-crafted features, namely SIFT+BoW [2] and HLAC [4].

Given a convolutional map  $M_k$  with VGG [5] for kernel k, our goal is to extract a feature vector V from the map and define a classification label L as a function of SVM,  $L = f_{svm}(V)$ . We use VGGNet to create convolutional maps.

The  $2^{nd}$  max-pooling layer is used as a convolutional map that contains the  $56 \times 56 \times 128$  feature map. We can handle 128 maps with dimensions of  $56 \times 56$  [pixel]. The patch and kernel sizes are suitable for balanced feature ex-




Figure 2. Framework for the proposed method

traction.

We can obtain a convolutional map  $M^{conv}$  and maxpooling map  $M^{mp}$  for kernel k from input map M as below:

$$M_k^{conv} = \sum_x^X \sum_y^Y f_{kxy} M_{xy} + b_{kxy}$$
(1)

$$M_k^{mp} = \max_{ij} M_{ijk}^{conv} \tag{2}$$

where f is a filter and b is a bias in CNN. x, y, i, j are the indices of the two-dimensional map. Hereafter, the  $2^{nd}$  maxpooling layer  $M^{mp}$  is the input image.

### **3. Results**

Comparisons of the hand-crafted features from convolutional maps and grayscale images are shown in Figure 3 and Table 1, respectively. We used a support vector machine (SVM) as a two- or multi-class classifier.

SIFT+BoW was employed for the Caltech 101 dataset [3], since it is a kind of object categorization. According to Figure 3, the convolutional maps allow us to clearly distinguish between object classes. In the case of SIFT+BoW with convolutional maps, the codeword dictionary was shared across all 128 kernels. The dimension of the vector was 1,000, even when using convolutional maps. SIFT+BoW with convolutional maps (rate: 58.28%) was +17.06% better than the SIFT+BoW for the grayscale image (rate: 41.22%) on the Caltech 101 dataset. The results show that the use of preprocessing gives a perspective for the learning-based preprocessing with CNN. Although the CNN architecture is based on the ImageNet pre-trained model, a more sophisticated model such as fine tuning with objective data may improve preprocessing.

HLAC was applied to the UIUC cars dataset [1]. The HLAC setting in convolutional maps was used to extract 25 dimension features per learned kernel, therefore we can extract a 25 [dim]  $\times$  128 [kernel] = 3,200 [dim] HLAC feature from an image. Table 1 shows the proposed setting (98.82%) performed better than the conventional grayscale setting (74.11%). We get a +24.71% improvement through using the convolutional maps. The preprocessing of HLAC usually requires binarization; however, we can extend this to a combination of convolution and binarization with convolutional maps.

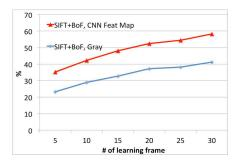


Figure 3. Recognition rate for the Caltech 101 dataset

Table 1. Recognition rate for the UIUC cars dataset	
Approach	%
HLAC, Grayscale	74.11
HLAC, ConvMaps	98.82

The convolutional maps allow us to improve the expressiveness of the feature vector. The next step will make use of convolutional maps with well-organized approaches.

## 4. Conclusion

The paper presented a novel concept of collaborative descriptors which combine deep convolutional neural network (DCNN) into hand-crafted features. We assigned convolutional maps as a preprocessing. We recorded an increase in the performance rate of +17.06% and +24.71% for the Caltech101 and UIUC cars datasets, respectively.

In the future, we must adjust the parameters of the convolutional maps, hand-crafted features and their integration. This paper only considered old-fashioned features and datasets; however, the use of convolutional maps will likely result in even greater improvements in the performance rate when used in conjunction with more sophisticated features.

#### References

- S. Agarwal, A. Awan, and D. Roth. Learning to detect objects in images via a sparse, part-based representation. *IEEE Trans. on Pattern Analysis and Machine Intelligence (TPAMI)*, 286(11), 2004.
- [2] G. Csurka, C. R. Dance, L. Fan, J. Willamowski, and C. Bray. Visual categorization with bags of keypoints. ECCVW, 2004.
- [3] L. Fei-Fei, R. Fergus, and P. Perona. Learning generative visual models from few training examples: an incremental bayesian approach tested on 101 object categories. CVPR, 2004.
- [4] N. Otsu and T. Kurita. A new scheme for practical flexible and intelligent vision systems. IAPR Workshop on Computer Vision, 1988.
- [5] K. Simonyan and A. Zisserman. Very deep convolutional networks for large-scale image recognition. International Conference on Learning Representation (ICLR), 2015.