THE EFFECT OF HETEROGENEITY ON FINANCIAL CONTAGION DUE TO OVERLAPPING PORTFOLIOS

OPEOLUWA BANWO*1, FABIO CACCIOLI^{2,3}, PAUL HARRALD^2 and FRANCESCA MEDDA^1

¹QASER Laboratory, University College London, Gower Street ²Department of Computer Science, University College London, Gower Street ³Systemic Risk Centre, London School of Economics and Political Sciences, London, UK

Abstract

We consider a model of financial contagion in a bipartite network of assets and banks recently introduced in the literature, and we study the effect of power law distributions of degree and balance-sheet size on the stability of the system. Relative to the benchmark case of banks with homogeneous degrees and balance-sheet sizes, we find that if banks have a power-law degree distribution the system becomes less robust with respect to the initial failure of a random bank, and that targeted shocks to the most specialised banks (i.e. banks with low degrees) or biggest banks increases the probability of observing a cascade of defaults. In contrast, we find that a power-law degree distribution for assets increases stability with respect to random shocks, but not with respect to targeted shocks. We also study how allocations of capital buffers between banks affects the system's stability, and we find that assigning capital to banks in relation to their level of diversification reduces the probability of observing cascades of defaults relative to size based allocations. Finally, we propose a non-capital based policy that improves the resilience of the system by introducing disassortative mixing between banks and assets.

1 Introduction

Financial institutions are increasingly diversifying their balance sheet across several asset classes in order to reduce the idiosyncratic component of their portfolio risk. This has led to increased global connectivity in the portfolio holdings across several institutions (Battiston et al. 2012; Josselin Garnier et al. 2013). However, recent studies including (P. Gai and Kapadia 2010; May and Nimalan Arinaminpathy 2010; N. Arinaminpathy et al. 2012; Caccioli et al. 2014; Caccioli et al. 2012; Nier et al. 2007) have shown that while increased interconnectivity can help diversify risk across the system, it also serves

^{*}opeoluwa.banwo.13@ucl.ac.uk

as a contagion propagating and amplification mechanism whenever a crisis is underway. This was partly the reason American International Group (AIG) was bailed out during the financial crisis as many of the biggest financial institutions had become exposed to it via derivative contracts (Scott 2012, provides more details). Financial institutions are connected directly via inter-institutional lending (e.g. interbank and repo transactions) and also indirectly through similar asset investments such as connections arising from overlapping portfolios. While the former has drawn the most attention from studies focusing on the role of counterparty and roll-over risks in propagating contagion (Caccioli et al. 2012; P. Gai and Kapadia 2010; Prasanna Gai et al. 2011; N. Arinaminpathy et al. 2012; May and Nimalan Arinaminpathy 2010), academics and policymakers have only recently begun paying close attention to the systemic risk posed by indirect connections associated with overlapping portfolios (Caccioli et al. 2014; Huang et al. 2013).

These connections provide a contagion channel for the propagation of mark-to-market portfolio losses to one or more financial institutions due to depression in asset prices resulting from fire sales by a distressed institution holding the same assets. In some cases, these losses may be sufficient to cause additional institutions to become distressed thereby resulting in more rounds of asset fire sales and further depression in asset prices. The 2007 quant crisis, for instance, was caused by a similar scenario in which the fire sales liquidation of the portfolio of one equity hedge fund depressed prices of assets held by other funds causing them to embark on additional rounds of selling which depressed asset prices even further and resulted in large portfolio losses (see Khandani and Lo 2007, for an elaborate discussion). The existing literature on overlapping portfolios have only considered bank interlinkages arising from a single asset class (Cifuentes et al. 2005; Nier et al. 2007; P. Gai and Kapadia 2010; N. Arinaminpathy et al. 2012). However, (Caccioli et al. 2014) have recently generalised the fire sales model introduced in (Cifuentes et al. 2005) to the case of many assets. They characterised the stability of the financial system in terms of its structural properties including average degree, market crowding, leverage and market impact using a bipartite financial network model in which the contagion channel is formed through local portfolio overlaps between banks with homogeneous degrees.

However, their approach relies on the assumption of homogeneity in the degrees and sizes of all banks which may not necessarily be the case. In fact recent empirical studies (Guo et al. 2015; Braverman and Minca 2014; Marotta et al. 2015; Masi and Gallegati 2012) show that real financial networks of common portfolio holdings and balance sheet size distributions deviate from this assumption. Specifically, they provide evidence of a power law in these distributions. Following this findings, we generalise the approach in (Caccioli et al. 2014) to account for power law in the degrees and sizes of banks. We refer to banks with low degrees as specialised while those with high degrees are said to be diversified. In this way, we are able to distinguish between the systemic risk contribution of different categories of banks ranging from very specialised to very diversified banks. Furthermore, we studied the effectiveness of various regulatory capital policy models guided by the intuition developed from the systemic risk contribution of the different types of banks. We then investigated the possibility of improving the system's stability

by introducing structural correlation into the network without imposing new capital requirements. Finally, we characterise the stability response of the system with respect to leverage.

The model used for our simulations belongs to the same class of contagion mechanisms used extensively in the literature of counterparty network models (Nier et al. 2007; Upper 2011; P. Gai and Kapadia 2010). In a nutshell, the system is exogenously perturbed and the resulting impact is recursively propagated through the network until no new default is observed. This feedback mechanism is essentially driven by asset devaluations based on a market impact function that revalues an asset with respect to its traded volume (Bouchaud and Cont 1998; Bouchaud et al. 2009). Our goal is to understand the impact of heterogeneity in the portfolio structure of banks on financial contagion due to overlapping portfolios. As such, we abstract from strategic processes used by banks in choosing a particular portfolio structure as in (Wagner 2011), who shows using a microfounded model that in equilibrium the risk of joint liquidation motivates investors towards heterogeneous portfolio configurations. Moreover, the mechanistic approach we consider keeps the model general enough for stress testing real financial systems by calibrating the model. We further assume passive portfolio management so as to keep the dynamics simple (i.e. banks do not deleverage or rebalance their portfolios during a crisis). In this sense, a bank's portfolio remains fixed until it becomes liquidated whenever it defaults. This assumption can be justified from the fact that most financial markets are illiquid relative to the positions held by large institutions such that whenever a crisis is underway, banks usually have insufficient time to deleverage until they become insolvent (see Caccioli et al. 2014, for an elaborate discussion).

Our stress tests reveal that heterogeneous bank degrees and sizes make the system more unstable relative to the homogeneous benchmark case with respect to random shocks but not with respect to targeted shocks. In contrast, heterogeneity in asset concentrations makes the system more resilient to random shocks but not with respect to targeted shocks. We then proceeded to study possible capital policy models guided by these results and find that a regulatory policy that assigns capital to the most specialised banks performs better than random assignments when the average degree is high. Moreover, diversification is a more significant factor than size in improving the financial system's resilience with capital based policies. The insights we develop can be used to address one of the major drawbacks of the Basel accords in ignoring the role of diversification for setting capital requirements (CEBS 2010). An example is the risk weighted capital requirement framework which is heavily criticised for providing banks with incentives to concentrate in low risk asset classes such as interbank loans, sovereign debt etc. which not surprisingly turned out to be at the centre of the 2007 financial crisis (Blundell-Wignall and Atkinson 2012). Finally, we investigated the possibility of improving financial stability with a non-capital based policy that imposes a particular configuration in the bipartite network and find that disassortative mixing (i.e. connecting the most specialised banks with the most concentrated assets) increases the stability of the system.

The rest of this paper is organised as follows. In the next section, we outline the main

features of the model. In section 3, we explore the stability impact of heterogeneous network topology and balance sheet sizes. section 4 provides insights on the effectiveness of capital based policies and proposes a non-capital based policy by introducing structural correlations into the bipartite network. In section 5, we study the impact of leverage on our model. Finally, a summary of our findings is presented in section 6.

2 The Model

2.1 Network

As in (Caccioli et al. 2014), we consider a bipartite network of a financial system consisting of N banks and M assets as shown in Figure 1. A link from bank i to asset j implies that j constitutes part of the portfolio of bank i. We define k_i as the degree (i.e. the total number of links) of bank i. Hence, the average bank degree is defined as:

$$\mu_b = \frac{1}{N} \sum_{i=1}^{N} k_i \tag{1}$$

Similarly, we can define the average degree of the assets as:

$$\mu_a = \frac{1}{M} \sum_{j=1}^{M} l_i \tag{2}$$

Where, l_j is the number of banks holding asset j in their portfolio. It is the case that the number of links emanating from both sides of the bipartite network must be equal i.e. $\mu_b N = \mu_a M$. Thus, we have that $\mu_b = \mu_a$ whenever N = M.

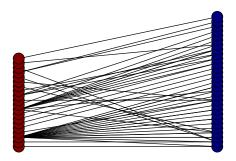


Figure 1: A Heterogeneous bipartite financial network. Banks are depicted in red circles while assets are shown in blue. The links of the banks follows a power law distribution

2.2 Balance sheet structure

A typical bank's portfolio in the network discussed above consist of investments in non-liquid assets (e.g. shares in stocks) and liquid assets (e.g. cash). Figure 2 depicts the general structure of a bank's balance sheet. We have defined a bank's proportion of liquid

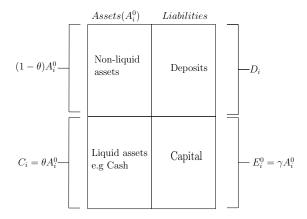


Figure 2: A typical bank's balance sheet structure. The bank holds a fixed amount of its asset in the form of cash, which value is assumed to remain fixed throughout the simulation for the purpose of simplicity.

assets and initial capital as 20% and 4% of its total assets respectively for consistency with previous work (Caccioli et al. 2014; P. Gai and Kapadia 2010). Moreover, reports in (Upper 2011) suggest that the capital structure of banks in advanced economies typically conforms with this configuration. We define the total asset of bank i at any time t is defined as:

$$A_i^t = \sum_{i=1}^{M} Q_{ij} p_j^t + C_i$$
 (3)

Where Q_{ij} denotes the number of shares of stock j held by bank i, p_j^t is the price of stock j at time t defined as:

$$p_j^t = p_j^{t-1} f_j(x_j^t) \tag{4}$$

Where x_j^t denotes the quantity of asset j sold at time t The capital (equity) of bank i at time t is given as:

$$E_i^t = A_i^t - D_i (5)$$

In the model, a bank is declared insolvent whenever its initial capital endowment E_i^0 is completely eroded due to losses incurred from the depreciation of its asset values. Hence, we define the solvency condition for a bank i as:

$$A_i^0 - \sum_{j=1}^M Q_{ij} p_j^t - C_i \le E_i^0 \tag{6}$$

We can also express the solvency condition for bank i as a condition on its initial leverage defined as $\lambda_i = A_i^0/E_i^0$ i.e.

$$\lambda_i \le \frac{\sum_{j=1}^M Q_{ij} p_j^t + C_i}{E_i^0} + 1 \tag{7}$$

Hence, leverage is a necessary condition for a bank to fail since an unleveraged bank i.e. $(\lambda_i = 1)$ would always satisfy Equation 6.

2.3 Contagion mechanism

A typical simulation in our model follows the sequence enumerated below:

- Step 1. Exogenously shock the system at time step t=0
- Step 2. Check banks for solvency condition as in Equation 7 at each successive time steps t = 1, 2, ...
- Step 3. Liquidate the portfolios of any newly bankrupt banks and re-compute asset prices 1
- Step 4. Terminate the simulation when no new default(s) occurs between successive time steps.

This dynamics is captured by the flowchart depicted in Figure 3

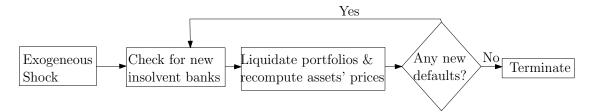


Figure 3: Flowchart representation of the contagion mechanism. A Bank is only declared bankrupt whenever it becomes insolvent.

2.3.1 Exogenous shocks

We consider two kinds of initial shocks: random and targeted shocks. In a random shock, a bank or asset is randomly selected and exogenously perturbed while a specific kind of bank or asset is perturbed in the case of a targeted shock.

¹In order to keep the model simple, we assume that the liquidated assets are traded with parties outside the banking system.

2.3.2 Market impact

We assume a market impact function of the form $f_j(x_j) = e^{-\alpha x_j}$ as in (P. Gai and Kapadia 2010; N. Arinaminpathy et al. 2012; Cifuentes et al. 2005) such that x_j is the liquidated fraction of asset j. The price of asset j is then updated according to the rule: $p_j \to p_j f_j(x_j)$. As in (P. Gai and Kapadia 2010; Nier et al. 2007; Caccioli et al. 2014), we set $\alpha = 1.0536$ such that the liquidation of 10% of an asset results in a 10% price drop in the asset's value.

2.3.3 Systemic stability

We characterise the stability of the financial system in terms of the systemic risk posed by an exogenous shock. We define systemic risk as the probability that contagion occurs. In the context of our model, contagion is said to occur only when the number of cascading defaults resulting from an exogenous shock exceeds a critical threshold ϕ . We define ϕ as 5% of the total number of banks in the system for consistency with previous work on financial contagion (P. Gai and Kapadia 2010; Caccioli et al. 2014).

3 Stability Analysis

The existing literature on financial contagion due to overlapping portfolios have only considered banks with homogeneous (i.e. similar) degrees and sizes (see Caccioli et al. 2014; Cifuentes et al. 2005), for instance, (Caccioli et al. 2014) consider a homogeneous financial network using an Erdős-Rényi bipartite networks. However recent empirical studies by (Guo et al. 2015; Braverman and Minca 2014; Marotta et al. 2015; Masi and Gallegati 2012) have shown that real portfolio networks are far removed from such distributions. In particular, they show the existence of a power law in the degree distributions in a network of overlapping portfolios similar to the observations reported in (Boss et al. 2004; Caccioli et al. 2015) for counterparty networks.

3.1 Heterogeneous bank degrees

In this paper, we desire to investigate the stability impact of heterogeneity in the degree of banks. As such, we consider a heterogeneous bipartite financial networks where the degrees of banks are generated according to a power law distribution i.e. $P(k) \propto k^{-\gamma}$ with $\gamma = 2.5$. Each bank then forms a link with a random asset until it reaches its generated degree such that no bank is linked to an asset more than once. This link formation approach implies that the number of links of the assets follows a Poisson distribution since every asset has the same probability of being selected. A bank's degree can be interpreted as its level of diversification since it denotes the number of different investments of the bank. We have used the term specialised bank to mean a bank with focused investments in contrast to a bank holding a diversified portfolio. Our focus here lies in understanding the systemic risk contribution of different types of banks ranging from very specialised to very diversified banks without mixing in the influence

of size. This approach mandates an assumption of the same balance sheet sizes across all banks.

In the left panel of Figure 4, we plot the probability of contagion as a function of μ_b when a random bank fails. We compare the unstable region for the system with heterogeneous bank degrees relative to the homogeneous case. We find that the unstable region is wider in the heterogeneous system. The right panel of Figure 4 shows that this observation is independent of the kind of exogenous shock. In particular, we plot the contagion probability for the case when an asset is randomly devalued and still find that heterogeneity in banks' degree results in greater instability. The existence of a wider un-

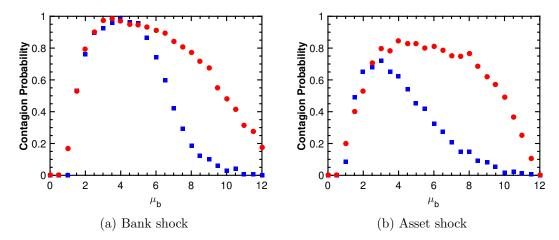


Figure 4: Left Panel: Contagion probability as a function of μ_b for the case when a random bank fails. Red circles: system with heterogeneous bank degrees. Blue squares: system with homogeneous bank degrees. Right Panel: Contagion probability as a function of μ_b for the case when a random asset is devalued. Contagion is worse in the heterogeneous system irrespective of the kind of exogenous shock. Result refer to 1000 simulations for N = M = 1000

stable region in the heterogeneous system can be understood by observing that contrary to the homogeneous case, the heterogeneous system is characterized by a few highly diversified banks and many specialized banks. Hence, the probability that a specialized bank is hit from the initial shock is relatively higher. Consequently, specialised banks induce higher devaluations on their assets since they hold large amounts of these assets.

However, this result is in contrast to general reports in the complex networks literature in which heterogeneous network topology has been shown to create more stability, for instance, (Caccioli et al. 2012) show that heterogeneity in a counterparty network creates a more robust system relative to the homogeneous case. The reason for this lies in the fact these previous works have considered a network of direct bilateral exposures between the heterogeneous agents such that the few hubs (i.e. the most connected) nodes become the most systemically relevant whereas the specialised nodes are the most systemically relevant in this case due to the fact that they concentrate their investments in specific assets and thereby carry higher liquidation risk. This result sheds

some light to why specialised institutions like mortgage banks, building and loan associations, specialist funds etc. who hold significant amounts of specific assets should be considered systemically important as the fire sales of these assets conditional on their default may have devastating impacts on asset prices. Moreover, this finding provides further credence to the conjecture given by Andrew Haldane, the Bank of England's Chief Economist, in one his speeches that the "rapid growth in specialist funds potentially carry risk implications, both for end-investors and for the financial system as a whole" (Haldane 2014). Furthermore, (Wagner 2011) also suggests imposing higher diversity requirements on portfolio holdings of financial institutions with high liquidation risk relative to those with low risk.

In Figure 5, we show the impact of targeted shocks on the stability of the system. We plot the probability of contagion as a function of μ_b when the initial shock is aimed at specific banks. We find that the unstable region is widest when any of the top 5% most specialised banks is hit while targeted shocks on any of the top 5% diversified banks results in the smallest unstable region. This can be understood from the fact that banks hold lesser amounts of specific assets with increasing degrees since we assume here that all banks are endowed with the same asset sizes. Hence, targeting shocks at the most diversified banks would effectively close the fire-sale contagion channel quicker since only small amounts of assets would be sold, which implies lower price devaluation than the case when banks are randomly perturbed. However, the reverse is observed when shocks are directed at the most specialised banks since they hold significant amounts of specific assets and thereby carry higher liquidation risk. We refer to these banks as "Too Specialised To Fail" (TSTF).

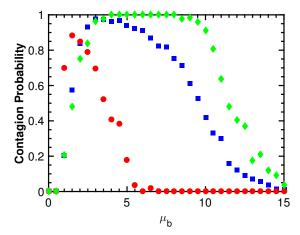


Figure 5: Contagion probability as a function of μ_b when banks have heterogeneous degrees. Blue squares: contagion probability when a random bank fails. Green diamonds: contagion probability when shocks are targeted at the most specialised banks. Red circles: contagion probability when shocks are targeted at only the most diversified banks. The region where contagion occurs is widest when specialised banks are targeted. Result refer to 1000 simulations for N = M = 1000

3.2 Heterogeneous asset concentration

In the previous section, we introduced heterogeneity into the distribution of the banks' degrees and the number of banks holding each asset is homogeneous. In this section, we turn our attention to the case when the distribution of the number of banks holding each asset class is heterogeneous and the degree distribution of banks is homogeneous. We follow the approach of the previous section and assume a power law distribution in the asset concentrations. An asset's concentration can be interpreted as the preference of banks towards that asset class. Our aim is to study how this preference structure affects the stability of the entire system.

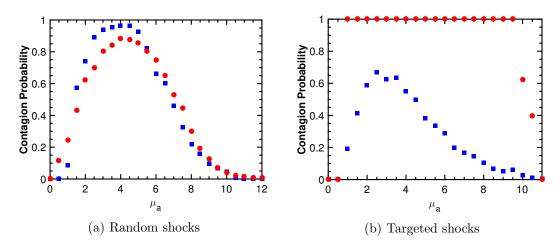


Figure 6: Left Panel: Contagion probability as a function of μ_a for homogeneous and heterogeneous distributions of asset concentrations. Blue squares: system with homogeneous asset concentrations. Red circles: system with heterogeneous asset concentrations. A random bank fails in both cases. Introducing heterogeneity into the distribution of asset concentrations results in a more robust system. Right Panel: Targeted shocks on a system with heterogeneous asset concentrations. Targeting concentrated assets amplifies contagion probability. Result refer to 1000 simulations for N = M = 1000

In the left panel of Figure 6, we plot the probability of contagion as a function of average asset concentration for the case when a random bank fails. In contrast to the results observed for heterogeneous bank degrees, we find that introducing heterogeneity in the concentration of the assets produces a more robust system relative to the homogeneous system. This can be understood from the fact that the probability than a highly concentrated asset is perturbed is relatively low since the scale free network comprises very few concentrated assets and many less concentrated (i.e. isolated) ones. This effectively reduces the unstable region since fewer banks are affected by contagion.

The right panel of Figure 6 shows the stability impact of aiming initial shocks at any of the top 5% most concentrated assets. As expected, targeting initial shocks at these highly concentrated assets has the effect of amplifying contagion since more banks' portfolios are negatively affected by the initial asset devaluation. However, the width

of the unstable region is essentially the same as in the homogeneous system. This is so because as soon as banks reach a critical average degree they become resilient to contagion irrespective of the kind of shock on the asset side.

3.3 Heterogeneous bank sizes

In the previous sections, we assumed that all banks have the same balance sheet sizes in order to separate the influence of size from diversification. However, empirical evidence in the literature clearly suggest that banks also have largely heterogeneous sizes (Boss et al. 2004). For instance, a recent data analysis by SNL Financial shows that the top 5 biggest banks have 44% of the total assets held by banks in the U.S. (Schaefer 2014). Our aim in this section is to study the impact of this kind of heterogeneity in the size distribution of banks on the stability of the financial system. To do this, we model the bank sizes according to a power law distribution i.e. $P(A) \propto A^{-\gamma}$ resulting in the creation of a few banks with significantly larger asset sizes than most banks whilst abstracting from the influence of diversification by assuming a Poisson degree distribution.

In the left panel of Figure 8, we plot the probability of contagion as a function of μ_b for the case of random bank shocks. We find that contagion halts much faster when banks have homogeneous sizes relative to the heterogeneous case. The following argument provides an intuition to why this is the case. In the heterogeneous system, the fire sales impact on asset prices is more severe whenever any of the large banks are hit as these banks hold significant amounts of their assets relative to the entire system since we have assumed a Poisson degree distribution. This effectively shifts the critical threshold for which contagion is no longer possible to the right.

The right panel shows the contagion probability as a function of μ_b for the case of initial shocks to specific banks. We observe that the system is significantly more unstable when exogenous shocks are targeted at any of the top 5% biggest banks but more stable when the shocks are targeted at any of the top 5% smallest banks. This follows from the fact that big banks hold comparatively larger amounts assets for each value of μ_b relative to other banks, which implies that targeting shocks at them would cause higher devaluations of the asset classes they hold, effectively fuelling the contagion mechanism that leads to a wider unstable region. We refer to these banks as "Too Big To Fail" (TBTF).

In summary, the findings of the stress tests conducted in section 3 are the following:

- (i) Introducing heterogeneity in the degrees of banks exacerbates the fragility of the system to random shocks in contrast to (Caccioli et al. 2012; P. Gai and Kapadia 2010) who show that a scalefree counterparty network results in a more robust system with respect to random shocks. We find that this result is independent of the type of exogenous shock (i.e. bank or asset shock). Furthermore, we find that targeting the most specialised banks makes the system more unstable.
- (ii) Heterogeneity in asset concentrations improves the resilience of the system to random shocks in contrast to heterogeneous bank degrees. Moreover, targeting highly

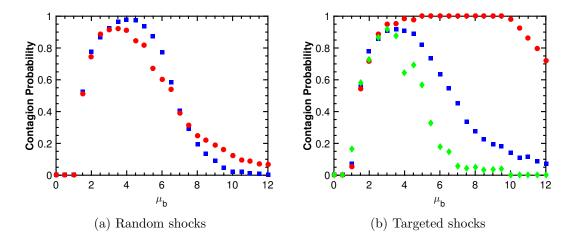


Figure 7: Left Panel: contagion probability as a function of μ_b for homogeneous and heterogeneous distribution of banks' sizes. Blue squares: system with similar balance sheet sizes. Red circles: system with heterogeneous balance sheet sizes. The system is subject to random bank failures in both cases. Contagion probability is wider in the heterogeneous system relative to the homogeneous case. Right Panel: Targeted shocks on a system with heterogeneous distribution of banks' balance sheet sizes. Blue squares: contagion probability when a random bank is perturbed. Red circles: contagion probability when shocks are targeted at the biggest banks. Green diamonds: contagion probability when shocks are targeted at the smallest banks. Targeting shocks at the biggest bank results in the widest unstable region. Result refer to 1000 simulations for N = M = 1000.

- concentrated assets increases the probability of contagion, however the average degree threshold where contagion dies out is effectively unchanged.
- (iii) Cascading default is halted slightly faster when banks have homogeneous sizes relative to the heterogeneous case and is greater when exogenous shocks are targeted at the biggest banks.

4 Policy Impact Analysis

The 2007-2009 financial crisis has precipitated calls for higher regulatory capital requirements for banks. Although higher capital requirements can improve financial stability, they however carry some implicit costs ² namely reduced profitability for banks and higher lending cost which may have a negative impact on social welfare (IMF 2016; Bridges et al. 2014; Brooke et al. 2015). Hence, it is important that new regulatory capital requirements are assigned to banks in the way that gives the most stable configuration. To this end, we investigate how the intuition developed from the stress tests in section 3 can influence capital based regulatory policies. We then propose an alternative non-capital based policy by studying the structure of the bipartite network.

4.1 Capital based policy

Here, we compare the performance of possible capital policy models following the intuition developed in section 3. In each model, the same amount of capital χ is injected into the system. The difference in the policies lies in the way χ is distributed amongst the banks.

4.1.1 Targeted versus random

The stress tests done in section 3 suggests that the "Too Specialised To Fail" and "Too Big To Fail" banks are systemically important. Hence, it becomes interesting to ask if assigning capital requirements to only this group of banks can improve financial stability relative to targeting a random group of banks. We consider two kinds of targeted policies. In one, we assign the capital equally to only the top 5% most specialised banks and refer to this policy as T_S while in the second, which we call T_B , only the top 5% biggest banks are required to hold more capital. We model a random policy for the purpose of comparison. In the random policy, 5% of the banks are randomly selected and assigned additional capital requirements equally.

 T_S : We now investigate the stability impact of the T_S policy relative to the random policy as such we abstract away from the influence of size by assuming similar balance

²This is based on the assumption that Modigliani-Miller theorem does not hold, which essentially implies that a bank's capital structure does not affect profit or social welfare in an idealised world without frictions such as interest payments on debts, taxes, bankruptcy and agency costs (Franco Modigliani 1958).

sheet sizes across all banks. We show this comparison in left panel of Figure 8 by computing the ratio R of the contagion probability of both policies as a function of μ_b such that R=1 implies similar performance, R>1 means the T_S policy supersedes the random policy and R<1 implies that the T_S policy outperforms the random policy. We focus our analysis on only those regions where contagion occurs in both systems to avoid divisions by zero. The plot suggests that a policy that focuses on the most specialised banks results in greater stability relative to a random policy in the region with high values of μ_b , which is significant from a policy perspective because real world financial networks are more likely to be in this region.

The right panel of Figure 8 provides an insight to why the T_S policy outperforms the random policy. It shows the probability that a bank i with degree k_i defaults before the occurrence of contagion. The plot suggest that the specialised banks are the most likely to default before contagion occurs. As such, it is reasonable to conjecture that focusing the capital policy on these banks is more likely to increase the resilience of the system.

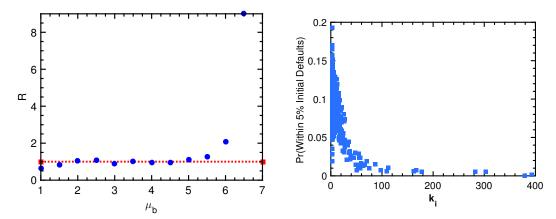


Figure 8: Left panel: Stability impact of T_S policy relative to the random policy for a system with heterogeneous bank degrees. Dotted line: comparison basis i.e. R=1. The T_S policy produces more stability relative to the random policy for high values of μ_b . Right panel: Probability that a bank i with degree μ_i defaults before contagion occurs. The most specialised banks have a greater chance of defaulting before contagion occurs.

 T_B : We now abstract from heterogeneous degrees and consider only heterogeneous sizes in order to study the stability impact of the T_B policy relative to the random policy. We show this comparison in left panel of Figure 9 by computing the ratio R of the contagion probability of both policies as a function of μ_b such that R=1 implies similar performance, R>1 means the T_B policy supersedes the random policy and R<1 implies that the T_B policy outperforms the random policy. The plot markers oscillate around 1 suggesting that a policy that focuses only on the biggest banks is not effective.

In order to understand why the T_B policy does not perform better than the random policy, we plot the probability that a bank i with size A_i defaults before the occurrence

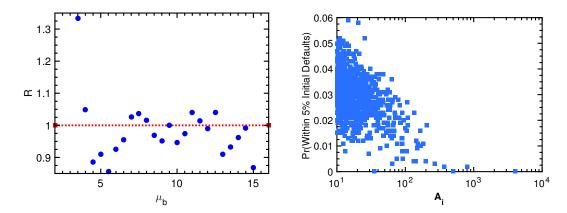


Figure 9: Left panel: Stability impact of T_B policy relative to the random policy for a system with heterogeneous bank sizes. Dotted line: comparison basis i.e. R = 1. The T_B policy appears to be ineffective relative to the random policy. Right panel: Probability that a bank i with size A_i (shown in log scale) defaults before contagion occurs. The biggest banks have a greater chance of defaulting before the occurrence of contagion.

of contagion in the right panel of Figure 9 and find that big banks have a smaller chance of failing before contagion occurs. This implies that allocating capital requirements to only these banks is likely to be ineffective in the context of this model.

4.1.2 Diversification versus size

In the previous section, we simplified the model in order to separate the impact of diversification and size. However, it is also interesting to ask which of the two factors namely diversification and size is the more significant factor for capital requirement policies. In order to facilitate this comparison, we introduce heterogeneity into the degrees and sizes of the banks. The diversification based policy we consider assigns capital requirements to banks based on their degrees such that banks with higher degrees are required to hold lesser capital i.e.

$$\epsilon_i = \frac{1/k_i}{\sum_i 1/k_i} \chi \tag{8}$$

Where, k_i denotes the degree of bank i. While the size based policy allocates capital requirements to banks based on the size of their balance sheets such that big banks are required to hold more capital i.e.

$$\epsilon_i = \frac{A_i}{\sum_i A_i} \chi \tag{9}$$

Where, A_i denotes the size of bank i. In Figure 10, we compare the stability impact of a diversification based policy relative to a size based policy by computing the ratio R of their respective contagion probabilities as a function of μ_b such that R=1 implies similar

performance, R > 1 means the diversification based policy supersedes the size based policy and R < 1 implies that the size based policy outperforms the diversification based policy. The figure suggests that assigning capital based on a bank's degree supersedes assignment based on size further confirming recent findings reported by Cai et al. 2012.

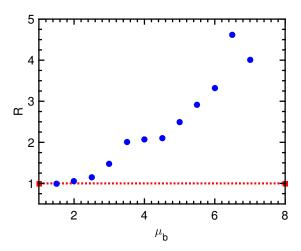


Figure 10: Stability impact of policy based on diversification relative to policy based on size as a function of μ_b for a system with heterogeneous sizes and degrees. Using banks' diversification levels as a proxy for assigning capital requirements is superior to using bank sizes.

4.2 Non-capital based policy

From a policy maker's perspective, it is interesting to ask if there is a network structure that improves systemic stability without imposing new capital requirements (see Thurner and Poledna 2013, for example)? We address this question by introducing some structural correlation into the bipartite network. In the subsequent paragraphs, we use the term "assortative network" for a bipartite network in which the most diversified banks hold the most widely held (i.e. concentrated) assets and "disassortative network" for one in which the most specialised banks hold the most widely held assets while the most diversified banks hold the least held assets. The correlated networks are generated based on the algorithm proposed in Noh 2007. The procedure essentially involves minimising a network cost function until a stationary state using Monte Carlos simulations. This cost function is defined as:

$$H(G) = -\frac{J}{2} \sum_{i,j=1}^{N} a_{ij} k_i k_j$$

$$a_{ij} \begin{cases} 0, & \text{if } i = j \\ 1, & \text{otherwise} \end{cases}$$

$$(10)$$

Where, $k_i = \sum_j a_{ij}$ and J denotes a control parameter for tuning the level of assortativity i.e. J < 0(J > 0) gives a disassortative (assortative) network respectively while J = 0 produces an uncorrelated network.

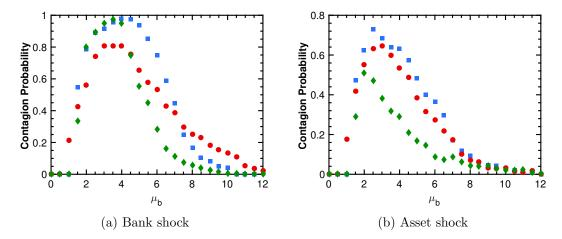


Figure 11: Left Panel: Contagion probability as a function of μ_b for different network correlation configurations subject to the initial failure of a random bank. Blue squares: Uncorrelated network. Red circles: Assortative network. Green diamonds: disassortative network. The disassortative network gives the most stable configuration, while the assortative network results in the most unstable system. Right Panel: Contagion probability as a function of μ_b for different network correlation configurations. Again, the disassortative network gives the most stable configuration.

In the left panel of Figure 11, we study the resilience of the system as a function of μ_b for the different network configurations for the case when a random bank fails. The right panel shows the same plot but for the case when a random asset is devalued. In both cases, we find that the disassortative network produces the most stable configuration. This is so because in a disassortative network, assets with high concentration are held by the most fragile banks (i.e. banks with low degrees). This implies that fire sales impact on the asset prices resulting from the default of any of these fragile banks would be minimal. However, in the assortative network, assets with low concentration degrees are held by these fragile banks, which implies that the fire sales resulting from their default would be much more severe thus leading to a wider unstable region. This result raises a question of whether it is possible to implement a structure of incentives that makes the bipartite network disassortative?

5 Impact of Leverage

We now study the joint role of leverage (i.e. λ) and average degree (i.e. μ_b) on the stability of our heterogeneous system. In Figure 12, we show that the existence of the critical leverage threshold for which contagion occurs with non-zero probability reported

in Caccioli et al. 2014 for a homogeneous system is preserved when banks have heterogeneous degrees for each μ_b and that this threshold is increasing with μ_b irrespective of other prevailing conditions. This suggests that it may be possible for a financial regulator to permit higher leverage in the system by promoting an appropriate diversification strategy that achieves a particular value of μ_b which may not be individually optimal for the banks similar to the findings reported in (Tasca et al. 2014; Beale et al. 2011).

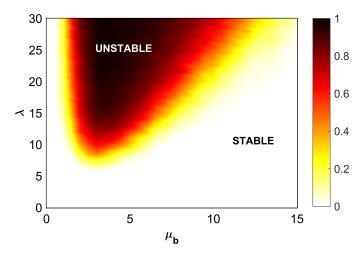


Figure 12: The non-white region refers to parameter values of λ and μ_b that result in non-zero contagion probability. There is a critical leverage value below which the system is stable for any value of μ_b .

6 Conclusion

Previous studies on overlapping portfolios have relied on the assumption of homogeneity in the degrees and sizes of banks, however, empirical findings show that real financial networks deviate from this assumption (Guo et al. 2015; Braverman and Minca 2014; Boss et al. 2004; Marotta et al. 2015; Masi and Gallegati 2012). In particular, they provide evidence that bank degrees and sizes follow power law distributions. In our work, we generalised the model recently introduced in Caccioli et al. 2014 to account for these features. This approach makes it possible to study the systemic risk contribution of different types of banks with varying degrees and sizes. We found that separately introducing heterogeneity into the degrees and sizes of the banks widen the unstable region relative to the homogeneous case with respect to the initial failure of a random bank but not with respect to targeted shocks. In contrast, heterogeneity in asset concentrations makes the system more resilient to random shocks but not with respect to targeted shocks.

Based on these intuitions, we proceeded to study possible capital policy models. Our findings suggest that a regulatory capital policy that assigns capital requirements to the most specialised banks performs better than random capital assignments when the network connectivity is high. However, focusing capital requirements on only the biggest bank does not appear to be effective relative to random assignments within the context of our model. Furthermore, we investigated the relevance of using diversification or size in building the capital based policies and find that the diversification based policy outperforms the size based policy with increasing network connectivity.

We then proposed a non-capital based policy that improves financial stability by introducing structural correlation into the bipartite network. Our results suggest that disassortative mixing (i.e. connecting the most specialised banks with the most concentrated assets) improves the resilience of the system. This can be understood from the fact that the fire sales impact of the specialised banks is significantly reduced due to the smaller quantity of traded shares relative to the entire volume of the assets. Finally, we studied the joint role of leverage and average degree on the stability of our heterogeneous system and found that the existence of a critical leverage beyond which contagion occurs with non-zero probability for each average degree reported in Caccioli et al. 2014 for a homogeneous system is preserved when banks have heterogeneous degree distribution. This finding further reinforces calls for policy makers to compensate for higher system risk induced by higher leverage by promoting an appropriate diversification strategy.

In an ongoing work, we plan to break away from the mechanistic stress test models used in this paper and consider a more realistic agent based model in which the systemic risk from overlapping portfolios is endogenously created. This way we can implement measures to disincentive banks from structuring their portfolios in a manner that increases the fragility of the system.

Acknowledgements

This work was supported by the Nigerian Petroleum Trust Development Fund and the Quantitative & Applied Spatial Economic Research Laboratory, University College London. We would like to thank Thomas Schroeder and J. Doyne Farmer for very helpful discussions and feedbacks at the initial stages of this project. OB appreciates Jadesola Onigbanjo for providing constructive evaluation of this paper. FC acknowledges support of the Economic and Social Research Council (ESRC) in funding the Systemic Risk Centre (ES/K002309/1).

References

Arinaminpathy, N., S. Kapadia, and R. M. May (2012). "Size and complexity in model financial systems". In: *Proceedings of the National Academy of Sciences* 465. ISSN: 0027-8424. DOI: 10.1073/pnas.1213767109.

Battiston, Stefano et al. (2012). "Default cascades: When does risk diversification increase stability?" In: *Journal of Financial Stability* 8.3, pp. 138–149. ISSN: 15723089. DOI: 10.1016/j.jfs.2012.01.002.

- Beale, Nicholas et al. (2011). "Individual versus systemic risk and the Regulator's Dilemma." In: Proceedings of the National Academy of Sciences of the United States of America 108.31, pp. 12647—12652. ISSN: 0027-8424. DOI: 10.1073/pnas.1105882108. URL: http://www.ncbi.nlm.nih.gov/pmc/articles/PMC3150885/pdf/pnas.201105882.pdf.
- Blundell-Wignall, Adrian and Paul E Atkinson (2012). Basel regulation needs to be rethought in the age of derivatives, Part I. URL: http://voxeu.org/article/rethinking-basel-part-i (visited on 07/12/2016).
- Boss, Michael, Helmut Elsinger, Martin Summer, and Stefan Thurner (2004). "Network topology of the interbank market". In: *Quantitative Finance* 4.6, pp. 677–684. ISSN: 1469-7688. DOI: 10.1080/14697680400020325. URL: http://www.tandfonline.com/doi/abs/10.1080/14697680400020325.
- Bouchaud, Jean-Philippe and Rama Cont (1998). "A Langevin Approach to Stock Market Fluctuations and Crashes". In: *The European Physical Journal B-Condensed* ... 550, p. 19. ISSN: 1434-6028. DOI: 10.1007/s100510050582. arXiv: 9801279 [cond-mat]. URL: http://arxiv.org/abs/cond-mat/9801279.
- Bouchaud, Jean-Philippe, J. Doyne Farmer, and Fabrizio Lillo (2009). "CHAPTER 2: How Markets Slowly Digest Changes in Supply and Demand". In: *Handbook of Financial Markets: Dynamics and Evolution*, pp. 57–160. ISBN: 9780123742582. DOI: 10.1016/B978-012374258-2.50006-3.
- Braverman, Anton and Andreea Minca (2014). "Networks of Common Asset Holdings: Aggregation and Measures of Vulnerability". In: *SSRN Electronic Journal*. ISSN: 1556-5068. DOI: 10.2139/ssrn.2379669. URL: http://www.ssrn.com/abstract=2379669.
- Bridges, Jonathan et al. (2014). "The Impact of Capital Requirements on Bank Lending". In: SSRN Electronic Journal. ISSN: 1556-5068. DOI: 10.2139/ssrn.2388773. URL: http://www.ssrn.com/abstract=2388773.
- Brooke, Martin et al. (2015). "Measuring the macroeconomic costs and benefits of higher UK bank capital requirements". URL: http://econpapers.repec.org/RePEc:boe:finsta:0035.
- Caccioli, Fabio, Thomas A Catanach, and J Farmer (2012). "Heterogeneity, correlations and financial contagion". In: *Advances in Complex Systems (ACS)* 15.1250058. DOI: http://dx.doi.org/10.1142/S0219525912500580.
- Caccioli, Fabio, J. Doyne Farmer, Nick Foti, and Daniel Rockmore (2015). "Overlapping portfolios, contagion, and financial stability". In: *Journal of Economic Dynamics and Control* 51, pp. 50–63. ISSN: 01651889. DOI: 10.1016/j.jedc.2014.09.041. URL: http://linkinghub.elsevier.com/retrieve/pii/S0165188914002632.
- Caccioli, Fabio, Munik Shrestha, Cristopher Moore, and J. Doyne Farmer (2014). "Stability analysis of financial contagion due to overlapping portfolios". In: *Journal of Banking & Finance* 46, pp. 233–245. ISSN: 03784266. DOI: 10.1016/j.jbankfin.2014.05.021. URL: http://linkinghub.elsevier.com/retrieve/pii/S0378426614001885.

- Cai, Jian, Anthony Saunders, and Sascha Steffen (2012). "Syndication, Interconnectedness, and Systemic Risk". In: *SSRN Electronic Journal*. ISSN: 1556-5068. DOI: 10.2139/ssrn.1508642. URL: http://www.ssrn.com/abstract=1508642.
- CEBS (2010). "CEBS's position paper on the recognition of diversification benefits under Pillar 2". In: *Measurement September*, pp. 1-19. URL: https://www.eba.europa.eu/documents/10180/16166/Diversification.pdf.
- Cifuentes, Rodrigo, Gianluigi Ferrucci, and Hyun Song Shin (2005). "Liquidity Risk and Contagion". In: *Journal of the European Economic Association* 3.2/3, pp. 556-566. ISSN: 15424766. DOI: 10.1162/jeea.2005.3.2-3.556. URL: http://www.jstor.org/stable/40004998.
- Franco Modigliani, Merton H Miller (1958). "The Cost of Capital, Corporation Finance and the Theory of Investment". In: *The American Economic Review* 48.3, pp. 261–297. ISSN: 00028282. URL: http://www.jstor.org/stable/1809766.
- Gai, P. and S. Kapadia (2010). "Contagion in financial networks". In: *Proceedings of the Royal Society A: Mathematical, Physical and Engineering Sciences* 466.2120, pp. 2401–2423. ISSN: 1364-5021. DOI: 10.1098/rspa.2009.0410. URL: http://rspa.royalsocietypublishing.org/cgi/doi/10.1098/rspa.2009.0410.
- Gai, Prasanna, Andrew Haldane, and Sujit Kapadia (2011). "Complexity, concentration and contagion". In: *Journal of Monetary Economics* 58.5, pp. 453–470. ISSN: 03043932. DOI: 10.1016/j.jmoneco.2011.05.005.
- Guo, Weilong, Andreea Minca, and Li Wang (2015). "The Topology of Overlapping Portfolio Networks". In: SSRN Electronic Journal. ISSN: 1556-5068. DOI: 10.2139/ssrn.2619514. URL: http://www.ssrn.com/abstract=2619514.
- Haldane, Andrew (2014). The age of asset management? Tech. rep. April. Bank of England, pp. 1-19. URL: http://www.bankofengland.co.uk/publications/Documents/speeches/2014/speech723.pdf.
- Huang, Xuqing, Irena Vodenska, Shlomo Havlin, and H. Eugene Stanley (2013). "Cascading Failures in Bi-partite Graphs: Model for Systemic Risk Propagation". In: *Scientific Reports* 3.1219, pp. 1–8. ISSN: 2045-2322. DOI: 10.1038/srep01219. arXiv: 1210.4973.
- IMF (2016). Benefits and Costs of Bank Capital. Tech. rep. International Monetary Fund. URL: https://www.imf.org/external/pubs/ft/sdn/2016/sdn1604.pdf.
- Josselin Garnier, George Papanicolaou, and Tzu-Wei Yang (2013). "Diversification in Financial Networks may Increase Systemic Risk". In: *Handbook on Systemic Risk*. Ed. by Josselin Garnier, George Papanicolaou, and Tzu-Wei Yang. Cambridge University Press. Chap. 16, pp. 432–443. ISBN: 9781139151184. DOI: http://dx.doi.org/10.1017/CB09781139151184.022. URL: http://dx.doi.org/10.1017/CB09781139151184.022.
- Khandani, Amir E. and Andrew W. Lo (2007). "What Happened to the Quants in August 2007?" In: SSRN Electronic Journal. ISSN: 1556-5068. DOI: 10.2139/ssrn.1015987. URL: http://www.ssrn.com/abstract=1015987.

- Marotta, Luca et al. (2015). "Bank-firm credit network in Japan: An analysis of a bipartite network". In: *PLoS ONE* 10.5. ISSN: 19326203. DOI: 10.1371/journal.pone. 0123079. arXiv: 1407.5429. URL: https://arxiv.org/pdf/1407.5429v1.pdf.
- Masi, G. de and M. Gallegati (2012). "Bank-firms topology in Italy". In: Empirical Economics 43.2, pp. 851–866. ISSN: 03777332. DOI: 10.1007/s00181-011-0512-x.
- May, Robert M. and Nimalan Arinaminpathy (2010). "Systemic risk: the dynamics of model banking systems." In: *Interface* 7.46, pp. 823–38. ISSN: 1742-5662. DOI: 10.1098/rsif.2009.0359.
- Nier, Erlend, Jing Yang, Tanju Yorulmazer, and Amadeo Alentorn (2007). "Network models and financial stability". In: *Journal of Economic Dynamics and Control* 31.6, pp. 2033–2060. ISSN: 01651889. DOI: 10.1016/j.jedc.2007.01.014.
- Noh, Jae Dong (2007). "Percolation transition in networks with degree-degree correlation". In: *Physical Review E Statistical, Nonlinear, and Soft Matter Physics* 76.2, pp. 1–7. ISSN: 15393755. DOI: 10.1103/PhysRevE.76.026116. arXiv: 0705.0087. URL: http://arxiv.org/pdf/0705.0087v1.pdf.
- Schaefer, Steve (2014). Five Biggest U.S. Banks Control Nearly Half Industry's \$15 Trillion In Assets. URL: http://www.forbes.com/sites/steveschaefer/2014/12/03/five-biggest-banks-trillion-jpmorgan-citi-bankamerica/ (visited on 10/29/2015).
- Scott, Hal S. (2012). "Interconnectedness and Contagion". In: *Banking*, pp. 135–150. ISSN: 1556-5068. DOI: 10.2139/ssrn.2178475. URL: http://www.ssrn.com/abstract=2178475.
- Tasca, Paolo, Pavlin Mavrodiev, and Frank; Schweitzer (2014). "Quantifying the impact of leveraging and diversification on systemic risk". In: Journal of Financial Stability 15, pp. 43–52. ISSN: 15723089. DOI: 10.1016/j.jfs.2014.08.006. arXiv: /arxiv. org/abs/1303.5552 [http:]. URL: http://linkinghub.elsevier.com/retrieve/pii/S1572308914000801.
- Thurner, Stefan and Sebastian Poledna (2013). "DebtRank-transparency: controlling systemic risk in financial networks." In: *Scientific reports* 3, p. 1888. ISSN: 2045-2322. DOI: 10.1038/srep01888.
- Upper, Christian (2011). "Simulation methods to assess the danger of contagion in interbank markets". In: *Journal of Financial Stability* 7.3, pp. 111–125. ISSN: 15723089. DOI: 10.1016/j.jfs.2010.12.001.
- Wagner, Wolf (2011). "Systemic Liquidation Risk and the Diversity-Diversification Trade-Off". In: *The Journal of Finance* 66.4, pp. 1141–1175. ISSN: 00221082. DOI: 10.1111/j.1540-6261.2011.01666.x. URL: http://doi.wiley.com/10.1111/j.1540-6261.2011.01666.x.