Insensitive Stochastic Gradient Twin Support Vector Machines for Large Scale Problems

Zhen Wang^a, Yuan-Hai Shao^{b,*}, Lan Bai^a, Li-Ming Liu^c, Nai-Yang Deng^d

^aSchool of Mathematical Sciences, Inner Mongolia University, Hohhot, 010021, P.R.China

^bSchool of Economics and Management, Hainan University, Haikou, 570228, P.R. China

^cSchool of Statistics, Capital University of Economics and Business, Beijing, 100070, P.R.China

^dCollege of Science China Agricultural University, Beijing, 100083, P.R.China

Abstract

Stochastic gradient descent algorithm has been successfully applied on support vector machines (called PEGASOS) for many classification problems. In this paper, stochastic gradient descent algorithm is investigated to twin support vector machines for classification. Compared with PEGASOS, the proposed stochastic gradient twin support vector machines (SGTSVM) is insensitive on stochastic sampling for stochastic gradient descent algorithm. In theory, we prove the convergence of SGTSVM instead of almost sure convergence of PEGASOS. For uniformly sampling, the approximation between SGTSVM and twin support vector machines is also given, while PEGASOS only has an opportunity to obtain an approximation of support vector machines. In addition, the nonlinear SGTSVM is derived directly from its linear case. Experimental results on both artificial datasets and large scale problems show the stable performance of SGTSVM with a fast learning speed.

Keywords: Classification, support vector machines, twin support vector machines, stochastic gradient descent, large scale problem.

^{*}Corresponding author. Tel./Fax:(+86)0571-87313551.

Email address: shaoyuanhai21@163.com (Yuan-Hai Shao)

1. Introduction

Support vector machines (SVM), being powerful tool for classification [7, 20, 42], have already outperformed most other classifiers in a wide variety of applications [23, 17, 11]. Different from SVM with a pair of parallel hyperplanes, twin support vector machines (TWSVM) [12, 35] with a pair of nonparallel hyperplanes has been proposed and developed, e.g., twin bounded support vector machines (TBSVM) [35], twin parametric margin support vector machines (TPMSVM) [24], and weighted Lagrangian twin support vector machines (WLTSVM) [33]. These classifiers have been widely applied in many practical problems [34, 39, 19, 38, 6, 36, 29, 28, 26, 27]. In the training stage, SVM solves a quadratic programming problem (QPP), whereas TWSVM solve two smaller QPPs by traditional solver such as interior method [20, 1, 12]. However, neither SVM nor TWSVM based on these solvers can deal with the large scale problem, especially millions of samples.

In order to deal with the large scale problem, many improvements were proposed, e.g., for SVM, sequential minimal optimization, coordinate decent method, trust region Newton, and stochastic gradient descent algorithm (SGD) in [25, 13, 5, 9, 32], and for TWSVM, successive overrelaxation technique, Newton-Armijo algorithm, and dual coordinate decent method in [35, 39, 37]. The stochastic gradient descent algorithm for SVM (PEGASOS) [16, 43, 32, 41] attracts a great attention, because it partitions the large scale problem into a series of subproblems by stochastic sampling with a suitable size. It has been proved that PEGASOS is almost sure convergent, and thus is able to find an approximation of the desired solution with high probability [2, 43, 32]. The existing experiments confirm the effectiveness of these algorithms with an amazing learning speed.

However, for large scale problem, the stochastic sampling in SGD may bring some difficulties to SVM due to only a small subset of the dataset is selected for training. In fact, if the subset is not suitable, PEGASOS would be weak. It is well known that in SVM the support vectors (SVs), a small subset of the dataset, decides the final classifier. If the stochastic sampling does not include the SVs sufficiently, the classifier would lose some generalizations. Figure 1 is a toy example for PEGASOS. There are two classes in this figure, where the positive and negative classes respectively include 6 and 4 samples, and the circle is one of the potential SVs. The solid blue line is the separating line obtained by PEGASOS with three different sampling: (i) strengthening the circle sample; (ii) infrequently using the circle sample; (iii) ignoring the

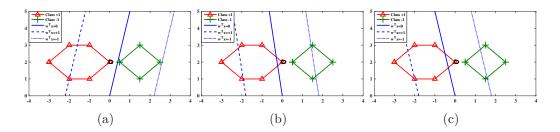


Figure 1: PEGASOS on 10 samples from two classes. (i) Training includes all of the 10 samples with 11 iterations, and the circle sample is used twice; (ii) Training includes all of the 10 samples with 28 iterations, and the circle sample is used once; (iii) Training includes 9 samples with 27 iterations, where the circle sample is excluded.

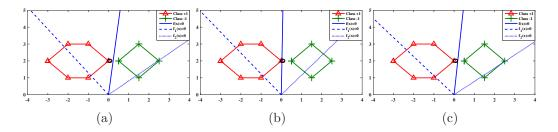


Figure 2: SGTSVM on 10 samples from two classes. (i) Training includes all of the 10 samples with 7 iterations, and the circle sample is used twice; (ii) Training includes all of the 10 samples with 16 iterations, and the circle sample is used once; (iii) Training includes 9 samples with 15 iterations, where the circle sample is excluded.

circle sample. Figure 1 shows that the circle sample plays an important role on the separating line, and infrequently using or ignoring this sample would lead to misclassify.

Compared with SVM, it is significant that TWSVM is more stable for sampling and does not strongly depend on some special samples such as the SVs [12, 35], which indicates SGD is more suitable for TWSVM. Therefore, in this paper, we propose a stochastic gradient twin support vector machines (SGTSVM). Different from PEGASOS, our method selects two samples from different classes randomly in each iteration to construct a pair of nonparallel hyperplanes. Due to TWSVM fits all of the training samples, our method is stable for the stochastic sampling and thus gains well generalizations. Moreover, the characteristics inherited from TWSVM result in that our SGTSVM suits for many cases, e.g., "cross planes" dataset [21] and preferential classification [12]. As the above toy example, Figure 2 shows the corresponding results by SGTSVM. Comparing Figure 2 with Figure 1, it is clear that SGTSVM performs better than PEGASOS.

The main contributions of this paper includes:

(i) a SGD-based TWSVM (SGTSVM) is proposed, and it is very easy to be extended to other TWSVM-type classifiers;

(ii) we prove that the proposed SGTSVM is convergent, instead of almost sure convergence in PEGASOS;

(iii) for the uniformly sampling, it is proved that the original objective of the solution to SGTSVM is bounded by the optimum of TWSVM, which indicates the solution to SGTSVM is an approximation of the optimal solution to TWSVM, while PEGASOS only has an opportunity to obtain an approximation of the optimal solution to SVM (more information please see Corollaries 1 and 2 in [32]);

(iv) the nonlinear case of SGTSVM is obtained directly based on its original problem;

(v) each iteration of SGTSVM includes no more than 8n + 4 multiplications without additional storage, so it is the fastest one than other proposed TWSVM-type classifiers.

The rest of this paper is organized as follow. Section 2 briefly reviews SVM, PEGASOS, and TWSVM. Our linear and nonlinear SGTSVMs together with the theoretical analysis are elaborated in Section 3. Experiments are arranged in Section 4. Finally, we give the conclusions.

2. Related Works

Consider a binary classification problem in the *n*-dimensional real space \mathbb{R}^n . The set of training samples is represented by $X \in \mathbb{R}^{n \times m}$, where $x \in \mathbb{R}^n$ is the sample with the label $y \in \{+1, -1\}$. We further organize the m_1 samples of Class +1 into a matrix $X_1 \in \mathbb{R}^{n \times m_1}$ and the m_2 samples of Class -1 into a matrix $X_2 \in \mathbb{R}^{n \times m_2}$. Below, we give a brief outlines of some related works.

2.1. SVM

Support vector machines (SVM) [7, 3] searches for a separating hyperplane

$$w^{\top}x + b = 0, \tag{1}$$

where $w \in \mathbb{R}^n$ and $b \in \mathbb{R}$. By introducing the regularization term, the primal problem of SVM can be expressed as a QPP as follow

$$\min_{\substack{w,b \\ w,b}} \quad \frac{1}{2} ||w||^2 + \frac{c}{m} e^\top \xi
s.t. \quad D(X^\top w + b) \ge e - \xi, \quad \xi \ge 0,$$
(2)

where $||\cdot||$ denotes the L_2 norm, c > 0 is a parameter with some quantitative meanings [3], e is a vector of ones with an appropriate dimension, $\xi \in \mathbb{R}^m$ is the slack vector, and $D = \text{diag}(y_1, \ldots, y_m)$. Note that the minimization of the regularization term $||w||^2$ is equivalent to maximize the margin between two parallel supporting hyperplanes $w^{\top}x + b = \pm 1$. And the structural risk minimization principle is implemented in this problem [7].

2.2. PEGASOS

PEGASOS [43, 32] considers a strongly convex problem by modifying (2) as follow

$$\min_{\substack{w\\w}} \quad \frac{1}{2} ||w||^2 + \frac{c}{m} e^\top \xi
s.t. \quad DX^\top w \ge e - \xi, \xi \ge 0,$$
(3)

and recasts the above problem to

$$\min_{w} \ \frac{1}{2} ||w||^2 + \frac{c}{m} e^\top (e - DX^\top w)_+, \tag{4}$$

where $(\cdot)_+$ replaces negative components of a vector by zeros.

In the *t*th iteration $(t \ge 1)$, PEGASOS constructs a temporary function, which is defined by a random sample $x_t \in X$ as

$$g_t(w) = \frac{1}{2} ||w||^2 + c(1 - y_t w^\top x_t)_+.$$
(5)

Then, starting with an initial w_1 , PEGASOS iteratively updates $w_{t+1} = w_t - \eta_t \nabla_{w_t} g_t(w)$ for $t \ge 1$, where $\eta_t = 1/t$ is the step size and $\nabla_{w_t} g_t(w)$ is the sub-gradient of $g_t(w)$ at w_t ,

$$\nabla_{w_t} g_t(w) = w_t - c y_t x_t \operatorname{sign}(1 - y_t w_t^{\top} x_t)_+.$$
(6)

When some terminate conditions are satisfied, the last w_t is outputted as w. And a new sample x can be predicted by

$$y = \operatorname{sign}(w^{\top}x). \tag{7}$$

It has been proved that the average solution $\bar{w} = \frac{1}{T} \sum_{t=1}^{T} w_t$ is bounded by the optimal solution w^* to (4) with o(1), and thus PEGASOS has with a probability of at least 1/2 to find a good approximation of w^* [32]. The authors of [32] also pointed out that w_T is often used instead of \bar{w} in practice. The sample x_t which is selected randomly can be replaced with a small subset belonging to the whole dataset, and the subset only including a sample is often used in practice [43, 32, 41]. In order to extend the generalization ability of PEGASOS, the bias term b in SVM can be appended to PEGASOS by replacing $g(w_t)$ of (5) with

$$g(w_t, b) = \frac{1}{2} ||w_t||^2 + C(1 - y_t(w_t^{\top} x_t + b))_+.$$
(8)

However, this modification would lead to the function not to be strongly convex and thus yield a slow convergence rate [32].

2.3. TWSVM

TWSVM [12, 35] seeks a pair of nonparallel hyperplanes in \mathbb{R}^n which can be expressed as

$$w_1^{\top} x + b_1 = 0 \text{ and } w_2^{\top} x + b_2 = 0,$$
 (9)

such that each hyperplane is close to samples of one class and has a certain distance from the other class. To find the pair of nonparallel hyperplanes, it is required to get the solutions to the primal problems

$$\min_{\substack{w_1,b_1\\ \text{s.t.}}} \frac{\frac{1}{2}(||w_1||^2 + b_1^2) + \frac{c_1}{2m_1} ||X_1^\top w_1 + b_1||^2 + \frac{c_2}{m_2} e^\top \xi_1
\text{s.t.} \quad X_2^\top w_1 + b_1 - \xi_1 \le -e, \quad \xi_1 \ge 0,$$
(10)

and

$$\min_{\substack{w_2,b_2\\ \text{s.t.}}} \frac{1}{2} (||w_2||^2 + b_2^2) + \frac{c_3}{2m_2} ||X_2^\top w_2 + b_2||^2 + \frac{c_4}{m_1} e^\top \xi_2
\text{s.t.} \quad X_1^\top w_2 + b_2 + \xi_2 \ge e, \quad \xi_2 \ge 0,$$
(11)

where c_1, c_2, c_3 , and c_4 are positive parameters, $\xi_1 \in \mathbb{R}^{m_2}$ and $\xi_2 \in \mathbb{R}^{m_1}$ are slack vectors. Their geometric meaning is clear. For example, for (10), its objective function makes the samples of Class +1 proximal to the hyperplane $w_1^{\top}x + b_1 = 0$ together with the regularization term, while the constraints make each sample of Class -1 has a distance more than $1/||w_1||$ away from the hyperplane $w_1^{\top}x + b_1 = -1$.

Once the solutions (w_1, b_1) and (w_2, b_2) to the problems (10) and (11) are respectively obtained, a new point $x \in \mathbb{R}^n$ is assigned to which class depends on the distance to the two hyperplanes in (9), i.e.,

$$y = \arg\min_{i} \quad \frac{|w_i^{\top} x + b_i|}{\|w_i\|},\tag{12}$$

where $|\cdot|$ is the absolute value.

3. SGTSVM

In this section, we elaborate our SGTSVM and give its convergence analysis together with the boundedness.

3.1. Linear Formation

Following the notations in Section 2, we recast the QPPs (10) and (11) in TWSVM to unconstrained problems

$$\min_{w_1,b_1} \frac{1}{2} (||w_1||^2 + b_1^2) + \frac{c_1}{2m_1} ||X_1^\top w_1 + b_1||^2 + \frac{c_2}{m_2} e^\top (e + X_2^\top w_1 + b_1)_+, \quad (13)$$

and

$$\min_{w_2,b_2} \frac{1}{2} (||w_2||^2 + b_2^2) + \frac{c_3}{2m_2} ||X_2^\top w_2 + b_2||^2 + \frac{c_4}{m_1} e^\top (e - X_1^\top w_2 - b_2)_+, \quad (14)$$

respectively.

In order to solve the above two problems, we construct a series of strictly convex functions $f_{1,t}(w_1, b_1)$ and $f_{2,t}(w_2, b_2)$ with $t \ge 1$ as

$$f_{1,t} = \frac{1}{2} (||w_1||^2 + b_1^2) + \frac{c_1}{2} ||w_1^\top x_t + b_1||^2 + c_2 (1 + w_1^\top \hat{x}_t + b_1)_+,$$
(15)

and

$$f_{2,t} = \frac{1}{2}(||w_2||^2 + b_2^2) + \frac{c_3}{2}||w_2^\top \hat{x}_t + b_2||^2 + c_4(1 - w_2^\top x_t - b_2)_+,$$
(16)

where x_t and \hat{x}_t are selected randomly from X_1 and X_2 , respectively.

The sub-gradients of the above functions at $(w_{1,t}, b_{1,t})$ and $(w_{2,t}, b_{2,t})$ can be obtained as

$$\nabla_{w_{1,t}} f_{1,t} = w_{1,t} + c_1 (w_{1,t}^{\top} x_t + b_{1,t}) x_t + c_2 \hat{x}_t \operatorname{sign}(1 + w_{1,t}^{\top} \hat{x}_t + b_{1,t})_+, \qquad (17)$$
$$\nabla_{b_{1,t}} f_{1,t} = b_{1,t} + c_1 (w_{1,t}^{\top} x_t + b_{1,t}) + c_2 \operatorname{sign}(1 + w_{1,t}^{\top} \hat{x}_t + b_{1,t})_+,$$

and

$$\nabla_{w_{2,t}} f_{2,t} = w_{2,t} + c_3 (w_{2,t}^\top \hat{x}_t + b_{2,t}) \hat{x}_t - c_4 x_t \operatorname{sign}(1 - w_{2,t}^\top x_t - b_{2,t})_+, \qquad (18)$$
$$\nabla_{b_{2,t}} f_{2,t} = b_{2,t} + c_3 (w_{2,t}^\top \hat{x}_t + b_{2,t}) - c_4 \operatorname{sign}(1 - w_{2,t}^\top x_t - b_{1,t})_+,$$

respectively.

Our SGTSVM starts from the initial $(w_{1,1}, b_{1,1})$ and $(w_{2,t}, b_{2,t})$. Then, for $t \ge 1$, the updates are given by

$$w_{1,t+1} = w_{1,t} - \eta_t \nabla_{w_{1,t}} f_{1,t}, b_{1,t+1} = b_{1,t} - \eta_t \nabla_{b_{1,t}} f_{1,t}, w_{2,t+1} = w_{2,t} - \eta_t \nabla_{w_{2,t}} f_{2,t}, b_{2,t+1} = b_{2,t} - \eta_t \nabla_{b_{2,t}} f_{2,t},$$
(19)

where η_t is the step size and typically is set to 1/t. If the terminated condition is satisfied, $(w_{1,t}, b_{1,t})$ is assigned to (w_1, b_1) , and $(w_{2,t}, b_{2,t})$ is assigned to (w_2, b_2) . Then, a new sample $x \in \mathbb{R}^n$ can be predicted by (12).

The above procedures are summarized in Algorithm 1.

3.2. Nonlinear Formation

Now, we extend our SGTSVM to nonlinear case by the kernel trick [21, 12, 35, 31, 15, 18]. Suppose $K(\cdot, \cdot)$ is the predefined kernel function, then the nonparallel hyperplanes can be expressed as

$$K(x, X)^{\top} w_1 + b_1 = 0 \text{ and } K(x, X)^{\top} w_2 + b_2 = 0.$$
 (20)

The counterparts of (13) and (14) can be formulated as

$$\min_{w_1,b_1} \frac{1}{2} (||w_1||^2 + b_1^2) + \frac{c_1}{2m_1} ||K(X_1, X)^\top w_1 + b_1||^2 + \frac{c_2}{m_2} e^\top (e + K(X_2, X)^\top w_1 + b_1)_+,$$
(21)

Algorithm 1 SGTSVM Framework.

Require:

Given the training dataset $X_1 \in \mathbb{R}^{n \times m_1}$ as positive class, $X_2 \in \mathbb{R}^{n \times m_2}$ as negative class, select parameters c_1, c_2, c_3, c_4 , and a small tolerance tol, typically tol = 1e - 3.

Ensure:

 $w_1, b_1, w_2, b_2.$

- 1: set $w_{1,1}$, $b_{1,1}$, $w_{2,1}$, and $b_{2,1}$ be zeros; For t = 1, 2, ...
- 2: Choose a pair of samples x_t and \hat{x}_t from X_1 and X_2 at random, respectively;
- 3: Compute the tth gradients by (17) and (18);
- 4: Update $w_{1,t+1}$, $b_{1,t+1}$, $w_{2,t+1}$, and $b_{2,t+1}$ by (19);
- 5: If $||w_{1,t+1} w_{1,t}|| + |b_{1,t+1} b_{1,t}| < tol$, stop updating $w_{1,t+1}$ and $b_{1,t+1}$, and set $w_1 = w_{1,t+1}$, $b_1 = b_{1,t+1}$;
- 6: If $||w_{2,t+1} w_{2,t}|| + |b_{2,t+1} b_{2,t}| < tol$, stop updating $w_{2,t+1}$ and $b_{2,t+1}$, and set $w_2 = w_{2,t+1}$, $b_2 = b_{2,t+1}$;

and

$$\min_{w_2, b_2} \frac{1}{2} (||w_2||^2 + b_2^2) + \frac{c_3}{2m_2} ||K(X_2, X)^\top w_2 + b_2||^2 + \frac{c_4}{m_1} e^\top (e - K(X_1, X)^\top w_2 - b_2)_+$$
(22)

Then, we construct a series of functions with $t \ge 1$ as

$$h_{1,t} = \frac{1}{2}(||w_1||^2 + b_1^2) + \frac{c_1}{2}||K(x_t, X)^\top w_1 + b_1||^2 + c_2(1 + K(\hat{x}_t, X)^\top w_1 + b_1)_+$$
(23)

and

$$h_{2,t} = \frac{1}{2}(||w_2||^2 + b_2^2) + \frac{c_3}{2}||K(\hat{x}_t, X)^\top w_2 + b_2||^2 + c_4(1 - K(x_t, X)^\top w_2 - b_2)_+$$
(24)

Similar to (17), (18), and (19), the sub-gradients and updates can be obtained. The details are omitted.

For large scale problem, it is time consuming to calculate the kernel $K(\cdot, X)$. However, the reduced kernel strategy, which has been successfully applied for SVM and TWSVM [18, 40, 39], can also be applied for our SGTSVM. The reduced kernel strategy replaces $K(\cdot, X)$ with $K(\cdot, \tilde{X})$, where \tilde{X} is a random sampled subset of X. In practice, \tilde{X} just needs $0.01\% \sim 1\%$ samples from X to get a well performance, reducing the learning time without loss of generalization [40].

3.3. Analysis

In this subsection, we discuss two issues: (i) the convergence of the solution in SGTSVM; (ii) the relation between the solution in SGTSVM and the optimal one in TWSVM. For convenience, we just consider the first QPP (13) of linear TWSVM together with the SGD formation of linear SGTSVM. The conclusions on another QPP (14) and the nonlinear formations can be obtained easily as the first one.

Let $u = (w^{\top}, b)^{\top}$, $Z_1 = (X_1^{\top}, e)^{\top}$, $Z_2 = (X_2^{\top}, e)^{\top}$, $z = (x^{\top}, 1)^{\top}$, and the notations with the subscripts in SGTSVM also comply with this definition. Then, the first QPP (13) is reformulated as

$$\min_{u} f(u) = \frac{1}{2} ||u||^2 + \frac{c_1}{2m_1} ||Z_1 u||^2 + \frac{c_2}{m_2} e^\top (e + Z_2 u)_+.$$
(25)

Next, we reformulate the tth $(t \ge 1)$ function in SGTSVM as

$$f_t(u) = \frac{1}{2} ||u||^2 + \frac{c_1}{2} ||u^\top z_t||^2 + c_2 (1 + u^\top \hat{z}_t)_+,$$
(26)

where z_t and \hat{z}_t are the samples selected randomly from Z_1 and Z_2 for the *t*th iteration, respectively. The sub-gradient of $f_t(u)$ at u_t is denoted as

$$\nabla_t = u_t + c_1 (u^{\top} z_t) z_t + c_2 \hat{z}_t \operatorname{sign}(1 + u^{\top} \hat{z}_t)_+.$$
(27)

Given u_1 and the step size $\eta_t = 1/t$, u_{t+1} with $t \ge 1$ is updated by

$$u_{t+1} = u_t - \eta_t \nabla_t, \tag{28}$$

i.e.,

$$u_{t+1} = (1 - \frac{1}{t})u_t - \frac{c_1}{t}z_t z_t^{\top} u_t - \frac{c_2}{t} \hat{z}_t \operatorname{sign}(1 + u_t^{\top} \hat{z}_t)_+.$$
(29)

Lemma 3.1. For all $t \ge 1$, $||\nabla_t||$ and $||u_t||$ have the upper bounds.

Proof. The formation (29) can be rewritten as

$$u_{t+1} = A_t u_t + \frac{1}{t} v_t, (30)$$

where $A_t = \frac{1}{t}((t-1)I - c_1 z_t z_t^{\top})$, *I* is the identity matrix, and $v_t = -c_2 \hat{z}_t \operatorname{sign}(1 + u_t^{\top} \hat{z}_t)_+$. Note that for sufficient *t*, there is a positive integer *N* such that for t > N, A_t is positive definite, and the largest eigenvalue λ_t of A_t is smaller than or equal to $\frac{t-1}{t}$. Based on (30), we have

$$u_{t+1} = \prod_{i=N+1}^{t} A_{t+N+1-i} u_{N+1} + \sum_{i=N+1}^{t} \frac{1}{i} (\prod_{j=i+1}^{t} A_{t+i+1-j}) v_i.$$
(31)

For $i \ge N+1$, $||A_{t+N+1-i}u_{N+1}|| \le \lambda_i ||u_{N+1}|| \le \frac{i-1}{i} ||u_{N+1}||$ [10]. Therefore,

$$\left|\left|\prod_{i=N+1}^{t} A_{t+N+1-i} u_{N+1}\right|\right| \le \frac{N}{t} \left|\left|u_{N+1}\right|\right|,\tag{32}$$

and

$$\left|\left|\frac{1}{i}\left(\prod_{j=i+1}^{t} A_{t+i+1-j}\right)v_{i}\right|\right| \leq \frac{1}{t} \max_{i \leq t} \left|\left|v_{i}\right|\right|.$$
(33)

Thus, we have

$$\begin{aligned} ||u_{t+1}|| &\leq \frac{N}{t} ||u_{N+1}|| + \frac{t-N}{t} \max_{i \leq t} ||v_i|| \\ &\leq ||u_{N+1}|| + c_2 \max_{z \in Z_2} ||z||. \end{aligned}$$
(34)

Let M be the largest norm of the samples in the dataset and

$$G_1 = \max\{\max\{||u_1||, \dots, ||u_N||\}, ||u_{N+1}|| + c_2M\}.$$
(35)

This leads to that G_1 is an upper bound of $||u_t||$, and $G_2 = G_1 + c_1 G_1 M^2 + c_2 M$ is an upper bound of $||\nabla_t||$, for $t \ge 1$.

Theorem 3.1. The iterative formation (29) of our SGTSVM is convergent.

Proof. On the one hand, from (32) in the proof of Lemma 3.1, we have

$$\lim_{t \to \infty} \left| \prod_{i=N+1}^{t} A_{t+N+1-i} u_{N+1} \right| = 0,$$
(36)

which indicates

$$\lim_{t \to \infty} \prod_{i=N+1}^{t} A_{t+N+1-i} u_{N+1} = 0.$$
(37)

On the other hand, from (33), we have

$$\sum_{i=N+1}^{t} ||\frac{1}{i} (\prod_{j=i+1}^{t} A_{t+i+1-j}) v_i|| \le M,$$
(38)

which indicates that the following limit exists

$$\lim_{t \to \infty} \sum_{i=N+1}^{t} || \frac{1}{i} (\prod_{j=i+1}^{t} A_{t+i+1-j}) v_i || < \infty.$$
(39)

Note that an infinite series of vectors is convergent if its norm series is convergent [30]. Therefore, the following limit exists

$$\lim_{t \to \infty} \sum_{i=N+1}^{t} \frac{1}{i} (\prod_{j=i+1}^{t} A_{t+i+1-j}) v_i < \infty.$$
(40)

Combine (37) with (40), we conclude that the series w_{t+1} is convergent for $t \to \infty$.

Based on the above theorem, it is reasonable to take the terminate condition to be $||u_{t+1} - u_t|| < tol$. Moreover, if we reform (31) by u_1 , then

$$u_{t+1} = \prod_{i=1}^{t} A_{t+1-i} u_1 + \sum_{i=1}^{t} \frac{1}{i} (\prod_{j=i+1}^{t} A_{t+i+1-j}) v_i.$$
(41)

In order to keep u_{t+1} to be convergent fast, it is suggested to set $u_1 = 0$.

In the following, we analyse the relation between the solution u_t in SGTSVM and the optimal solution $u^* = (w^{*\top}, b^*)^{\top}$ in TWSVM.

Lemma 3.2. Let f_1, \ldots, f_T be a sequence of convex functions, and $u_1, \ldots, u_{T+1} \in \mathbb{R}^n$ be a sequence of vectors. For $t \geq 1$, $u_{t+1} = u_t - \eta_t \nabla_t$, where ∇_t belongs to the sub-gradient set of f_t at u_t and $\eta_t = 1/t$. Suppose $||u_t||$ and $||\nabla_t||$ have the upper bounds G_1 and G_2 , respectively. Then, for all $\theta \in \mathbb{R}^n$, we have (i) $\frac{1}{T} \sum_{t=1}^T f_t(u_t) \leq \frac{1}{T} \sum_{t=1}^T f_t(\theta) + G_2(G_1 + ||\theta||) + \frac{1}{2T}G_2^2(1 + \ln T);$ (ii) for sufficiently large T, given any $\varepsilon > 0$, then $\frac{1}{T} \sum_{t=1}^T f_t(u_t) \leq \frac{1}{T} \sum_{t=1}^T f_t(\theta) + \varepsilon$.

Proof. Since f_t is convex and ∇_t is the sub-gradient of f_t at u_t , we have that

$$f_t(u_t) - f_t(\theta) \le (u_t - \theta)^\top \nabla_t.$$
(42)

Note that

$$(u_t - \theta)^\top \nabla_t = \frac{1}{2\eta_t} (||u_t - \theta||^2 - ||u_{t+1} - \theta||^2) + \frac{\eta_t}{2} ||\nabla_t||^2.$$
(43)

Combine (42) and (43), we have

$$\sum_{t=1}^{T} (f_t(u_t) - f_t(\theta)) \\
\leq \frac{1}{2} \sum_{t=1}^{T} \frac{1}{\eta_t} (||u_t - \theta||^2 - ||u_{t+1} - \theta||^2) + \frac{1}{2} \sum_{t=1}^{T} (\eta_t ||\nabla_t||^2) \\
= \frac{1}{2} (\sum_{t=1}^{T} ||u_t - \theta||^2 - T||u_{T+1} - \theta||^2) + \frac{1}{2} \sum_{t=1}^{T} (\eta_t ||\nabla_t||^2) \\
\leq (G_1 + ||\theta||) \sum_{t=1}^{T} ||u_{T+1} - u_t|| + \frac{1}{2} G_2^2 (1 + \ln T) \\
= (G_1 + ||\theta||) \sum_{t=1}^{T} ||\sum_{i=t}^{T} \frac{1}{i} \nabla_i|| + \frac{1}{2} G_2^2 (1 + \ln T) \\
\leq T G_2 (G_1 + ||\theta||) + \frac{1}{2} G_2^2 (1 + \ln T).$$
(44)

Multiplying (44) by 1/T leads to the conclusion (i).

On the other hand, suppose $\lim_{T\to\infty} u_T = \tilde{u}$, we have $\lim_{T\to\infty} ||u_T|| = ||\tilde{u}||$.

Then, $\lim_{T \to \infty} \frac{1}{T} \sum_{t=1}^{T} ||u_t - \theta|| = \lim_{T \to \infty} ||u_T - \theta|| = ||\tilde{u} - \theta||$. Note that $\lim_{T \to \infty} \frac{G_2^2(1 + \ln T)}{T} = 0$. Given any $\varepsilon > 0$, for sufficiently large T,

$$\frac{1}{T} \sum_{t=1}^{T} (f_t(u_t) - f_t(\theta)) \\
\leq \frac{1}{2} (\frac{1}{T} \sum_{t=1}^{T} ||u_t - \theta||^2 - ||u_{T+1} - \theta||^2) + \frac{1}{2T} G_2^2 (1 + \ln T) \\
\leq \frac{1}{2} \varepsilon + \frac{1}{2} \varepsilon = \varepsilon.$$
(45)

We are now ready to bound the average instantaneous objective (26).

Theorem 3.2. For f_t (t = 1, ..., T) defined as (26) in SGTSVM, u_t (t = 1, ..., T) is constructed by (29), and u^* is the optimal solution to (25). Then, (i) there are two constants G_1 and G_2 (actually, they are the upper bounds of $||w_t||$ and $||\nabla_t||$, respectively) such that $\frac{1}{T} \sum_{t=1}^{T} f_t(u_t) \leq \frac{1}{T} \sum_{t=1}^{T} f_t(u^*) + G_2(G_1 + ||u^*||) + \frac{1}{2T}G_2^2(1 + \ln T);$ (ii) for sufficiently large T, given any $\varepsilon > 0$, then $\frac{1}{T} \sum_{t=1}^{T} f_t(u_t) \leq \frac{1}{T} \sum_{t=1}^{T} f_t(u^*) + \varepsilon$. *Proof.* Obviously, f_t (t = 1, ..., T) is convex. Let G_1 and G_2 respectively be the upper bounds of $||u_t||$ and $||\nabla_t||$, the conclusions come from Lemmas 3.1 and 3.2. In the following, let us discuss the relation between the solutions to SGTSVM and TWSVM with the uniform sampling.

Corollary 3.1. Assume the conditions stated in Theorem 3.1 and $m_1 = m_2$, where m_1 and m_2 are the sample number of X_1 and X_2 , respectively. Suppose $T = km_1$, where k > 0 is an integer, and each sample is selected k times at random. Then

(i) $f(u_T) \leq f(u^*) + G_2(G_1 + ||u^*|| + G_2) + \frac{1}{2T}G_1^2(1 + \ln T);$ (ii) for sufficiently large *T*, given any $\varepsilon > 0$, then $f(u_T) \leq f(u^*) + G_2^2 + \varepsilon$.

Proof. First, we prove that for all i, j = 1, 2, ..., T,

$$|f_t(u_i) - f_t(u_j)| \le G_2 ||u_i - u_j||, \quad t = 1, 2, \dots, T.$$
(46)

From the formation of $f_t(u)$, we have

$$|f_t(u_i) - f_t(u_j)| \leq \frac{1}{2} |||u_i||^2 - ||u_j||^2| + \frac{c_1}{2} |(u_i^{\top} z_t)^2 - (u_j^{\top} z_t)^2| + c_2 |(1 + u_i^{\top} \hat{z}_t)_+ - (1 + u_j^{\top} \hat{z}_t)_+|.$$
(47)

Since G_1 is the upper bound of $||u_t||$ $(t \ge 1)$ and M is the largest norm of the samples in the dataset, the first part, the second part, and the third part on the right hand of (47) are respectively

$$\frac{1}{2}|||u_i||^2 - ||u_j||^2| \le G_1||u_i - u_j||, \tag{48}$$

$$\frac{c_1}{2} |(u_i^{\top} z_t)^2 - (u_j^{\top} z_t)^2|
= \frac{c_1}{2} |(u_i + u_j)^{\top} z_t (u_i - u_j)^{\top} z_t|
\leq c_1 G_1 M^2 ||u_i - u_j||,$$
(49)

and

$$c_{2}|(1+u_{i}^{\top}\hat{z}_{t})_{+} - (1+u_{j}^{\top}\hat{z}_{t})_{+}|$$

$$= c_{2}|(u_{i}-u_{j})^{\top}\hat{z}_{t}|$$

$$\leq c_{2}M||u_{i}-u_{j}||.$$
(50)

Therefore, there is a constant $G_2 = G_1 + c_1 G_1 M^2 + c_2 M$ satisfying (46). From $u_{t+1} = u_t - \frac{1}{t} \nabla_t$, it is easy to obtain

$$u_{t+1} = u_1 - \sum_{i=1}^{t} \frac{1}{i} \nabla_t, \quad t = 1, 2, \dots, T.$$
 (51)

Thus, for $1 \leq i < j \leq T$,

$$||u_i - u_j|| = ||\sum_{t=i}^{j-1} \frac{1}{t} \nabla_t|| \le \sum_{t=i}^{j-1} \frac{1}{t} G_2.$$
(52)

Since $T = km_1 = km_2$, for all $u \in \mathbb{R}^n$, $\frac{1}{T} \sum_{t=1}^T f_t(u) = f(u)$. Note that f(u) is the objective of TWSVM. Based on (46) and (52), we have

$$f(u_{T}) - \frac{1}{T} \sum_{t=1}^{T} f_{t}(u_{t})$$

$$= \frac{1}{T} \sum_{t=1}^{T} (f_{t}(u_{T}) - f_{t}(u_{t}))$$

$$\leq \frac{1}{T} \sum_{t=1}^{T} G_{2} ||u_{T} - u_{t}||$$

$$\leq \frac{G_{2}^{2}(T-1)}{T}$$

$$\leq G_{2}^{2}.$$
(53)

Using the Theorem 3.1, we have the conclusion immediately.

If $m_1 \neq m_2$, we can modify the sampling rule to obtain the same result as one in Corollary 3.1.

Corollary 3.2. Assume the conditions stated in Corollary 3.1, but $m_1 \neq m_2$. Suppose $T = kd(m_1, m_2)$, where k > 0 is an integer and d is the least common multiple of m_1 and m_2 . The sample in X_1 is selected kd/m_1 times at random, and the one in X_2 is kd/m_2 times at random. Then (i) $f(u_T) \leq f(u^*) + G_2(G_1 + ||u^*|| + G_2) + \frac{1}{2T}G_1^2(1 + \ln T)$; (ii) for sufficiently large T, given any $\varepsilon > 0$, then $f(u_T) \leq f(u^*) + G_2^2 + \varepsilon$.

Note that for all $u \in \mathbb{R}^n$, $\frac{1}{T} \sum_{t=1}^T f_t(u) = f(u)$. The proof of the above corollary is the same as Corollary 3.1.

The above corollaries provide the approximations of u^* by u_T . If the sampling rule is not as stated in these corollaries, these upper bounds no longer holds. However, Kakade and Tewari [14] have shown a way to obtain a similar bounds with high probability.

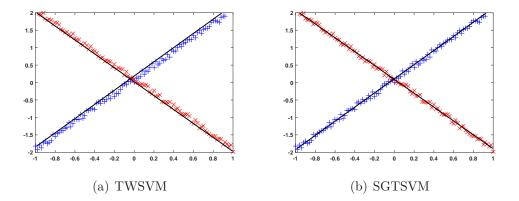


Figure 3: Results of TWSVM and SGTSVM on the "cross planes", where the black solid lines are $w_1^{\top}x + b_1 = 0$ and $w_2^{\top}x + b_2 = 0$, respectively.

4. Experiments

In the experiments, we compared our SGTSVM with SVM [7], PEGASOS [32], and TWSVM [12, 35] on several artificial and large scale problems. All of the methods were implemented on a PC with an Intel Core Duo processor (3.4 GHz) with 4 GB RAM.

4.1. Artificial datasets

On the artificial datasets, PEGASOS, TWSVM, and our SGTSVM were implemented by Matlab [22], and the corresponding SGTSVM Matlab codes were uploaded upon http://www.optimal-group.org/Resource/SGTSVM.html.

First of all, we consider the similarity between TWSVM and SGTSVM. These two methods were implemented on the "cross planes" dataset, where TWSVM was superior on this dataset [12]. Figure 3 shows the proximal lines on the dataset. It is obvious that the two proximal lines by SGTSVM is similar as the ones by TWSVM, so TWSVM and SGTSVM can precisely capture the data distribution, and thus both of them obtain the well classifier. To measure the similarity quantitatively, the optimums f_1 of (10) and f_2 of (11) in TWSVM were calculated compared with the ones of each iteration in SGTSVM on the "cross planes" and some UCI datasets [4] (e.g., dataset Australia which includes 690 samples with 14 features, dataset Creadit which includes 690 samples with 15 features, and dataset Hypothyroid which includes 3, 163 samples with 25 features). Linear TWSVM, SGTSVM,

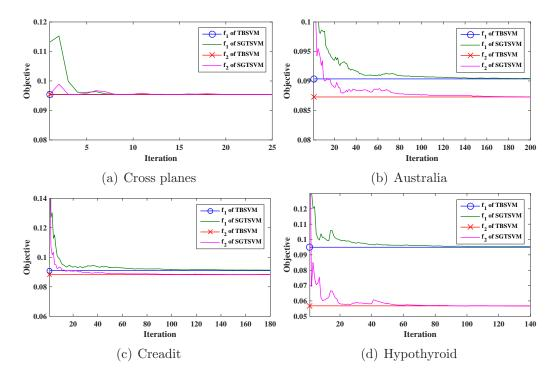


Figure 4: Results of linear TWSVM and SGTSVM on the four datasets, where the vertical axis denotes the objectives of f_1 and f_2 .

and their nonlinear versions were implemented, where the Gaussian kernel $K(x, y) = \exp\{-\mu ||x-y||^2\}$ was used for nonlinear versions. The parameters c_1, c_2, c_3, c_4 , and μ are fixed to 0.1. Figure 4 shows the results from the two linear classifiers, and Figure 5 corresponds to the nonlinear case. In Figures 4 and 5, the horizontal axis denotes the iteration of SGTSVM and the vertical axis denotes the objectives f_1 and f_2 of TWSVM and SGTSVM. Due to the objectives of TWSVM are constant, they are denoted by two horizontal lines, while the objectives of SGTSVM for each iteration are denoted by two broken lines in these figures. For different datasets, it can be seen that our SGTSVM converges to TWSVM after 20 iterations. For instance, linear SGTSVM converges to TWSVM after 150 iterations. Generally, SGTSVM converges to TWSVM after 150 iterations on these datasets either for linear or nonlinear case. Furthermore, the 10-fold cross validation [8] was used on these datasets. We ran TWSVM and SGTSVM 10 times,

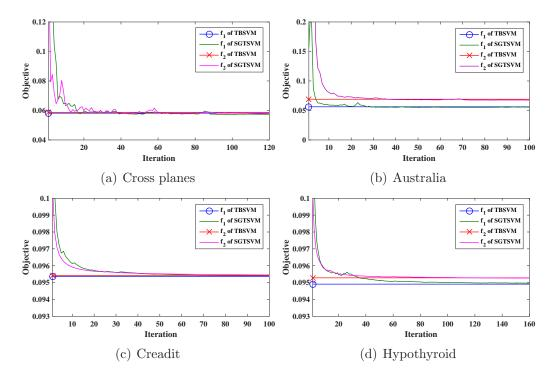


Figure 5: Results of nonlinear TWSVM and SGTSVM on the four datasets, where the vertical is the same as the one in Fig. 4.

and reported the mean accuracy and standard deviation on Table 1. The differences of the mean accuracies are no more than 2%, which implies the classifiers obtained by TWSVM and SGTSVM do not have significant difference.

Secondly, we test the stability of SGTSVM compared with PEGASOS. 100 datasets were generated randomly, and each dataset contain 10,000 samples in R, where 5,000 negative samples are from normal distribution N(-2, 1) and 5,000 positive ones are from N(2, 1). The best classification point is at zero. We implemented PEGASOS and SGTSVM without any restrictions on the 100 datasets and obtained 100 classifiers shown in Figure 6, where the upper right digit is the mean of these lines together with their standard deviation (the parameters c in PEGASOS, c_1, c_2, c_3 , and c_4 in SGTSVM were fixed to 0.1). It is clear that our SGTSVM obtains much more compact classification lines than PEGASOS. The mean line of SGTSVM is at -0.0016 which is closer to zero and its standard deviation is smaller than

Data	TWSVM^\dagger	SGTSVM^\dagger	TWSVM^{\sharp}	SGTSVM^{\sharp}
Cross Planes	$96.05 {\pm} 0.70$	$97.71 {\pm} 0.41$	99.01 ± 2.24	98.51 ± 2.15
Australia	$86.87 {\pm} 0.38$	$87.34{\pm}0.13$	87.10 ± 0.43	85.21 ± 0.16
Creadit	$85.78 {\pm} 0.32$	85.72 ± 0.23	$86.71 {\pm} 0.33$	85.21 ± 0.45
Hypothyroid	98.21 ± 0.09	$97.28 {\pm} 0.01$	$98.08 {\pm} 0.09$	98.07 ± 0.03

Table 1: Mean accuracy (%) with standard deviation of TWSVM and SGTSVM by 10-fold cross validation.

 † linear case; $^{\sharp}$ nonlinear case.

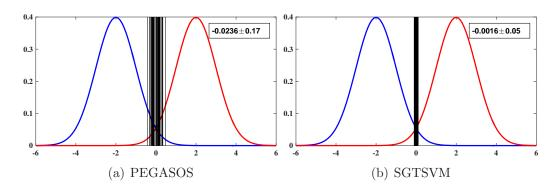


Figure 6: Results of PEGASOS and SGTSVM on 100 artificial datasets, where the 100 upright black solid lines are final classifiers.

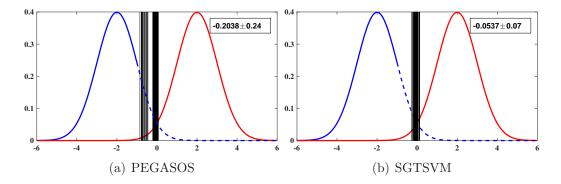


Figure 7: Results of PEGASOS and SGTSVM on 100 artificial datasets, where the 100 upright black solid lines are final classifiers, and the samples on the dash line is invisible for sampling.

PEGASOS. In order to investigate the effect of sampling, PEGASOS and SGTSVM were implemented on the above 100 datasets with the restricted sampling (i.e., some possible support vectors from negative samples in SVM and the samples close to these support vectors are invisible for sampling). Figure 7 shows the results of PEGASOS and SGTSVM, where the dash line denotes that the samples in this scope are invisible for sampling. From Figure 7, it can be seen that the classification lines by PEGASOS fall into two regions, while SGTSVM obtains a compact region. Thus, it means that the possible support vectors significantly influence PEGASOS, while SGTSVM relatively relies on the data distribution. From Figures 6 and 7, PEGASOS always acquires a mean classification line further from zero with a larger standard deviation than SGTSVM. Therefore, SGTSVM is more stable than PEGASOS on these datasets with or without restricted sampling. To further show the classifiers' stability, we recorded the classification accuracies (%) of PEGASOS and SGTSVM on one of the 100 datasets. PEGASOS and SGTSVM were implemented 100 times on this dataset, where the parameters were set as before and two methods were iterated 200 times. Every accuracies of these methods are reported in Figure 8. From Figure 8, the accuracies of SGTSVM belong to [99.0, 99.5] while PEGASOS is [96.5, 99.5], which indicates SGTSVM is more stable than PEGASOS from the aspect of classification result. Although PEGASOS obtains the highest accuracy in this test, SGTSVM obtains higher accuracies than PEGASOS in most cases.

Finally, we test the convergence of PEGASOS and SGTSVM. A dataset

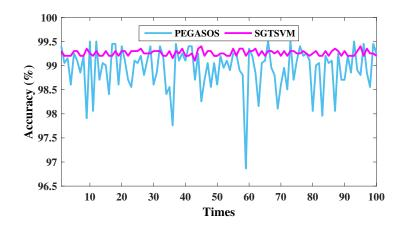


Figure 8: Accuracies of PEGASOS and SGTSVM on a normal distribution dataset, where each method is implemented 100 times.

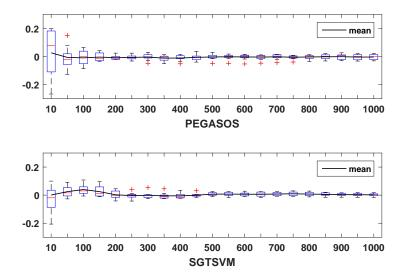


Figure 9: Results of PEGASOS and SGTSVM on a normal distribution dataset, where each method is implemented 10 times. The horizontal axis is the iteration and the vertical one is the classification location.

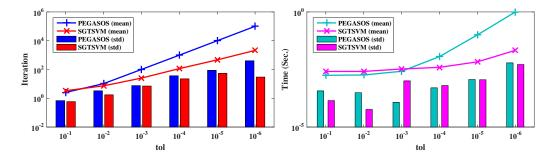


Figure 10: Iteration and time of PEGASOS and SGTSVM on a normal distribution dataset, where each method is implemented 100 times.

contains 20,000 samples in R was generated randomly, where 10,000 negative samples are from normal distribution N(-2, 1) and 10,000 positive ones are from N(2,1). PEGASOS and SGTSVM were implemented 10 times and each method was iterated 1,000 times. The current classification locations for different iterations were reported in Figure 9, where the horizontal axis is the iteration and the vertical one is the classification location. From Figure 9, it can be seen that: (i) the initial selected samples do not very affect both PEGASOS and SGTSVM after iterating 150 times; (ii) after iterating 100 times, the classification locations of two methods are centralized to zero and the error is less than 0.1; (iii) it is important that PEGASOS gets higher error after iterating 800 times than SGTSVM, indicates PEGASOS converges slower than SGTSVM. To more precisely discuss the convergence, PEGASOS and SGTSVM were implemented 100 times and each method was terminated by the solution error parameter tol (more details about tol can be found in Algorithm 1). tol is selected from $\{10^i | i = -1, -2, \dots, -6\}$, and the corresponding iteration and spent time are reported in Figure 10. It is clear from Figure 10 that our SGTSVM converges faster than PEGASOS when $tol \leq 10^{-3}$. Moreover, if one needs smaller solution error such as $tol = 10^{-4}$ or $tol = 10^{-5}$, the iterations of PEGASOS would be about 10 times more than SGTSVM, and it would be 100 times when $tol = 10^{-6}$ (thus the learning time between PEGASOS and SGTSVM is more than a hundredfold). Therefore, SGTSVM converges much faster than PEGASOS.

4.2. Large scale datasets

To test the feasibility of these methods on large scale datasets, we ran SVM, PEGASOS, and SGTSVM on six large scale datasets [4]. Table 2 shows

Data	Name	No. of samples	Dimension	Ratio
(a)	Skin	245,057	3	0.262
(b)	Gashome	928,990	10	0.578
(c)	Susy	5,000,000	18	0.844
(d)	Kddcup	4,898,432	41	0.248
(e)	Gas	8,386,764	16	0.077
(f)	Hepmass	10,500,000	28	1.000

Table 2: The details of the large scale datasets.

the details of the large scale datasets, where Ratio in Table 2 is the sample number of positive class than negative one. Each dataset is split into two subsets where one (including 90% samples) is used for training and the other (including 10% samples) is used for testing. SVM is implemented by Liblinear [9], while PEGASOS and SGTSVM are implemented by the softwares written in C language. The corresponding softwares can be downloaded from http://www.optimal-group.org/Resource/SGTSVM.html. For nonlinear SGTSVM, the reduced kernel [18] is used and the kernel size is fixed to 100.

First, let us test the influence of parameter tol on PEGASOS and SGTSVM. These methods were implemented on the large scale datasets, where tol was respectively set to $\{10^i | i = -1, -2, \ldots, -6\}$ and other parameters were fixed to 0.1. The testing accuracy and learning time are reported in Figure 11. By comparing Figure 11 (a), (c), and (e), it can be seen that our SGTSVM (including linear and nonlinear cases) is more stable than PEGASOS when $tol \leq 10^{-4}$. In order to select a high accuracy with an acceptable learning time from Figure 11, tol is set to 10^{-6} for PEGASOS, and it is set to 10^{-4} for SGTSVM.

Then, we compare SVM and PEGASOS with our SGTSVM with fixed tol on these datasets. These methods' accuracies are recorded in Table 3, where validation accuracy is obtained by 5-fold cross validation on the training subset, and testing accuracy is obtained by the testing subset. The parameters c in SVM and PEGASOS, c_1 , c_2 , c_3 , and c_4 in SGTSVM are selected from $\{2^i | i = -8, -7, \ldots, 1\}$, and the Gaussian kernel parameter μ in nonlinear SGTSVM is selected from $\{2^i | i = -10, -9, \ldots, -1\}$. For simplicity, we also set $c_1 = c_3$ and $c_2 = c_4$ in SGTSVM. The optimal parameters are recorded in Table 4. From Table 3, it is obvious that our SGTSVM owns the highest

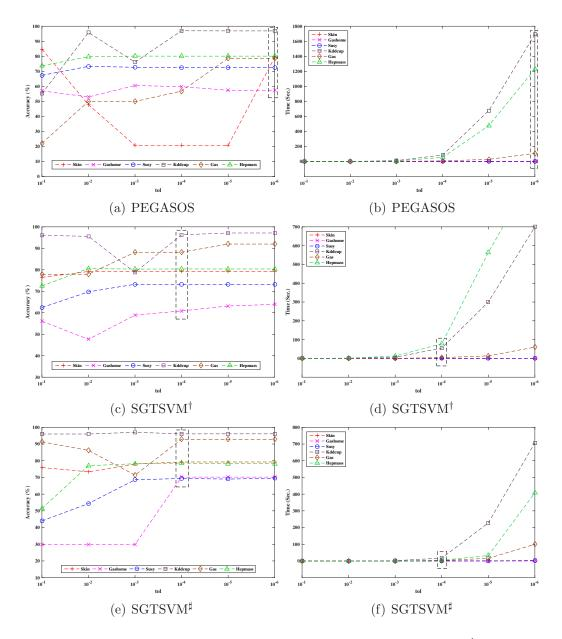


Figure 11: The accuracy and learning time of PEGASOS, linear SGTSVM (^{\dagger}), and non-linear SGTSVM (^{\ddagger}) on six large scale datasets. The dashed box corresponds to the chosen parameter *tol*.

Data		SVM	PEGASOS	SGTSVM^\dagger	SGTSVM [♯]
Skin	validation $(\%)$	78.87	82.46	85.23	84.70
$245,\!057\!\times\!3$	testing(%)	84.28	85.39	87.70	85.34
Gashome	validation($\%$)	49.11	70.09	67.50	74.49
$919,\!438\! imes\! 10$	testing(%)	82.57	72.85	76.09	89.13
Susy	validation($\%$)	78.41	54.11	76.14	69.90
$5,\!000,\!000\!\times\!18$	testing(%)	78.52	56.44	75.09	68.61
Kddcup	validation($\%$)	*	96.39	95.24	93.19
$4,\!898,\!432\!\times\!41$	testing(%)	*	96.42	97.45	99.20
Gas	validation(%)	*	69.77	89.73	92.60
$8,\!386,\!764\! imes\!16$	testing(%)	*	50.54	92.45	92.86
Hepmass	validation($\%$)	*	80.63	80.80	82.18
$10,\!500,\!000\!\times\!28$	testing(%)	*	80.84	81.10	79.59

Table 3: The results on the large scale datasets.

 $^{\dagger}linear\ case;^{\sharp}nonlinear\ case;\ ^{\ast}out\ of\ memory.$

Data		SVM	PEGASOS	SGTSVM^\dagger	SGTSVM^{\sharp}
		с	С	$c_1 = c_3, c_2 = c_4$	$c_1 = c_3, c_2 = c_4, \mu$
		2^i	2^i	$2^{i}, 2^{j}$	$2^{i}, 2^{j}, 2^{k}$
Skin	validation	-1	-6	0,-5	-6,-5,-3
	testing	-1	-4	1,-6	-1,0,-9
Gashome	validation	0	-6	-4,-5	-3,-5,-2
	testing	-1	-1	-8,-7	-8,-1,-2
Susy	validation	1	0	-2,-6	-3,-1,-4
	testing	0	-7	-1,-3	-3,-3,-3
Kddcup	validation	NA	-6	-8,-4	0,-3,-4
	testing	NA	-2	-8,-4	-6,-1,-8
Gas	validation	NA	-1	-4,0	-1,-1,-6
	testing	NA	1	-3,1	-4,-8,-6
Hepmass	validation	NA	0	-1,-2	-4,-1,-3
	testing	NA	0	0,-2	-4,-2,-3

Table 4: The optimal parameters of SVM, PEGASOS, and SGTSVM.

 ${}^{\dagger}linear\ case;{}^{\sharp}nonlinear\ case.$

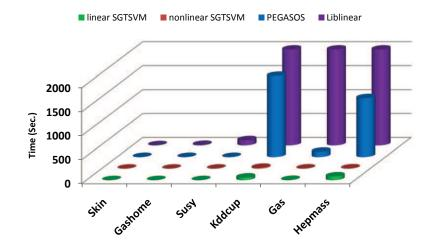


Figure 12: Learning time of SGTSVM, PEGASOS, and Liblinear on the large scale datasets with the optimal parameters.

accuracies on 9 groups of comparisons, and performs as well as SVM or PE-GASOS on the other 3 groups. However, SVM performs much worse than SGTSVM on the dataset Gashome and cannot work on three much larger datasets. Though PEGASOS can work on these datasets, it performs much worse than SGTSVM on Susy and Gas. To further comparing the learning time of these methods, we report the one-run time in Figure 12 with the optimal parameters. It is obvious that SGTSVM (including linear and nonlinear cases) is much faster than the others. Thus, our SGTSVM is comparable to SVM and PEGASOS on these large scale datasets. In addition, the softwares of SGTSVM and PEGASOS need much less RAM than Liblinear (the software of SVM). In detail, Liblinear needs store the entire training set in RAM, while PEGASOS and SGTSVM only store a subset related to the iteration. Due to the required memory of Liblinear increases with the size of dataset, it tends to out of memory with the increasing data size, while the same thing does not appear in PEGASOS or SGTSVM.

5. Conclusion

The stochastic gradient twin support vector machines (SGTSVM) based on stochastic gradient decent algorithm has been proposed. By hiring the nonparallel hyperplanes, SGTSVM is more stable on stochastic sampling than PEGASOS. In theory, we prove that SGTSVM is convergent, and it is an approximation of TWSVM with uniform sampling. Experimental results have confirmed the merits of SGTSVM and shown our SGTSVM has better accuracy compared with Liblinear and PEGASOS with the fastest learning speed. For practical convenience, the corresponding SGTSVM codes (including Matlab and C language) can be downloaded from http://www.optimal-group.org/Resource/For the future work, it is possible to design some special sampling for SGTSVM to obtain more powerful performance, together with applying SGTSVM on the bigdata problems.

Acknowledgment

This work is supported by the National Natural Science Foundation of China (Nos. 11501310, 11201426, and 11371365), the Natural Science Foundation of Inner Mongolia Autonomous Region of China (No. 2015BS0606), and the Zhejiang Provincial Natural Science Foundation of China (No. LY15F 030013).

References

- [1] M.S. Bazarra, H.D. Sherali, and C.M. Shetty. Nonlinear ProgrammingTheory and Algorithms, second ed. Wiley, 2004.
- [2] A. Bennar and J.M. Monnez. Almost sure convergence of a stochastic approximation process in a convex set. *International Journal of Applied Mathematics*, 20(5):713–722, 2007.
- [3] J.B. Bi and V.N. Vapnik. *Learning with rigorous support vector machines.* Springer, 2003.
- [4] C.L. Blake and C.J. Merz. UCI Repository for Machine Learning Databases. http://www.ics.uci.edu/~mlearn/MLRepository.html, 1998.
- [5] C.C. Chang and C.J. Lin. LIBSVM: A library for support vector machines. http://www.csie.ntu.edu.tw/~cjlin, 2001.
- [6] W.J. Chen, Y.H. Shao, C.N. Li, and N.Y. Deng. Mltsvm: A novel twin support vector machine to multi-label learning. *Pattern Recognition*, 52:61–74, 2015.

- [7] C. Cortes and V.N. Vapnik. Support vector networks. *Machine Learning*, 20:273–297, 1995.
- [8] R.O. Duda, P.E. Hart, and D.G. Stork. Pattern Classification, 2nd Edition. John Wiley and Sons, 2001.
- [9] R.E. Fan, K.W. Chang, C.J. Hsieh, X.R. Wang, and C.J. Lin. LIB-LINEAR: a library for large linear classification. *Journal of Machine Learning Research*, 9:1871–1874, 2008.
- [10] G.H. Golub and L.C.F. Van. *Matrix Computations*. The John Hopkins University Press, 1996.
- [11] H. Ince and T.B. Trafalis. Support vector machine for regression and applications to financial forecasting. In *International Joint Conference* on Neural Networks, pages 6348–6354, Italy, 2002.
- [12] Jayadeva, R. Khemchandani, and S. Chandra. Twin support vector machines for pattern classification. *IEEE Trans.PatternAnal. Machine Intell*, 29(5):905–910, 2007.
- [13] T. Joachims. Making large-scale SVM learning practical. In Advances in Kernel Methods-Support Vector Learning, pages 169–184, Cambridge, 1998.
- [14] S.M. Kakade and A. Tewari. On the generalization ability of online strongly convex programming algorithms. In Advances in Neural Information Processing Systems, pages 801–808, 2009.
- [15] R. Khemchandani, Jayadeva, and S. Chandra. Optimal kernel selection in twin support vector machines. *Optimization Letters*, 3:77–88, 2009.
- [16] J. Kivinen, A.J. Smola, and R.C. Williamson. Online learning with kernels. Signal Processing, IEEE Transactions on, 52(8):2165–2176, 2004.
- [17] T.N. Lal, M. Schröder, T. Hinterberger, J. Weston, M. Bogdan, N. Birbaumer, and B. Schölkopf. Support vector channel selection in BCI. *Data Mining and Knowledge Discovery*, 51(6):1003–1010, 2004.
- [18] Y.J. Lee and O.L. Mangasarian. RSVM: Reduced support vector machines. In *First SIAM International Conference on Data Mining*, pages 5–7, Chicago, IL, USA, 2001.

- [19] D.W. Li, Y.J. Tian, and H.G. Xu. Deep twin support vector machine. In Data Mining Workshop (ICDMW), 2014 IEEE International Conference on, pages 65–73. IEEE, 2014.
- [20] O.L. Mangasarian. Nonlinear Programming. SIAM, 1994.
- [21] O.L. Mangasarian and E.W. Wild. Multisurface proximal support vector classification via generalize eigenvalues. *IEEE Trans.PatternAnal. Machine Intell*, 28(1):69–74, 2006.
- [22] Matlab. User's Guide, The MathWorks, Inc. http://www.mathworks.com, 1994-2010.
- [23] W.S. Noble. Support vector machine applications in computational biology. In Kernel Methods in Computational Biology, Cambridge, 2004.
- [24] X.J. Peng. TPMSVM: A novel twin parametric-margin support vector machine for pattern recognition. *Pattern Recognition*, 44(10-11):2678– 2692, 2011.
- [25] J. Platt. Fast training of support vector machines using sequential minimal optimization. In Advances in kernel methods-support vector learning, pages 185–208, Cambridge, MA: MIT Press, 1999.
- [26] Z. Qi, Y. Tian, and Y. Shi. Laplacian twin support vector machine for semi-supervised classification. *Neural Networks*, 35:46–53, 2012.
- [27] Z. Qi, Y. Tian, and Y. Shi. Twin support vector machine with universum data. Neural Networks, 36:112–119, 2012.
- [28] Z. Qi, Y. Tian, and Y. Shi. Robust twin support vector machine for pattern classification. *Pattern Recognition*, 46(1):305–316, 2013.
- [29] Z. Qi, Y. Tian, and Y. Shi. Successive overrelaxation for laplacian support vector machine. *IEEE transactions on neural networks and learning* systems, 26(4):674–683, 2015.
- [30] W. Rudin. Principles of mathematical analysis, volume 3. McGraw-Hill New York, 1964.
- [31] B. Schölkopf and A. Smola. *Learning with kernels*. MA:MIT Press, Cambridge, 2002.

- [32] S.S. Shai, Y. Singer, N. Srebro, and A. Cotter. Pegasos: Primal estimated sub-gradient solver for svm. *Mathematical programming*, 127(1):3–30, 2011.
- [33] Y.H. Shao, W.L. Chen, J.J. Zhang, Z. Wang, and N.Y. Deng. An efficient weighted lagrangian twin support vector machine for imbalanced data classification. *Pattern Recognition*, 47(9):3158–3167, 2014.
- [34] Y.H. Shao and N.Y. Deng. A coordinate descent margin based-twin support vector machine for classification. *Neural Networks*, 25:114–121, 2012.
- [35] Y.H. Shao, C.H. Zhang, X.B. Wang, and N.Y. Deng. Improvements on twin support vector machines. *IEEE Transactions on Neural Networks*, 22(6):962 – 968, 2011.
- [36] Y. Tian, Z. Qi, and X. Ju. Nonparallel support vector machines for pattern classification. *IEEE transactions on cybernetics*, 44(7):1067– 1079, 2014.
- [37] Y.J. Tian and Y. Ping. Large-scale linear nonparallel support vector machine solver. *Neural Networks*, 50:166–174, 2014.
- [38] Z. Wang, Y.H. Shao, L. Bai, and N.Y. Deng. Twin support vector machine for clustering. *IEEE Transactions on Neural Networks and Learning Systems*, 26(10):2583–2588, 2015.
- [39] Z. Wang, Y.H. Shao, and T.R. Wu. A ga-based model selection for smooth twin parametric-margin support vector machine. *Pattern Recognition*, 46(8):2267–2277, 2013.
- [40] Z. Wang, Y.H. Shao, and T.R. Wu. Proximal parametric-margin support vector classifier and its applications. *Neural Computing and Applications*, 24(3-4):755–764, 2014.
- [41] W. Xu. Towards optimal one pass large scale learning with averaged stochastic gradient descent. arXiv preprint arXiv:1107.2490, 2011.
- [42] C.H. Zhang, Y.J. Tian, and N.Y. Deng. The new interpretation of support vector machines on statistical learning theory. *Science China*, 53(1):151–164, 2010.

[43] T. Zhang. Solving large scale linear prediction problems using stochastic gradient descent algorithms. In *Proceedings of the twenty-first international conference on Machine learning*, page 116. ACM, 2004.