P-wave $\pi\pi$ scattering and the ρ resonance from lattice QCD

Constantia Alexandrou,^{1,2} Luka Leskovec,^{3,*} Stefan Meinel,^{3,4,†} John Negele,⁵ Srijit Paul,²

Marcus Petschlies,^{6,‡} Andrew Pochinsky,⁵ Gumaro Rendon,³ and Sergey Syritsyn^{4,7}

¹Department of Physics, University of Cyprus, P.O. Box 20537, 1678 Nicosia, Cyprus

²Computation-based Science and Technology Research Center, Cyprus Institute, 20 Kavafi Str., 2121 Nicosia, Cyprus

³Department of Physics, University of Arizona, Tucson, AZ 85721, USA

⁴RIKEN BNL Research Center, Brookhaven National Laboratory, Upton, NY 11973, USA

⁵Center for Theoretical Physics, Laboratory for Nuclear Science and Department of

Physics, Massachusetts Institute of Technology, Cambridge, Massachusetts 02139, USA

⁶Helmholtz-Institut für Strahlen- und Kernphysik, Rheinische

Friedrich-Wilhelms-Universität Bonn, Nußallee 14-16, D-53115 Bonn, Germany

⁷Department of Physics and Astronomy, Stony Brook University, Stony Brook, NY 11794, USA

(Dated: July 20, 2017)

We calculate the parameters describing elastic I = 1, P-wave $\pi\pi$ scattering using lattice QCD with 2 + 1 flavors of clover fermions. Our calculation is performed with a pion mass of $m_{\pi} \approx$ 320 MeV and a lattice size of $L \approx 3.6$ fm. We construct the two-point correlation matrices with both quark-antiquark and two-hadron interpolating fields using a combination of smeared forward, sequential and stochastic propagators. The spectra in all relevant irreducible representations for total momenta $|\vec{P}| \leq \sqrt{3} \frac{2\pi}{L}$ are extracted with two alternative methods: a variational analysis as well as multi-exponential matrix fits. We perform an analysis using Lüscher's formalism for the energies below the inelastic thresholds, and investigate several phase shift models, including possible nonresonant contributions. We find that our data are well described by the minimal Breit-Wigner form, with no statistically significant nonresonant component. In determining the ρ resonance mass and coupling we compare two different approaches: fitting the individually extracted phase shifts versus fitting the *t*-matrix model directly to the energy spectrum. We find that both methods give consistent results, and at a pion mass of $am_{\pi} = 0.18295(36)_{stat}$ obtain $g_{\rho\pi\pi} = 5.69(13)_{stat}(16)_{sys}$, $am_{\rho} = 0.4609(16)_{stat}(14)_{sys}$, and $am_{\rho}/am_N = 0.7476(38)_{stat}(23)_{sys}$, where the first uncertainty is statistical and the second is the systematic uncertainty due to the choice of fit ranges.

I. INTRODUCTION

One of the most fascinating phenomena of QCD is the hadronic spectrum: a complex set of composite particles arising from the interactions between quarks and gluons. If we neglect the electromagnetic and weak interactions, we can distinguish hadrons that are stable, i.e. those that do not decay via the strong interaction (for example the pion), and hadrons that are unstable, such as the ρ meson.

The ρ meson is an isotriplet of short-lived hadronic resonances with quantum numbers $J^{PC} = 1^{--}$, which has been observed in multiple decay modes, including $\pi\pi$ (with a branching ratio of 99.9%), $\pi\pi\pi\pi\pi$, $K\bar{K}$, and $\pi\gamma$ [1]. The two most important parameters of the ρ meson are its resonant mass m_{ρ} and its decay width $\Gamma_{\rho\to\pi\pi}$. Both have been studied extensively with lattice QCD [2–18], but many questions remain open, concerning for example the detailed dependence on the quark masses, the effects of $N_f = 2+1$ versus $N_f = 2$ sea quarks, the coupling to the $K\bar{K}$ channel, and the size of discretization errors for different lattice actions.

The ρ resonance corresponds to a pole in the I = 1 *P*-wave $\pi\pi$ scattering amplitude. This scattering amplitude plays an important role in many Standard Model processes, and its energy dependence must be determined accurately as part of lattice calculations of matrix elements involving the ρ [19], such as $\pi\gamma \rightarrow \rho(\rightarrow \pi\pi)$ [20, 21] and $B \rightarrow \rho(\rightarrow \pi\pi) \ell \bar{\nu}_{\ell}$.

In this work, we use the Lüscher method to study the ρ resonance in $\pi\pi$ scattering with lattice QCD. The energy levels of a two-hadron system in a finite volume are shifted by the interactions between the hadrons. These energy shifts are related to the infinite-volume scattering matrix via the Lüscher quantization condition [22]. The Lüscher method was initially derived for the scattering of spin-0 particles in the rest frame [22], and was extended to moving frames for the case of scattering of two particles with equal mass in Refs. [23–25]. Further generalizations to coupled channels, particles of unequal mass, arbitary spin, and three-particle systems were given in Refs. [26-30]. Other methods that have been used to study resonances are the Hamiltionian effective field theory approach [31], which is similar to the Lüscher method, the HALQCD approach [32], where the Nambu-Bethe-Salpeter wave func-

^{*} leskovec@email.arizona.edu

[†] smeinel@email.arizona.edu

[‡] marcus.petschlies@hiskp.uni-bonn.de

tion is calculated and used to determine a potential between two hadrons, and the method of Refs. [33–35], which uses a perturbative interpretation of the mixing of nearby states.

We construct two-point correlation matrices with two different types of interpolating fields: quarkantiquark interpolators, and two-pion-scattering interpolators. From these correlation matrices, we extract the energy spectrum below the $K\bar{K}$ and $\pi\pi\pi\pi$ thresholds using two different analysis methods: 1) the variational approach, also known as the generalized eigenvalue problem, and 2), multi-exponential fits directly to the correlation matrix. We carefully compare the results from both methods and estimate the systematic uncertainties associated with the choice of the fit range.

In our Lüscher analysis of the elastic $\pi\pi$ scattering, we again compare two different methods: 1) mapping each individual energy level to a corresponding scattering phase shift, and then fitting Breit-Wigner-like models to the results, and 2) fitting the models for the *t*-matrix directly to the energy spectrum, as was proposed in Ref. [36]. In constructing the models, we also allow for a possible nonresonant contribution.

Our calculation includes $N_f = 2 + 1$ dynamical quark flavors, implemented with a clover-improved Wilson action. We use a single ensemble of gauge configurations on a $32^3 \times 96$ lattice with $a \approx 0.114$ fm, corresponding to a large physical volume of $(3.6 \text{ fm})^3 \times (10.9 \text{ fm})$. The calculation is performed in the isospin limit with a light-quark mass corresponding to a pion mass of approximately 320 MeV.

The paper is organized as follows: We begin by briefly reviewing the continuum description of elastic $\pi\pi$ scattering in Sec. II. Section III contains our lattice parameters and includes an analysis of the pion dispersion relation. Our choice of interpolating fields and the construction of the two-point correlation matrices are described in Sec. IV, and the analysis of the energy spectrum is reported in Sec. V. The formalism of the Lüscher analysis is reviewed in Sec. VI, while the numerical results for the scattering phase shifts and resonance parameters are discussed in Sec. VII.In Sec. VII we also present a detailed comparison with previous lattice calculations and discuss systematic uncertainties. We conclude in Sec. VIII.

II. ABOUT $\pi\pi$ SCATTERING

In this section we briefly review the formalism describing elastic $\pi\pi$ *P*-wave scattering in the $I(J^{PC}) = 1(1^{--})$ channel in the continuum [37].

We express the 1×1 elastic scattering "matrix"

as

$$S_{\ell}(s) = 1 + 2i t_{\ell}(s),$$
 (1)

where t_{ℓ} is the *t*-matrix (also known as the scattering amplitude), which depends on the invariant mass *s* of the system, and ℓ is the partial wave of the scattering channel. The t_{ℓ} matrix is related to the scattering phase shift δ_{ℓ} via

$$t_{\ell}(s) = \frac{1}{\cot \delta_{\ell}(s) - \mathbf{i}}.$$
(2)

A resonant contribution to $t_{\ell}(s)$ can be described¹ by a Breit-Wigner (BW) form,

$$t_{\ell}(s) = \frac{\sqrt{s}\,\Gamma(s)}{m_R^2 - s - \mathrm{i}\sqrt{s}\,\Gamma(s)},\tag{3}$$

which corresponds to the phase shift

$$\delta_{\ell}(s) = \arctan \frac{\sqrt{s} \, \Gamma(s)}{m_{R}^{2} - s}.$$
(4)

In this work, we consider two different forms for the $\ell = 1$ decay width $\Gamma(s)$:

• **BW I:** *P*-wave decay width:

$$\Gamma_I(s) = \frac{g_{\rho\pi\pi}^2}{6\pi} \frac{k^3}{s},\tag{5}$$

where $g_{\rho\pi\pi}$ is the coupling between the $\pi\pi$ scattering channel and the ρ resonance, and kis the scattering momentum defined via $\sqrt{s} = 2\sqrt{m_{\pi}^2 + k^2}$. This form was used in most previous lattice QCD studies.

• **BW II:** *P*-wave decay width modified with Blatt-Weisskopf barrier factors [39]:

$$\Gamma_{II}(s) = \frac{g_{\rho\pi\pi}^2}{6\pi} \frac{k^3}{s} \frac{1 + (k_R r_0)^2}{1 + (k r_0)^2},\tag{6}$$

where k_R is the scattering momentum at the resonance position and r_0 is the radius of the centrifugal barrier.

In certain cases, for example in *P*-wave $N\pi$ scattering, the phase shift is known to receive both resonant and nonresonant (NR) contributions [40]. We also allow for this possibility in our analysis of $\pi\pi$ scattering and write the full *P*-wave phase shift as

$$\delta_1(s) = \delta_1^{BW}(s) + \delta_1^{NR}(s). \tag{7}$$

We investigate three different models for a nonresonant background contribution δ_1^{NR} :

¹ Note that a typical Breit-Wigner model does not work for very broad resonance such as the σ and κ scalar resonances [38].

• **NR I:** a constant nonresonant phase *A*:

$$\delta_1^{NR}(s) = A. \tag{8}$$

• NR II: a nonresonant phase depending linearly on s:

$$\delta_1^{NR}(s) = A + Bs,\tag{9}$$

where A and B are free parameters.

• **NR III:** zeroth order nonresonant effectiverange expansion (ERE):

$$\delta_1^{NR}(s) = \operatorname{arccot} \frac{2a_1^{-1}}{\sqrt{s - s^{thres}}},\tag{10}$$

where a_1^{-1} is the inverse scattering length and $s^{thres} = 4m_{\pi}^2$ is the $\pi\pi$ threshold invariant mass.

III. LATTICE PARAMETERS

A. Gauge Ensemble

The parameters of the lattice gauge-field ensemble are given in Table I. The gluon action is a tadpoleimproved tree-level Symanzik action [41–44]. We use the same clover-improved Wilson action [45, 46] for the sea and valence quarks. The gauge links in the fermion action are smeared using one level of stout smearing [47] with staple weight $\rho = 0.125$ (the smearing smoothes out short-distance fluctuations and alleviates instabilities associated with low quark masses). The lattice scale reported in Table I was determined from the $\Upsilon(2S) - \Upsilon(1S)$ splitting [48, 49] calculated with NRQCD [50] at the physical *b*-quark mass. The strange-quark mass is consistent with its physical value as indicated by the " η_s " mass [48, 51].

B. The pion mass and dispersion relation

To determine the ρ resonance parameters with the Lüscher method we need to know the pion dispersion relation. We performed a fit of the pion energies using the form $(aE)^2 = (am_{\pi})^2 + c^2(ap)^2$ in the range $0 \le p^2 \le 3(2\pi/L)^2$, which yields $am_{\pi} = 0.18295(36)$ and $c^2 = 1.0195(86)$, as shown in Fig. 1. Given that c^2 is consistent with 1 within 2%, we use the relativistic dispersion relation $(aE)^2 = (am_{\pi})^2 + (ap)^2$ in the subsequent analysis.

	C13
$N_L^3 \times N_T$	$32^3 \times 96$
β	6.1
N_f	2 + 1
c_{sw}	1.2493097
$am_{u,d}$	-0.285
am_s	-0.245
Nconfig	1041
$a \; [fm]$	0.11403(77)
$L [\mathrm{fm}]$	3.649(25)
am_{π}	0.18295(36)
am_N	0.6165(23)
am_{η_s}	0.3882(19)
$m_{\pi}L$	5.865(32)

TABLE I. Details of the gauge-field ensemble. N_L and N_T denote the number of lattice points in the spatial and time directions. The lattice spacing, a, was determined using the $\Upsilon(2S) - \Upsilon(1S)$ splitting. The ensemble was generated with $N_f = 2 + 1$ flavors of sea quarks with bare masses $am_{u,d}$ and am_s , which lead to the given values of am_{π} , am_N , and am_{η_s} . The η_s is an artificial pseudoscalar $s\bar{s}$ meson that can be used to tune the strange-quark mass [48, 51]. The uncertainties given here are statistical only.

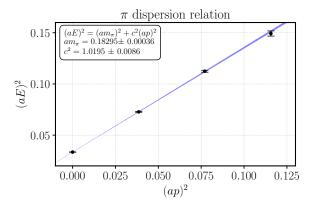


FIG. 1. Pion dispersion relation. The π mass and speed of light determined from the dispersion relation are consistent with a relativistic dispersion relation with the rest frame π energy.

IV. INTERPOLATING FIELDS AND TWO-POINT FUNCTIONS

The Lüscher quantization condition relates the infinite-volume $\pi\pi$ scattering phase shifts to the finite-volume energy spectrum [22]. The first step in our calculation is therefore to determine this energy spectrum from appropriate two-point correlation functions.

If there were no interactions between the two pi-

ons, the discrete energy levels of the two-pion system in a cubic lattice of size L would be equal to

$$E_{non-int}^{\vec{P}} = \sqrt{m_{\pi}^2 + |\vec{k}_1|^2} + \sqrt{m_{\pi}^2 + |\vec{k}_2|^2}, \quad (11)$$

where

$$\vec{k}_1 = \frac{2\pi}{L}\vec{d}_1, \ \vec{k}_2 = \frac{2\pi}{L}\vec{d}_2, \ \vec{d}_1, \vec{d}_2 \in \mathbb{Z}^3,$$
 (12)

and the total momentum is $\vec{P} = \vec{k_1} + \vec{k_2}$. In the presence of interactions, the individual momenta $\vec{k_1}$ and $\vec{k_2}$ are no longer good quantum numbers, but the total momentum still is, and takes on the values

$$\vec{P} = \frac{2\pi}{L}\vec{d}, \quad \vec{d} \in \mathbb{Z}^3.$$
(13)

We denote the interacting energy levels as

$$E_n^{\vec{P}},\tag{14}$$

where n denotes the n-th state with the given total momentum (and any other relevant quantum numbers). We relate these energies to the corresponding center-of-mass energies

$$E_{n,CM}^{\vec{P}} = \sqrt{s_n^{\vec{P}}} = \sqrt{(E_n^{\vec{P}})^2 - \vec{P}^2},\qquad(15)$$

and define the scattering momentum $k_n^{\vec{P}}$ via

$$\sqrt{s_n^{\vec{P}}} = 2\sqrt{m_\pi^2 + (k_n^{\vec{P}})^2}.$$
 (16)

Note that $k_n^{\vec{P}}$ is not a lattice momentum, and can take on continuous (possibly even imaginary) values. The interacting energy levels, and hence the scattering momenta, depend on the scattering phase shifts, the lattice size L, and the symmetries of the two-particle system, as described by the Lüscher quantization condition and its generalization to moving frames [22, 24, 25].

We aim to determine the values of the scattering phase shift $\delta_1(s)$ for many values of s near the ρ resonance mass. The fairly large lattice volume we use $(L \approx 3.6 \text{ fm})$ allows us to obtain a sufficient number of energy levels in the region of interest from only the single volume combined with multiple moving frames, \vec{P} . In this work, we use the moving frames and irreducible representations (Λ) listed in Table II.

A. Interpolating fields

The spectra in the frames and irreps listed in Table II are obtained from two-point correlation functions constructed using two different types of interpolating fields: local single-hadron quark-antiquark

$\vec{P}\left[\frac{2\pi}{L}\right]$	Little Group	Irrep Λ	J
(0, 0, 0)	O_h	T_1^-	$1^{-}, 3^{-}, \ldots$
(0, 0, 1)	D_{4h} (Dic ₄)	$A_2^- (A_1)$	$1^{-}, 3^{-}, \ldots$
(0, 0, 1)	D_{4h} (Dic ₄)	$E^-(E)$	$1^{-}, 3^{-}, \ldots$
(0, 1, 1)	D_{2h} (Dic ₂)	$B_1^-(A_1)$	$1^{-}, 3^{-}, \ldots$
(0, 1, 1)	D_{2h} (Dic ₂)	B_2^- (B ₁)	$1^{-}, 3^{-}, \ldots$
(0, 1, 1)	D_{2h} (Dic ₂)	B_3^- (B ₂)	$1^{-}, 3^{-}, \ldots$
(1, 1, 1)	D_{3d} (Dic ₃)	$A_2^-(A_1)$	$1^{-}, 3^{-}, \ldots$
(1, 1, 1)	D_{3d} (Dic ₃)	$E^-(E)$	$1^{-}, 3^{-}, \dots$

TABLE II. The reference frames (i.e., total momenta \vec{P}), associated Little Groups, and irreducible representations used to determine the multi-hadron spectrum in the $I(J^{PC}) = 1(1^{--})$ channel. For the Little Groups and irreps with give both the Schönflies notation and the subduction notation. Due to a reduction in symmetry, the Little Group irreps Λ contain not only $J^P = 1^-$ states, but also higher J, starting with J = 3. In the channel we investigate, the J = 3 contributions have been shown to be negligible [12, 52].

interpolating fields $\{O_{\bar{q}q}\}$, and two-hadron interpolating fields $\{O_{\pi\pi}\}$. We choose the quantum numbers $J^{PC} = 1^{--}$ and $I = 1, I_3 = 1$ (corresponding to the ρ^+ resonance²), and write

$$O_{\bar{q}q}(t,\vec{P}) = \sum_{\vec{x}} \bar{d}(t,\vec{x}) \Gamma u(t,\vec{x}) e^{i\vec{P}\cdot\vec{x}}, \quad (17)$$
$$O_{\pi\pi}(t,\vec{p}_1,\vec{p}_2) = \frac{1}{\sqrt{2}} \left(\pi^+(t,\vec{p}_1) \pi^0(t,\vec{p}_2) - \pi^0(t,\vec{p}_1) \pi^+(t,\vec{p}_2)\right), \quad (18)$$

where $\vec{P} = \vec{p_1} + \vec{p_2}$, and the single-pion interpolators are given by

$$\pi^{+}(t,\vec{p}) = \sum_{\vec{x}} \bar{d}(t,\vec{x}) \gamma_{5} u(t,\vec{x}) e^{i\vec{p}\cdot\vec{x}}$$
$$\pi^{0}(t,\vec{p}) = \sum_{\vec{x}} \frac{1}{\sqrt{2}} \left(\bar{u}(t,\vec{x}) \gamma_{5} u(t,\vec{x}) - \bar{d}(t,\vec{x}) \gamma_{5} d(t,\vec{x}) \right) e^{i\vec{p}\cdot\vec{x}}$$

We do not include quark-antiquark interpolators with derivatives, as past calculations have shown that such interpolators do not improve the determination of the spectrum near the ρ resonance mass region [9].

In Eq. (17), we use two different Γ_i matrices, namely γ_i and $\gamma_0 \gamma_i$, to obtain overlap with the

² Due to the exact isospin symmetry in our lattice QCD calculation all three isospin components ρ^+ , ρ^- , and ρ^0 have the same properties.

 $I(J^{PC}) = 1(1^{--})$ quantum numbers. The singlehadron interpolators are projected to the finitevolume irreps Λ of the Little Group $LG(\vec{P})$ for the momentum \vec{P} using

$$O_{\bar{q}\bar{q}}^{\Lambda,\vec{P}}(t) = \frac{\dim(\Lambda)}{N_{LG(\vec{P})}} \sum_{\hat{R}\in LG(\vec{P})} \chi_{\Lambda}(\hat{R})\hat{R} O_{\bar{q}q}(t,\vec{P}),$$
(19)

where dim(Λ) is the dimension of the irrep, $N_{LG(\vec{P})}$ is the order of the Little Group, and $\chi_{\Lambda}(\hat{R})$ is the character of $\hat{R} \in LG(\vec{P})$ [53].

The second interpolator type, Eq. (18), is built from products of two single-pion interpolators, each separately projected to a definite momentum. In this case, the projection proceeds through the formula given in Ref. [7]:

$$O_{\pi\pi}^{\Lambda,\vec{P}}(t) = \frac{\dim(\Lambda)}{N_{LG(\vec{P})}} \sum_{\hat{R}\in LG(\vec{P})} \chi_{\Lambda}(\hat{R}) \left(\pi^{+}(t,\vec{P}/2+\hat{R}\vec{p}) \pi^{0}(t,\vec{P}/2-\hat{R}\vec{p}) - \pi^{0}(t,\vec{P}/2+\hat{R}\vec{p}) \pi^{+}(t,\vec{P}/2-\hat{R}\vec{p}) \right), (20)$$

where

$$\vec{p} = \frac{\vec{P}}{2} + \frac{2\pi}{L}\vec{m}, \ \vec{m} \in \mathbb{Z}^3.$$
 (21)

(An alternative method to construct the interpolators is the subduction method [54-56], which gives the same types of interpolators as we find with the projection method.)

In the following, we use the schematic notation O_1 for quark-antiquark interpolators with γ_i , O_2 for quark-antiquark interpolators with $\gamma_0\gamma_i$, and O_3 , O_4 for two-pion interpolators with the smallest and second-smallest possible \vec{p} in the given irrep.

B. Wick contractions

The correlation matrix $C_{ij}^{\Lambda,\vec{P}}(t)$ is obtained from the interpolators defined above as

$$C_{ij}^{\Lambda,\vec{P}}(t_f - t_i) = \langle O_i^{\Lambda,\vec{P}}(t_f) \, O_j^{\Lambda,\vec{P}}(t_i)^{\dagger} \rangle \,, \qquad (22)$$

where t_i is the source time and t_f is the sink time. The correlation matrix elements are expressed in terms of quark propagators by performing the Wick contractions (i.e., by performing the path integral over the quark fields in a given gauge-field configuration). The resulting quark-flow diagrams are shown in Fig. 2 (for the case I = 1 considered here, further disconnected diagrams cancel due to exact isospin symmetry). In this section, we use the generic notation $\bar{q}q$ for the i = 1, 2 interpolators and $\pi\pi$ for the i = 3, 4 interpolators to describe our method.

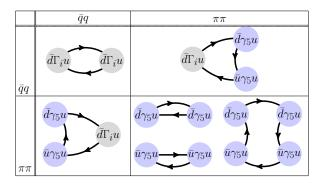


FIG. 2. The Wick contractions corresponding to the correlation matrix elements of type $C_{\bar{q}q-\bar{q}q}, C_{\pi\pi-\bar{q}q}, C_{\pi\pi-\pi\pi}$ and $C_{\pi\pi-\pi\pi}^{\text{box}}$.

The diagrams in Fig. 2 are obtained from point-toall propagators (labeled f), sequential propagators (labeled seq) and stochastic timeslice-to-all propagators (labeled st). In detail, these propagator types are given as follows:

a. Point-to-all propagator: Writing the quark and anti-quark fields as $\psi(t_f, \vec{x})^a_{\alpha}$ and $\bar{\psi}(t_i, \vec{x}_i)^b_{\beta}$, where α, β are spin indices and a, b are color indices, the point-to-all propagator S_f from the fixed initial point $x_i = (t_i, \vec{x}_i)$ to any final point $x_f = (t_f, \vec{x}_f)$ on the lattice is the matrix element of the inverse of the lattice Dirac operator D:

$$(\vec{x}_f, t_f) \qquad S_f \qquad (\vec{x}_i, t_i)$$

$$S_f(t_f, \vec{x}; t_i, \vec{x}_i)^{ab}_{\alpha\beta} = \langle \psi(t_f, \vec{x}_f)^a_\alpha \, \bar{\psi}(t_i, \vec{x}_i)^b_\beta \rangle_f$$

$$= D^{-1}(t_f, \vec{x}_f; t_i, \vec{x}_i)^{ab}_{\alpha\beta} \,. \tag{23}$$

b. Sequential propagator: The sequential propagator describes the quark flow through a vertex of a given flavor and Lorentz structure. It is obtained from a point-to-all propagator by a second (sequential) inversion on a source built from the point-to-all propagator with an inserted vertex at timeslice t_{seq} with spin structure Γ and momentum insertion \vec{p} :

$$(\vec{x}_{f}, t_{f}) \xrightarrow{\Gamma(p)} (\vec{x}_{i}, t_{i})$$

$$S_{seq}(t_{f}, \vec{x}_{f}; t_{seq}, \vec{p}, \Gamma; t_{i}, \vec{x}_{i})$$

$$= \sum_{\vec{x}_{seq}} D^{-1}(t_{f}, \vec{x}_{f}; t_{seq}, \vec{x}_{seq})$$

$$\times \Gamma e^{i\vec{p}\cdot\vec{x}_{seq}} S_{f}(t_{seq}, \vec{x}_{seq}; t_{i}, \vec{x}_{i}). \qquad (24)$$

c. Stochastic timeslice-to-all propagator: The stochastic timeslice-to-all propagator is defined as the inversion of the Dirac matrix with a stochastic timeslice momentum source:

$$(\vec{x_{f}, t_{f}}) = \frac{1}{N_{\text{sample}}} \sum_{r=1}^{N_{\text{sample}}} \phi_{t_{i}, \vec{p_{i}}}^{r}(t_{f}, \vec{x}_{f}) \xi_{t_{i}, \vec{0}}^{r}(t_{i}, \vec{x}_{i})^{\dagger}, \quad (25)$$

where

$$\phi_{t_i,\vec{p}_i}^r = D^{-1} \xi_{t_i,\vec{p}_i}^r \text{ and } \xi_{t_i,\vec{p}_i}^r(t,\vec{x}) = \delta_{t,t_i} e^{i\vec{p}_i \cdot \vec{x}} \xi_{t_i}^r(\vec{x})$$

For each $r = 1, \ldots, N_{\text{sample}}, \xi_{t_i}^r$ is a spin-color timeslice vector with independently distributed entries for real and imaginary part, $\xi_{t_i}^r(t, \vec{x})^a_{\alpha} \sim \mathbb{Z}_2 \times i\mathbb{Z}_2$, so that the expectation values with respect to the stochastic noise, denoted as $\mathbb{E}[\]$, satisfy

$$\mathbf{E}\left[\xi_{t_i}^r(t,\vec{x})_{\alpha}^a\right] = 0,\tag{26}$$

This technique provides a good way to efficiently evaluate the box (and box-like) diagrams with reasonable cost. In addition to time-dilution of the stochastic momentum source, we also apply spindilution to make use of the efficient one-end-trick [57] in our contractions. In this case the stochastic sources read

$$\xi^r_{t_i,\vec{p}_i,\alpha}(t,\vec{x})^b_\beta = \delta_{t,t_i}\,\delta_{\alpha,\beta}\,\mathrm{e}^{i\vec{p}_i\cdot\vec{x}}\,\xi^r_{t_i}(\vec{x})^b,\qquad(28)$$

and the color timeslice vectors $\xi_{t_i}^r$ have expectation values analoguous to those in Eqs. (26) and (27).

d. Smearing: To enhance the dominance of the lowest lying states contributing to a correlator we apply source and sink smearing to the propagator types listed above: for all inversions of the Dirac matrix we replace $D^{-1} \rightarrow W[U_{APE}] D^{-1} W[U_{APE}]^{\dagger}$, where $W[U_{APE}]$ denotes the Wuppertal-smearing operator [58] using an APE-smeared gauge field [59] with the parameters n = 25, $\alpha_{APE} = 2.5$. Since the source and sink smearing is always understood, we will not denote it explicitly.

e. Coherent sequential sources: In order to increase the available statistics for a fixed number of gauge configurations we calculate all correlators for 8 equidistant source locations separated in time by T/8 and with spatial source coordinates independently and uniformly sampled over the spatial lattice. We then take results from all source locations and average over them.

To reduce the computational cost for the sequential propagators, we insert 2 point-to-all propagators into a single sequential source before inverting the Dirac matrix on the latter:

$$S_{seq} = D^{-1} \xi_{seq}, \qquad (29)$$

$$\xi_{seq}(t, \vec{x}) = \Gamma e^{i\vec{p}\cdot\vec{x}} \left(\delta_{t,t_i^{(0)}} S_f(t_i^{(0)}, \vec{x}; t_i^{(0)}, \vec{x}_i) + \delta_{t,t_i^{(1)}} S_f(t_i^{(1)}, \vec{x}; t_i^{(1)}, \vec{x}_i) \right), \qquad (30)$$

where $t_i^{(1)} = t_i^{(0)} + T/2 \mod T$.

The correlation matrix is then built from the propagators listed above as follows:

a. $\bar{q}q - \bar{q}q$ correlators: The typical 2-point correlator with a single-hadron interpolator at source and sink is constructed using point-to-all propagators:

$$C_{\bar{q}q-\bar{q}q}(t_f - t_i; \vec{p}_f, \Gamma_f; \vec{p}_i, \Gamma_i) = -\sum_{\vec{x}_f} \operatorname{Tr} \left((\gamma_5 S_f(t_f, \vec{x}_f; t_i, \vec{x}_i) \gamma_5)^{\dagger} \times \Gamma_f S_f(t_f, \vec{x}_f; t_i, \vec{x}_i) \Gamma_i \right) e^{i \vec{p}_f \cdot \vec{x}_f + i \vec{p}_i \cdot \vec{x}_i} .$$
(31)

Above, $()^{\dagger}$ denotes the Hermitian adjoint with respect to only spin-color indices. We use the convention $\vec{p}_f = -\vec{p}_i$.

The direct diagram of the $C_{\pi\pi-\pi\pi}$ correlation function is the product of two of the previous correlators with $\Gamma_i = \gamma_5 = \Gamma_f$. However, translational invariance allows only one of the \vec{x}_i to be fixed. To perform the sum over \vec{x}_i , we use the one-end-trick and define

$$C_{\bar{q}q-\bar{q}q,oet}(t_f - t_i; \Gamma_f, \vec{p}_f; \Gamma_i, \vec{p}_i) = -\sum_{\alpha,\beta} \sum_{\vec{x}_f} (\Gamma_i \gamma_5)_{\alpha\beta} \phi_{t_i,0,\beta}(t_f, \vec{x}_f)^{\tilde{\dagger}} \gamma_5 \Gamma_f \times \phi_{t_i,\vec{p}_i,\alpha}(t_f, \vec{x}_f) e^{i\vec{p}_f \cdot \vec{x}_f}, \qquad (32)$$

where $\phi_{t_i,0,\beta}$ and $\phi_{t_i,\vec{p}_i,\alpha}$ are the spin-diluted stochastic timeslice-to-all propagators from Eqs. (25) and (28). The stochastic-sample index r is suppressed for brevity.

b. $\pi\pi - \bar{q}q$ correlators: The only contribution to the I = 1 correlators with a two-pion interpolator at the source and a single-hadron interpolator at the sink reads

$$C_{\bar{q}q-\pi\pi}(t_f - t_i; \Gamma_f, \vec{p}_f; \vec{p}_{i_1}, \vec{p}_{i_2}) = -\sum_{\vec{x}_f} \operatorname{Tr} \left(S_f(t_f, \vec{x}_f; t_i, \vec{x}_{i_1})^{\dagger} \gamma_5 \Gamma_f \times S_{seq}(t_f, \vec{x}_f; t_i, \vec{p}_{i_2}; t_i, \vec{x}_{i_1}) \right) e^{i\vec{p}_f \cdot \vec{x}_f + i\vec{p}_{i_1} \cdot \vec{x}_{i_1}} , \quad (33)$$

where S_{seq} is the sequential propagator from Eq.(24).

c. $\pi\pi - \pi\pi$ correlators: The direct diagram in the lower right panel of Fig. 2 is obtained as the product of two $\bar{q}q - \bar{q}q$ correlators as

$$C_{\pi\pi-\pi\pi}^{\text{direct}}(t_f - t_i; \vec{p}_{f_1}, \vec{p}_{f_2}, \vec{p}_{i_1}, \vec{p}_{i_2}) = C_{\bar{q}q-\bar{q}q}(t_f - t_i; \gamma_5, \vec{p}_{f_1}; \gamma_5, \vec{p}_{i_1}) \times C_{\bar{q}q-\bar{q}q,oet}(t_f - t_i; \gamma_5, \vec{p}_{f_2}; \gamma_5, \vec{p}_{i_2}).$$
(34)

The box-type diagram in the lower right panel of Fig. 2 requires point-to-all, sequential, and stochastic propagators and is calculated in two steps:

$$C_{\pi\pi-\pi\pi}^{\text{box}}(t_{f} - t_{i}, \vec{p}_{f_{1}}, \vec{p}_{f_{2}}, \vec{p}_{i_{1}}, \vec{p}_{i_{2}}) = -\frac{1}{N_{\text{sample}}} \sum_{r=1}^{N_{\text{sample}}} \sum_{\alpha, a} \eta_{\phi}^{r}(t_{f}, t_{i}; \vec{p}_{f_{1}}; \vec{x}_{i_{1}})_{\alpha}^{a} \times \eta_{\varepsilon}^{r}(t_{f}, t_{i}; \vec{p}_{f_{2}}, \vec{p}_{i_{2}}; \vec{x}_{i_{1}})_{\alpha}^{a} e^{i\vec{p}_{i_{1}} \cdot \vec{x}_{i_{1}}}, \quad (35)$$

where

$$\eta_{\xi}^{r}(t_{f}, t_{i}; \vec{p}_{f_{2}}, \vec{p}_{i_{2}}; \vec{x}_{i_{1}}) = \sum_{\vec{x}_{f_{2}}} \xi_{t_{f}}^{r}(t_{f}, \vec{x}_{f_{2}})^{\dagger} \gamma_{5}$$
$$\times S_{seq}(t_{f}, \vec{x}_{f_{2}}; t_{i}, \vec{p}_{i_{2}}; t_{i}, \vec{x}_{i_{1}}) e^{i\vec{p}_{f_{2}} \cdot \vec{x}_{f_{2}}}$$
(36)

and

$$\eta_{\phi}^{r}(t_{f}, t_{i}; \vec{p}_{f_{1}}; \vec{x}_{i_{1}}) = \sum_{\vec{x}_{f_{1}}} S_{f}(t_{f}, \vec{x}_{f_{1}}; t_{i}, \vec{x}_{i_{1}})^{\dagger} \\ \times \phi_{t_{f}, 0}^{r}(t_{f}, \vec{x}_{f_{1}}) e^{i\vec{p}_{f_{1}} \cdot \vec{x}_{f_{1}}} .$$
(37)

In Eqs. (35), (36) and (37) we used γ_5 -Hermiticity of the quark propagator as well as $\Gamma_{i_{1/2}} = \gamma_5 = \Gamma_{f_{1/2}}$.

The $\pi\pi$ - $\pi\pi$ elements of the correlation matrix are constructed as

$$C_{\pi\pi-\pi\pi}(t_f - t_i; \vec{p}_{f_1}, \vec{p}_{f_2}, \vec{p}_{i_1}, \vec{p}_{i_2}) = \frac{1}{2} C_{\pi\pi-\pi\pi}^{\text{direct}}(t_f - t_i; \vec{p}_{f_1}, \vec{p}_{f_2}, \vec{p}_{i_1}, \vec{p}_{i_2}) - C_{\pi\pi-\pi\pi}^{\text{box}}(t_f - t_i; \vec{p}_{f_1}, \vec{p}_{f_2}, \vec{p}_{i_1}, \vec{p}_{i_2}).$$
(38)

V. SPECTRUM RESULTS

We extract the energy levels $E_n^{\Lambda, \vec{P}}$ from the correlation matrices using two alternative methods. The first method, discussed in Sec. V A, is the variational analysis, also known as the generalized eigenvalue problem (GEVP). The second method, discussed in Sec. V B, employs multi-exponential fits directly to the correlation matrix.

A. Variational analysis

The generalized eigenvalue problem is defined as

$$C_{ij}^{\Lambda,\vec{P}}(t)u_{j}^{n}(t) = \lambda^{n}(t,t_{0})C_{ij}^{\Lambda,\vec{P}}(t_{0})u_{j}^{n}(t), \qquad (39)$$

where t_0 is a reference time [60–63]. At large t, the eigenvalues $\lambda^n(t, t_0)$, which are also referred to as principal correlators, behave as

$$\lambda^{n}(t, t_{0}) = e^{-E_{n}^{\Lambda, P}(t-t_{0})}.$$
(40)

To determine the energies $E_n^{\Lambda,\vec{P}}$, we fit the eigenvalues either with the single-exponential form of Eq. (40) or with the two-exponential form

$$\lambda^{n}(t,t_{0}) = (1-B)e^{-E_{n}^{\Lambda,\vec{P}}(t-t_{0})} + Be^{-E_{n}^{'\Lambda,\vec{P}}(t-t_{0})},$$
(41)

which perturbatively includes a small pollution from higher-lying excited states with energies $E_n^{\Lambda,\vec{P}}$ [61, 62]. We checked the GEVP spectrum for $t_0/a \in$ [2,9] and found that the central values are independent of t_0 within statistical uncertainties. We set $t_0/a = 3$ for our main analysis, which minimizes the overall statistical noise. The chosen fit types, fit ranges, corresponding χ^2 values, the energies, and other derived quantities are presented in Table III. The operator basis used is O_{1234} in all irreps except E, where we only use O_{123} because the energy level dominantly overlapping with O_4 is too far above the region of interest.

For each quantity y, the first uncertainty given is the statistical uncertainty, obtained from singleelimination jackknife. The second uncertainty is the systematic uncertainty, estimated using the prescription

$$\sigma_y^{sys} = max \left(|y'_{avg} - y_{avg}|, \sqrt{|\sigma_y'^2 - \sigma_y^2|} \right), \quad (42)$$

where y_{avg} and σ_y are the central value and statistical uncertainty for the chosen fit range specificed in Table III, and y'_{avg} , σ'_y are the central value and statistical uncertainty obtained with t_{min}/a increased by 1.

B. Matrix fit analysis

The spectral decomposition of the correlation matrix (neglecting the finite time extent of the lattice) reads

$$C_{ij}^{\Lambda,\vec{P}}(t) = \sum_{n=1}^{\infty} \langle 0|O_i|n,\Lambda,\vec{P}\rangle \langle n,\Lambda,\vec{P}|O_j^{\dagger}|0\rangle e^{-E_n^{\Lambda,\vec{P}}t},$$
(43)

where $|n, \Lambda, \vec{P}\rangle$ is the *n*-th energy eigenstate with the given quantum numbers. We defined the interpolating fields O_i such that the entire correlation matrix $C_{ii}^{\Lambda, \vec{P}}(t)$ is real-valued (in the infinite-

$\frac{L}{2\pi} \vec{P} $	Λ	Basis	n	Fit range	$\frac{\chi^2}{dof}$	$aE_n^{\Lambda,\vec{P}}$	$a\sqrt{s_n^{\Lambda,ec{P}}}$	δ_1 [°]	Included
0	T_1	O_{1234}	1	8-18	0.82	0.4588(16)(12)	0.4588(16)(12)	86.0(1.6)(1.2)	Yes
0	T_1	O_{1234}	2	8-18	0.66	0.5467(16)(9)	0.5467(16)(9)	166.5(2.1)(1.3)	Yes
0	T_1	O_{1234}	3	7-15	1.54	0.6713(41)(104)	0.6713(41)(104)	172.9(4.7)(168.1)	No
1	A_2	O_{1234}	1	8-18	0.61	0.44536(73)(23)	0.39974(82)(25)	2.81(25)(9)	Yes
1	A_2	O_{1234}	2	8-18	1.04	0.5124(20)(17)	0.4732(22)(18)	131.3(1.9)(1.6)	Yes
1	A_2	O_{1234}	3	9-16	0.69	0.5983(31)(37)	0.5652(33)(39)	6.1(7.1)(8.3)	No
1	E	O_{123}	1	8-18	1.43	0.5004(18)(14)	0.4603(20)(16)	93.7(1.7)(1.3)	Yes
1	E	O_{123}	2	8-17	1.37	0.6136(25)(24)	0.5813(27)(26)	166.3(2.8)(2.7)	Yes
$\sqrt{2}$	B1	O_{1234}	1	8-18	1.23	0.5041(13)(10)	0.4207(16)(12)	8.84(89)(68)	Yes
$\sqrt{2}$	B1	O_{1234}	2	8-17	1.09	0.5557(26)(27)	0.4814(30)(31)	144.9(2.3)(2.4)	Yes
$\sqrt{2}$	B2	O_{1234}	1	8-18	0.56	0.5189(15)(11)	0.4384(18)(13)	19.9(1.7)(1.2)	Yes
$\sqrt{2}$	B2	O_{1234}	2	8-18	1.18	0.5634(26)(23)	0.4902(30)(27)	152.0(2.6)(2.4)	Yes
$\sqrt{2}$	B2	O_{1234}	3	8-16	1.28	0.6717(40)(49)	0.6116(44)(54)	158(14)(17)	No
$\sqrt{2}$	B3	O_{1234}	1	9-18	0.97	0.5376(38)(34)	0.4603(45)(39)	99.1(3.5)(3.1)	Yes
$\sqrt{2}$	B3	O_{1234}	2	9-18	1.15	0.6573(43)(49)	0.5958(48)(54)	174(15)(172)	No
$\sqrt{2}$	B3	O_{1234}	3	8-14	0.82	0.6780(67)(88)	0.6185(74)(96)	167.0(5.6)(6.9)	No
$\sqrt{3}$	A2	O_{1234}	1	8-18	0.68	0.5538(35)(49)	0.4371(44)(62)	15.5(3.4)(4.8)	Yes
$\sqrt{3}$	A2	O_{1234}	2	8-16	1.41	0.5905(35)(39)	0.4827(43)(48)	149(11)(13)	Yes
$\sqrt{3}$	A2	O_{1234}	3	8-16	1.10	0.6093(49)(50)	0.5055(59)(60)	156.5(7.5)(14.4)	No
$\sqrt{3}$	E	O_{123}	1	8-16	0.71	0.5641(37)(41)	0.4501(47)(50)	44.4(5.0)(5.3)	Yes
$\sqrt{3}$	E	O_{123}	2	7-16	0.72	0.6195(33)(54)	0.5178(39)(64)	160.6(3.3)(5.4)	Yes

TABLE III. GEVP results for the energy levels. We set $t_0/a = 3$ and use the one-exponential form in Eq. (40) to fit the principal correlators. Also shown are the corresponding center-of-mass energy $\sqrt{s_n^{\Lambda,\vec{P}}}$ and extracted phase shift $\delta_1\left(\sqrt{s_n^{\Lambda,\vec{P}}}\right)$. The last column indicates whether the energy level is used our global analysis of $\pi\pi$ scattering (see Sec. VII).

statistics limit); this is possible because of charge-

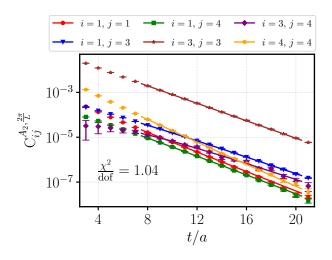


FIG. 3. Sample matrix fit with $N_{states} = 3$ for $|\vec{P}| = \frac{2\pi}{L}, \Lambda = A_2$ in the range between $t_{min}/a = 8$ and $t_{min}/a = 20$.

conjugation symmetry. Consequently, the overlap factors $Z_{i,n} = \langle 0 | O_i | n, \Lambda, \vec{P} \rangle$ can also be chosen as real-valued. In the matrix fit analysis, we directly fit the correlation matrix for $t_{min} \leq t \leq t_{max}$ using the model

$$C_{ij}^{\Lambda,\vec{P}}(t) \approx \sum_{n=1}^{N_{states}} Z_{i,n} Z_{j,n} e^{-E_n^{\Lambda,\vec{P}}t},$$
 (44)

where t_{min} has to be chosen large enough such that contributions from $n > N_{states}$ become negligible. For an $m \times m$ correlation matrix, this model has $N_{states} \times (m+1)$ parameters. To ensure that the energies returned from the fit are ordered, we used the logarithms of the energy differences, $l_n^{\Lambda,\vec{P}} = \ln \left(a E_n^{\Lambda,\vec{P}} - a E_{n-1}^{\Lambda,\vec{P}} \right)$, instead of $a E_n^{\Lambda,\vec{P}}$ (for n > 1) as parameters in the fit. To simplify the task of finding suitable start values for the iterative χ^2 -minimization process, we also rewrote the overlap parameters as $Z_{i,n} = B_{i,n}Z_i$ with $B_{i,n} = 1$ for nequal to the state with which O_i has the largest overlap. Good initial guesses for Z_i can then be obtained from single-exponential fits of the form $Z_i Z_i e^{-E_n^{\Lambda,\vec{P}} t}$ to the diagonal elements $C_{ii}^{\Lambda,\vec{P}}(t)$ in an intermediate time window in which the *n*-th state dominates, and the start values of $B_{i,n}$ can be set to zero. An example matrix fit is shown in Fig. 3.

In the matrix fits, we excluded the interpolating fields O_2 , which are very similar to O_1 and did not provide useful additional information. For each (Λ, \vec{P}) , we performed either 3×3 matrix fits (including O_1 , O_3 , O_4) with $N_{states} = 3$ or 2×2 matrix fits (including O_1 and O_3) with $N_{states} = 2$. We set $t_{max} = 20$ and varied t_{min} . The matrix fit results for $aE_n^{\Lambda,\vec{P}}$ are shown as the black diamonds in the right panels of Figs. 4 and 5. We observe that the results for all extracted energy levels stabilize for $t_{min} \gtrsim 8$.

C. Comparison between GEVP and MFA

The results obtained from the GEVP and the MFA are compared in Figs. 4 and 5. The left panels show the effective energy

$$aE_{eff}^{n}(t) = \ln \frac{\lambda_n(t, t_0)}{\lambda_n(t + a, t_0)}$$
(45)

of the GEVP principal correlators, while the right panes show the fit results aE_{fit}^n from both the GEVP and the MFA as a function of t_{min} (we did not find any significant dependence on t_{max}). For the GEVP, we show both one- and two-exponential fits using Eqs. (40) and (41). We find that the oneexponential GEVP fit results are very similar (both in central value and uncertainty) to the MFA results, except for the n = 3 energy level of the $|\vec{P}| = \sqrt{2} \frac{2\pi}{L}, \Lambda = B_1$ correlation matrix where the principal correlator obtained from the GEVP with the basis O_{1234} does not show a plateau and we do not extract this energy level. Surprisingly, we found that removing the second quark-antiquark operator O_2 from the basis yields a stable plateau and stable fit results for the n = 3 energy level, as shown in Fig. 6. Note that $O_2 \sim \bar{q}\gamma_0\gamma_i q$ has a very similar structure as $O_1 \sim \bar{q}\gamma_i q$. For n = 1 and n = 2, the one-exponential fit results for the chosen $t_{\min}/a = 8$ change by less than 0.5σ when removing O_2 . We also performed additional GEVP fits with the reduced basis in all other irreps, and found that none of the fitted energies changed significantly (in fact, the reduced basis gives slightly larger uncertainties in most cases). Given that the n = 3 energy in the B_1 irrep is above the 4π and $K\bar{K}$ thresholds, we do not use this energy level in our further analysis.

Finally, we note that the two-exponential fits to the GEVP principal correlators find plateaus at much smaller t_{min} but are significantly noisier compared to the MFA and one-exponential GEVP fits. Overall, we have shown that the MFA and GEVP methods are equivalent, and we use the oneexponential GEVP fit results given in Table III in our further analysis. These results are also indicated with the red bands in Figs. 4 and 5.

VI. THE LÜSCHER ANALYSIS: FORMALISM

Even though we have some energy levels with quite large invariant mass (see Table III), we limit our energy region of interest below $0.55a^{-1}$ where we are safely away from the 4π (≈ 0.73) and $K\bar{K}$ (≈ 0.6) thresholds [64] and can safely perform the elastic scattering analysis of the Lüscher method.

The quantization condition for elastic $\pi\pi$ scattering is

$$\det\left(\mathbb{1} + \mathrm{i}t_{\ell}(s)(\mathbb{1} + \mathrm{i}\mathcal{M}^{\vec{P}})\right) = 0, \qquad (46)$$

where $t_{\ell}(s)$ is the infinite-volume scattering amplitude, which is related to the infinite-volume scattering phase shift $\delta_{\ell}(s)$ via Eq. (2). The matrix $\mathcal{M}^{\vec{P}}$ has the indices $\mathcal{M}_{lm,l'm'}^{\vec{P}}$, where l, l' label the irreducible representations of SO(3) and m, m' are the corresponding row indices. For the case of P-wave $\pi\pi$ scattering, F-wave and higher contributions are highly suppressed, as was shown in a previous lattice study [12] and in an analysis of experimental data [52]. Neglecting these contributions, the matrix $\mathcal{M}^{\vec{P}}$ takes the form

$$\mathcal{M}^{\vec{P}} = \begin{pmatrix} 0 & 0 & 1 & 1 & 1 & -1 \\ 0 & 0 & i\sqrt{3}w_{10} & i\sqrt{3}w_{11} & i\sqrt{3}w_{1-1} \\ -i\sqrt{3}w_{10} & w_{00} + 2w_{20} & \sqrt{3}w_{21} & \sqrt{3}w_{2-1} \\ i\sqrt{3}w_{1-1} & -\sqrt{3}w_{2-1} & w_{00} - w_{20} & -\sqrt{6}w_{2-2} \\ i\sqrt{3}w_{11} & -\sqrt{3}w_{21} & -\sqrt{6}w_{22} & w_{00} - w_{20} \end{pmatrix},$$
(47)

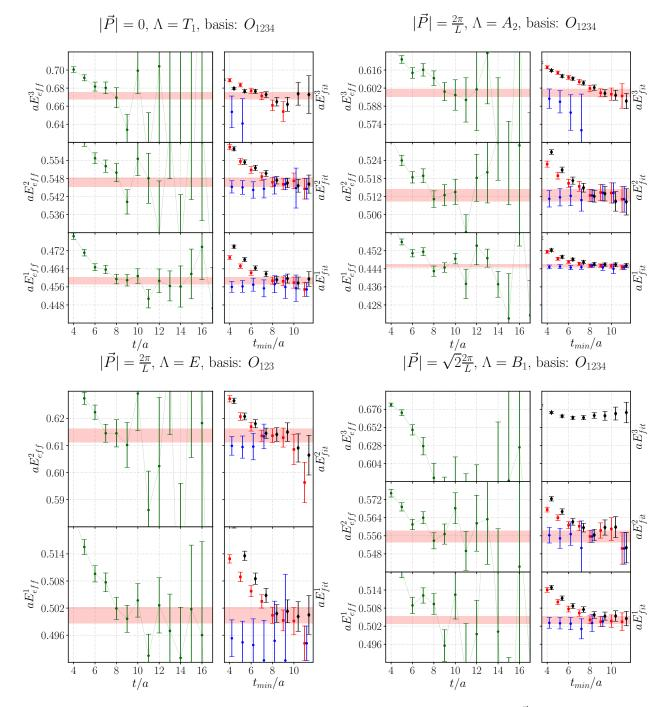


FIG. 4. Comparison between MFA and GEVP for the momentum frames and irreps $\frac{L}{2\pi} |\vec{P}| = 0, 1, \sqrt{2}$ and $\Lambda = T_1, A_2, E, B_1$, respectively. The green circles on the left panel show the effective energies E_{eff}^n determined from the principal correlators. In the right panel we present the fitted energies as they depend on the choice of t_{min} . Black diamonds are obtained from MFA, red squares are obtained from the single exponential fits to the principal correlator [see Eq. (40)], and blue circles are from two-exponential fits to the principal correlator [see Eq. (41)]. Note that not all two-exponential fits are shown, as they can become unstable. The red horizontal bands give the 1σ statistical-uncertainty ranges of the selected one-exponential GEVP fits listed in Table III.

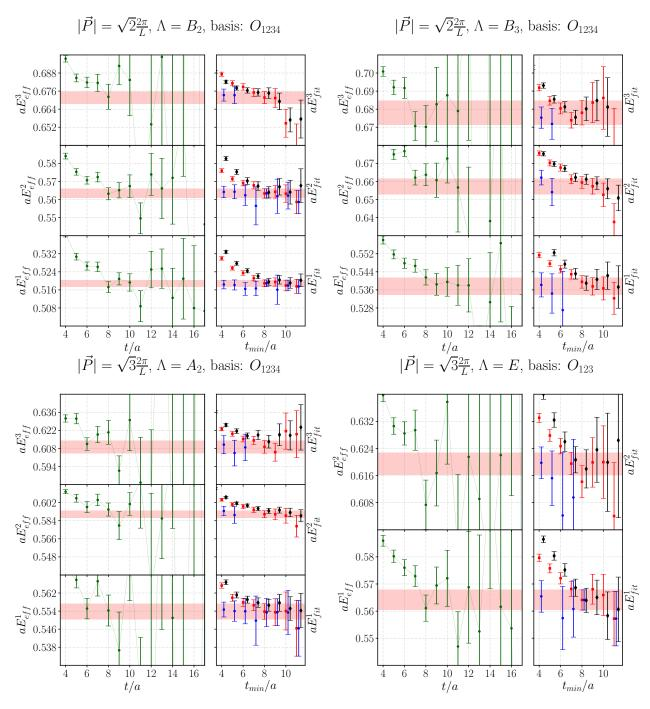


FIG. 5. As in Fig. 4, but for $\frac{L}{2\pi}|\vec{P}| = \sqrt{2}, \sqrt{3}$ and $\Lambda = B_2, B_3, A_2, E$.

where the indices lm and l'm' are indicated next to the matrix. The functions w_{lm} are equal to

$$w_{lm}^{\vec{P}}(k,L) = \frac{Z_{lm}^{\vec{P}}\left(1; (kL/(2\pi))^2\right)}{\pi^{3/2}\sqrt{2l+1}\gamma(\frac{kL}{2\pi})^{l+1}},\qquad(48)$$

where $Z^{\vec{P}}_{lm}(1;(\frac{kL}{2\pi})^2)$ is the generalized zeta function

as defined for example in Appendix A of Ref. [27], and $\gamma = E/\sqrt{s}$ is the Lorentz boost factor. The matrix $\mathcal{M}^{\vec{P}}$ can be further simplified by taking into account the symmetries for a given Little Group (\vec{P}) and its irrep Λ [27]. The quantization condition (46) then reduces to the following equations for each \vec{P} and Λ :

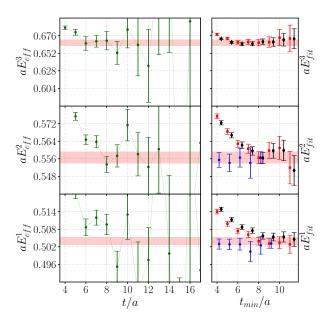


FIG. 6. Comparison between MFA and GEVP for the B_1 irrep with $|\vec{P}| = \sqrt{2} \frac{2\pi}{L}$ as in Fig. 4, but with O_2 removed from the basis for the GEVP. The reduced basis gives a better extraction of aE_3 compared to the full basis only in this irrep.

$$\begin{split} \vec{P} &= 0, \quad \Lambda = T_{1}: \\ \cot \delta_{1}(s_{n}^{\Lambda,\vec{P}}) &= w_{0,0}\left(k_{n}^{\Lambda,\vec{P}},L\right) \\ \vec{P} &= \frac{2\pi}{L}(0,0,1), \quad \Lambda = A_{2}: \\ \cot \delta_{1}(s_{n}^{\Lambda,\vec{P}}) &= w_{0,0}\left(k_{n}^{\Lambda,\vec{P}},L\right) + 2w_{2,0}\left(k_{n}^{\Lambda,\vec{P}},L\right) \\ \vec{P} &= \frac{2\pi}{L}(0,0,1), \quad \Lambda = A_{2}: \\ \cot \delta_{1}(s_{n}^{\Lambda,\vec{P}}) &= w_{0,0}\left(k_{n}^{\Lambda,\vec{P}},L\right) - w_{2,0}\left(k_{n}^{\Lambda,\vec{P}},L\right) \\ \vec{P} &= \frac{2\pi}{L}(0,0,1), \quad \Lambda = E: \\ \cot \delta_{1}(s_{n}^{\Lambda,\vec{P}}) &= w_{0,0}\left(k_{n}^{\Lambda,\vec{P}},L\right) - w_{2,0}\left(k_{n}^{\Lambda,\vec{P}},L\right) + i\sqrt{6}w_{2,1}\left(k_{n}^{\Lambda,\vec{P}},L\right) - \sqrt{\frac{3}{2}}w_{2,2}\left(k_{n}^{\Lambda,\vec{P}},L\right) \\ \vec{P} &= \frac{2\pi}{L}(0,1,1), \quad \Lambda = B_{1}: \\ \cot \delta_{1}(s_{n}^{\Lambda,\vec{P}}) &= w_{0,0}\left(k_{n}^{\Lambda,\vec{P}},L\right) + \frac{1}{2}w_{2,0}\left(k_{n}^{\Lambda,\vec{P}},L\right) - i\sqrt{6}w_{2,1}\left(k_{n}^{\Lambda,\vec{P}},L\right) - \sqrt{\frac{3}{2}}w_{2,2}\left(k_{n}^{\Lambda,\vec{P}},L\right) \\ \vec{P} &= \frac{2\pi}{L}(0,1,1), \quad \Lambda = B_{2}: \\ \cot \delta_{1}(s_{n}^{\Lambda,\vec{P}}) &= w_{0,0}\left(k_{n}^{\Lambda,\vec{P}},L\right) - w_{2,0}\left(k_{n}^{\Lambda,\vec{P}},L\right) - i\sqrt{6}w_{2,2}\left(k_{n}^{\Lambda,\vec{P}},L\right) - \sqrt{\frac{3}{2}}w_{2,2}\left(k_{n}^{\Lambda,\vec{P}},L\right) \\ \vec{P} &= \frac{2\pi}{L}(0,1,1), \quad \Lambda = B_{3}: \\ \cot \delta_{1}(s_{n}^{\Lambda,\vec{P}}) &= w_{0,0}\left(k_{n}^{\Lambda,\vec{P}},L\right) - i\sqrt{\frac{3}{8}}w_{2,2}\left(k_{n}^{\Lambda,\vec{P}},L\right) - \sqrt{\frac{8}{3}}\left(\operatorname{Re}\left[w_{2,1}\left(k_{n}^{\Lambda,\vec{P}},L\right)\right] + \operatorname{Im}\left[w_{2,1}\left(k_{n}^{\Lambda,\vec{P}},L\right)\right]\right) \\ \vec{P} &= \frac{2\pi}{L}(1,1,1), \quad \Lambda = A_{2}: \\ \cot \delta_{1}(s_{n}^{\Lambda,\vec{P}}) &= w_{0,0}\left(k_{n}^{\Lambda,\vec{P}},L\right) - i\sqrt{\frac{8}{3}}w_{2,2}\left(k_{n}^{\Lambda,\vec{P}},L\right) - \sqrt{\frac{8}{3}}\left(\operatorname{Re}\left[w_{2,1}\left(k_{n}^{\Lambda,\vec{P}},L\right)\right] + \operatorname{Im}\left[w_{2,1}\left(k_{n}^{\Lambda,\vec{P}},L\right)\right]\right) \\ \vec{P} &= \frac{2\pi}{L}(1,1,1), \quad \Lambda = E: \\ \cot \delta_{1}(s_{n}^{\Lambda,\vec{P}}) &= w_{0,0}\left(k_{n}^{\Lambda,\vec{P}},L\right) + i\sqrt{6}w_{2,2}\left(k_{n}^{\Lambda,\vec{P}},L\right). \end{aligned}$$

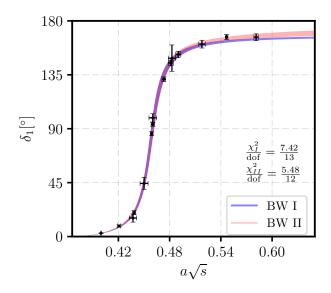


FIG. 7. Comparison of fitting Breit-Wigner model **BW** I versus fitting Breit-Wigner model **BW** II to the phase shift data. The bands indicate the 1σ statistical uncertainty.

Model	$\frac{\chi^2}{dof}$	$am_{ ho}$	$g_{\rho\pi\pi}$	$(ar_0)^2$
BW I	0.571	0.4599(19)(13)	5.76(16)(12)	
BW II	0.457	0.4600(18)(13)	5.79(16)(12)	8.6(8.0)(1.2)

TABLE IV. Comparison of the parameters for the resonant Breit-Wigner models I and II.

The scattering analysis can be performed in two different ways, and in this work we present a comparison between the methods:

• In the first approach, Eqs. (49) are used to map each individual energy level $(s_n^{\Lambda,\vec{P}})$ to the corresponding value of the scattering phase shift $\delta_1(s_n^{\Lambda,\vec{P}})$. One then fits a phase-shift model to the extracted values of $\delta_1(s_n^{\Lambda,\vec{P}})$.

• In the second approach, a model for the *t*-matrix is fitted directly to the spectrum via the quantization condition [36]. This method has proven to be quite successful in recent years [12, 13, 55, 65–68]. Unlike the first approach, the *t*-matrix fit method is also well-suited for more complicated coupled-channel analyses.

VII. THE LÜSCHER ANALYSIS: RESULTS

A. Direct fits to the phases

The discrete *P*-wave phase shifts determined for several \vec{P}, Λ are listed in Table III next to the invariant masses. The first uncertainty given is the statistical uncertainty determined using singleelimination jackknife. The second uncertainty given is the systematic uncertainty resulting from the choice of t_{min} in the fits to the GEVP principal correlators; it is computed by repeating the extraction of δ with $t_{min} + a$, and then applying Eq. (42) to the two phase shift results.

We then fit the models described in Sec. II to the phase shift points.

To correctly estimate the uncertainties of the model parameters, we include the uncertainties in both \sqrt{s} and δ_1 in the construction of the χ^2 function. To this end, we define

$$\chi^{2} = \sum_{\vec{P},\Lambda,n} \sum_{\vec{P}',\Lambda',n'} \sum_{i \in \left\{ \sqrt{s_{n}^{\Lambda,\vec{P}}}, \ \delta_{1}(s_{n}^{\Lambda,\vec{P}}) \right\}} \sum_{j \in \left\{ \sqrt{s_{n'}^{\Lambda',\vec{P}'}}, \ \delta_{1}(s_{n'}^{\Lambda',\vec{P}'}) \right\}} (y_{i}^{avg} - f_{i}) [C^{-1}]_{ij} (y_{j}^{avg} - f_{j}), \quad (50)$$

where *i* and *j* are generalized indices labeling both the data points for \sqrt{s} and δ_1 . The covariance matrix *C* is therefore a $2N \times 2N$ matrix, where N = 15is the total number of energy levels included in the fit (see the last column of Table III). For *i* corresponding to a \sqrt{s} data point, the function f_i is equal to a nuisance parameter $\sqrt{s_n^{\Lambda,\vec{P}}}$; for *i* corresponding to a δ_1 data point, the function f_i is equal to the phase shift model evaluated at the corresponding $\sqrt{s_n^{\Lambda,\vec{P}}}$. The total number of parameters in the fit is thus equal to N plus the number of parameters in the phase shift model.

When constructing the covariance matrix, we included the correlations between all invariant-mass values and the correlations between all phase-shift values. We found that the covariance matrix becomes ill-conditioned when including also the cross-correlations between \sqrt{s} and δ_1 as expected when dealing with fully correlated data. We therefore ne-

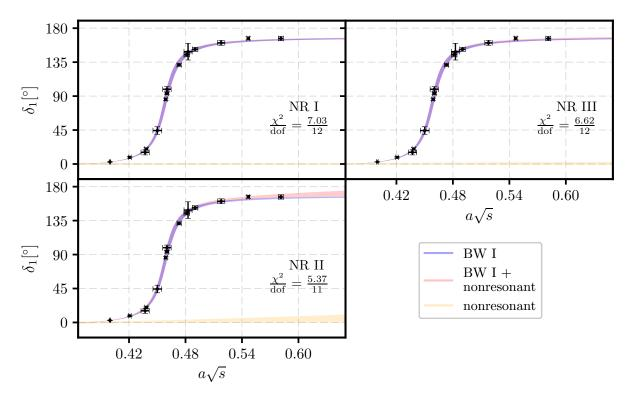


FIG. 8. Contribution of nonresonant background models as described in Section II to the resonant Breit-Wigner **BW I**. None of the background phase shift models shows a strong sign of deviation away from 0.

Model	$\frac{\chi^2}{dof}$	$am_{ ho}$	$g_{ ho\pi\pi}$		
NR I	0.586	0.4600(19)(13)	5.74(17)(14)	$A = 0.16(31)(18)^{\circ}$	
NR II	0.488	0.4602(19)(13)	5.84(21)(20)	$A = -2.9(2.7)(3.4)^{\circ}$	$a^{-2}B = 19.2(16.6)(20.1)^{\circ}$
NR III	0.552	0.4601(19)(13)	5.74(16)(13)	$aa_1^{-1} = -19.8(27.4)(98.1)$	

TABLE V. Parameters of the phase shift model combining the resonant Breit-Wigner model \mathbf{BW} I and various nonresonant models.

glect these contributions in the evaluation of χ^2 . The cross-correlations are nevertheless accounted for in our estimates of the parameter uncertainties, which are obtained by jackknife resampling.

The fit of the simplest possible model, **BW** I, is shown as the blue curve in Fig. 7 and the resulting parameters m_{ρ} and $g_{\rho\pi\pi}$ are given in the first row of Table IV. As before, the first uncertainty given is statistical, and the second uncertainty is the systematic uncertainty arising from the choice of t_{min} . To obtain the latter, we repeated the Breit-Wigner fit for the phase shifts extracted with $t_{min} + a$ for all energy levels, and then applied Eq. (42) to m_{ρ} and $g_{\rho\pi\pi}$. We follow the same procedure for all other models.

We then investigate the effect of adding the Blatt-Weisskopf barrier factors [39] to the decay width appearing in the Breit-Wigner parametrization of $\delta_1(s)$, which leads to model **BW II**. The resulting

fit is shown as the red curve in Fig. 7 (alongside the blue **BW I** curve) and the resulting parameters are given in the second row of Table IV. The **BW II** model appears to give a slightly better description of the data at high invariant mass, but the paramaters m_{ρ} and $g_{\rho\pi\pi}$ are essentially unchanged. Furthermore, the centrifugal barrier radius r_0 is consistent with zero at the 1.1σ level, indicating that it is not a very significant degree of freedom. We note that this could be related to the high pion mass used in our calculation, which limits the phase space available for the decay and suppresses the centrifugal barrier effect.

We continue by investigating whether there is a nonresonant contribution to the scattering phase shift. We first add a nonresonant contribution to the resonant model **BW I**. In Fig. 8 we compare the resonant-only fit (blue curve) with the full fits for three different forms of the nonresonant contri-

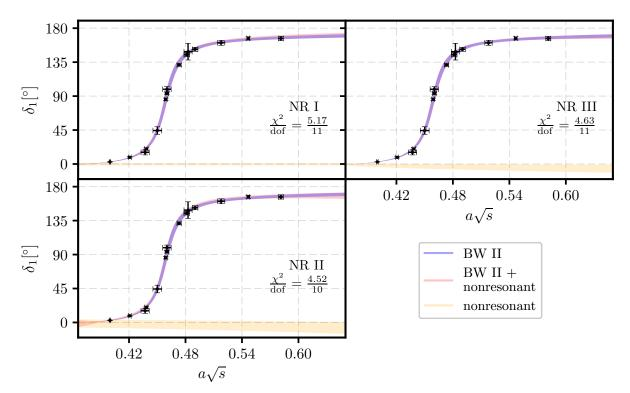


FIG. 9. Contribution of nonresonant background models as described in Section II to the resonant Breit-Wigner model **BW II**. None of the background phase shift models shows a strong sign of deviation away from 0.

Model	$\frac{\chi^2}{dof}$	$am_{ ho}$	$g_{ ho\pi\pi}$	$(ar_0)^2$		
NR I	0.470	0.4599(19)(26)	5.83(20)(21)	15.8(23.5)(1825.8)	$A = -0.28(0.73)(12.56)^{\circ}$	
NR II	0.452	0.4596(20)(14)	5.77(21)(20)	107.0(440.9)(631.0)	$A = 1.3(4.5)(5.3)^{\circ}$	$a^{-2}B = -19.8(16.0)(17.0)^{\circ}$
NR III	0.421	0.4595(18)(8)	5.78(20)(9)	109.7(128.7)(117.6)	$aa_1^{-1} = 2.4(1.7)(2.4)$	

TABLE VI. Parameters of the phase shift model combining the resonant Breit-Wigner model **BW II** and various nonresonant models.

butions (red curves). For clarity we also show the nonresonant contributions obtained from the full fits separately (orange curves). The fit results are given in Table V. We find that the parameters of each of the three parametrizations **NR I** (constant phase), **NR II** (a nonresonant phase depending linearly on s), and **NR III** (zeroth-order ERE) are consistent with zero, and the results for m_{ρ} and $g_{\rho\pi\pi}$ also do not change significantly.

Performing the analoguous analysis for the resonant model **BW II** gives the phase shift curves shown in Fig. 9 and fit parameters in Table VI. Again, the parameters of the nonresonant contribution are consistent with zero, and m_{ρ} and $g_{\rho\pi\pi}$ do not change significantly. When adding the nonresonant contributions to the **BW II** model, the uncertainty of the centrifugal barrier parameter r_0 increases substantially.

Overall, we find that the minimal resonant model **BW I** is sufficient for a good description of our results for the elastic $I = 1 \pi \pi P$ -wave scattering.

B. Fitting a *t*-matrix to the spectrum

For the t-matrix fit to the spectrum, we define the χ^2 function as

$$\chi^{2} = \sum_{\vec{P},\Lambda,n} \sum_{\vec{P}',\Lambda',n'} \left(\sqrt{s_{n}^{\Lambda,\vec{P}}}^{[avg]} - \sqrt{s_{n}^{\Lambda,\vec{P}}}^{[model]} \right) [C^{-1}]_{\vec{P},\Lambda,n;\vec{P}',\Lambda',n'} \left(\sqrt{s_{n'}^{\Lambda',\vec{P}'}}^{[avg]} - \sqrt{s_{n'}^{\Lambda',\vec{P}'}}^{[model]} \right), \quad (51)$$

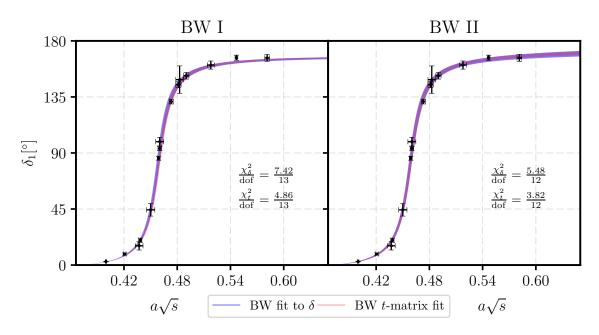


FIG. 10. Comparison of t-matrix fit and fit to the phase shifts for Breit-Wigner models I and II.

Fit type	$\frac{\chi^2}{dof}$	$am_{ ho}$	$g_{ ho\pi\pi}$	$(ar_0)^2$
BW I Fit to δ_1	0.571	0.4599(19)(13)	5.76(16)(12)	
BW I <i>t</i> -matrix fit	0.374	0.4609(16)(14)	5.69(13)(16)	
BW II Fit to δ_1	0.457	0.4600(18)(13)	5.79(16)(12)	8.6(8.0)(1.2)
BW II <i>t</i> -matrix fit	0.318	0.4603(16)(14)	5.77(13)(13)	9.6(5.9)(3.7)

TABLE VII. Comparison of t-matrix fits with direct fits to the phase shifts.

where the invariant-mass values $\sqrt{s_{n'}^{\Lambda',\vec{P'}}}^{[model]}$ are obtained by solving the inverse Lüscher problem, i.e. determining the finite-volume spectrum from a given *t*-matrix model [12, 36]. Above, *C* is the matrix of covariances between all invariant-mass values labeled by \vec{P}, Λ, n (in our case, this is a 15 × 15 matrix). The only fit parameters in this approach are the parameters of the *t* matrix (for example, am_{ρ} and $g_{\rho\pi\pi}$ for the **BW I** model).

When fitting the *t*-matrix directly to the spectrum we consider only the two resonant models, as results from Sec. VII A show no indication of a nonresonant phase contribution. The parameters obtained from the *t*-matrix fits are compared to the parameters of the direct fits to the phase shifts in Table VII. The plots of the models with parameters from the two different fit approaches are compared in Fig. 10. The central values and uncertainties obtained with the two methods are consistent, which confirms previous findings [12, 36] that the two approaches are equivalent not only theoretically but also in practice. We note that the values of χ^2/dof are generally quite small. We have tested for the presence of autocorrelations in the data using binning, but found no significant effect.

C. Final result for the ρ resonance parameters

Given the discussion in the previous sections, we choose to quote the results of the *t*-matrix fit with the resonant Breit-Wigner model **BWI** as our final values of am_{ρ} and $g_{\rho\pi\pi}$ for the ensemble of gauge configurations used here [with $am_{\pi} = 0.18295(36)$ and $am_N = 0.6165(23)$]:

$$am_{\rho} = 0.4609(16)(14) \begin{pmatrix} 1.0 & 0.326 \\ g_{\rho\pi\pi} = 5.69(13)(16) & 1.0 \end{pmatrix} .$$
 (52)

The phase shift curve of our chosen fit is shown in Fig. 11. Above, the first uncertainties given are statistical, and the second uncertainties are the systematic uncertainties related to the choice of t_{min} in the spectrum analysis. Also given in Eq. (52) is the statistical correlation matrix for am_{ρ} and

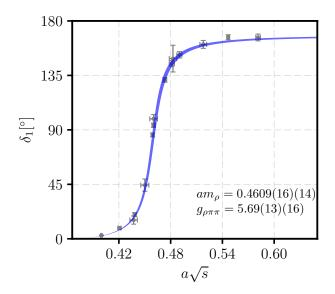


FIG. 11. Final result of fitting the resonant model **BW I** to the spectrum via the *t*-matrix fit. The gray data points are the results of the individual phase shift extractions for each energy level, and are not used in the *t*-matrix fit.

 $g_{\rho\pi\pi}$. The exponentially suppressed finite-volume errors in m_{ρ} and $g_{\rho\pi\pi}$ are expected to be of order $\mathcal{O}(e^{-m_{\pi}L}) \approx 0.3\%$. Given that we have only one lattice spacing, we are unable to quantify discretization errors (except in the pion dispersion relation, Sec. IIIB, where we find c^2 to be consistent with 1 within 2%). Using the lattice spacing determined from the $\Upsilon(2S) - \Upsilon(1S)$ splitting (see Table I), we obtain

$$m_{\pi} = 316.6(0.6)_{stat}(2.1)_a \text{ MeV},$$

$$m_{\rho} = 797.6(2.8)_{stat}(2.4)_{sys}(5.4)_a \text{ MeV},$$

$$g_{\rho\pi\pi} = 5.69(13)_{stat}(16)_{sys}.$$
(53)

It is important to note that the lattice spacing uncertainty given here is statistical only. As a consequence of the heavier-than-physical pion mass and lattice artefacts, different quantities used to set the scale of an individual ensemble yield different results for a and hence for m_{π} and m_{ρ} in units of MeV. We therefore prefer to report the dimensionless ratios

$$\frac{am_{\pi}}{am_{N}} = 0.2968(13)_{stat},$$

$$\frac{am_{\rho}}{am_{N}} = 0.7476(38)_{stat}(23)_{sys},$$
 (54)

in which the lattice scale cancels.

In Fig. 12 we compare our results for the ρ coupling and mass with the results of previous studies performed by the CP-PACS collaboration (CP-PACS '07) [4], the ETMC collaboration (ETMC '10)

[7], the PACS-CS collaboration (PACS-CS '11) [10], Lang et al. (Lang et al. '11) [9], the Hadron Spectrum collaboration (HadSpec '12 and HadSpec '15) [12, 13], Pellisier et al. (Pellisier et al. '12) [11], the RQCD collaboration (RQCD '15) [14], Guo et al. (Guo et al. '16) [17], Bulava et al. (Bulava et '16) [15], and Fu et al. (Fu et al. '16) [18]. al. In the right half of the figure, we use the values of m_{π} and m_{ρ} in MeV as reported in each reference. In the left half of the figure, we instead use the dimensionless ratios am_{π}/am_N and am_{ρ}/am_N , where am_{π} and am_N are the pion and nucleon masses in lattice units computed on the same ensemble as am_{ρ} . The nucleon masses were obtained from Refs. [69– 76].

We find that our value for the coupling $g_{\rho\pi\pi}$ is in good agreement with previous studies both as a function of m_{π} and am_{π}/am_N . Furthermore, it is consistent with the general finding that $g_{\rho\pi\pi}$ has no discernible pion-mass dependence in the region between $m_{\pi,phys}$ and approximately $3 m_{\pi,phys}$.

Concerning the results for the ρ mass, the left and right panels of Fig. 12 show very different behavior. This discrepancy arises from the different methods used to set the lattice scale on a single ensemble, which can lead to misleading conclusions. To avoid the substantial ambiguities associated with the scale setting, we only consider the dimensionless ratio am_{ρ}/am_N in the following discussion.

The $N_f = 2 + 1$ results for am_{ρ}/am_N obtained with Wilson-Clover-based fermion actions all approximately lie on a straight line leading to the experimental value (shown as the filled green circle in Fig. 12). The $N_f = 2+1$ data points using staggered fermions (Fu et al. '16) are consistent with that line except for one outlier.

The $N_f = 2$ results are dispersed around the $N_f = 2 + 1$ values in both directions. The discrepancies between the different results could arise from any of several systematic effects, such as excitedstate contamination in the determination of the $\pi\pi$ spectrum or the nucleon mass, various potential issues in fitting the data, and discretization errors which manifest themselves for example in deviations from the relativistic continuum dispersion relation for the single-pion energies. Additionally, the Lüscher method only addresses power-law finite volume effects and does not take into account the exponentially suppressed finite-volume effects which are estimated to scale asymptotically as $O(e^{-m_{\pi}L})$. Note that for some of the studies, these can be as high as O(10%) and it is thus not clear whether the asymptotic regime is reached. An example for systematics associated with the pion dispersion relation can be seen in the CP-PACS '07 study, where the two different results for am_{ρ} at the same pion

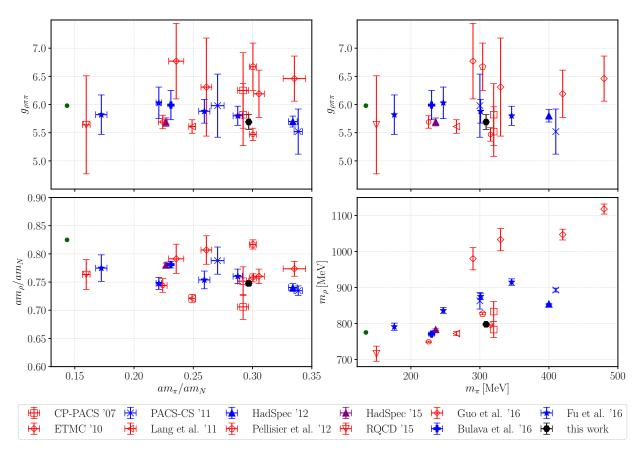


FIG. 12. Comparison of our results for the ρ mass and coupling with previous lattice QCD calculations. In the two left panels, we use the dimensionless ratios am_{ρ}/am_N and am_{π}/am_N , while in the two right panels we use m_{π} and m_{ρ} in MeV as reported by each collaboration (with different scale setting methods; the error bars do not include the scale-setting ambiguities). The open red symbols mark calculations with $N_f = 2$ gauge ensembles, while the filled blue symbols denote calculations with $N_f = 2 + 1$ sea quarks; the only study so far that explicitly included the $K\bar{K}$ channel, HadSpec '15, is presented as a purple upward facing triangle. The results of our present work are shown with filled black hexagons. In the left-hand plots, the HadSpec '15 results are offset horizontally by -1.8% so that they do not overlap with the result of Bulava et al. '16. In the right-hand plots, we offset our results by -8 MeV to avoid overlap with Guo et al. '16. The experimental values [1], where $g_{\rho\pi\pi}$ was calculated from Γ using Eq. (5), are shown with filled green circles.

mass were obtained using either the relativistic continuum dispersion relation or a free-boson lattice dispersion relation. An example of systematic effects that might be associated with the data analysis can be seen when comparing the Pellisier et al. '12 results with the Guo et al. '16 results at $am_{\pi}/am_N \approx 0.3$. Both studies used the same ensemble, but arrive at significantly different values for the ρ resonance parameters.

Keeping these caveats in mind, it is nevertheless interesting to note that our $N_f = 2 + 1$ results for both am_{ρ}/am_N and $g_{\rho\pi\pi}$ agree well with the recent $N_f = 2$ results from Guo et al. '16 at almost the same pion mass. This suggests that the effects of the dynamical strange quark are small at $m_{\pi} \approx 320$ MeV. The HadSpec '15 study, which explicitly included the $K\bar{K}$ channel in their valence sector, provides further evidence that the strange quark does not play a major role in the ρ resonance mass.

VIII. SUMMARY AND CONCLUSIONS

We have presented a (2 + 1)-flavor lattice QCD calculation of I = 1, P wave $\pi\pi$ scattering at a pion mass of approximately 320 MeV. The calculation was performed in a large volume of $(3.6 \text{ fm})^3 \times$ (10.9 fm) and utilized all irreps of $LG(\vec{P})$ with total momenta up to $|\vec{P}| \leq \sqrt{3}\frac{2\pi}{L}$. Using a method based on forward, sequential, and stochastic propagators that scales well with the volume, we have achieved high statistical precision $(0.35\% \text{ for } am_{\rho} \text{ and } 2.3\%$ for $g_{\rho\pi\pi}$). We compared two different methods to determine the energy spectrum: the generalized eigenvalue problem (GEVP), and multi-exponential direct matrix fits to the correlation matrices (MFA). A careful investigation of the dependence on the fit ranges showed that both approaches are equally powerful and give consistent results.

After determining the elastic scattering phase shifts from the spectrum, we analyzed several different models for the energy dependence of the $\pi\pi$ scattering amplitude. We investigated two different Breit-Wigner forms, one with added Blatt-Weisskopf barrier factors, and found that the addition of this degree of freedom was not necessary to describe our data. This could be due to the higher-than-physical pion mass used in this work. Additionally, we examined whether there is a nonresonant contribution to the scattering phase shift, finding that it is consistent with zero within our statistical uncertainties.

Regarding the technical aspects of the analysis, we also compared two different ways of determining the scattering parameters: extracting the discrete phase shift points from each individual energy level (which is only feasible for elastic scattering) versus fitting the parameters of the t-matrix directly to the spectrum (as is also done in multichannel studies). We have demonstrated numerically that both methods are equivalent.

In summary, we found that the I = 1, *P*-wave $\pi\pi$ scattering at $m_{\pi} \approx 320$ MeV is well described in the elastic energy region by the minimal resonant Breit-Wigner model **BW I** (defined in Sec. II) with the parameters given in Eq. (52). A comparison with previous lattice results, shown in Fig. 12, revealed that (i) it is important to use dimensionless ratios such as am_{ρ}/am_N and am_{π}/am_N to avoid scale setting ambiguities, and (ii) there are signs of significant systematic errors whose origins are difficult to disentangle without additional dedicated calculations.

ACKNOWLEDGMENTS

We are grateful to Kostas Orginos for providing the gauge field ensemble, which was generated using resources provided by XSEDE (supported by National Science Foundation Grant No. ACI-1053575). We thank Raul Briceño, Sean Fleming, Doug Toussaint, and Bira Van Kolck for valueable discussions. SM and GR are supported by National Science Foundation Grant No. PHY-1520996; SM and SS also acknowledge support by the RHIC Physics Fellow Program of the RIKEN BNL Research Center. JN and AP were supported in part by the U.S. Department of Energy Office of Nuclear Physics under Grant Nos. DE-SC-0011090 and DE-FC02-06ER41444. We acknowledge funding from the European Union's Horizon 2020 research and innovation programme under the Marie Sklodowska-Curie grant agreement No 642069. S. P. is a Marie Sklodowska-Curie fellow supported by the the HPC-LEAP joint doctorate program. This research used resources of the National Energy Research Scientific Computing Center, a DOE Office of Science User Facility supported by the Office of Science of the U.S. Department of Energy under Contract No. DE-AC02-05CH11231. The computations were performed using the Qlua software suite [77].

- Particle Data Group Collaboration, C. Patrignani *et al.*, "Review of Particle Physics," Chin. Phys. C40 no. 10, (2016) 100001.
- [2] S. A. Gottlieb, P. B. MacKenzie, H. B. Thacker, and D. Weingarten, "Hadronic Couplings Constants in Lattice Gauge Theory," Nucl. Phys. B263 (1986) 704.
- [3] UKQCD Collaboration, C. McNeile and C. Michael, "Hadronic decay of a vector meson from the lattice," Phys. Lett. B556 (2003) 177-184, arXiv:hep-lat/0212020 [hep-lat].
- [4] **CP-PACS** Collaboration, S. Aoki *et al.*, "Lattice QCD Calculation of the ρ Meson Decay Width," Phys. Rev. **D76** (2007) 094506, arXiv:0708.3705 [hep-lat].
- [5] **QCDSF** Collaboration, M. Göckeler, R. Horsley, Y. Nakamura, D. Pleiter, P. E. L. Rakow, G. Schierholz, and J. Zanotti, "Extracting the ρ resonance from lattice QCD simulations at small quark masses," PoS **LATTICE2008** (2008) 136,

arXiv:0810.5337 [hep-lat].

- [6] ETM Collaboration, K. Jansen, C. McNeile, C. Michael, and C. Urbach, "Meson masses and decay constants from unquenched lattice QCD," Phys. Rev. D80 (2009) 054510, arXiv:0906.4720 [hep-lat].
- [7] X. Feng, K. Jansen, and D. B. Renner, "Resonance parameters of the *ρ* meson from lattice QCD," Phys. Rev. D83 (2011) 094505, arXiv:1011.5288 [hep-lat].
- Budapest-Marseille-Wuppertal Collaboration, J. Frison *et al.*, "Rho decay width from the lattice," PoS LATTICE2010 (2010) 139, arXiv:1011.3413 [hep-lat].
- [9] C. B. Lang, D. Mohler, S. Prelovsek, and M. Vidmar, "Coupled channel analysis of the ρ meson decay in lattice QCD," Phys. Rev. D84 no. 5, (2011) 054503, arXiv:1105.5636 [hep-lat]. [Erratum: Phys. Rev.D89,no.5,059903(2014)].

- [10] **PACS-CS** Collaboration, S. Aoki *et al.*, " ρ Meson Decay in 2+1 Flavor Lattice QCD," Phys. Rev. **D84** (2011) 094505, arXiv:1106.5365 [hep-lat].
- [11] C. Pelissier and A. Alexandru, "Resonance parameters of the ρ-meson from asymmetrical lattices," Phys. Rev. D87 no. 1, (2013) 014503, arXiv:1211.0092 [hep-lat].
- [12] Hadron Spectrum Collaboration, J. J. Dudek, R. G. Edwards, and C. E. Thomas, "Energy dependence of the ρ resonance in $\pi\pi$ elastic scattering from lattice QCD," Phys. Rev. **D87** no. 3, (2013) 034505, arXiv:1212.0830 [hep-ph]. [Erratum: Phys. Rev. D90, no.9, 099902 (2014)].
- [13] D. J. Wilson, R. A. Briceño, J. J. Dudek, R. G. Edwards, and C. E. Thomas, "Coupled $\pi\pi, K\bar{K}$ scattering in *P*-wave and the ρ resonance from lattice QCD," Phys. Rev. **D92** no. 9, (2015) 094502, arXiv:1507.02599 [hep-ph].
- [14] **RQCD** Collaboration, G. S. Bali, S. Collins, A. Cox, G. Donald, M. Göckeler, C. B. Lang, and A. Schäfer, " ρ and K^* resonances on the lattice at nearly physical quark masses and $N_f = 2$," Phys. Rev. **D93** no. 5, (2016) 054509, arXiv:1512.08678 [hep-lat].
- [15] J. Bulava, B. Fahy, B. Hörz, K. J. Juge, C. Morningstar, and C. H. Wong, "I = 1 and I = 2 $\pi - \pi$ scattering phase shifts from $N_{\rm f} = 2 + 1$ lattice QCD," Nucl. Phys. **B910** (2016) 842–867, arXiv:1604.05593 [hep-lat].
- [16] B. Hu, R. Molina, M. Döring, and A. Alexandru, "Two-flavor Simulations of the $\rho(770)$ and the Role of the $K\bar{K}$ Channel," Phys. Rev. Lett. **117** no. 12, (2016) 122001, arXiv:1605.04823 [hep-lat].
- [17] D. Guo, A. Alexandru, R. Molina, and M. Döring, "Rho resonance parameters from lattice QCD," Phys. Rev. D94 no. 3, (2016) 034501, arXiv:1605.03993 [hep-lat].
- [18] Z. Fu and L. Wang, "Studying the ρ resonance parameters with staggered fermions," Phys. Rev. D94 no. 3, (2016) 034505, arXiv:1608.07478 [hep-lat].
- [19] R. A. Briceño, M. T. Hansen, and A. Walker-Loud, "Multichannel $1 \rightarrow 2$ transition amplitudes in a finite volume," Phys. Rev. **D91** no. 3, (2015) 034501, arXiv:1406.5965 [hep-lat].
- [20] R. A. Briceño, J. J. Dudek, R. G. Edwards, C. J. Shultz, C. E. Thomas, and D. J. Wilson, "The resonant $\pi^+\gamma \to \pi^+\pi^0$ amplitude from Quantum Chromodynamics," Phys. Rev. Lett. **115** (2015) 242001, arXiv:1507.06622 [hep-ph].
- [21] R. A. Briceño, J. J. Dudek, R. G. Edwards, C. J. Shultz, C. E. Thomas, and D. J. Wilson, "The $\pi\pi \rightarrow \pi\gamma^*$ amplitude and the resonant $\rho \rightarrow \pi\gamma^*$ transition from lattice QCD," Phys. Rev. **D93** no. 11, (2016) 114508, arXiv:1604.03530 [hep-ph].
- [22] M. Lüscher, "Two particle states on a torus and their relation to the scattering matrix," Nucl. Phys. B354 (1991) 531–578.
- [23] K. Rummukainen and S. A. Gottlieb, "Resonance scattering phase shifts on a nonrest frame lattice," Nucl. Phys. B450 (1995) 397–436,

arXiv:hep-lat/9503028 [hep-lat].

- [24] C. H. Kim, C. T. Sachrajda, and S. R. Sharpe, "Finite-volume effects for two-hadron states in moving frames," Nucl. Phys. B727 (2005) 218-243, arXiv:hep-lat/0507006 [hep-lat].
- [25] N. H. Christ, C. Kim, and T. Yamazaki, "Finite volume corrections to the two-particle decay of states with non-zero momentum," Phys. Rev. D72 (2005) 114506, arXiv:hep-lat/0507009 [hep-lat].
- [26] M. T. Hansen and S. R. Sharpe, "Multiple-channel generalization of Lellouch-Lüscher formula," Phys. Rev. D86 (2012) 016007, arXiv:1204.0826 [hep-lat].
- [27] L. Leskovec and S. Prelovsek, "Scattering phase shifts for two particles of different mass and nonzero total momentum in lattice QCD," Phys. Rev. D85 (2012) 114507, arXiv:1202.2145 [hep-lat].
- [28] M. Göckeler, R. Horsley, M. Lage, U. G. Meissner, P. E. L. Rakow, A. Rusetsky, G. Schierholz, and J. M. Zanotti, "Scattering phases for meson and baryon resonances on general movingframe lattices," Phys. Rev. **D86** (2012) 094513, arXiv:1206.4141 [hep-lat].
- [29] R. A. Briceño, "Two-particle multichannel systems in a finite volume with arbitrary spin," Phys. Rev. D89 no. 7, (2014) 074507, arXiv:1401.3312 [hep-lat].
- [30] R. A. Briceño, M. T. Hansen, and S. R. Sharpe, "Relating the finite-volume spectrum and the twoand-three-particle S-matrix for relativistic systems of identical scalar particles," arXiv:1701.07465 [hep-lat].
- [31] J. M. M. Hall, A. C. P. Hsu, D. B. Leinweber, A. W. Thomas, and R. D. Young, "Finite-volume matrix Hamiltonian model for a $\Delta \rightarrow N\pi$ system," Phys. Rev. **D87** no. 9, (2013) 094510, arXiv:1303.4157 [hep-lat].
- [32] HAL QCD Collaboration, N. Ishii, S. Aoki, T. Doi, T. Hatsuda, Y. Ikeda, T. Inoue, K. Murano, H. Nemura, and K. Sasaki, "Hadron-hadron interactions from imaginary-time Nambu-Bethe-Salpeter wave function on the lattice," Phys. Lett. B712 (2012) 437-441, arXiv:1203.3642 [hep-lat].
- [33] UKQCD Collaboration, C. McNeile, C. Michael, and P. Pennanen, "Hybrid meson decay from the lattice," Phys. Rev. D65 (2002) 094505, arXiv:hep-lat/0201006 [hep-lat].
- [34] C. Alexandrou, J. W. Negele, M. Petschlies, A. Strelchenko, and A. Tsapalis, "Determination of Δ resonance parameters from lattice QCD," Phys. Rev. D88 no. 3, (2013) 031501, arXiv:1305.6081 [hep-lat].
- [35] C. Alexandrou, J. W. Negele, M. Petschlies, A. V. Pochinsky, and S. N. Syritsyn, "Study of decuplet baryon resonances from lattice QCD," Phys. Rev. D93 no. 11, (2016) 114515, arXiv:1507.02724 [hep-lat].
- [36] P. Guo, J. Dudek, R. Edwards, and A. P. Szczepaniak, "Coupled-channel scattering on a torus," Phys. Rev. D88 no. 1, (2013) 014501, arXiv:1211.0929 [hep-lat].

- [37] S. U. Chung, J. Brose, R. Hackmann, E. Klempt, S. Spanier, and C. Strassburger, "Partial wave analysis in *K*-matrix formalism," Annalen Phys. 4 (1995) 404–430.
- [38] J. R. Pelaez and F. J. Yndurain, "The Pionpion scattering amplitude," Phys. Rev. D71 (2005) 074016, arXiv:hep-ph/0411334 [hep-ph].
- [39] F. Von Hippel and C. Quigg, "Centrifugal-barrier effects in resonance partial decay widths, shapes, and production amplitudes," Phys. Rev. D5 (1972) 624–638.
- [40] B. Long and U. van Kolck, " πN Scattering in the $\Delta(1232)$ Region in an Effective Field Theory," Nucl. Phys. **A840** (2010) 39-75, arXiv:0907.4569 [hep-ph].
- [41] K. Symanzik, "Improved lattice actions for nonlinear sigma model and nonabelian gauge theory," in Workshop on Non-perturbative Field Theory and QCD Trieste, Italy, December 17-21, 1982, pp. 61– 72. 1983. [,61(1983)].
- [42] K. Symanzik, "Continuum Limit and Improved Action in Lattice Theories. 1. Principles and ϕ^4 Theory," Nucl. Phys. **B226** (1983) 187–204.
- [43] K. Symanzik, "Continuum Limit and Improved Action in Lattice Theories. 2. O(N) Nonlinear Sigma Model in Perturbation Theory," Nucl. Phys. B226 (1983) 205–227.
- [44] M. Lüscher and P. Weisz, "Computation of the Action for On-Shell Improved Lattice Gauge Theories at Weak Coupling," Phys. Lett. B158 (1985) 250– 254.
- [45] K. G. Wilson, "Confinement of Quarks," Phys. Rev. D10 (1974) 2445–2459.
- [46] B. Sheikholeslami and R. Wohlert, "Improved Continuum Limit Lattice Action for QCD with Wilson Fermions," Nucl. Phys. B259 (1985) 572.
- [47] C. Morningstar and M. J. Peardon, "Analytic smearing of SU(3) link variables in lattice QCD," Phys. Rev. D69 (2004) 054501, arXiv:hep-lat/0311018 [hep-lat].
- [48] HPQCD Collaboration, C. T. H. Davies, E. Follana, I. D. Kendall, G. P. Lepage, and C. Mc-Neile, "Precise determination of the lattice spacing in full lattice QCD," Phys. Rev. D81 (2010) 034506, arXiv:0910.1229 [hep-lat].
- [49] S. Meinel, "Bottomonium spectrum at order v⁶ from domain-wall lattice QCD: Precise results for hyperfine splittings," Phys. Rev. D82 (2010) 114502, arXiv:1007.3966 [hep-lat].
- [50] G. P. Lepage, L. Magnea, C. Nakhleh, U. Magnea, and K. Hornbostel, "Improved nonrelativistic QCD for heavy quark physics," Phys. Rev. D46 (1992) 4052-4067, arXiv:hep-lat/9205007 [hep-lat].
- [51] HPQCD Collaboration, R. J. Dowdall *et al.*, "The Upsilon spectrum and the determination of the lattice spacing from lattice QCD including charm quarks in the sea," Phys. Rev. D85 (2012) 054509, arXiv:1110.6887 [hep-lat].
- [52] P. Estabrooks and A. D. Martin, " $\pi\pi$ Partial Waves from 0.6 to 1.8 GeV," Nucl. Phys. **B95** (1975) 322– 346.

- [53] Mildred Dresselhaus, Gene Dresselhaus, Ado Jorio, Group Theory: Application to the Physics of Condensed Matter. Springer-Verlag Berlin Heidelberg, 1 ed., 2008.
- [54] D. C. Moore and G. T. Fleming, "Angular momentum on the lattice: The Case of nonzero linear momentum," Phys. Rev. D73 (2006) 014504, arXiv:hep-lat/0507018 [hep-lat]. [Erratum: Phys. Rev. D74, 079905 (2006)].
- [55] J. J. Dudek, R. G. Edwards, and C. E. Thomas, "S and D-wave phase shifts in isospin-2 $\pi\pi$ scattering from lattice QCD," Phys. Rev. **D86** (2012) 034031, arXiv:1203.6041 [hep-ph].
- [56] S. Prelovsek, U. Skerbis, and C. B. Lang, "Lattice operators for scattering of particles with spin," JHEP 01 (2017) 129, arXiv:1607.06738 [hep-lat].
- [57] UKQCD Collaboration, C. McNeile and C. Michael, "Decay width of light quark hybrid meson from the lattice," Phys. Rev. D73 (2006) 074506, arXiv:hep-lat/0603007 [hep-lat].
- [58] S. Güsken, U. Low, K. H. Mutter, R. Sommer, A. Patel, and K. Schilling, "Nonsinglet Axial Vector Couplings of the Baryon Octet in Lattice QCD," Phys. Lett. B227 (1989) 266–269.
- [59] APE Collaboration, M. Albanese *et al.*, "Glueball Masses and String Tension in Lattice QCD," Phys. Lett. B192 (1987) 163–169.
- [60] C. Michael, "Adjoint Sources in Lattice Gauge Theory," Nucl. Phys. B259 (1985) 58–76.
- [61] M. Lüscher and U. Wolff, "How to Calculate the Elastic Scattering Matrix in Two-dimensional Quantum Field Theories by Numerical Simulation," Nucl. Phys. B339 (1990) 222–252.
- [62] B. Blossier, M. Della Morte, G. von Hippel, T. Mendes, and R. Sommer, "On the generalized eigenvalue method for energies and matrix elements in lattice field theory," JHEP 04 (2009) 094, arXiv:0902.1265 [hep-lat].
- [63] K. Orginos and D. Richards, "Improved methods for the study of hadronic physics from lattice QCD," J. Phys. G42 no. 3, (2015) 034011.
- [64] H.-X. Chen and E. Oset, " $\pi\pi$ interaction in the ρ channel in finite volume," Phys. Rev. **D87** no. 1, (2013) 016014, arXiv:1202.2787 [hep-lat].
- [65] Hadron Spectrum Collaboration, J. J. Dudek, R. G. Edwards, C. E. Thomas, and D. J. Wilson, "Resonances in coupled $\pi K - \eta K$ scattering from quantum chromodynamics," Phys. Rev. Lett. 113 no. 18, (2014) 182001, arXiv:1406.4158 [hep-ph].
- [66] D. J. Wilson, J. J. Dudek, R. G. Edwards, and C. E. Thomas, "Resonances in coupled πK , ηK scattering from lattice QCD," Phys. Rev. **D91** no. 5, (2015) 054008, arXiv:1411.2004 [hep-ph].
- [67] Hadron Spectrum Collaboration, J. J. Dudek, R. G. Edwards, and D. J. Wilson, "An a_0 resonance in strongly coupled $\pi\eta$, $K\overline{K}$ scattering from lattice QCD," Phys. Rev. **D93** no. 9, (2016) 094506, arXiv:1602.05122 [hep-ph].
- [68] R. A. Briceño, J. J. Dudek, R. G. Edwards, and D. J. Wilson, "Isoscalar $\pi\pi$ scattering and the σ

meson resonance from QCD," Phys. Rev. Lett. **118** no. 2, (2017) 022002, arXiv:1607.05900 [hep-ph].

- [69] CP-PACS Collaboration, Y. Namekawa *et al.*, "Light hadron spectroscopy in two-flavor QCD with small sea quark masses," Phys. Rev. D70 (2004) 074503, arXiv:hep-lat/0404014 [hep-lat].
- [70] ETM Collaboration, C. Alexandrou, M. Brinet, J. Carbonell, M. Constantinou, P. A. Harraud, P. Guichon, K. Jansen, T. Korzec, and M. Papinutto, "Axial Nucleon form factors from lattice QCD," Phys. Rev. D83 (2011) 045010, arXiv:1012.0857 [hep-lat].
- [71] Hadron Spectrum Collaboration, H.-W. Lin et al., "First results from 2+1 dynamical quark flavors on an anisotropic lattice: Light-hadron spectroscopy and setting the strange-quark mass," Phys. Rev. D79 (2009) 034502, arXiv:0810.3588 [hep-lat].
- [72] W. Detmold and A. Nicholson, "Low energy scattering phase shifts for meson-baryon systems," Phys.

Rev. **D93** no. 11, (2016) 114511, arXiv:1511.02275 [hep-lat].

- [73] C. B. Lang and V. Verduci, "Scattering in the πN negative parity channel in lattice QCD," Phys. Rev. **D87** no. 5, (2013) 054502, arXiv:1212.5055 [hep-lat].
- [74] PACS-CS Collaboration, S. Aoki *et al.*, "2+1 Flavor Lattice QCD toward the Physical Point," Phys. Rev. D79 (2009) 034503, arXiv:0807.1661 [hep-lat].
- [75] **RQCD** Collaboration, G. S. Bali, S. Collins, D. Richtmann, A. Schäfer, W. Söldner, and A. Sternbeck, "Direct determinations of the nucleon and pion σ terms at nearly physical quark masses," Phys. Rev. **D93** no. 9, (2016) 094504, arXiv:1603.00827 [hep-lat].
- [76] D. Toussaint. Private communication, 2017.
- [77] "USQCD software Qlua package." https://usqcd. lns.mit.edu/w/index.php/QLUA.