

Joint Domain Based Massive Access for Small Packets Traffic of Uplink Wireless Channel

Qiang Song, Ronggui Xie, Huarui Yin and Guo Wei

School of information Science and Technology

University of Science and Technology of China, Hefei, Anhui 230027

Email: {icesong, xrghit03}@mail.ustc.edu.cn, {yhr,wei}@ustc.edu.cn

Abstract—The fifth generation (5G) communication scenarios such as the cellular network and the emerging machine type communications will produce massive small packets. To support massive connectivity and avoid signaling overhead caused by the transmission of those small packets, this paper proposes a novel method to improve the transmission efficiency for massive connections of wireless uplink channel. The proposed method combines compressive sensing (CS) with power domain NOMA jointly, especially neither the scheduling nor the centralized power allocation is necessary in the method. Both the analysis and simulation show that the method can support up to two or three times overloading.

I. INTRODUCTION

The fifth generation (5G) system is supposed to provide high quality communication service for a series of scenarios, for example, enhanced mobile broadband and massive machine type communications [1]. Massive terminals in these scenarios will produce huge data traffic. Besides, the data packets to be delivered are usually very short, i.e., small packets [2], [3], especially in the uplink. In order to offer higher spectrum efficiency and support massive connectivity, non-orthogonal multiple access (NOMA) schemes have attracted great interest, both from the academia and industry [4], [5].

Typical NOMA schemes include sparse code multiple access (SCMA) [6], multi-user shared access (MUSA) [7] and power domain NOMA [8], etc. Both SCMA and MUSA achieve multiplexing in code domain, while power domain NOMA attains multiplexing in power domain. All of them can realize multi-user detection (MUD) and overloading. However, the SCMA faces the challenges of high-dimensional code design and exponential growth of recovery complexity, and the MUSA faces the challenge of improving the recovery accuracy. Compared with code domain NOMA, power domain NOMA usually has a lower complexity as the number of users increases [9]. There are many works for downlink power domain NOMA [10]–[12], etc. While in this paper we pay more attention to uplink power domain NOMA. Ding et.al proposed a general NOMA framework for both downlink and uplink transmission by applying the concept of signal alignment in [13], but it focused on power allocation for the two-users pair, and it is not applicable for massive connectivity. Zhang et al. proposed an uplink power control scheme in [14] with center controlled and back-off scheme, thus signaling can not be avoidable for scheduling, which introduces the large latency at the same time.

In the services of small packet, especially for grant-free uplink transmission, there is an issue that the users' activity or instantaneous system loading is not readily known to the receiver. Compressive sensing (CS) [15] is a promising technique to estimation sparse signals and support MUD [16]. [17] proposed a compressive sensing based (CS-based) massive access scheme for small packets for uplink wireless channel, which is simply referred to herein as SPMA. The system is modeled as a block-sparsity pattern with unknown sparsity level. Block precoding is employed at each single-antenna user equipment (UE), and interference cancellation based block orthogonal matching pursuit (ICBOMP) algorithm is developed at the base station (BS). Simulation results demonstrated the effectiveness of the CS-based scheme in small packet services. We should mention that this CS-based method can also be regarded as a special code-based access scheme, which spreads each symbol to whole time-frequency resource with dedicated precoding vector. However, the overloading is not considered in SPMA.

In this paper, combining CS with power domain NOMA, we propose a joint domain based massive access for small packet traffic of uplink wireless channel, named as JSPMA later. In the proposed algorithm, for users, the messages are precoded by different precoding matrices. Besides, users gather into several groups based on their own channel amplitudes, users in the same group transmit messages with the same power, while the transmission power of adjacent groups are gradually degraded with a certain step. For BS, it detects and distinguishes users based on ICBOMP algorithm and then carries out successive interference cancellation (SIC) for next detection. The proposed method can greatly enlarge overloading factor and reduce the signaling overhead for uplink many-access system.

Notation: Vectors and matrices are denoted by boldface lowercase and uppercase letters, respectively. The 2-norm of a column vector \mathbf{v} is denoted $\|\mathbf{v}\|_2$, which equals to $\sqrt{\mathbf{v}^H \mathbf{v}}$, and \mathbf{v}^H denotes its conjugate transpose. For a subset $I \subset [N] := 1, 2, \dots, N$ and matrix $\mathbf{A} := [\mathbf{A}_1, \mathbf{A}_2, \dots, \mathbf{A}_N]$ consisting of N sub-matrices with equal size, where $:=$ means definition. \mathbf{A}_I stands for sub-matrices of \mathbf{A} whose block indices are in I . Given two sets I_1 and I_2 , $I_1 \setminus I_2 := I_1 \cap I_2^c$. The Kronecker product \otimes is required with the use of the column stacking operator $\text{vec}(\cdot)$, and $\binom{m}{k}$ is the binomial coefficient for $m \geq k$.

II. SYSTEM MODEL

We consider an uplink system with N mobile users, each with a single antenna, and a BS with M antennas. When a terminal is admitted to the network, it becomes an *online* user. We assume that there are N_a *active* users, out of the total N online users, transmitting their data to the BS simultaneously. It is not required N_a be known a priori or $N_a < M$. Actually in practical systems, N_a is usually unknown and it is possible that $N_a \geq M$.

Since the lengths of small packets are usually shorter than T , the number of symbols of every frame, we extend their lengths by precoding to fully utilize the available resources. Let $\mathbf{s}_n \in \mathbb{C}^{d \times 1}$ denote the symbol vector to be transmitted by user n (U_n), with $d < T$ ($n = 1, 2, \dots, N$). User n applies a precoding to \mathbf{s}_n to yield,

$$\mathbf{c}_n = \mathbf{P}_n \mathbf{s}_n \quad (1)$$

where \mathbf{P}_n is a $T \times d$ complex precoding matrix. We assume that \mathbf{P}_n is normalized such that each column has 2-norm equal to 1.

The n -th user will send data \mathbf{c}_n with transmission power ρ_n , so the data sent by the n -th user is expressed as

$$\mathbf{x}_n = \sqrt{\rho_n} \mathbf{P}_n \mathbf{s}_n \quad (2)$$

The observation at the BS is given by

$$\mathbf{Y} = \sum_{n=1}^N \mathbf{h}_n \mathbf{x}_n^T + \mathbf{Z} = \sum_{n=1}^N \mathbf{h}_n \sqrt{\rho_n} \mathbf{s}_n^T \mathbf{P}_n^T + \mathbf{Z} \quad (3)$$

where \mathbf{Y} is the noisy measurement of size $M \times T$, $\mathbf{h}_n \in \mathbb{C}^{M \times 1}$ represents the complex channel response from the n -th user towards to the BS. $\mathbf{Z} \in \mathbb{C}^{M \times T}$ stands for the additive Gaussian noise matrix. Without loss of generality, each element of \mathbf{h}_n , \mathbf{s}_n and \mathbf{Z} is assumed to be a zero-mean and unit-variance variable.

Applying the column stacking operator on both sides of above equation,

$$\text{vec}(\mathbf{Y}) = \sum_{n=1}^N (\mathbf{P}_n \otimes \mathbf{h}_n) \sqrt{\rho_n} \mathbf{s}_n + \text{vec}(\mathbf{Z}) \quad (4)$$

Define $\mathbf{y} := \text{vec}(\mathbf{Y})$, $\mathbf{z} := \text{vec}(\mathbf{Z})$, $\mathbf{B}_n := \mathbf{P}_n \otimes \mathbf{h}_n$, $\mathbf{B} := [\mathbf{B}_1, \mathbf{B}_2, \dots, \mathbf{B}_N]$, $\mathbf{s} := [\mathbf{s}_1^T, \mathbf{s}_2^T, \dots, \mathbf{s}_N^T]^T$ and $\mathbf{s}_\rho := [\sqrt{\rho_1} \mathbf{s}_1^T, \sqrt{\rho_2} \mathbf{s}_2^T, \dots, \sqrt{\rho_N} \mathbf{s}_N^T]^T$. Then (4) can be rewrite as

$$\mathbf{y} = \mathbf{B} \mathbf{s}_\rho + \mathbf{z} \quad (5)$$

In our method, each UE determines its transmission power according to its own channel amplitude information, respectively. The BS, as in [17], will recover the small packets by ICBOMP algorithm. The ICBOMP is developed from the well known sparse recovery algorithm BOMP. It takes use of the error correction and symbol detection of the communication packets to improve its recovery performance. Readers can find more details in [17].

Remark 1: when $\rho_1 = \rho_2 = \dots = \rho_n = \rho_0$, $n \in [N_a]$, where ρ_0 is the mean of transmission power, the proposed model reduces to the original SPMA.

III. POWER ALLOCATION POLICY

A. power domain NOMA in uplink

Without loss of generality, we assume $I_a = [N_a]$ and $\|\mathbf{h}_1\|^2 \geq \|\mathbf{h}_2\|^2 \geq \dots \geq \|\mathbf{h}_n\|^2 \geq \dots \geq \|\mathbf{h}_N\|^2$. Indices from $N_a + 1$ to N are for the inactive users. For every user n , the *unordered* random variable $\mathbf{h}_n^H \mathbf{h}_n$ follows a chi-squared distribute with $2M$ degrees of freedom. The probability density function (PDF) $f(x)$ and cumulative distribution function (CDF) $F(x)$ of unordered $\mathbf{h}_n^H \mathbf{h}_n$ are given as follows,

$$f(x) = \exp(-x) \frac{x^{M-1}}{(M-1)!} \quad (6)$$

$$F(x) = 1 - \exp(-x) \sum_{k=0}^{M-1} \frac{x^k}{k!} \quad (7)$$

both of which hold for $x \geq 0$, and are zero when $x < 0$. By order statistics, the PDF of the *ordered* $\mathbf{h}_n^H \mathbf{h}_n$ ($n = 1, 2, \dots, N_a$) is given as

$$f_n(x) = n \binom{N_a}{n} F^{N_a-n}(x) [1 - F(x)]^{n-1} f(x) \quad (8)$$

the mean $\mathbb{E}\{\mathbf{h}_n^H \mathbf{h}_n\}$ can be computed based on the above PDF.

During iteration, we can simply assume that the first N_a iterators select all the N_a active users and the selection order is based on the descending order of their $\mathbf{h}_n^H \mathbf{h}_n$. To keep order statistics, ρ_n needs meet following condition generally (Proof is omitted here due to space limitation).

$$\rho_i \mathbf{h}_i^H \mathbf{h}_i \geq \rho_j \mathbf{h}_j^H \mathbf{h}_j \quad \forall 1 \leq i < j \leq N_a \quad (9)$$

With i.i.d. complex-Gaussian inputs, to find the (instantaneous) mutual information between the input and the output of the point-to-point MIMO channel, the most common approach is expressing the achievable rate in terms of the singular values of the propagation matrix [18]. In (5), \mathbf{B} is not a i.i.d random matrix due to ordered \mathbf{h}_n , so we need to normalize \mathbf{B}_n by dividing the 2-norm of \mathbf{h}_n ,

$$\begin{aligned} \mathbf{y} &= \mathbf{B} \mathbf{s}_\rho + \mathbf{z} \\ &= [\mathbf{P}_1 \otimes \mathbf{h}_1, \mathbf{P}_2 \otimes \mathbf{h}_2, \dots, \\ &\quad \mathbf{P}_N \otimes \mathbf{h}_N] [\sqrt{\rho_1} \mathbf{s}_1^T, \sqrt{\rho_2} \mathbf{s}_2^T, \dots, \sqrt{\rho_N} \mathbf{s}_N^T]^T + \mathbf{z} \\ &= \left[\mathbf{P}_1 \otimes \frac{\mathbf{h}_1}{\|\mathbf{h}_1\|_2}, \mathbf{P}_2 \otimes \frac{\mathbf{h}_2}{\|\mathbf{h}_2\|_2}, \dots \right. \\ &\quad \left. \mathbf{P}_N \otimes \frac{\mathbf{h}_N}{\|\mathbf{h}_N\|_2} \right] \begin{bmatrix} \sqrt{\rho_1} \mathbf{s}_1^T \|\mathbf{h}_1\|_2 \\ \vdots \\ \sqrt{\rho_2} \mathbf{s}_2^T \|\mathbf{h}_2\|_2 \\ \vdots \\ \sqrt{\rho_N} \mathbf{s}_N^T \|\mathbf{h}_N\|_2 \end{bmatrix} + \mathbf{z} \\ &= \tilde{\mathbf{B}} \tilde{\mathbf{s}} + \mathbf{z} \end{aligned} \quad (10)$$

where

$$\tilde{\mathbf{B}} = \left[\mathbf{P}_1 \otimes \frac{\mathbf{h}_1}{\|\mathbf{h}_1\|_2} \quad \mathbf{P}_2 \otimes \frac{\mathbf{h}_2}{\|\mathbf{h}_2\|_2} \quad \dots \quad \mathbf{P}_N \otimes \frac{\mathbf{h}_N}{\|\mathbf{h}_N\|_2} \right]$$

and

$$\tilde{\mathbf{s}} = [\sqrt{\rho_1} \|\mathbf{h}_1\|_2 \mathbf{s}_1^T, \sqrt{\rho_2} \|\mathbf{h}_2\|_2 \mathbf{s}_2^T, \dots, \sqrt{\rho_N} \|\mathbf{h}_N\|_2 \mathbf{s}_N^T]^T$$

$\tilde{\mathbf{B}}$ can be regarded as an $MT \times Nd$ random matrix, whose entries are 0-mean and $\frac{1}{MT}$ -variance i.i.d. complex Gaussian variables. When the precoding matrices are randomly generated with zero mean for each entry, such approximation shows good accuracy for large M .

In the following, we consider the process of demodulation in the n -th iteration. We assume that N_1 users have been detected and N_2 out of N_1 ($N_2 \leq N_1$) users have been correctly demodulated, so there are $N' = N_1 - N_2$ users stuck in the detected queue yet. The indices of N_1 selected users, N_2 demodulated users and N' stuck users form sets \wedge_{N_1} , \wedge_{N_2} and $\wedge_{N'}$, respectively. With perfect cancellation performed, the received signal is updated to

$$\tilde{\mathbf{y}} = \mathbf{y} - \tilde{\mathbf{B}}_{\wedge_{N_2}} \tilde{\mathbf{s}}_{\wedge_{N_2}} \quad (11)$$

for N' users,

$$\tilde{\mathbf{y}} = \tilde{\mathbf{B}}_{\wedge_{N'}} \tilde{\mathbf{s}}_{\wedge_{N'}} + \bar{\mathbf{z}} \quad (12)$$

where $\bar{\mathbf{z}} = \tilde{\mathbf{B}}_{\wedge_{N_1} \setminus \wedge_{N_2}} \tilde{\mathbf{s}}_{\wedge_{N_1} \setminus \wedge_{N_2}} + \mathbf{z}$. Then, the the signal to interference plus noise ratio (SINR) of n -th user (SINR $_n$) can be driven as

$$\text{SINR}_n = \frac{\frac{1}{\mathbb{E}\{\frac{1}{\lambda}\}} \rho_n \mathbf{h}_n^H \mathbf{h}_n}{\frac{d}{MT} \sum_{j=n+1}^{N_a} \rho_j \mathbf{h}_j^H \mathbf{h}_j + 1} \quad (13)$$

where $\mathbb{E}\{\frac{1}{\lambda}\}$ in the numerator is the mean value of the inverse of $N'd$ eigenvalues of $(\tilde{\mathbf{B}}_{\wedge_{N'}}^H, \tilde{\mathbf{B}}_{\wedge_{N'}})$. The denominator consists of two parts, in which the former is the interference from residual active users, and the latter is the noise power.

Define $\eta := \frac{N'd}{MT} \in (0, 1)$, by asymptotic result in Theorem 2.35 of RMT in [19] which is also a good approximation for reasonably small-scale matrix dimensions, the eigenvalues of $(\tilde{\mathbf{B}}_{\wedge_{N'}}^H, \tilde{\mathbf{B}}_{\wedge_{N'}})$ have empirical distribution

$$f_\eta(x) = \frac{1}{2\pi\eta x} \sqrt{(x-a)(b-x)} \quad (14)$$

for $x \in [a, b]$, and $a = (1 - \sqrt{\eta})^2$, $b = (1 + \sqrt{\eta})^2$.

With the help of [20], $\mathbb{E}\{\frac{1}{\lambda}\}$ is evaluated as follows

$$\mathbb{E}\left\{\frac{1}{\lambda}\right\} = \int_a^b \frac{1}{x} f_\eta(x) dx = \frac{MT}{MT - N'd} \quad (15)$$

Inserting (15) into (13), then

$$\text{SINR}_n = \frac{\frac{(MT - N'd)}{MT} \rho_n \mathbf{h}_n^H \mathbf{h}_n}{\frac{d}{MT} \sum_{j=n+1}^{N_a} \rho_j \mathbf{h}_j^H \mathbf{h}_j + 1} \quad (16)$$

B. users gather into groups

Owing to massive active users, it becomes too difficult to assign different power to different users. To simplify the calculation, we divide every K active users into a group with the descending order of $\mathbf{h}^H \mathbf{h}$, then the amount of groups L can be easily computed out,

$$L = \frac{N_a}{K} \quad (17)$$

Remark 2: Usually an accurate estimate of N_a is not available, but taking into account that it changes slowly, we can regard the estimated results of previous superframe as current N_a .

Fig.1 demonstrates that how a UE confirms its group according to its own channel amplitude. Where the split points

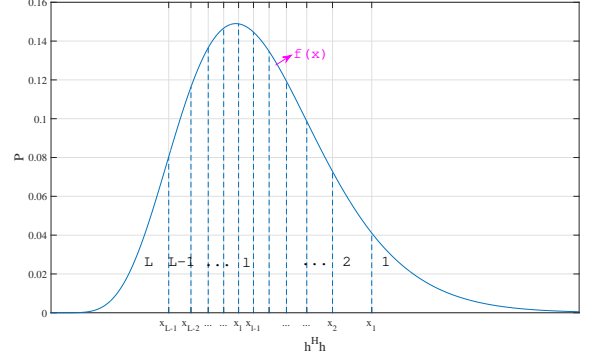


Fig. 1. Split points of user grouping on $\mathbf{h}^H \mathbf{h}$

x_{l-1} and x_l for l -th group can be calculated by formula (6) and following equation.

$$\int_{x_l}^{x_{l-1}} f(x) dx = \frac{1}{L} \quad (18)$$

where $l \in [1, L]$, and $x_0 = \infty$, $x_L = 0$ for first group and last group, respectively.

Without losing generality, we assume user indices of l -th group are $(l-1)K+1, (l-1)K+2, \dots, lK$. Meanwhile, we can use group number l and intra-group number k to represent a certain user as follows.

$$U_{(l-1)K+k} = U_{l,k} \quad (19)$$

$l \in [1, L] \quad k \in [1, K]$

Further, we assign users in the same group with the same power β_l . that is, $\rho_{l,1} = \rho_{l,2} = \dots = \rho_{l,K} = \beta_l$. Take $l = 1$ for an example, the user indices of first group are $1, 2, \dots, K$ and $\rho_{1,1} = \rho_{1,2} = \dots = \rho_{1,K} = \beta_1$, obviously they are top K strongest users.

Now we consider that the total power of the uplink is limited, i.e

$$\sum_{l=1}^L K \beta_l = N_a \rho_0 \quad (20)$$

where ρ_0 is the mean of transmission power.

To keep order statistics, (9) becomes

$$\beta_i \mathbf{h}_{i,k}^H \mathbf{h}_{i,k} \geq \beta_j \mathbf{h}_{j,k'}^H \mathbf{h}_{j,k'} \quad (21)$$

$\forall 1 \leq i < j \leq L \quad k, k' \in [1, K]$

Further, we assume that $\beta_l = \beta_1 q^{(l-1)}$, ($0 < q \leq 1$ means stronger users adopt more transmission power). Especially when $q = 10^{-\delta}$, ($\delta \geq 0$). i.e.,

$$\beta_l = \beta_1 10^{-\delta(l-1)} \quad (22)$$

which means there exist gradually degraded with a step of 10δ dB. Based on (20) and (22), once δ was known, β_1 can be calculated out as

$$\beta_1 = \begin{cases} \frac{L\rho_0(1-10^{-\delta})}{1-10^{-\delta L}} & \delta \neq 0 \\ 1 & \delta = 0 \end{cases} \quad (23)$$

then we can get β_l with (22) and (23).

Assuming perfect SIC is carried out at BS, the SINR of k -th user in l -th group is then

$$\begin{aligned} \text{SINR}_{l,k} &= \frac{\frac{(MT-N'd)}{MT} \beta_l \mathbf{h}_{l,k}^H \mathbf{h}_{l,k}}{\frac{d}{MT} \sum_{l_0=l+1}^L \left\{ \beta_{l_0} \sum_{k_0=k+1}^K \mathbf{h}_{l_0,k_0}^H \mathbf{h}_{l_0,k_0} \right\} + 1} \\ &= \frac{\frac{(MT-N'd)}{MT} \beta_1 10^{-\delta(l-1)} \mathbf{h}_{l,k}^H \mathbf{h}_{l,k}}{\frac{d}{MT} \sum_{l_0=l+1}^L \left\{ \beta_1 10^{-\delta(l_0-1)} \sum_{k_0=k+1}^K \mathbf{h}_{l_0,k_0}^H \mathbf{h}_{l_0,k_0} \right\} + 1} \\ &\quad k \in [1, K] \quad l \in [1, L] \end{aligned} \quad (24)$$

Based on the law of large numbers, we can use order statistics $\mathbb{E} \left\{ \mathbf{h}_{l_0,k_0}^H \mathbf{h}_{l_0,k_0} \right\}$ to replace $\mathbf{h}_{l_0,k_0}^H \mathbf{h}_{l_0,k_0}$ due to massive connectivity.

The BER of the symbol of interest is given by

$$\text{BER}_{l,k} = Q_1(\text{SINR}_{l,k}) \quad (25)$$

$$\text{BER} = \frac{\sum_{l=1}^L \sum_{k=1}^K \text{BER}_{l,k}}{Na} \quad (26)$$

and FER yields

$$\text{FER}_{l,k} = Q_2(\text{SINR}_{l,k}) \quad (27)$$

$$\text{FER} = \frac{\sum_{l=1}^L \sum_{k=1}^K \text{FER}_{l,k}}{Na} \quad (28)$$

where $Q_1(\cdot)$ or $Q_2(\cdot)$ is a function of SINR depending on channel coding and modulation mode.

Throughout this paper, analysis of symbol demodulation is based on quadrature phase shift keying (QPSK) modulation scheme. Then

$$\text{BER}_{l,k} = Q(\sqrt{\text{SINR}_{l,k}}) \quad (29)$$

where Q function is defined as

$$Q(x) = \int_x^\infty \frac{e^{-u^2/2}}{\sqrt{2\pi}} du \quad (30)$$

For massive small packets, FER is an important merit of the quality of communications. We plot a standard FER curve of single user, which can be regarded as $Q_2(\cdot)$ here. See Fig.2.

Intuitively, larger δ will help us to alleviate interference from other active users, at the same time, larger δ will decrease the power allocated to the users with smaller amplitude of channel gain, thus the performance of such users will be degraded. We should face the question how to select the proper δ to balance the performance of all active users. Due to the

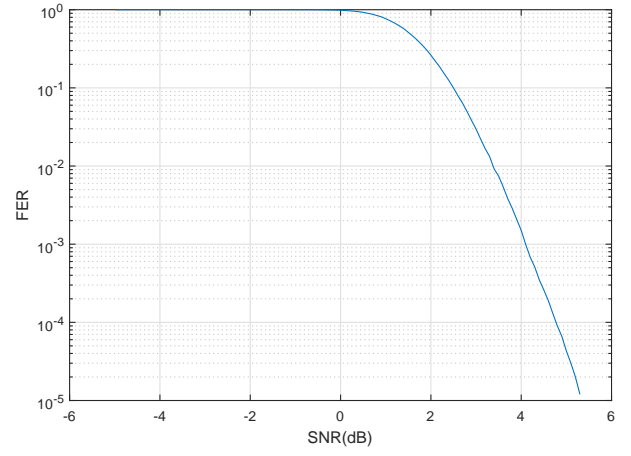


Fig. 2. FER-SNR of single user with (2,1,7)Convolutional-QPSK

iteration involved, it is very hard for us to get the closed form of FER and BER with δ . In this paper, we use Monte Carlo Method to search the optimal δ with equation (24), (25) and (27). In each simulation, we assume users always be detected one by one in descending order of $\mathbf{h}_n^H \mathbf{h}_n$ in the iteration, see details in the Algorithm 1, where $\text{OKRate}[m]$ denotes the probability of successful recovery for the m -th user. Note that N' here could be a decimal, and $\wedge_{N'}$ indicates the set of indices of all stuck users.

Algorithm 1 Theoretical Simulation of FER

Input: $M, N, N_a, d, T, K, L, \delta$, random channel vectors, mean transmission power ρ_0 , FER-SNR function $Q_2(\cdot)$;

- 1: Initialization: $\text{FER}[n] = 0, \text{OKRate}[n] = 0, 1 \leq n \leq N_a$;
- 2: calculate transmission power ρ_n based on $\mathbf{h}_n^H \mathbf{h}_n, 1 \leq n \leq N_a$;
- 3: **for** $n \in \{1, 2, \dots, N_a\}$ **do**
- 4: calculate $N_2 \leftarrow \sum_{i=1}^n \text{OKRate}[i]$
- 5: calculate $N' = n - N_2 - 1$;
- 6: **for** $m \in \wedge_{N'} \cup n$ **do**
- 7: calculate SINR_m

$$\text{SINR}_m = \frac{(MT - N'd)\rho_m(\mathbf{h}_m^H \mathbf{h}_m)}{d \sum_{j=n+1}^{N_a} \rho_j(\mathbf{h}_j^H \mathbf{h}_j) + MT}$$

- 8: re-obtain $\text{FER}[m] = Q_2(\text{SINR}_m)$
- 9: update $\text{OKRate}[m]$
- $\leftarrow \text{OKRate}[m] + (1 - \text{OKRate}[m]) \times (1 - \text{FER}[m])$

10: **end for**

11: **end for**

Output: $\text{FER} = \frac{\sum_{n=1}^{N_a} \text{FER}[n]}{N_a}$

Remark 3: In JSPMA, L and δ are parameters depended on the number of total active users in each transmission. As pointed out before, since the change of traffic load is slowly in ms level, which is the duration time of super frame. BS can decide the L and δ based on last transmission and

broadcast these two parameters to all online users at the beginning of each super frame. With these two parameter and estimated amplitude of channel gain, active user can decide its transmission power distributely.

IV. NUMERICAL RESULTS

The simulations study for verifying the proposed scheme are presented in this section. In all simulations, we assume that the BS equipped with $M = 8$ antennas and UEs use QPSK for data modulation, and the (2,1,7) convolutional coding is selected as the channel code. Channel vectors are i.i.d complex Gaussian with 0-mean and unit-variance for each element. The N_a active users are chosen uniformly at random among all N online users. We choose information bits of every packet $d = 200$ and the frame length $T = 5d$ to be a multiple of the maximum length of short messages. Consequently, there are $8 \times 5 = 40$ shared orthogonal resources.

We make comparison between our proposed JSPMA and simple SPMA in two cases where the amount of active users are 80 and 120 out of 1280 online users, respectively. The number of users per group K is 10. Accordingly, we get $L = 8$ for 80 active users and $L = 12$ for 120 active users.

Note, that different N_a usually corresponds to different best δ . In our simulation, we first we find the best δ for $N_a = 80$ is 0.12, while $\delta = 0.14$ suits $N_a = 120$ very well, and to ensure the robust stability, we choose $\delta = 0.14$ for $N_a = 80$ and $\delta = 0.16$ for $N_a = 120$.

To verify our propose algorithm, we choose same \mathbf{P}_n , and the number of iterations in basic ICBOMP process is set equal to the number of active users N_a , i.e., if there are 80 active users out of 1280 online users, the iterations is set to 80. Further, in order to show there is no need to know other users' channel state at UE, the center-controlled scene where the BS sorts all users' channel gain and arranges their power based on their rank is simulated as a reference.

The results show that our proposed algorithm can dramatically enhance our system performance includes BER, FER, UDSR, and overloading factor, especially when N_a get higher.

Test case 1: Fig.3 shows UDSR performances of JSPMA and simple SPMA. The results show that JSPMA improves the performance of UDSR greatly in both $N_a = 80$ and $N_a = 120$ case. For SPMA, UDSR is about 40% and 25% with $N_a = 80$ and $N_a = 120$ respectively in whole region. As a comparison, for JSPMA, when $N_a = 80$, UDSR is about 98% even greater than 98% at $\rho_0 = 0$ dB and then increases to 100% when $\rho_0 \geq 2$ dB. When $N_a = 120$, UDSR is about 70% at $\rho_0 = 0$ dB and then increases to 100% when $\rho_0 \geq 7$ dB.

Test Case 2: Fig.4 shows that there exist BER error floors about 10^{-2} in both cases of $N_a = 80$ and $N_a = 120$ for SPMA, which indicates that when the amount of active users get higher, the throughput of uplink wireless channel is interference limited, due to the interference among users plays as the key performance-limiting factor. While our proposed algorithm can dramatically improve BER performance with reducing from 10^{-2} to 10^{-6} at $\rho_0 = 6$ dB when $N_a = 80$, and reaching 10^{-4} at $\rho_0 = 8$ dB when $N_a = 120$. The results also

demonstrate that JSPMA works very well without knowing others' channel vectors at any UE, the gap between distributed JSPMA and centre controlled JSPMA is as small as 0.5 dB for both cases.

Test Case 3: The FER performances of JSPMA and SPMA are compared in Fig.5. The results show that SPMA can not recover any transmitted packets. The FER performances are always equal to 1 in the whole range $[0, 12]$ dB of ρ_0 for both cases where $N_a = 80$ and $N_a = 120$. By contrast, with the help of power assignment, JSPMA shows much more better performance than SPMA. Frame error rate is less than 10^{-3} when $N_a = 80$ at $\rho_0 = 5$ dB. Even for $N_a = 120$, the FER can drop rapidly when ρ_0 becomes greater, which proves that our algorithm can get better effect with the number of active users increasing.

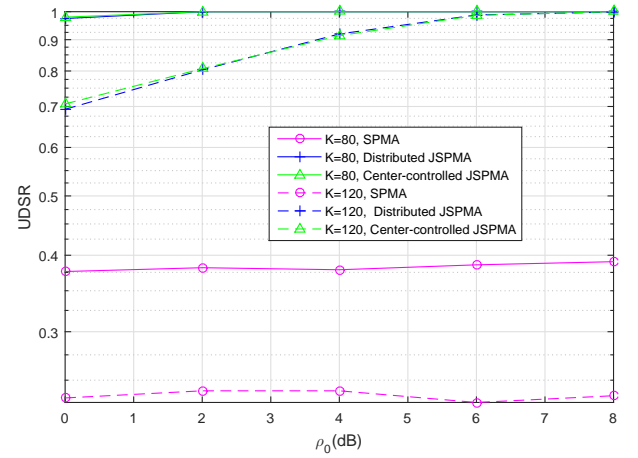


Fig. 3. UDSR of SPMA and JSPMA

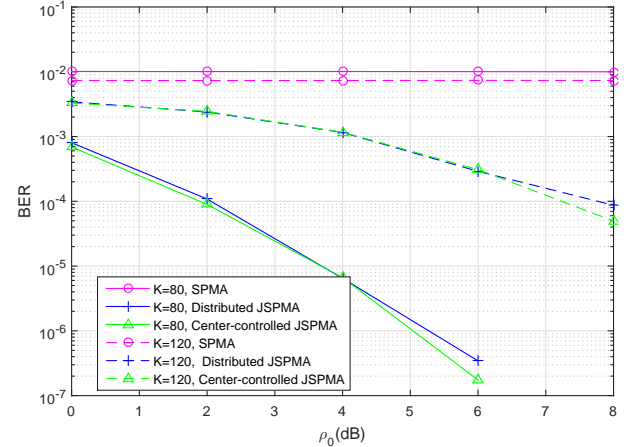


Fig. 4. BER of SPMA and JSPMA

V. CONCLUSION

In this paper, we introduce the power domain technique into existing SPMA and propose a new joint domain based massive access for small packets of uplink wireless channel.

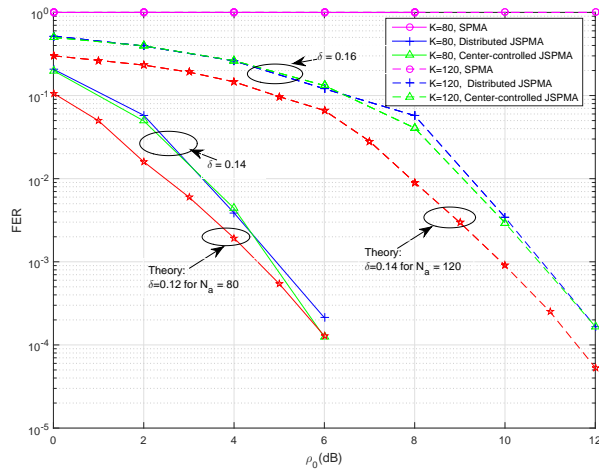


Fig. 5. FER of SPMA and JSPMA

In the proposed algorithm, users gather into several groups based on their own channel state. Users in the same group transmit messages with the same power, while there exists a certain degradation between any two adjacent groups. BS detects and distinguishes users based on ICBOMP algorithm and then carries out SIC for next detection. The results show that, compared with original SPMA, JSPMA can improve system performance including BER, FER and UDSR greatly. what's more, due to it is a distributed method, the signaling overhead and latency are greatly reduced. There are 120 active users simultaneously communicating with BS with 40 shared orthogonal resources in our system, hence the overloading factor is up to 300%. We also compare our distributed method with center-controlled method, the results show that there is only a very narrow gap between two methods. It is worth noting that our current power assignment is not optimal, we aim to make a balance of power allocation between strong users and weak users and continue to investigate the optimal value of N_a and the optimal power ρ_n to guarantee overall system performance.

REFERENCES

- [1] 3GPP TR38.913 V14.2.0, "Study on scenarios and requirements for next generation access technologies," *3rd Generation Partnership Project (3GPP)*, 2017.
- [2] R. E. Grinter and L. Palen, "Instant messaging in teen life," in *Proceedings of the 2002 ACM conference on Computer supported cooperative work*, pp. 21-30, 2002.
- [3] Z. Xiao, L. Guo, and J. Tracey, "Understanding instant messaging traffic characteristics," in *27th IEEE International Conference on Distributed Computing Systems*, pp. 511-521, 2007.
- [4] A. Benjebbour, Y. Saito, Y. Kishiyama, and A. Li, "Concept and practical considerations of non-orthogonal multiple access (noma) for future radio access," in *International Symposium on Intelligent Signal Processing and Communications Systems*, pp. 770-774, 2013.
- [5] Q. Sun, S. Han, I. Chih-Lin, and Z. Pan, "On the ergodic capacity of mimo noma systems," *IEEE Wireless Communication Letters*, vol. 4, no. 4, pp. 1-1, 2015.
- [6] H. Nikopour and H. Baligh, "Sparse code multiple access," in *24th IEEE International Symposium on Personal Indoor and Mobile Radio Communications (PIMRC)*, pp. 332-336, 2013.

- [7] Z. Yuan, G. Yu, W. Li, Y. Yuan, X. Wang, and J. Xu, "Multi-user shared access for internet of things," in *83rd IEEE Vehicular Technology Conference (VTC Spring)*, pp. 1-5, 2016.
- [8] S. R. Islam, N. Avazov, O. A. Dobre, and K.-S. Kwak, "Power-domain non-orthogonal multiple access (noma) in 5g systems: Potentials and challenges," *IEEE Communications Surveys & Tutorials*, 2016.
- [9] L. Dai, B. Wang, Y. Yuan, S. Han, I. Chih-Lin, and Z. Wang, "Non-orthogonal multiple access for 5g: solutions, challenges, opportunities, and future research trends," *IEEE Communications Magazine*, vol. 53, no. 9, pp. 74-81, 2015.
- [10] Y. Saito, Y. Kishiyama, A. Benjebbour, T. Nakamura, A. Li, and K. Higuchi, "Non-orthogonal multiple access (noma) for cellular future radio access," in *77th IEEE Vehicular Technology Conference (VTC Spring)*, pp. 1-5, 2013.
- [11] Z. Ding, Z. Yang, P. Fan, and H. V. Poor, "On the performance of non-orthogonal multiple access in 5g systems with randomly deployed users," *IEEE Signal Processing Letters*, vol. 21, no. 12, pp. 1501-1505, 2014.
- [12] W. Yu, W. Rhee, S. Boyd, and J.M.Cioffi, "Iterative water-filling for gaussian vector multiple-access channels," *IEEE Transactions on Information Theory*, vol. 50, no. 1, pp. 145-152, 2004.
- [13] Z. Ding, R. Schober, and H. V. Poor, "A general mimo framework for noma downlink and uplink transmission based on signal alignment," *IEEE Transactions on Wireless Communications*, vol. 15, no. 6, pp. 4438-4454, 2016.
- [14] N. Zhang, J. Wang, G. Kang, and Y. Liu, "Uplink nonorthogonal multiple access in 5g Systems," *IEEE Communications Letters*, vol. 20, no. 3, pp. 458-461, 2016.
- [15] D. L. Donoho, "Compressed sensing," *IEEE Transactions on information theory*, vol. 52, no. 4, pp. 1289-1306, 2006.
- [16] C. Bockelmann, H. F. Schepker, and A. Dekorsy, "Compressive sensing based multi-user detection for machine-to-machine communication," *Transactions on Emerging Telecommunications Technologies*, vol. 24, no. 4, pp. 389-400, 2013.
- [17] R. Xie, H. Yin, X. Chen, and Z. Wang, "Many access for small packets based on precoding and sparsity-aware recovery," *IEEE Transactions on Communications*, vol. 64, no. 11, pp. 4680-4694, 2016.
- [18] Rusek, Fredrik, Lau, B. Kiong, Marzetta, and Edfors, "Scaling up mimo," *IEEE Signal Processing Magazine*, vol. 30, no. 1, pp. 40-60, 2013.
- [19] A. M. Tulino, Verd, and Sergio, "Random matrix theory and wireless communications," *Communications & Information Theory*, vol.1, no.1, pp. 1-182, 2004.
- [20] Gradshteyn and S. I., *Table of integrals, series, and products*, Academic Press, 1980.