Voronoi diagrams on planar graphs, and computing the diameter in deterministic $\tilde{O}(n^{5/3})$ time*

Paweł Gawrychowski[†] Haim Kaplan[‡] Shay Mozes[§] Micha Sharir[‡] Oren Weimann[¶]

Abstract

We present an explicit and efficient construction of additively weighted Voronoi diagrams on planar graphs. Let G be a planar graph with n vertices and b sites that lie on a constant number of faces. We show how to preprocess G in $\tilde{O}(nb^2)$ time¹ so that one can compute any additively weighted Voronoi diagram for these sites in $\tilde{O}(b)$ time.

We use this construction to compute the diameter of a directed planar graph with real arc lengths in $\tilde{O}(n^{5/3})$ time. This improves the recent breakthrough result of Cabello (SODA'17), both by improving the running time (from $\tilde{O}(n^{11/6})$), and by providing a deterministic algorithm. It is in fact the first truly subquadratic *deterministic* algorithm for this problem. Our use of Voronoi diagrams to compute the diameter follows that of Cabello, but he used abstract Voronoi diagrams, which makes his diameter algorithm more involved, more expensive, and randomized.

As in Cabello's work, our algorithm can compute, for every vertex v, both the farthest vertex from v (i.e., the eccentricity of v), and the sum of distances from v to all other vertices. Hence, our algorithm can also compute the radius, median, and Wiener index (sum of all pairwise distances) of a planar graph within the same time bounds. Our construction of Voronoi diagrams for planar graphs is of independent interest.

1 Introduction

Computing the diameter of a (directed, weighted) graph (the largest distance between a pair of vertices) is a fundamental problem in graph algorithms, with numerous research papers studying its complexity.

For general graphs, the current fastest way to compute the diameter is by computing all pairs of shortest paths (APSP) between its vertices. Computing APSP can be done in cubic $O(n^3)$ time, using the classical Floyd-Warshall algorithm [31,60]. Following a long line of improvements

^{*}A preliminary version of this paper appeared in SODA 2018.

[†]University of Wrocław, Poland, gawry@cs.uni.wroc.pl.

[‡]Tel Aviv University, Israel, {haimk,michas}@tauex.tau.ac.il. Work by Haim Kaplan partially supported by the Israel Science Foundation (grants No. 1841/14 and 1595/19), and by GIF (grants No. 1161 and 1367). Work by Micha Sharir partially supported by the Israel Science Foundation (grants No. 892/13 and 260/18), by GIF (grant No. 1367), by Len Blavatnik and the Blavatnik Research Fund in Computer Science at Tel Aviv University, by the Israeli Centers of Research Excellence (I-CORE) program (center No. 4/11), and by the Hermann Minkowski-MINERVA Center for Geometry at Tel Aviv University.

[§]Interdisciplinary Center Herzliya, Israel, smozes@idc.ac.il. Partially supported by the Israel Science Foundation (grants No. 794/13 and 592/17).

[¶]University of Haifa, Israel, oren@cs.haifa.ac.il. Partially supported by the Israel Science Foundation (grants No. 794/13 and 592/17).

 $^{^1{\}rm The}\ \tilde{O}$ notation hides polylogarithmic factors.

by polylogarithmic factors [17, 18, 26, 33, 35–37, 56, 57, 65], the current fastest APSP algorithm is the $O(n^3/2^{\Omega(\log n)^{1/2}})$ -time algorithm by Williams [61]. However, no truly subcubic, i.e. $O(n^{3-\varepsilon})$ -time algorithm, for any fixed $\varepsilon > 0$, is known for either APSP or the problem of computing the diameter, referred to as DIAMETER. We also do not know if DIAMETER is as hard as APSP (i.e., if a truly subcubic algorithm for DIAMETER implies a truly subcubic algorithm for APSP). This is in contrast to many other related problems that were recently shown to be as hard as APSP [1–4, 6, 9, 10, 13, 53, 58, 59] (including the problem of computing the radius of a graph [2]).

For sparse graphs (with $\tilde{O}(n)$ edges), the problem is better understood. We can solve APSP (and thus DIAMETER) in $\tilde{O}(n^2)$ time by running a single-source shortest path algorithm from every vertex. There is clearly no truly subquadratic $O(n^{2-\varepsilon})$ algorithm for APSP (as the output size is $\Omega(n^2)$). However, Chan [16] showed that, for undirected unweighted sparse graphs, APSP can be represented and computed in $O(n^2/\log n)$ time. Interestingly, assuming the strong exponential time hypothesis (SETH) [43], there is also no truly subquadratic algorithm for DIAMETER. In fact, even distinguishing between diameter 2 and 3 requires quadratic time assuming SETH [52]. This holds even for undirected, unweighted graphs with treewidth $O(\log n)$. For graphs of bounded treewidth, the diameter can be computed in near-linear time [5] (see also [28, 42] for algorithms with time bounds that depend on the value of the diameter itself). Near-linear time algorithms were developed for many other restricted graph families, see e.g. [7, 11, 20–23, 27, 30, 41, 51].

For planar graphs, we know that the diameter can in fact be computed faster than APSP. This was illustrated by Wulff-Nilsen who gave an algorithm for computing the diameter of unweighted, undirected planar graphs in $O(n^2 \log \log n / \log n)$ time [63] and of weighted directed planar graphs in $O(n^2 (\log \log n)^4 / \log n)$ time [64]. The question of whether a truly subquadratic $(O(n^{2-\varepsilon})$ -time) algorithm exists (even for undirected, unweighted planar graphs) was a major open problem in planar graph algorithms. In SODA'17, a breakthrough result of Cabello [14] showed that the diameter of weighted directed planar graphs can be computed in truly subquadratic $\tilde{O}(n^{11/6})$ expected time. Whether the exponent 11/6 could be substantially reduced became a main open problem.

Voronoi diagrams on planar graphs. The breakthrough in Cabello's work is his novel use of Voronoi diagrams in planar graphs.² An r-division [32] of a planar graph G is a decomposition of G into $\Theta(n/r)$ pieces, each of them with O(r) vertices and $O(\sqrt{r})$ boundary vertices (vertices shared with other pieces). A useful property in r-divisions is when the boundary vertices of each piece lie on a constant number of faces of the piece (called holes). An $O(n \log n)$ (deterministic) algorithm for computing an r-division with this property was given in [29] and improved to O(n) in [46]. Unsurprisingly, it turns out that the difficult case for computing the diameter is when the farthest pair of vertices lie in different pieces.

Consider some source vertex v_0 outside of some piece P. For every boundary vertex u of P, let $\omega(u)$ denote the v_0 -to-u distance in G. The additively weighted Voronoi diagram of P with respect to $\omega(\cdot)$ is a partition of the vertices of P into pairwise disjoint sets (Voronoi cells), each associated with a unique boundary vertex (site) u. The vertices in the cell Vor(u) of u are all the vertices v of P such that u minimizes the quantity $\omega(u)$ plus the length of the u-to-v shortest path inside P (i.e., u is the last boundary vertex of P on the v_0 -to-v shortest path in P0. The boundary of a cell Vor(u) consists of all edges of P that have exactly one endpoint in Vor(u). For example, in a Voronoi diagram of just two sites u and v, the boundary of the cell Vor(u) is a uv-cut and is therefore a cycle in the dual graph. We call this cycle the uv-bisector. The complexity of a Voronoi diagram is defined as the number of faces of P that contain vertices belonging to three or more Voronoi cells. The complexity of a Voronoi v0 is the number of faces of v1 that contain

²Using Voronoi diagrams for algorithms in planar graphs was done before (see e.g. [25, 50]), but never for the purpose of obtaining polynomial factor speedups.

vertices of Vor(u) and of at least two more Voronoi cells.

For every v_0 , computing the farthest vertex from v_0 in P thus boils down to computing, for each site u, the farthest vertex from u in Vor(u), and returning the maximum of these quantities. The main challenges with this approach are: (1) to efficiently compute the Voronoi diagram of a piece P (that is, to identify the partition of the vertices of P into Voronoi cells), with respect to site weights equal to the v_0 -to-site distances, and (2) to find the maximum site-to-vertex distance in each cell. To appreciate these issues, note that we need to perform tasks (1) and (2) much faster than O(|P|) = O(r) time! Otherwise, since there are n possible sources v_0 , and $\Theta(n/r)$ pieces, the overall running time would be $\Omega(n^2)$. Thus, even task (2), which is trivial to implement by simply inspecting all vertices of P, requires a much more sophisticated approach to make the overall algorithm subquadratic.

Voronoi diagrams of geometric objects of many kinds, and with respect to different metrics, have been extensively studied (see, e.g., [8]). One of the basic approaches for computing Voronoi diagrams is divide and conquer. Using this approach, we split the objects (sites) into two groups, compute the Voronoi diagram of each group recursively, and then somehow merge the diagrams. Using this approach, Shamos amd Hoey [55] gave the first $O(n \log n)$ deterministic algorithm for computing the Voronoi diagram of n points in the plane with respect to the Euclidean metric. Since then other approaches, such as randomized incremental construction, have also been developed.

Cabello's approach. For every source v_0 and every piece P, Cabello uses the "heavy hammer" of abstract Voronoi diagrams in order to compute the Voronoi diagram of P with respect to the v_0 -to-boundary distances as additive weights. Klein [47] introduced the abstract Voronoi diagram framework, trying to abstract the properties of objects and metric that make the computation of Voronoi diagrams efficient. Cabello uses (as a black box) the randomized construction of abstract Voronoi diagrams by Klein, Mehlhorn and Meiser [49] (see also [48]). This construction, when applied to our special setup, is highly efficient, requiring only $\tilde{O}(\sqrt{r})$ time. However, in order to use it, certain requirements must be met.

First, it requires knowing in advance the Voronoi diagrams induced by every subset of four sites (boundary vertices). Cabello addresses this by first showing that the planar case only requires the Voronoi diagrams for any triple of sites to be known in advance. The Voronoi diagram of each triple is composed of segments of bisectors. The situation is further complicated because each pair of sites can have many bisectors, depending on (the difference between) the weights of the sites. Cabello shows that for each pair of sites, there are only O(r) different bisectors over all possible weight differences for this pair. His algorithm computes each of these bisectors separately in O(r) time, so computing all the bisectors for a single pair of sites takes $O(r^2)$ time. This yields a procedure that precomputes all 3-site weighted Voronoi diagrams from the bisectors of pairs of sites, in $\tilde{O}(r^{7/2})$ time.

The second requirement is that all the sites must lie on the boundary of a single hole. However, from the properties of r-divisions, the boundary vertices of P may lie on several (albeit a constant number of) holes. Overcoming this is a significant technical difficulty in Cabello's paper. He achieves this by allowing the bisectors to venture through the subgraphs enclosed by the holes (i.e., through other pieces). Informally, Cabello's algorithm "fills up" the holes in order to apply the mechanism of abstract Voronoi diagrams.

Our result. We present a deterministic $\tilde{O}(n^{5/3})$ -time algorithm for computing the diameter of a directed planar graph with no negative-length cycles. This improves Cabello's bound by a factor of $\tilde{O}(n^{1/6})$, and is the first deterministic truly subquadratic algorithm for this problem.

Our algorithm follows the general high-level approach of Cabello, but differs in the way it is implemented. Our main technical contribution is an efficient and deterministic construction of additively weighted Voronoi diagrams on planar graphs (under the assumption that the sites lie on the boundaries of a constant number of faces, which holds in the context considered here). In contrast to Cabello, we only need to precompute the bisectors between pairs of sites, and then use a technique, developed in this paper, for intersecting three bisectors in $\tilde{O}(1)$ time. Moreover, we compute the bisectors faster, so that all possible bisectors between a given pair of sites can be computed in $\tilde{O}(r)$ time, compared to $O(r^2)$ time in [14]. Another difference is that we use a deterministic divide-and-conquer approach that exploits the planar structure, rather than the randomized incremental construction of abstract Voronoi diagrams used by Cabello. Formally, we prove the following result.

Theorem 1.1. Let P be a directed planar graph with real arc lengths, r vertices, and no negative-length cycles. Let S be a set of b sites that lie on the boundaries of a constant number of faces (holes) of P. One can preprocess P in $\tilde{O}(rb^2)$ time, so that, given any subset $S' \subseteq S$ of the sites, and a weight $\omega(u)$ for each $u \in S'$, one can construct a representation of the additively weighted Voronoi diagram of S' with respect to the weights $\omega(\cdot)$, in $\tilde{O}(|S'|)$ time. With this representation of the Voronoi diagram we can, for any site $u \in S'$, (i) report the boundary of the Voronoi cell of u in $\tilde{O}(1)$ time per edge, and (ii) query the maximum distance from u to a vertex in the Voronoi cell of u in $\tilde{O}(|\partial Vor(u)|)$ time, where $|\partial Vor(u)|$ denotes the complexity of the Voronoi cell of u.

The above $\tilde{O}(|S'|)$ construction time is significant because $|S'| \leq b = O(\sqrt{r}) \ll |P| = O(r)$. This fast construction comes with the price of the cost of the preprocessing stage. In other words, a one-time construction of the diagram is less efficient than a brute force $\tilde{O}(br)$ algorithm (that simply computes a shortest path tree from each site), because we need to account for the preprocessing cost too. Nevertheless, the preprocessing is *independent* of the weights of the sites. Hence, the overall approach, which consists of a one-time preprocessing stage (per piece), followed by many calls to the diagram construction procedure, makes the overall algorithm efficient. This general approach is borrowed from Cabello, except that our improvements lead to a simpler, more efficient and deterministic algorithm for DIAMETER.

As in Cabello's work, our algorithm can compute, for every vertex v, both the farthest vertex from v (i.e., the eccentricity of v), and the sum of distances from v to all other vertices. Hence, our algorithm can also compute the radius, median (the vertex minimizing the sum of distances to all other vertices), and Wiener index (sum of all pairwise distances) of a planar graph within the same time bounds. To the best of our knowledge, these are currently the fastest algorithms for all of these problems in planar graphs.

Our detailed study of Voronoi diagrams for planar graphs, and the resulting algorithm of Theorem 1.1 are of independent interest, and we believe it will find additional uses. For example, in a recent work, Cohen-Addad, Dahlgaard, and Wulff-Nilsen [24] show that the Voronoi diagram approach can be used to construct exact distance oracles for planar graphs with subquadratic space and polylogarithmic query time. Specifically, they show how to implement the following point location queries in Voronoi diagrams in planar graphs. Given a vertex v, return the site s such that v lies in the Voronoi cell of s. They show how to use such queries to obtain an oracle of size $\tilde{O}(n^{5/3})$, query time $O(\log n)$, and preprocessing time $O(n^2)$. They also improve the state-of-the-art trade-off between space and query time. Using Theorem 1.1 to construct the Voronoi diagrams yields an improved and nearly optimal preprocessing time for the oracles in [24], matching their space requirements up to polylogarithmic factors.³

³ It should be noted that these space-to-query-time tradeoffs have since been significantly improved in [19] (see also [34]). The oracles in [19] have almost linear size, and polylogarithmic (or subpolynomial) query time. Their preprocessing time is roughly $O(n^{3/2})$, using a different method for computing a suitable representation of a single

1.1 The diameter algorithm

Let G be a directed planar graph with non-negative arc lengths.⁴ The algorithm computes an r-division of G with few holes per piece. For a vertex v that is not a boundary vertex, let P_v be the unique piece of the r-division that contains v and let ∂P_v denote the set of boundary vertices of P_v . The diameter of G is the length of a shortest u-to-v path for some pair of vertices u, v. There are three cases: (i) at least one of u, v is a boundary vertex, (ii) none of u, v is a boundary vertex and $P_u = P_v$, and (iii) none of u, v is a boundary vertex and $P_u \neq P_v$.

To take care of case (i), we reverse all arcs in G and compute single-source shortest paths trees rooted at each boundary vertex. This takes $O(n \cdot n/\sqrt{r})$ time using the linear time algorithm of Henzinger et al. [40],⁵ and computes the distance from every vertex in G to every boundary vertex.

To take care of case (ii), the algorithm next computes the distances in G from v to all vertices of P_v . This is done by a single-source shortest-path computation in P_v , with the distance labels of vertices of ∂P_v initialized to their distance from v in the entire graph G (these distances were already computed in case (i)). Note that in doing so we take care of the possibility that the shortest path from u to v traverses other pieces of G, even though u and v lie in the same piece. This takes O(r) time per vertex, for a total of O(nr) time.

It remains to take care of case (iii), that is, to compute the maximum distance between vertices that are not in the same piece. To this end we first invoke Theorem 1.1, on every piece P in the r-division, preprocessing P in $\tilde{O}(r(\sqrt{r})^2) = \tilde{O}(r^2)$ time. Then, for every non-boundary source vertex $v_0 \in G$, and every piece P in the r-division (except for the piece of v_0) we compute, in $\tilde{O}(\sqrt{r})$ time, the additively weighted Voronoi diagram of P, where the weight $\omega(v)$, for each $v \in \partial P$, is the v_0 -to-v distance in G (these distances have been computed in case (i)). We then use the efficient maximum query in item (ii) of Theorem 1.1 to compute the farthest vertex from v_0 in each cell of the Voronoi diagram. Each query takes time proportional to the complexity of the Voronoi cell, which together sums up to the complexity of the Voronoi diagram, which is $\tilde{O}(\sqrt{r})$. Thus, we find the farthest vertex from v_0 in P in $\tilde{O}(\sqrt{r})$ time. The total preprocessing time over all pieces is $\tilde{O}(\frac{n}{r} \cdot r^2) = \tilde{O}(nr)$, and the total query time over all sources v_0 and all pieces P is $\tilde{O}(nr+n^2/\sqrt{r})$. Summing the preprocessing and query bounds, we get an overall cost of $\tilde{O}(nr+n^2/\sqrt{r})$.

Concerning the running time of the entire algorithm, we note that computing the r-division takes O(n) time [46]. The total running time is thus dominated by the $\tilde{O}(nr+n^2/\sqrt{r})$ of case (iii). Setting $r=n^{2/3}$ yields the claimed $\tilde{O}(n^{5/3})$ bound.

1.2 A high-level description of the Voronoi diagram algorithm

We now outline the proof of Theorem 1.1. The description is given in the context of the diameter algorithm, so the input planar graph is called a piece P, and the faces to which the sites are incident are called holes. The set of sites is denoted by S. To avoid clutter, and without loss of generality, we assume that the subset S' of sites of the desired Voronoi diagram is the entire set S. Hence, $|S'| = |S| = b = O(\sqrt{r})$. Given a weight assignment $\omega(\cdot)$ to the sites in S, the algorithm computes (an implicit representation of) the additively weighted Voronoi diagram of S in P, denoted as $VD(S,\omega)$, or just VD(S) for short. Recall that our goal is to construct many instances of VD(S) in $\tilde{O}(b) = \tilde{O}(\sqrt{r})$ time each. What enables us to achieve this is the fact that these instances differ

additively weighted Voronoi diagram rather than the buy-at-bulk approach of Theorem 1.1. Whether any of these construction methods can be improved to obtain faster preprocessing time is an interesting open question.

⁴Negative arc length can be handled so long as there are no negative-length cycles. This is done using the standard technique of feasible price functions, which make all the weights non-negative. See, e.g., [14,29].

⁵In fact, for our purposes it suffices to use Dijkstra's algorithm that takes $O(n \log n)$ time.

only in the weight assignment $\omega(\cdot)$. We exploit this by carrying out a preprocessing stage, which is weight-independent. We use the information collected in the preprocessing stage to make the construction of the weighted diagrams efficient.

The structure of VD(S). Each Voronoi cell Vor(v) is in fact a tree rooted at v, which is a subtree of the shortest-path tree from v (within P). We also consider the dual graph P^* of P, and use the following dual representation of VD(S) within P^* , which we denote as $VD^*(S)$. For each pair of distinct sites u, v, we define the bisector $\beta^*(u, v)$ of u and v to be the collection of all edges $(pq)^*$ of P^* that are dual to edges pq of P for which p is nearer to u than to v and q is nearer to v than to u. Each bisector is a simple cycle in $P^{*,6}$ In general, in the presence of other sites, only part of $\beta^*(u,v)$ appears in VD*(S). The set of maximal connected segments of $\beta^*(u,v)$ that appear in $VD^*(S)$ is a collection of one or several Voronoi edges that separate between the cells Vor(u) and Vor(v). Each Voronoi edge terminates at a pair of *Voronoi vertices*, where such a vertex f^* is dual to a face f of P whose vertices belong to three or more distinct Voronoi cells. To simplify matters, we triangulate each face of P (except for the holes), so all Voronoi vertices (except those dual to the holes, if any) are of degree 3. If we contract the edges of each maximal connected segment comprising a Voronoi edge into a single abstract edge connecting its endpoints, we get a planar map of size O(b) (by Euler's formula). This planar map is the dual Voronoi diagram $VD^*(S)$. A useful property is that, in the presence of just three sites, the diagram VD^* has at most two vertices. In fact, even if there are more than three sites, but assuming that the sites lie on the boundaries of only three holes, the diagram has at most two "trichromatic" vertices, that is, Voronoi vertices whose dual faces have vertices in the Voronoi cells of sites from all three holes. See Sections 2 and 4.

Computing all bisectors. The heart of the preprocessing step is the computation of bisectors of every pair of sites u, v, for every possible pair of weights $\omega(u), \omega(v)$ that can be assigned to them. Note that the bisector $\beta^*(u, v)$ only depends on the difference $\delta = \omega(v) - \omega(u)$ between the weights of these sites, and that, due to the discrete nature of the setup, the bisector changes only at a discrete set of differences, and one can show that there are only O(r) different bisectors for each pair (u, v). Computing a representation of the O(r) possible bisectors for a fixed pair of sites (u, v) is done in $\tilde{O}(r)$ time by varying δ from $+\infty$ to $-\infty$. As we do this, the bisector "sweeps" over the piece, moving farther from u and closer to v. This is reminiscent of the multiple source shortest paths (MSSP) algorithm of [15, 45], except that in our case u and v do not necessarily lie on the same face. We represent all the possible bisectors for (u, v) using a persistent binary search tree [54] that requires $\tilde{O}(r)$ space. Summing over all $O((\sqrt{r})^2) = O(r)$ pairs of sites, the total preprocessing time is $\tilde{O}(r^2)$. See Section 3.

Computing VD(S). We compute the diagram in four steps:

- 1. We first compute the diagram for the sites on the boundary of a single hole (the "monochromatic" case). We do this using a divide-and-conquer technique, whose main ingredient is merging two sub-diagrams into a larger diagram. We compute one diagram for each of the t holes.
- 2. We then compute the diagram of the sites that lie on the boundaries of a fixed pair of holes (the "bichromatic case"), for all $\binom{t}{2} = O(1)$ pairs of holes. Each such diagram is obtained by merging the two corresponding monochromatic diagrams.

⁶In this high level description we treat bisectors as undirected objects. In the precise definition, given in Section 2, they are directed.

⁷Even in the case of standard additively weighted Euclidean Voronoi diagrams, two cells can have a disconnected common boundary.

- 3. We then compute all "trichromatic" diagrams, each of which involves the sites that lie on the boundaries of three specific holes. Here too we merge the three (already computed) corresponding bichromatic diagrams.
- 4. Since each Voronoi edge (resp., vertex) is defined by two (resp., three) sites (even if a Voronoi vertex is defined by more than three sites, it is uniquely determined by any three of them), we now have a superset of the vertices of VD(S). Each Voronoi edge of VD(S), say separating the cells of sites u, v, is contained in the appropriate Voronoi edges of all trichromatic diagrams involving the holes of u and v. A simple merging step along each bisector constructs the true Voronoi edges and vertices. See section 6.

Intersecting bisectors, finding trichromatic vertices, and merging diagrams. The main technical part of the algorithm is an efficient implementation of steps (i)–(iii) above. A crucial procedure that the algorithm repeatedly uses is an efficient construction of the (at most two) Voronoi vertices of three-sites diagrams, where the cost of this step is only $\tilde{O}(1)$. In fact, we generalize this procedure so that it can compute the (at most two) trichromatic Voronoi vertices of a diagram of the form $\mathrm{VD}(r,g,B)$, where r and g are two sites and B is a sequence of sites on a fixed hole. This extended version also takes only $\tilde{O}(1)$ time. See Section 5.

Having such a procedure at hand, each merging of two subdiagrams $VD(S_1)$, $VD(S_2)$, into the joint diagram $VD(S_1 \cup S_2)$, is performed by tracing the S_1S_2 -bisector, which is the collection of all Voronoi edges of the merged diagram that separate between a cell of a site in S_1 and a cell of a site in S_2 . In all the scenarios where such a merge is performed, the S_1S_2 -bisector is also a cycle, which we can trace segment by segment. In each step of the trace, we are on a bisector of the form $\beta^*(u_1, u_2)$, for $u_1 \in S_1$ and $u_2 \in S_2$. We then take the cell of u_1 in $VD(S_1)$, and compute the trichromatic vertices for u_1 , u_2 , and $S_1 \setminus \{u_1\}$. We do the same for the cell of u_2 in $VD(S_2)$, and the two steps together determine the first exit point of $\beta^*(u_1, u_2)$ from one of these two cells, and thereby obtain the terminal vertex of the portion of $\beta^*(u_1, u_2)$ that we trace, in the combined diagram. Assume that we have left the cell of u_1 and have entered the cell of u'_1 in $VD(S_1)$. We then apply the same procedure to this new bisector $\beta^*(u'_1, u_2)$, and keep doing so until all of the S_1S_2 -bisector is traced. See Section 6.

The details concerning the identification of trichromatic vertices are rather involved, and we only give a few hints in this overview. Let r, g, b be our three sites. We keep the bisector $\beta^*(g, b)$ fixed, meaning that we keep the weights $\omega(g)$, $\omega(b)$ fixed, and vary the weight $\omega(r)$ from $+\infty$ to $-\infty$. As already reviewed, this causes the cell Vor(r), which is initially empty, to gradually expand, "sweeping" through P. This expansion occurs at discrete critical values of $\omega(x)$. We show that, as Vor(r) expands, it annexes a contiguous portion of $\beta^*(g,b)$, which keeps growing as $\omega(x)$ decreases. The terminal vertices of the annexed portion of $\beta^*(g,b)$ are the desired trichromatic vertices (for the present value of $\omega(x)$). By a rather involved variant of binary search through $\beta^*(g,b)$ (with the given $\omega(x)$ as a key), we find those endpoints, in $\tilde{O}(1)$ time. See Section 5.

To support this binary search we need to store, at the preprocessing step, for each vertex p of P and for each pair of sites r, g, the "time" (i.e, difference $\omega(r) - \omega(g)$) at which $\beta^*(r, g)$ sweeps through p. Note that this can be done within the $O(r^2)$ time and space that it takes to precompute the bisectors.

Putting all the above ingredients together (where the many details that we skimmed through in this overview are spelled out later on), we get an overall algorithm that constructs the Voronoi diagram, within a single piece and under a given weight assignment, in $\tilde{O}(b) = \tilde{O}(\sqrt{r})$ time.

Finding the farthest vertex in each Voronoi cell. To be useful for the diameter algorithm, our representation of Voronoi diagrams must be augmented to report the farthest vertex in each

Voronoi cell from the site of the cell in nearly linear time in the number of Voronoi vertices of the cell. Such a mechanism has been developed by Cabello [14, Section 3], but only for pieces with a single hole, where a Voronoi cell is bounded by a single cycle. We extend this procedure to pieces with a constant number of holes by exploiting the structure of Voronoi diagrams, and the interaction between a shortest path tree, its cotree, and the Voronoi diagram. See Section 7.

1.3 Discussion of the relation to Cabello's work

We have already mentioned the similarities and differences of our work and Cabello's. To summarize and further clarify the relation of the two papers, we distinguish three aspects in which our construction of Voronoi diagrams differs from his. The first main difference is the faster computation of bisectors, the representation of bisectors, and the new capability to compute trichromatic vertices on the fly, which has no analogue in [14]. One could try to plug in just these components into Cabello's algorithm (i.e., still using the randomized incremental construction of abstact Voronoi diagrams) in order to obtain an $\tilde{O}(n^{5/3})$ -time randomized algorithm for DIAMETER. Doing so, however, is not trivial since there are difficulties in modifying Cabello's technique for "filling-up" the holes to work with our persistent representation of the bisectors. This seems doable, but seems to require quite a bit of technical work.

The second main difference is that we develop a deterministic divide-and-conquer construction of Voronoi diagrams, while Cabello uses the randomized incremental construction for abstract Voronoi diagrams [49]. This makes the algorithm more explicit and deterministic.

The third main difference is that our construction of Voronoi diagrams works when the sites lie on multiple holes, whereas Cabello's use of abstract Voronoi diagrams requires the sites to lie on a single hole. Assuming that the sites lie on a single hole would significantly simplify multiple components of our construction of Voronoi diagrams, but has its drawbacks. Most concretely, it leads to a more complicated and less elegant algorithm for diameter due to the need to "fill-up" holes. More generally, allowing multiple holes in the construction of Voronoi diagrams leads to a stronger interface that can be more suitable, easier to use, and perhaps even crucial for other applications of Voronoi diagrams on planar graphs beyond DIAMETER. As an anonymous reviewer pointed out, computing the diameter of a graph embedded on a surface of genus g seems to reduce to the planar case with O(g) holes.

We next list the parts of our Voronoi construction algorithm that would be simplified by assuming that all sites lie on a single hole. We hope this can assist the reader in navigating through some of the more technically challenging parts of the paper. (i) Parts of the procedure for finding trichromatic vertices in Section 5 can be made simpler when considering just a single hole. See, e.g., Section 5.1. (ii) In the algorithm for merging Voronoi diagrams in Section 6, only the single hole case (Section 6.1) is required. Sections 6.2–6.4 are not required. (iii) In the mechanism for reporting the furthest vertex from a site in Section 7, the extension for dealing with multiple holes (Section 7.1) is not required.

2 Preliminaries

Planar embedded graphs. We assume basic familiarity with planar embedded graphs and planar duality. We treat the graph G = (V, E) as a directed object, where V is the set of vertices, and

⁸We assume throughout the paper that the number of holes is constant but, in fact, the dependency of the construction time in our algorithm on the number of holes is polynomial, so we could tolerate a non-constant number of holes.

E is the set of arcs. We assume that for every arc e = uv there is an antiparallel arc rev(e) = vu that is embedded on the same curve in the plane as e. Each arc uv has a $length \ \ell(uv)$ associated with it. The length of an arc and its reverse need not be equal. We call u the tail of e and v the head of e. We use the term edge when the direction plays no role (i.e., when we wish to refer to the undirected object, not distinguishing between the two antiparallel arcs). The dual of a planar embedded graph G is a planar embedded graph $G^* = (V^*, E^*)$, where the nodes in V^* represent faces in G, and the dual arcs in E^* stand in 1-1 correspondence with the arcs in E, in the sense that the arc e^* dual to an arc e connects the face to the left of e to the face to the right of e. We use some well known properties of planar graphs, see e.g., [44]. If T is a spanning tree of G then the edges not in T form a spanning tree T^* of the dual G^* . The tree T^* is called the cotree of T. If (X, \bar{X}) is a partition of V, and the subgraphs induced by X and by \bar{X} are both connected, then the set of duals of the arcs whose tail is in X and whose head is in \bar{X} forms a simple cycle in G^* .

Assumptions. By a piece P = (V, E) we mean an embedded directed planar graph with t = O(1) distinguished faces h_1, \ldots, h_t , to which we refer as holes. (In our context, the pieces are the subgraphs of the input graph G produced by an r-division.) We assume, for the diameter algorithm, that arc lengths are non-negative. This assumption can be enforced using the standard technique of price functions and reduced lengths (see, e.g., [14,29]). We assume that all faces of G, except possibly for the holes, are triangulated. This assumption can be enforced by triangulating each non-triangular face that is not a hole by infinite length diagonal edges. Except for the dual nodes representing the holes, all other nodes of P^* therefore have degree 3.

We assume that shortest paths are unique. Our assumption is identical to the one made in [15]. More specifically, let P be a piece with a set S of boundary sites and additive weights $\omega(\cdot)$. Consider the process in which we vary the weight $\omega(u)$ of exactly one site $u \in S$. We assume that vertex-to-vertex distances in P are distinct, and that shortest paths are unique, except at a discrete set of critical values of $\omega(u)$ where there is a unique tense arc (see Section 3 for the definition). This assumption can be achieved deterministically with $\tilde{O}(1)$ time overhead using a deterministic lexicographic perturbation [15,38]. See also [62] for a different approach.

Additively weighted Voronoi diagram in a piece. We are given a piece P = (V, E) with |V| = O(r) (and so |E| = O(r)). We are also given a set $S \subseteq V$ of $b = O(\sqrt{r})$ vertices, each of which is a vertex of one of the O(1) holes h_1, \ldots, h_t ; S is a subset of the boundary vertices of the piece P, and its elements are the *sites* of the Voronoi diagram that we are going to define. Each site $v \in S$ has a real weight $\omega(v)$ associated with it. We think of ω as a weight function on S. For every pair of vertices u and v, we denote by $\pi(u, v)$ the shortest path from u to v in P. We denote the length of $\pi(u, v)$ by d(u, v). The (additively weighted) distance between a site $u \in S$ and a vertex $v \in V$, is $\omega(u) + d(u, v)$.

The additively weighted Voronoi diagram of (S, ω) within P, denoted by $VD(S, \omega)$ (we will often drop ω from this notation, although the diagram does depend on ω), is a partition of V into pairwise disjoint sets, one set, denoted by $Vor_{S,\omega}(u)$, for each site $u \in S$. We omit the subscript when it is clear from the context. The set Vor(u) contains all vertices closer (by additively weighted distance) to u than to any other site $u' \neq u \in S$. We call Vor(u) the (primal) Voronoi cell of u. Note that a Voronoi cell might be empty. In what follows, we denote the shortest-path tree rooted at a site $u \in S$ as T_u . See Figure 1 for an illustration of some of the definitions in this section. The Voronoi diagram has the following basic properties.

Lemma 2.1. For each $u \in S$, the vertices in Vor(u) form a connected subtree (rooted at u) of T_u .

Proof. This is an immediate consequence of the property that shortest paths from a single source cannot cross one another (under our non-degeneracy assumption); in fact, they cannot even meet

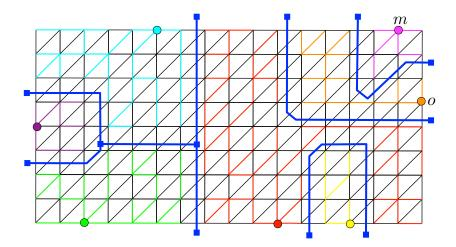


Figure 1: A graph (triangulated grid) with 7 sites on the infinite face (colored circles). Edge lengths and additive weights are not indicated. For each site u, the subtree of T_u spanning Vor(u) is indicated by edges with the same color as u. The dual Voronoi diagram $VD^*(S)$ is shown in blue. To avoid clutter, edges of $VD^*(S)$ incident to the infinite face are not shown to have a common endpoint. In this example $VD^*(S)$ has 3 Voronoi vertices which are indicated by solid blue squares (all the blue squares in the infinite face are in fact the same vertex). In this example, the boundary between the cells of the magenta site m and the orange site o happens to be the entire bisector $\beta^*(m,o)$, which is a simple dual cycle that passes through the infinite face.

one another except at a common prefix.

Let $B \subseteq E$ be the set of edges $vw \in E$ such that the sites u_1, u_2 , for which $v \in \text{Vor}(u_1)$ and $w \in \text{Vor}(u_2)$, are distinct. Let B^* denote the set of the edges that are dual to the edges of B, and let $\text{VD}^*(S,\omega)$ (or $\text{VD}^*(S)$ for short) denote the subgraph of P^* with B^* as a set of edges. The following consequence of Lemma 2.1 gives some structural properties of $\text{VD}^*(S)$.

Lemma 2.2. The graph $VD^*(S)$ consists of at most |S| faces, so that each of its faces corresponds to a site $u \in S$ and is the union of all faces of P^* that are dual to the vertices of Vor(u).

Proof. For each $u \in S$, the union of all faces of P^* that are dual to the vertices of Vor(u) is connected, since Vor(u) is a tree. Moreover, by construction, a dual edge that separates two adjacent such faces is not an edge of $VD^*(S)$. Each face of P^* belongs to exactly one face of $VD^*(S)$, because the trees Vor(u) are pairwise disjoint, and form a partition of V. Hence the faces of $VD^*(S)$ stand in 1-1 correspondence with the trees Vor(u), for $u \in S$, in the sense asserted in the lemma, and the claim follows.

We refer to the face of $VD^*(S)$ corresponding to a site $u \in S$ as the dual Voronoi cell of u, and denote it as $Vor^*(u)$. ($Vor^*(u)$ is empty when Vor(u) is empty.) By Lemma 2.2, $Vor^*(u)$ is the union of the faces dual to the vertices of Vor(u). Once we fix a concrete way in which we draw the dual edges in B^* in the plane, we can regard each $Vor^*(u)$ as a concrete embedded planar region. Since the sets Vor(u) form a partition of V, it follows that the sets $Vor^*(u)$ induce a partition of the sets of dual faces of P^* .

We define a vertex $f^* \in VD^*(S)$ to be a *Voronoi vertex* if its degree in $VD^*(S)$ is at least 3. This means that there exist at least three distinct sites whose primal Voronoi cells contain vertices incident to the primal face f dual to f^* . The next corollary follows directly from Euler's formula for planar graphs.

Corollary 2.3. The graph $VD^*(S)$ consists of O(|S|) vertices of degree ≥ 3 (which are the Voronoi vertices); all other vertices are of degree 2. The only vertices of degree strictly larger than 3 are those corresponding to the non-triangular holes among h_1, \ldots, h_t .

Lemma 2.4. For any three distinct sites u, v, w in S there are at most two faces f of P such that each of the cells Vor(u), Vor(v), Vor(w) contains a vertex of f.

Proof. Assume to the contrary that there are three such faces f_1 , f_2 , f_3 . Let p_i , q_i , r_i , for i = 1, 2, 3, denote the vertices of f_i satisfying $p_i \in \text{Vor}(u)$, $q_i \in \text{Vor}(v)$, and $r_i \in \text{Vor}(w)$. Let f_i^* be an arbitrary point inside f_i , for i = 1, 2, 3. We construct the following embedding of $K_{3,3}$ in the plane. One set of vertices is $\{f_1^*, f_2^*, f_3^*\}$ and the other is $\{u, v, w\}$. To connect f_i^* with u, say, we connect u to p_i via the shortest path $\pi(u, p_i)$, concatenated with the segment $p_i f_i^*$. The connections with v, w are drawn analogously. We calim that the edges in this drawing do not cross one another. To see this note that, under our non-degeneracy assumption, shortest paths from a single site do not cross, and shortest paths within distinct Voronoi cells are vertex disjoint since distinct Voronoi cells are vertex disjoint. We thus get an impossible planar embedding of $K_{3,3}$, a contradiction that implies the claim. See Figure 2.

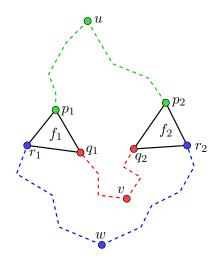


Figure 2: Illustration of the proof of Lemma 2.4.

Let u and v be two distinct sites in S. Let D denote the doubleton $\{u, v\}$. The bisector between u and v (with respect to their assigned weights), denoted as $\beta^*(u, v)$, is defined to be the set of arcs of P^* whose corresponding primal arcs have their tail in $\operatorname{Vor}_{D,\omega}(u)$ and their head in $\operatorname{Vor}_{D,\omega}(v)$. In other words, $\beta^*(u, v)$ is the set of duals of arcs of P whose tail is closer (with respect to w) to w than to w, and whose head is closer to w than to w. Note that, unless we explicitly say otherwise, the bisector $\beta^*(u, v)$ is a directed object, and $\beta^*(v, u)$ consists of the reverses of the arcs of $\beta^*(u, v)$. Bisectors satisfy the following crucial property.

Lemma 2.5. $\beta^*(u,v)$ is a simple cycle of arcs of P^* . If u and v are incident to the same hole h and $\beta^*(u,v)$ is nonempty then $\beta^*(u,v)$ is incident to h^* .

Proof. In the diagram of only the two sites u, v, Vor(u) and Vor(v) form a partition of the vertices of P into two connected sets. Therefore, the set B of arcs with tail in Vor(u) and head in Vor(v) is a simple cut in P. By the duality of simple cuts and simple cycles (cf. [44]), $B^* = \beta^*(u, v)$ is a simple cycle. If u and v are incident to the same hole and $\beta^*(u, v)$ is nonempty, the simple cut defined by the partition (Vor(u), Vor(v)) must contain an arc e on the boundary of h. Therefore, e^* is an arc of $\beta^*(u, v)$ that is incident to h^* .

By our conventions about the relation between primal and dual arcs, the bisector $\beta^*(u, v)$ is a directed clockwise cycle around u, and $\beta^*(v, u)$ is a directed clockwise cycle around v. Viewed as an undirected object, $\beta^*(u, v)$ corresponds to the dual Voronoi diagram $VD^*(\{u, v\}, \omega)$. See Figure 1.

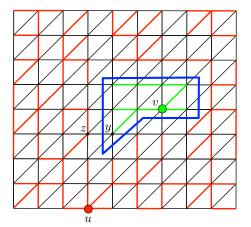
3 Computing bisectors during preprocessing

To facilitate an efficient implementation of the algorithm, we carry out a preprocessing stage, in which we compute the bisectors $\beta^*(u,v)$ for every pair of sites $u,v \in S$ and for every pair of weights that can be assigned to u and v. To clarify this statement, note that $\beta^*(u,v)$ only depends on the difference $\delta = \omega(v) - \omega(u)$ between the weights of u and v, and that, due to the discrete nature of the setup, $\beta^*(u,v)$ changes only at a discrete set of differences. The preprocessing stage computes, for each pair $u,v \in S$, all possible bisectors, by varying δ from $+\infty$ to $-\infty$. As we do this, $\beta^*(u,v)$ "sweeps" over P^* , moving farther from u and closer to v, in a sense that will be made more precise shortly. We find all the critical values of δ at which $\beta^*(u,v)$ changes, and store all versions of $\beta^*(u,v)$ in a (partially) persistent binary search tree [54]. Each version of the bisector is represented as a binary search tree on the (cyclic) list of its dual vertices and edges (which we cut open at some arbitrary point, to make the list linear). Hence, we can find the k-th edge on any bisector $\beta^*(u,v)$ in $O(\log |\beta^*(u,v)|) = O(\log r)$ time, for any $1 \le k \le |\beta^*(u,v)|$ (where $|\beta^*(u,v)|$ denotes the number of edges on the bisector $\beta^*(u,v)$).

Consider a critical value of $\delta = \omega(v) - \omega(u)$ at which $\beta^*(u,v)$ changes. We assume (see Section 2) that there is a unique arc $yz \in T_v$ such that $y \in \text{Vor}(v)$, $z \in \text{Vor}(u)$, and $\delta = d(u,z) - d(v,z)$. We say that yz is tense at δ . For $\delta' > \delta$, z was a node in the shortest-path (sub)tree Vor(u), and for $\delta' < \delta$ it becomes a node of Vor(v), as a child of y. If z was not a leaf of Vor(u) (at the time of the switch), then the entire subtree rooted at z moves with z from Vor(u) to Vor(v) (this is an easy consequence of the property that, under our unique shortest paths assumption, shortest paths from a single source do not meet or cross one another). See Figure 3. These dynamics imply the following crucial property of bisectors (the proof is deferred to Section 4).

Lemma 3.1. Consider some critical value δ of $\omega(v) - \omega(u)$ where $\beta^*(u, v)$ changes. The dual edges that newly join $\beta^*(u, v)$ at δ form a contiguous portion of the new bisector, and the dual edges that leave $\beta^*(u, v)$ at δ form a contiguous portion of the old bisector.

We compute and store, for each vertex p, and for each pair of sites u, v, the unique value of δ at which p moves from Vor(u) to Vor(v). Denote this value as $\delta^{uv}(p)$. Namely, $\delta^{uv}(p) = d(u, p) - d(v, p)$. Thus, for $\delta > \delta^{uv}(p)$, $p \in Vor(u)$, and for $\delta < \delta^{uv}(p)$, $p \in Vor(v)$. Consider an arc pq of p. If $\delta^{uv}(p) = \delta^{uv}(q)$ (i.e. pq is not the tense arc) then both endpoints of the arc move together from Vor(u) to Vor(v), so the dual arc never becomes an arc of $\beta^*(u, v)$. If $\delta^{uv}(p) < \delta^{uv}(q)$ then q moves first (as δ decreases) and right after time $\delta^{uv}(q)$ the arc dual to pq becomes an arc of $\beta^*(u, v)$. It stops being an arc of $\beta^*(u, v)$ at $\delta^{uv}(p)$. Similarly, if $\delta^{uv}(q) < \delta^{uv}(p)$ then p moves first and right after time $\delta^{uv}(p)$ the arc dual to p becomes an arc of p and p arc of p arc dual to p becomes an arc of p and p arc dual to p becomes an arc of p and p arc dual to p becomes an arc of p and p arc dual to p becomes an arc of p and p arc dual to p becomes an arc of p arc dual to p becomes an arc of p and p arc dual to p becomes an arc of p arc dual to p becomes an arc of p arc dual to p becomes an arc of p arc dual to p becomes an arc of p arc dual to p becomes an arc of p arc dual to p becomes an arc of p arc dual to p becomes an arc of p arc dual to p becomes an arc of p arc dual to p becomes an arc of p arc dual to p becomes an arc of p arc dual to p becomes an arc of p arc dual to p becomes an arc of p arc dual to p becomes an arc of p arc dual to p becomes an arc of p arc dual to p becomes an arc of p arc dual to p becomes an arc of p arc dual to p becomes an arc of p arc dual to p becomes an arc of p arc dual to p arc dual to p becomes an arc of p arc dual to p arc dual to p becomes an arc of p arc dual to p



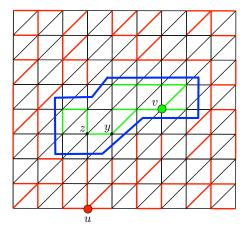


Figure 3: Illustration of the changes in a bisector $\beta^*(u,v)$ at some critical value δ . T_u is red, T_v is green, and $\beta^*(u,v)$ is blue. The tense arc at δ is yz. Left: the situation just above the critical value δ . The vertex z belongs to Vor(u). Right: the situation just below δ . The vertex z and all its descendants in T_u switch into Vor(v). The edges that leave and enter the bisector form a single subpath of the old and new bisector, respectively.

We compute the bisectors $\beta^*(u,v)$ by adding and deleting arcs at the appropriate values of δ . By Lemma 3.1, the arcs that leave and enter $\beta^*(u,v)$ at any particular value of δ form a single subpath of $\beta^*(u,v)$. We can infer the appropriate position of each arc by ensuring that the order of tails of the arcs of $\beta^*(u,v)$ respects the preorder traversal of T_u . Note that there are $O(b^2)$ pairs of sites in S, so for each vertex $p \in V$ we compute and store $O(b^2)$ values of δ , for a total of $O(rb^2)$ storage. To compute the bisectors for each pair of sites, we perform O(r) updates to the corresponding persistent search tree. We have thus established the following towards the preprocessing part of Theorem 1.1.

Theorem 3.2. Consider the settings of Theorem 1.1. One can compute in $\tilde{O}(rb^2)$ time and space the persistent binary search tree representations of all possible bisectors for all pairs of sites in S.

We remark that the process we described in this section is in fact a special case of the algorithm for multiple source shortest paths [15] in the case of just two sources.

4 Additional structure of Voronoi diagrams

In this section we study the structural properties that will be used in the fast construction of a Voronoi diagram from the precomputed bisectors (Section 6).

We first define labels for the arcs of a piece P. This is an extension of preorder traversal labels of a spanning tree of P to labels to all arcs of P. We will use these labels to prove Lemma 3.1, as well as in the weakly bitonic search in Section 5.

Let $c \in S$ be a site, and let T_c be the shortest path tree rooted at c. We define *labels* for the arcs of P with respect to the site c. For the sake of definition only, we modify P as follows. For

⁹By preorder traversal we mean breadth first search where descendants of a node are visited according to their cyclic order in the embedding.

each arc uv of P, we create an artificial vertex x_{uv} , and an artificial arc ux_{uv} . The arc ux_{uv} is embedded so that it immediately precedes uv in the counterclockwise cyclic order of arcs around u. See Figure 4. Let T'_c be the tree obtained by adding to T_c all the artificial arcs. Note that the artificial arcs are leaf arcs in T'_c . For each arc $uv \in P$, define its label $pre_c(uv)$ to be the preorder index of the artificial vertex x_{uv} in T'_c , in a CCW-first search of T'_c . Similarly, define the label $pre_c(vu)$ of the reverse arc vu to be the preorder index of the vertex x_{vu} in T'_c . We define $pre_c(e^*)$ to be $pre_c(e)$. The goal of the artificial arcs and vertices is to enable us to extend the definition of the preorder labels to all arcs of P and their reverses. Note that this order is consistent with the usual preorder on just the arcs of T_c .

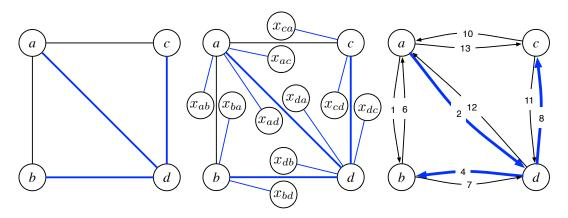


Figure 4: Illustration of the definition of labels $\operatorname{pre}_c(\cdot)$ for all arcs. Left: A graph with a spanning tree T_a (in blue), rooted at vertex a. Middle: The same graph with artificial arcs and vertices. The tree T_a' is shown in blue. Right: The labels $\operatorname{pre}_a(\cdot)$ for all arcs of the original graph.

Lemma 4.1. Consider $VD(\{g,b\}, \{\omega(g), \omega(b)\})$ for two sites g, b and additive weights $wt(g), \omega(b)$. Let $c \in \{g,b\}$. Let $u \neq c$ be a node in the cell Vor(c) in $VD(\{g,b\}, \{\omega(g), \omega(b)\})$. Let p be the parent of u in T_c . Then the following hold:

- 1. The arcs in $R_u^* := \{e^* \in \beta^*(g,b) \mid \operatorname{pre}_c(pu) < \operatorname{pre}_c(e^*) < \operatorname{pre}_c(up)\}$ form a subpath of $\beta^*(g,b)$.
- 2. The labels $\operatorname{pre}_c(e^*)$ are strictly monotone along R_u^* .

Proof. Consider the cells $\operatorname{Vor}(g)$ and $\operatorname{Vor}(b)$ of g and b in $\operatorname{VD}(\{g,b\},\{\omega(g),\omega(b)\})$. They classify the faces of P into three types: (i) those that are not incident to any vertex of $\operatorname{Vor}(g)$, (ii) those that are not incident to any vertex of $\operatorname{Vor}(g)$, and (iii) those that are incident to a vertex of each set. Faces of type (iii) are the faces dual to the vertices of $\beta^*(g,b)$. We denote by f_g the union of the faces of type (i) and (iii), and by f_b the union of the faces of type (ii) and (iii). It follows that for every arc $e^* \in \beta^*(g,b)$, such that e = vw (so v belongs to $\operatorname{Vor}(g)$), both v and w lie in the face f_g , where v lies on its boundary and w in its interior. See Figure 5 for an illustration. Viewed as sets of edges in P, ∂f_g and ∂f_b are cycles, which we denote by β_g and β_b , respectively. Note that the arcs with tail on β_g and head on β_b are exactly the dual arcs of $\beta^*(g,b)$. Note also that, since the restriction of T_g to $\operatorname{Vor}(g)$ is a connected subtree of T_g (Lemma 2.1), a branch of T_g that enters f_g (through g_g) does not leave it.

 $^{^{10}}$ A CCW-first search is a DFS that visits the next unvisited child of a node u in counter-clockwise order. The counter-clockwise order starts and ends at the incoming arc of u. For the root vertex c, which has no incoming arc, the traversal starts from an imaginary artificial incoming arc embedded in the hole on which c lies.

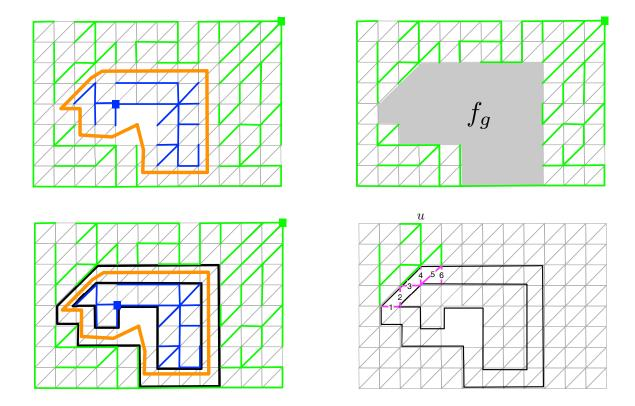


Figure 5: Illustration of the proof of Lemma 4.1. Top left: A graph P with two sites g (green square) and b (blue square) lying on two holes. The bisector $\beta^*(g,b)$ is shown in orange. The subtrees of T_g and T_b spanning the nodes of Vor(g) and Vor(b) are shown in green and blue, respectively. Top right: The Voronoi region Vor(g) is shown in green. The face f_g is grey. Bottom left: The cycles β_g and β_b corresponding to the boundaries of f_g in Vor(g) and of f_b in Vor(b), respectively, are indicated in black. Bottom right: A node $u \in Vor(g)$ is indicated along with the subtree of T_g rooted at u. The primal edges of R_u^* are shown in magenta. Their relative order with respect to the labels $pre_g(\cdot)$ is indicated.

Assume, without loss of generality, that c=g. Consider the pair of arcs $e_1^*, e_3^* \in \beta^*(g, b)$ such that $\operatorname{pre}_g(pu) < \operatorname{pre}_g(e_1) < \operatorname{pre}_g(e_3) < \operatorname{pre}_g(up)$ (that is, $e_1^*, e_3^* \in R_u^*$), so that $\operatorname{pre}_g(e_1)$ is smallest and $\operatorname{pre}_g(e_3)$ is largest under the above constraints. Denote $e_i = v_i w_i$, for i=1,3 (so v_i is the endpoint in $\operatorname{Vor}(g)$). By definition of preorder, both v_1 and v_3 are descendants of u in T_g . Consider the (undirected) cycle γ formed by the u-to- v_1 path in T_g , the u-to- v_3 path in T_g , and one of the two v_1 -to- v_3 subpaths of β_g , chosen so that γ does not enclose the blue site b. Denote this subpath of β_g by β_g^u . Since no branch of T_g exits f_g , and no pair of paths in T_g cross each other, it follows that the vertices of β_g^u are precisely the descendants of u in T_g that belong to β_g . Hence, by definition of the preorder labels, R_u^* is exactly the set of arcs of $\beta^*(g,b)$ whose corresponding primal edges have their tail in β_g^u . I.e., a subpath of $\beta^*(g,b)$, showing (1).

Let e, e' be two arcs of R_u^* such that e appears before e' on $\beta^*(g, b)$. Let vw, v'w' be the corresponding primal arcs, respectively. Suppose w.l.o.g. that $\beta^*(g, b)$ is a CCW cycle. Since no branch of T_g exits f_g , and no pair of paths in T_g cross each other, the fact that e precedes e' in $\beta^*(g, b)$ implies that the g-to- x_{vw} path in T'_g is CCW to the g-to- $x_{v'w'}$ path in T'_g , so $\operatorname{pre}_g(e') < \operatorname{pre}_g(e)$, which proves (2).

We first provide the deferred proof of Lemma 3.1, repeated here for convenience, and then

continue with additional properties and terminology.

Lemma 3.1. Consider some critical value δ of $\omega(v) - \omega(u)$ where $\beta^*(u, v)$ changes. The dual edges that newly join $\beta^*(u, v)$ at δ form a contiguous portion of the new bisector, and the dual edges that leave $\beta^*(u, v)$ at δ form a contiguous portion of the old bisector.

Proof. Let $\operatorname{Vor}^-(u)$ (resp., $\operatorname{Vor}^+(v)$) be the primal Voronoi cell of u (resp., v) right before (resp., after) δ . Let yz be the tense edge that triggers the switch, so z is the root of the subtree that moves from $\operatorname{Vor}^-(u)$ to $\operatorname{Vor}^+(v)$ at δ . Let $\beta^{*-}(u,v)$ and $\beta^{*+}(u,v)$ denote, respectively, the uv-bisector immediately before and after δ . By Lemma 4.1 the preorder numbers (in T_u , say) of the edges along $\beta^{*-}(u,v)$ are monotonically increasing and therefore the arcs of $\beta^{*-}(u,v)$ whose tails are in the subtree of z must form a continuous portion of $\beta^{*-}(u,v)$. An analogous argument applies to the arcs of $\beta^{*+}(u,v)$ whose heads are in the subtree of z.

Lemma 4.2. Let f^* and g^* be two Voronoi vertices of $VD^*(S)$, which are consecutive on the common boundary between the cells $Vor^*(u)$ and $Vor^*(v)$. Then the path between f^* and g^* along this boundary in $VD^*(S)$ is a subpath of $\beta^*(u,v)$.

Proof. Let xy be any edge whose dual is in on the path of $VD^*(S)$ between f^* and g^* , such that $x \in Vor(u)$ and $y \in Vor(v)$. Then x is closer to u than to v and y is closer to v than to u. It follows that $x \in Vor(u)$ and $y \in Vor(v)$ also when S contains only the two sites u and v. It follows that the path between f^* and g^* in $VD^*(S)$ is also a subpath of $\beta^*(u, v)$.

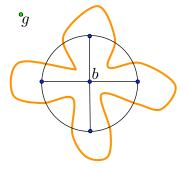
We next generalize the notion of bisectors to sets of sites. Let h_g , h_b be (not necessarily distinct) holes of P. Let $G \subset S$ be a set of "green" sites incident to h_g and let $B \subset S$ be a set of "blue" sites incident to h_b ; when $h_g = h_b$ we require that G and B be separated along ∂h_g . Define $\beta^*(G, B)$ to be the set of edges of P^* whose corresponding primal arcs have their tail in $Vor(g_i)$ and head in $Vor(b_j)$, for some $g_i \in G$, and $b_j \in B$.

Lemma 4.3. If $h_g \neq h_b$, or if $h_g = h_b$ and the sets G, B are separated along the boundary of h_g , then $\beta^*(G, B)$ is a non-self-crossing cycle of arcs of P^* . If |G| > 1 (resp., |B| > 1) then h_g^* (resp., h_b^*) may have degree greater than 2 in $\beta^*(G, B)$. All other dual vertices have degree 0 or 2 in $\beta^*(G, B)$. Furthermore, if $h_g = h_b$ and if $\beta^*(G, B)$ is nonempty, then $\beta^*(G, B)$ contains h_g^* (possibly multiple times).

Proof. Embed a "super-green" vertex g inside h_g , and a "super-blue" vertex b inside h_b , and assign weight 0 to both g and b. This can be done without violating planarity also when $h_g = h_b$, since in this case G, B are separated along ∂h_g . Connect g (resp., b) to the green (resp., blue) sites with arcs gg_i (resp., bb_i) of weight $\omega(g_i)$ (resp., $\omega(b_i)$). By Lemma 2.5, the bisector $\beta^*(g,b)$ is a simple cycle in this auxiliary graph. However, this cycle can go through the artificial faces created inside the holes h_g, h_b . Deleting the artificial arcs in the primal is equivalent to contracting them in the dual, which contracts all the artificial faces into the dual faces h_g^* and h_b^* . This contraction turns $\beta^*(g,b)$ into $\beta^*(G,B)$, as is easily checked, and might give rise to non-simplicities of $\beta^*(G,B)$ at h_g^* and h_b^* . See Figure 6.

The proof of the final property is identical to the one in Lemma 2.5. Namely, If $h_g = h_b$ and $\beta^*(G, B)$ is nonempty, then the simple cut defined by the partition (Vor(g), Vor(b)) must contain at least one arc e on the boundary of h_g . Therefore, e^* is an arc of $\beta^*(u, v)$ that is incident to h_g^* , and multiplicities can arise when there are several such arcs e.

Let h_g, h_b be (not necessarily) distinct holes. Let $g \in S$ be a site on h_g , and let $B \subset S$ be a set of sites on h_b . Consider $VD(\{g\} \cup B)$. Let $\beta^*(g, B)$ be the set of edges of P^* whose corresponding primal arcs have their tail in Vor(g) and their head in $Vor(b_i)$ for some $b_i \in B$.



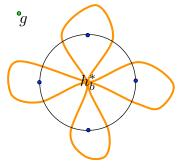


Figure 6: The structure of the bisector $\beta^*(G, B)$ when |G| = 1. Left: a set B of four blue sites on the hole h_b (black cycle). An artificial blue site b is embedded in h_b and connected to all blue sites. The bisector $\beta^*(g, b)$ is a simple cycle. Right: When removing the artificial arcs the bisector $\beta^*(G, B)$ visits h_b^* multiple times.

Lemma 4.4. For any $b \in B$, $\beta^*(g, B)$ contains at most a single segment (contiguous subpath) of $\beta^*(b, B)$.

Proof. By Lemma 4.3, $\beta^*(g, B)$ is a non-self-crossing cycle. Designate an arbitrary arc of $\beta^*(g, B)$ as its beginning (just to define a linear order on the arcs of $\beta^*(g, B)$). Let e_1^* (resp., e_2^*) be the first (resp., last) arc of $\beta^*(g, B)$ such that the primal arc e_1 (resp., e_2) has an endpoint x_1 (resp., x_2) in Vor(b). Let y_1 (resp., y_2) be the other endpoint e_1 (resp., e_2), namely, the one belonging to Vor(g) in VD($\{g\} \cup B$). Consider the cycle C formed by the b-to- x_1 path of T_b , e_1 , the y_1 -to- y_1 path in y_2 , the y_1 -to- y_2 path in y_2 , y_3 , and the y_4 -to- y_4 path in y_5 , the y_5 -to- y_5 path in y_5 , y_5 , but since the only sites in y_5 are y_5 enclosed by y_5 are y_5 and y_5 , and since every Voronoi cell is connected, all vertices enclosed by y_5 belong to either Vor(y_5) or to Vor(y_5) in VD(y_5). Therefore, all edges of y_5 , between y_5 belong to y_5 belong to y_5 , proving the claim. See Figure 7.

5 Computing Voronoi vertices

Consider the settings of Theorem 1.1. We will henceforth only deal with a single subgraph P, so to simplify notation we denote the size of P by n (rather than r). Recall that, by Lemma 2.4, a Voronoi diagram with three sites has at most two Voronoi vertices. In this section we prove the following theorem.

Theorem 5.1. Let P be a directed planar graph with real arc lengths, n vertices, and no negative length cycles. Let S be a set of sites that lie on the boundaries of a constant number of faces (holes) of P. One can preprocess P in $\tilde{O}(n|S|^2)$ time so that, given any three sites $r, g, b \in S$ with additive weights $\omega(\cdot)$, one can find the (at most two) Voronoi vertices of $\mathrm{VD}^*(\{r,g,b\})$ in $\tilde{O}(1)$ time.

We will actually prove a more general theorem that extends the single site b to a subset of sites B on the same hole. Let r, g be two sites, and let $B \subseteq S \setminus \{r, g\}$ be a set of sites on some hole h. Consider adding an artificial site v_B embedded inside h and connected to all sites in B with artificial arcs whose lengths are the corresponding additive weights of the sites in B. Denote by

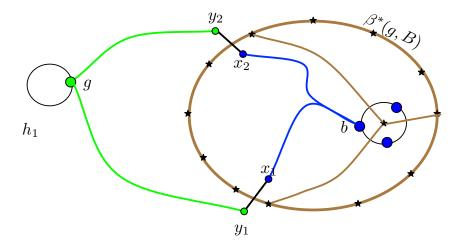


Figure 7: Illustration of the proof of Lemma 4.4. $VD^*(g, B)$ is shown in brown. The paths of T_g and T_b comprising the cycle C are shown in green and blue, respectively.

P' be the resulting graph. We define the bisector $\beta^*(g, B)$ in P to be the bisector $\beta^*(g, v_B)$ in P' (ignoring the artificial arcs). Similarly, we define the diagram VD(r, g, B) in P to be the diagram $VD(r, g, v_B)$ in P'. The cell Vor(B) contains all vertices closer (by additively weighted distance) to some $b_i \in B$ than to any other site $u' \in \{r, g\}$. By Lemma 2.4, the dual diagram $VD^*(r, g, B)$ consists of at most two vertices, each corresponding to a face in P that contains a vertex in Vor(r), a vertex in Vor(g), and a vertex in $Vor(v_B)$.

Theorem 5.2. Consider the settings of Theorem 5.1. One can preprocess P in $\tilde{O}(n|S|^2)$ time so that the following procedure takes $\tilde{O}(1)$ time. The inputs to the procedure are: (i) two sites $r, g \in S$, and a set $B \subset S \setminus \{r, g\}$ of sites on a single hole h, with respective additive weights $\omega(\cdot)$, (ii) the site $x \in \{g\} \cup B$ minimizing the (additive) distance from x to r, and (iii) a representation of the bisector $\beta^*(g, B)$ that allows one to retrieve the k-th vertex of $\beta^*(g, B)$ in $\tilde{O}(1)$ time. The output of the procedure are the (at most two) vertices of $VD^*(r, g, B)$.

5.1 Overview

We begin with the case of Theorem 5.1, when B consists of a single site b. In this case, the Voronoi diagram has at most three cells. We call a face f of P trichromatic if it has an incident vertex in each of the three cells of the diagram. Monochromatic and bichromatic faces are defined similarly. (This definition also includes faces that are holes.) We say that a vertex v of P is red, green, or blue if v is in the Voronoi cell of r, g, or b, respectively. By definition, the Voronoi vertices that we seek are precisely those dual to the trichromatic faces of P. Let $\beta^*(g,b)$ denote the bisector of g and b (with respect to the additive weights $\omega(g), \omega(b)$). By Lemma 2.5, $\beta^*(g,b)$ is a simple cycle in P^* . For $c \in \{g,b\}$, and for each vertex $v \in V(P)$, define $\tilde{\delta}^{rc}(v) := \omega(c) + d(c,v) - d(r,v)$. Equivalently, $\tilde{\delta}^{rc} = \omega(c) - \delta^{rc}$. Define $\Delta^r(v) := \min\{\tilde{\delta}^{rg}(v), \tilde{\delta}^{rb}(v)\}$. That is, $\Delta^r(v)$ is the maximum weight

that can be assigned to r so that v is red (and v will be red also for any smaller assigned weight). Indeed, if $\omega(r) > \tilde{\delta}^{rg}(v)$, say, then $\omega(r) + d(r,v) > \omega(g) + d(g,v)$, then v is not red. For each edge uv of P, define $\Delta^r(uv) := \max\{\Delta^r(u), \Delta^r(v)\}$. That is, $\Delta^r(uv)$ is the maximum weight that can be assigned to r so that at least one endpoint of uv is red. For an edge e^* , dual to a primal edge e, we put $\Delta^r(e^*) = \Delta^r(e)$.

For any real x, we denote by VD_x the Voronoi diagram of r, g, b, with respective additive weights $x, \omega(g), \omega(b)$. We define

$$Q_{\geq x}^* := \{ e^* \in \beta^*(g, b) \mid \Delta^r(e^*) \geq x \} ,$$

$$Q_{=r}^* := \{ e^* \in \beta^*(g, b) \mid \Delta^r(e^*) = x \} .$$

The following lemma proves that $Q_{>x}^*$ is a subpath of $\beta^*(g,b)$.

Lemma 5.3. For any $\infty > x > -\infty$, the edges of $Q_{\geq x}^*$ form a subpath of $\beta^*(g,b)$. Furthermore, if $Q_{\geq x}^*$ is non-empty and does not contain all the edges of $\beta^*(g,b)$, then the trichromatic faces in VD_x are the duals of the endpoints of $Q_{\geq x}^*$; that is, these are the faces whose duals have exactly one incident edge in $Q_{>x}^*$.

Proof. Let Q^* be a maximal subset of edges in $Q_{\geq x}^*$ that form a (contiguous) subpath of $\beta^*(g, b)$. Assume that there exists at least one edge of $\beta^*(g, b)$ that is not in Q^* ; otherwise $Q^* = \beta^*(g, b)$, which we assume not to be the case.

Enumerate the dual vertices incident to the edges of Q^* as $f_1^*, f_2^*, \ldots, f_j^*$ in their (cyclic) order along $\beta^*(g,b)$. The vertex f_1^* has an incident edge $f_1^*f_2^*$ in $Q_{\geq x}^*$, and another incident edge, call it $f_0^*f_1^*$, that is in $\beta^*(g,b)$ but not in $Q_{\geq x}^*$. In the primal, the face f_1 , dual to f_1^* , has an incident edge uv that is dual to $f_1^*f_2^*$, such that, by construction, at least one of u,v is red, and another incident edge u'v', dual to $f_0^*f_1^*$, such that none of u', v' is red (note that when f_1 is a triangle, one of u',v' coincides with one of u,v). Moreover, since $f_0^*f_1^*$ is an edge of the bisector $\beta^*(g,b)$, exactly one of u',v' is blue and the other one is green. Therefore, the face f_1 is trichromatic. A similar argument shows that f_j is also trichromatic. Note that the argument does not rely on the faces being triangles, so it also applies in the presence of holes. See Figure 8.

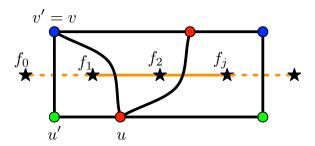


Figure 8: Illustration of the proof of Lemma 5.3. A set of consecutive edges in $\beta^*(g, b)$ is shown in orange. Edges of Q^* are solid, and edges not in Q^* are dashed. Dual vertices are indicated by stars. Primal vertices (circles) are colored according to the Voronoi region they belong to. Primal edges are shown in black. In this example u, u' are distinct vertices, but v' = v.

This shows that every maximal subset of edges in $Q_{\geq x}^*$ that forms a subpath of $\beta^*(g, b)$ gives rise to two distinct trichromatic faces. Since, by Lemma 2.4, there are at most two trichromatic faces we must have that $Q^* = Q_{>x}^*$ and the lemma follows.

By Lemma 5.3, to find the trichromatic faces of VD_x it suffices to find the endpoints of $Q_{\geq x}^*$. We begin with describing the case in which r, g and b are all incident to the same hole h. The multiple hole case follows the same principles, but is much more complicated.

In the single hole case, if there exists a trichromatic face in VD_x , then h^* is trichromatic (because all three sites are incident to h^* . We therefore treat the cycle $\beta^*(g,b)$ as a path starting and ending at h^* . This defines a natural order on the arcs and vertices of $\beta^*(g,b)$. Lemma 5.3 implies, in the single hole case, that the edges of $Q^*_{>x}$ form a prefix or a suffix of $\beta^*(g,b)$.

We define Δ_{β}^r to be the cyclic sequence $(\Delta^r(e^*) \mid e^* \in \beta^*(g,b))$. Note that $\Delta^r(e^*)$ is not known at preprocessing time since it depends on three sites and on their relative weights.

Corollary 5.4. When r, g, b all lie on a single hole, the sequence Δ^r_{β} is weakly monotone.

Proof. In the single hole case $Q_{\geq x}^*$ is a prefix or a suffix of $\beta^*(g,b)$, for each $\infty > x > -\infty$. The lemma follows because, by definition, we have $Q_{\geq x'}^* \subseteq Q_{\geq x}^*$ for every pair $x' \geq x$.

To find the trichromatic vertices of VD_x one needs to find the endpoints of $Q_{\geq x}^*$. One of the endpoints is h^* . By Corollary 5.4, one can find the other endpoint by binary searching for x in Δ_{β}^r . Note that a single element of Δ_{β}^r can be computed on the fly in constant time given the shortest path trees rooted at r, g and b. Also note that our representation of bisectors supports retrieving the k-th arc of the bisector in $\tilde{O}(1)$ time. Therefore, the binary search can be implemented in $\tilde{O}(1)$ time as well. This proves Theorem 5.1 for the case of a single hole.

In the remainder of this section we treat the general case where sites are not necessarily on the same hole. In this case $Q_{\geq x}^*$ is a subpath of $\beta^*(g,b)$, but not necessarily a prefix or a suffix. As a consequence, Δ_{β}^r is no longer weakly monotone, but weakly bitonic. This makes the binary search procedure much more involved. We first establish the bitonicity of Δ_{β}^r and describe the bitonic search. We then elaborate on the various steps of the search.

Using standard notation, we say that a linear sequence is strictly (weakly) bitonic if it consists of a strictly (weakly) decreasing sequence followed by a strictly (weakly) increasing sequence. A cyclic sequence is strictly (weakly) bitonic if there exists a cyclic shift that makes it strictly (weakly) bitonic; this shift starts and ends at the maximum (a maximum) element of the sequence. Recall that we defined Δ_{β}^{r} to be the cyclic sequence $\left(\Delta^{r}(e^{*}) \mid e^{*} \in \beta^{*}(g,b)\right)$. Note that $\Delta^{r}(e^{*})$ is not known at preprocessing time since it depends on three sites and on their relative weights. The generalization of Corollary 5.4 to the case of sites on multiple holes is:

Corollary 5.5. The cyclic sequence Δ^r_{β} is weakly bitonic.

Proof. By Lemma 5.3, $Q_{\geq x}^*$ is a subpath of $\beta^*(g,b)$, for each $\infty > x > -\infty$, and by definition we have $Q_{\geq x'}^* \subseteq Q_{\geq x}^*$ for every pair $x' \geq x$. This clearly implies the corollary.

We will show (Lemma 5.8) that we can find the maximum of Δ_{β}^{r} in $\tilde{O}(1)$ time. This will allow us to turn the weakly bitonic cyclic sequence Δ_{β}^{r} into a weakly bitonic linear sequence. We will then use binary search on Δ_{β}^{r} to find the endpoints of $Q_{\geq \omega(r)}^{*}$, which, by the second part of Lemma 5.3, are the trichromatic faces of the Voronoi diagram of r, g, b with respective additive weights $\omega(r), \omega(g), \omega(b)$. The search might of course fail to find these vertices when they do not exist, either because $\omega(r)$ is too small, in which case $\mathrm{Vor}^{*}(r)$ completely "swallows" $\beta^{*}(g,b)$, or because $\omega(r)$ is too large, in which case $\beta^{*}(g,b)$ appears in full in $\mathrm{VD}^{*}(\{r,g,b\},\omega)$. In both these cases, there are either no Voronoi vertices, or there is a single Voronoi vertex which is dual to a hole.

Before we show how to find the maximum of Δ_{β}^r , we briefly discuss a general strategy for conducting binary search on linear bitonic sequences. This search is not trivial, especially when the sequence is only weakly bitonic. We first consider the case of strict bitonicity, and then show how to extend it to the weakly bitonic case.

5.1.1 Searching in a strictly bitonic linear sequence

Given a strictly bitonic linear sequence σ and a value y, one can find the two "gaps" in σ that contain y, where each such gap is a pair of consecutive elements of σ such that y lies between their values. (For simplicity of presentation, and with no real loss of generality, we only consider the case where y is not equal to any element of the sequence.) This is done by the following variant of binary search.

The search consists of two phases. In the first phase the interval that the binary search maintains still contains both gaps (if they exist), and in the second phase we have already managed to separate between them, and we conduct two separate standard binary searches to identify each of them.

Consider a step where the search examines a specific entry $x = \sigma(i)$ of σ .

- (i) If x > y, we compute the discrete derivative of σ at i. If the derivative is positive (resp., negative), we update the upper (resp., lower) bound of the search to i. (This rule holds for both phases.)
- (ii) If x < y and we are in the first phase, we have managed to separate the two gaps, and we move on to the second phase with two searches, one with upper bound i and one with lower bound i. If we are already in the second phase, we set the upper (resp., lower) bound to i if we are in the lower (resp., higher) binary search.

5.1.2 Searching in a weakly bitonic linear sequence

This procedure does not work for a weakly bitonic sequence (consider, e.g., a sequence all of whose elements, except for one, are equal). This is because the discrete derivative in (i) might be locally 0 in the weakly bitonic case. This difficulty can be overcome if, given an element i in σ such that $\sigma(i) = x$, we can efficiently find the endpoints of the maximal interval I of σ that contains i and all its elements are of value equal to x (note that in general σ might contain up to two intervals of elements of value equal to x, only one of which contains i). We can then compute the discrete derivatives at the endpoints of I, and use them to guide the search, similar to the manner described for the strict case.

Unfortunately, now focusing on the specific context under consideration, given an edge $\hat{e}^* \in \beta^*(g,b)$ such that $\Delta^r(\hat{e}^*) = x$, we do not know how to find the maximal interval I of $\beta^*(g,b)$ such $\hat{e}^* \in I$ and for every edge $e^* \in I$, $\Delta^r(e^*) = x$. Instead, we provide a procedure that returns an interval I^+ of (the cyclic) $\beta^*(g,b)$ that contains all edges $e^* \in \beta^*(g,b)$ for which $\Delta^r(e^*) = x$, and no edge e^* for which $\Delta^r(e^*) < x$. Note that I^+ might contain edges $e^* \in \beta^*(g,b)$ for which $\Delta^r(e^*) > x$. When there is just one interval of elements of value equal to x then I^+ starts or ends with an edge e^* for which $\Delta^r(e^*) = x$. In this case, $I^+ = I$, or \hat{e}^* is in the increasing part of Δ^r_{β} , depending on whether the values of $\Delta^r(\cdot)$ at the two endpoints of I^+ are equal, the first is smaller than the last, or the last is smaller than the first, respectively. When there are two intervals of elements of value equal to x, then I^+ also contains all edges $e^* \in \beta^*(g,b)$ for which $\Delta^r(e^*) > x$, and, in particular, an edge $e^*_{max} \in \beta^*(g,b)$ maximizing $\Delta^r(\cdot)$. In this case if \hat{e}^* appears before (resp., after) e^*_{max} in I^+ then \hat{e}^* is in the increasing (resp., decreasing) part of

 Δ_{β}^{r} , and we should set the upper (resp., lower) bound of the search in (i) to the beginning (resp., end) of the interval I^{+} .

In Section 5.2 we describe the procedure that finds an edge $e_{\text{max}}^* \in \beta^*(g, b)$ with a largest value of Δ^r . The mechanism for finding I^+ with the properties described above is described in Section 5.3.

5.2 Finding the maximum in Δ_{β}^{r}

We now describe a procedure for finding $x_{max} := \max(\Delta_{\beta}^r)$, or more precisely, finding some edge $e_{\max}^* \in \beta^*(g,b)$ such that $\Delta^r(e_{\max}^*) = x_{max}$. Let h_r be the hole to which the site r is incident. We check whether r belongs to $\operatorname{Vor}(g)$ or to $\operatorname{Vor}(b)$ in $\operatorname{VD}(\{g,b\})$ by comparing the distances from g to r and from b to r. Assume that r belongs to $\operatorname{Vor}(g)$ (the case where r belongs to $\operatorname{Vor}(b)$ is symmetric). Let T_g^* be the cotree of the shortest-path tree T_g . Define the label $\ell_g^{h_r}(f^*)$, for each dual vertex f^* , to be equal to the number of edges on the f^* -to- h_r^* path in T_g^* . Note that, because the number of holes is constant, these labels can be computed during preprocessing, when we compute the tree T_g^* , without changing the asymptotic preprocessing time. Furthermore, we can augment the persistent search tree representation of the bisectors with these labels, so that, given $\beta^*(g,b)$ and r, we can retrieve in $\tilde{O}(1)$ time the vertex of $\beta^*(g,b)$ minimizing $\ell_g^{h_r}$.

Lemma 5.6. The value of $\Delta^r(\cdot)$ is x_{max} for at least one of the two arcs of $\beta^*(g,b)$ incident to the dual vertex $f^* \in \beta^*(g,b)$ minimizing $\ell_q^{h_r}(\cdot)$.

Proof. Consider the dual vertex $f^* \in \beta^*(g,b)$ minimizing $\ell_g^{h_r}(\cdot)$. If $\beta^*(g,b)$ goes through h_r^* then $f^* = h_r^*$. Otherwise, let Q^* be the f^* -to- h_r^* path in T_g^* . By choice of f^* , Q^* is internally disjoint from $\beta^*(g,b)$. Hence for every e s.t. $e^* \in Q^*$, both endpoints of e belong to the cell $\operatorname{Vor}(g)$ in $\operatorname{VD}(g,b)$ (under our assumption that r belongs to $\operatorname{Vor}(g)$). See Figure 9.

Since $f^* \in \beta^*(g, b)$, there are exactly two edges of f whose duals are in $\beta^*(g, b)$. Namely, edges with one endpoint in Vor(g) and one endpoint in Vor(b). Denote these edges by $e_1 = u_1v_1$, $e_2 = u_2v_2$, where $u_1, u_2 \in Vor(g)$. If Q^* is empty (i.e, $f^* = h_r^*$) then consider the maximal subpath of h_r that belongs to Vor(g). This subpath is nonempty since we assume $r \in Vor(g)$. If r is the only vertex of h_r in Vor(g), then $u_1 = u_2 = r$, and the lemma is immediate since r is an endpoint of both e_1 and e_2 . We therefore assume that if Q^* is empty, then $u_1 \neq u_2$. If Q^* is not empty, let e_3^* be the edge of Q^* incident to f^* . Observe that e_1, e_2, e_3 are all edges of the face f, and that both endpoints of e_3 are in Vor(g). Hence, $u_1 \neq u_2$ also in this case.

Let F_g denote the u_1 -to- u_2 subpath of the face f that belongs to Vor(g). (F_g consists of the single edge e_3 , unless f^* is a hole.) Note that, if $f^* \neq h_r^*$ then F_g contains e_3^* , and if $f^* = h_r^*$ then F_g contains r. Let C be the cycle formed by the root-to- u_1 path in T_g , the root-to- u_2 path in T_g , and F_g . Note that the cycle C does not enclose f^* , and, since F_g contains either r or the first edge of Q^* , the cycle C does enclose r. By its definition, the cycle C consists entirely of edges and vertices that belong to Vor(g). Recall that f^* is a vertex of $\beta^*(g,b)$, so f has an incident vertex v that belongs to Vor(b). The vertex v is not on C because $v \notin Vor(g)$, and is not strictly enclosed by C since f is not enclosed by C. This shows that the site b is not enclosed by C (otherwise, the b-to-v shortest path must intersect C, but this is impossible since all vertices of this path belong to Vor(b), while all vertices of C belong to Vor(g)). It follows that all the vertices enclosed by C belong to Vor(g). This implies that C does not enclose any arc e' whose dual is an arc of $f^*(g,b)$, because such an e' has one endpoint in Vor(b).

Let z be a vertex that maximizes $\tilde{\delta}^{rg}(\cdot)$ among the vertices of C that are not internal vertices of F_g . Note that, since r is enclosed by C, $\tilde{\delta}^{rg}(z) \geq \tilde{\delta}^{rg}(x)$ for any vertex x that is not enclosed by C. This is because any r-to-x path intersects C at a vertex that is not an internal vertex of F_g . Thus $\tilde{\delta}^{rg}(z) \geq x_{max}$. By construction of C, z is an ancestor of either u_1 or u_2 . Assume, without

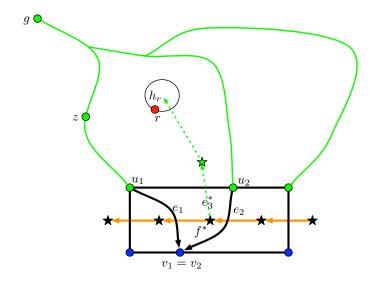


Figure 9: Illustration of the proof of Lemma 5.6. Part of $\beta^*(g,b)$ is shown in orange. Primal vertices are represented by circles. Green circles belong to $\operatorname{Vor}(g)$ and blue to $\operatorname{Vor}(b)$. The blue site is not shown. Dual vertices are indicated by stars. The face f^* minimizing $\ell_g^{h_r}(\cdot)$ is indicated, as well as the edges e_1, e_2 , and their endpoints. Parts of the tree T_g are shown in solid green. The only part of T_g^* shown is the f^* -to- h_r^* path (dashed green). As the additive weight x of the red site r decreases, the Voronoi cell of r expands. The node z is the first node on the fundamental cycle of e_3 that enters the Voronoi cell of r. This happens at critical value x_{max} . At that time u_1 also becomes red, so $\Delta^r(u_1) = x_{max}$.

loss of generality that z is an ancestor of u_1 in T_g . Therefore, $\tilde{\delta}^{rg}(u_1) \geq \tilde{\delta}^{rg}(z)$ (because a green vertex becomes red no later than any of its ancestors in T_g). But u_1 is an endpoint of e_1 . So $\Delta^r(e_1^*) = \Delta^r(e_1) \geq \tilde{\delta}^{rg}(u_1) \geq \tilde{\delta}^{rg}(z) \geq x_{max}$. But, since $e_1^* \in \beta^*(g,b)$, by definition of x_{max} we have $x_{max} \geq \Delta^r(e_1^*)$. Therefore, $\Delta^r(e_1^*) = x_{max}$.

To summarize, to find an arc of $\beta^*(g, b)$ maximizing $\Delta^r(\cdot)$, the algorithm does the following: (1) it finds the site $c \in \{g, b\}$ closer to r; (2) it finds the dual vertex f^* minimizing $\ell_c^{h_r}(\cdot)$ on $\beta^*(g, b)$ in $\tilde{O}(1)$ time, and (3) it returns the arc of $\beta^*(g, b)$ incident to f^* with larger Δ^r -value. This establishes the following lemma.

Lemma 5.7. Consider the settings of Theorem 5.1. We can preprocess P in $O(n|S|^2)$ time so that one can find an arc of $\beta^*(g,b)$ maximizing $\Delta^r(\cdot)$ in $\tilde{O}(1)$ time.

5.2.1 The case of multiple sites

We next consider the same problem in the more general setting of two individual sites, say r and g, and a set $B = \{b_1, \ldots, b_k\}$ of sites on hole h_b . We assume the bisector $\beta^*(g, B)$ is represented by a binary search tree over the segments of bisectors $\beta^*(g, b_i)$ for $b_i \in B$ that form $\beta^*(g, B)$. Thus, we can access the k-th arc or vertex of $\beta^*(g, B)$ in $\tilde{O}(1)$ time. Recall the definition $\tilde{\delta}^{rc}(v) := \omega(c) + d(c, v) - d(r, v)$. In the context of multiple sites on a hole we redefine $\Delta^r(v) := \min\{\tilde{\delta}^{rg}(v), \tilde{\delta}^{rb}(v)\}$, where the vertex b is the vertex of B closest (in additive distance) to v. We wish to find an edge of $\beta^*(g, B)$ maximizing Δ^r .

Consider first the case where g is closer (in additive distance) to r than any $b \in B$. The treatment of this case is identical to that of the single site case. Let h_r be the hole to which site r is incident. We find the dual vertex f^* minimizing $\ell_g^{h_r}(\cdot)$ over all vertices of $\beta^*(g,B)$ in $\tilde{O}(1)$ time using the decorations for $\ell_g^{h_r}$ in the binary search tree representation of $\beta^*(g,B)$. As in the case of single sites we return the arc of $\beta^*(g,b)$ incident to f^* with larger $\Delta^r(\cdot)$.

Consider now the case where there exists a site of B that is closer to r than g. Let b be the site of B minimizing the additive distance to r. Let B' be the subsequence of B (ordered by the cyclic order around h_b) consisting of all sites b' such that there is a segment of $\beta^*(g,b')$ in $\beta^*(g,B)$. By non-crossing properties of shortest paths, the cyclic order of these segments along $\beta^*(g,B)$ is consistent with the cyclic order of the sites of B' along h_b . Consider the case where $b \in B'$. This case is similar to the single site case. Let γ^* be the segment of $\beta^*(g,b)$ contained in $\beta^*(g,B)$. Note that γ^* is simple, as it is a subpath of a simple cycle. We find the dual vertex f^* minimizing $\ell_b^{h_r}(\cdot)$ on γ^* . Let f_1^* and f_2^* be the two endpoints of γ^* . We return the arc of $\beta^*(g,B)$ incident to one of f^* , f_1^* and f_2^* with larger $\Delta^r(\cdot)$. The reason one needs to consider f_1^* and f_2^* is that the hole h_r may be located in the region of the plane bounded between the branch of T_b from b to a vertex of f_1 and the boundary of the Voronoi cell of b in VD*(B). See Figure 10 (middle).

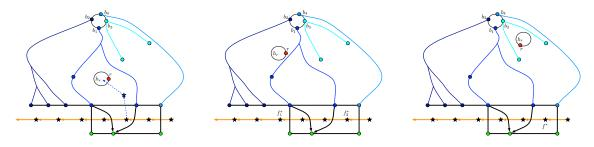


Figure 10: Illustration of finding an edge maximizing Δ^r in the case of a set B of multiple sites. On the left and middle are two scenarios that can occur when $b \in B'$. On the left the hole h_r is sandwiched between two branches of T_b , both belonging to Vor(B). The method used in the case of a single site works here. On the middle, the hole h_r is sandwiched between branches of different trees in Vor(B), so f_1^* must also be considered. On the right is an illustration of the case where the hole h_r belongs to a Voronoi cell of a site $b \notin B'$.

Finally, consider the case where $b \notin B'$. In this case we find in O(1) time, using the search tree representation of $\beta^*(g, B)$, the predecessor b_{pre} and the successor b_{suc} of b_i in B'. Let f^* be the common dual vertex on the segment of $\beta^*(g, b_{pre})$ and $\beta^*(g, b_{suc})$ in $\beta^*(g, B)$. We return the arc of $\beta^*(g, B)$ incident to f^* with larger $\Delta^r(\cdot)$. See Figure 10 (right). Recall that the procedure is given as input the site in $B \cup \{g\}$ minimizing the additive distance to r, so we find out in $\tilde{O}(1)$ time which of the above three cases applies. The correctness of this procedure is argued in an similar manner to the proof of Lemma 5.6.

Lemma 5.8. Consider the settings of Theorem 5.2. We can preprocess P in $O(n|S|^2)$ time so that one can find an arc of $\beta^*(g, B)$ maximizing $\Delta^r(\cdot)$ in $O(\log n)$ time.

5.3 The mechanism

We now return to presenting our mechanism for finding I described in Section 5.1.2. To this end, we need to exploit some structure of the shortest path trees rooted at the three sites, and the evolution

of the Voronoi diagram $VD_x := VD(\{r, g, b\})$, with the weights $\omega(g), \omega(b)$ kept fixed and $\omega(r) = x$, as x decreases from $+\infty$ to $-\infty$. For $c \in \{r, g, b\}$, let $Vor_x(c)$ denote the current version of Vor(c) (for the weight $\omega(r) = x$); recall that it is a subtree of T_c that spans the vertices in Vor(c) in VD_x . These subtrees form a spanning forest F^x of P. We call any edge not in F^x with one endpoint in $Vor_x(c_1)$ and the other in $Vor_x(c_2)$, for a pair of distinct sites $c_1 \neq c_2$, c_1c_2 -bichromatic. To handle the case where $Vor_x(r)$ is empty (e.g., at $x = +\infty$), we think of adding a super source s connected to each site s with an edge s of weight s (in general, these edges cannot be embedded in the plane together with s), and define the edge s to be bichromatic.

We now define some bichromatic arcs to be tense at certain critical values of x in a way similar to the definition of tense arcs in Section 3. The difference is that here an arc uv is tense at x if v becomes closer to r at x than to both g and g (rather than to just one other site as in Section 3). Specifically, we say that an arc uv is tense at x if uv is rc-bichromatic just before x (i.e., for values slightly larger than x), and uv is an arc of the full tree T_r , and $x + d_{T_r}(r, v) = \omega(c) + d_{T_c}(c, v) = d(s, v)$. The values of x at which some arc becomes tense are a subset of the critical values at which the rb-bisector or the rg-bisector change. Recall that we assume that at each critical value x only one arc is tense. At the critical value x, the red tree $Vor_x(r)$ takes over the node v of the tense arc uv. Let $Vor_x^+(c)$ be the primal Voronoi cell of c just before the critical value x. For any descendant w of v in $Vor_x^+(c)$, we have

$$d(s, w) = \omega(c) + d_{T_c}(c, v) + d_{T_c}(v, w)$$

= $x + d_{T_c}(r, v) + d_{T_c}(v, w)$,

so the red tree also takes over the entire subtree of v in $\operatorname{Vor}_x^+(c)$. This establishes the following lemma.

Lemma 5.9. At any critical value x of $\omega(r)$ the vertices that change color at x are precisely the descendants of v in $\operatorname{Vor}_x^+(c)$ where uv is the unique tense arc at x.

Consider the sequence Δ_{β}^r , and let x' > x be two consecutive values in it. Recall that both $Q_{\geq x'}^*$ and $Q_{\geq x}^*$ are contiguous (cyclic) subsequences of $\beta^*(g,b)$ (Lemma 5.3). Assume $Q_{\geq x'}^* = \beta^*(g,b)[j\dots k]$, and $Q_{\geq x}^* = \beta^*(g,b)[i\dots l]$ (where the indices are taken modulo the length of $\beta^*(g,b)$). Since, by definition, $Q_{\geq x'}^* \subset Q_{\geq x}^*$, the set $Q_{=x}^* := Q_{\geq x}^* \setminus Q_{\geq x'}^*$ corresponding to elements of Δ_{β}^r with value exactly x, forms two intervals $[i\dots j), (k\dots l]$ of $\beta^*(g,b)$, at least one of which is non-empty. Let uv be the unique tense arc at critical value x. Let $c \in \{g,b\}$ be such that uv is c-bichromatic just before c. By the preceding arguments, including Lemma 5.9, the nodes c0 with c0 with c1 contains the subtree of c2 spanning c3 vor c4. Furthermore, the subtree of c5 spanning c6 (this is the cell of c6 in c7 vor c8 when c9 is at distance c9 from all vertices) contains the subtree of c8 spanning c9 vor c9 and additional nodes c9 for which c9 vor c9 that switched to the red tree at critical values greater than c9 (recall that c9 is decreasing).

Recall the definition of the path R_v^* in the statement of Lemma 4.1 (with respect to the bisector $\beta^*(g,b)$). It follows, by the discussion above, that any edge e^* of R_v^* has $\Delta^r(e^*) \geq x$, and all edges e^* with $\Delta^r(e^*) = x$ belong to R_v^* . Let e_1^* , and e_2^* be the first and last edges of R_v^* , respectively. By Lemma 4.1, e_1^* and e_2^* are also the edges with minimum and maximum values of $\operatorname{pre}_c(\cdot)$ in R_v^* , respectively. It follows that at least one of $\Delta^r(e_1^*), \Delta^r(e_2^*)$ is x (and the other is $\geq x$), and that, moreover, either e_1^* or e_2^* is an extreme edge in the maximal interval of edges $Q_{>x}^*$ of $\beta^*(g,b)$.

Exploiting these properties, we design the following procedure GetInterval(\hat{e}^*). The input is an edge $\hat{e}^* \in \beta^*(g,b)$ with $\Delta^r(\hat{e}^*) = x$. The output is an interval I of extreme edges e^* of $Q^*_{>x}$

such that (1) either the first or the last edge of I is of value x, (2) I contains all edges of value x in $\beta^*(g,b)$ (and \hat{e}^* in particular).

GetInterval(\hat{e}^*)

- 1. Let $\hat{e} = vw$ be the primal edge of \hat{e}^* . Find the endpoint of \hat{e} whose $\Delta^r(\cdot)$ value is x (Lemma 5.9 implies that there is only one such endpoint). Suppose, without loss of generality, that $\Delta^r(v) = x$.
- 2. Let $c \in \{g, b\}$ be the site such that $\Delta^r(v) = \tilde{\delta}^{rc}(v) = x$.
- 3. Find the ancestor u of v in T_c that is nearest to the root, such that $\tilde{\delta}^{rc}(u) = x$. Note that the node u is an endpoint of the unique tense arc at critical value x. Finding u can be done by binary search on the root-to-v path in T_c since, Lemma 5.9 implies that all the ancestors of u on this path have strictly smaller $\tilde{\delta}^{rc}$ -values.
- 4. Let p be the parent of u in T_c . Return the interval of $\beta^*(g, b)$ consisting of arcs whose $\operatorname{pre}_c(\cdot)$ numbers are in the interval $(\operatorname{pre}_c(pu), \operatorname{pre}_c(up))$ (that is, return R_v^*). Since, by Lemma 4.1, the cyclic order on $\beta^*(g, b)$ is consistent with $\operatorname{pre}_c(\cdot)$, we can find this interval by a binary search if we use $\operatorname{pre}_c(\cdot)$ as an additional key in the search tree representing $\beta^*(g, b)$.

To efficiently implement GetInterval(\hat{e}^*), we retrieve and compare the distances from r, g, and b to v and w. This gives $\Delta^r(v)$, $\Delta^r(w)$, and thereby $\Delta^r(\hat{e})$. It also reveals the Voronoi cell in $VD(\{g,b\},\{\omega(g),\omega(b)\})$ containing v. All this is done easily in O(1) time. To carry out the binary search to find the ancestor u of v in T_c that is nearest to the root, such that $\tilde{\delta}^{rc}(u) = x$, we use a level ancestor data structure on T_c which we prepare during preprocessing. Each query to this data structure takes O(1) time.

Using the weak bitonicity of Δ_{β}^{r} (Corollary 5.5), the procedure GETINTERVAL, and the procedure for finding e_{\max}^{*} described in Section 5.2, we can find the trichromatic faces that are dual to the Voronoi vertices of VD*($\{r, g, b\}$), under the respective weights $\omega(r), \omega(g), \omega(b)$ by the variation of binary search described before.

Several additional enhancements of the preprocessing stage are needed to support an efficient implementation of this procedure. First, we need to store T_c for each individual site c. Second, for each bisector $\beta^*(c_1, c_2)$ we need to store in its persistent search tree representation two secondary keys $\operatorname{pre}_{c_1}(\cdot)$ and $\operatorname{pre}_{c_2}(\cdot)$. As we discussed above, these keys are consistent with the cyclic order of $\beta^*(c_1, c_2)$. Clearly, all these enhancements do not increase the preprocessing time asymptotically. We have thus established Theorem 5.1.

5.4 Dealing with a group B of sites

In this section we consider the more general scenario of Theorem 5.2, where there is a single red site r, a single green site g, and a set B of blue sites that are on some hole h. Recall the definition of $\mathrm{VD}^*(r,g,B)$ provided just before the statement of Theorem 5.2. The goal is to find the trichromatic vertices of $\mathrm{VD}^*(r,g,B)$, under the currently assigned weights; by a trichromatic vertex of $\mathrm{VD}^*(r,g,B)$ we mean a primal face with at least one vertex in $\mathrm{Vor}(r)$ (a red vertex), at least one vertex in $\mathrm{Vor}(g)$ (a green vertex), and at least one vertex in $\mathrm{Vor}(b)$, for some $b \in B$ (a blue vertex). Handling this situation is similar to the simpler case of three individual sites, but requires several modifications. Note that, by creating a "super-blue" site inside h, and by connecting it to all the blue sites, Lemma 2.4 still holds, so, as in the simpler case, there are at most two trichromatic vertices.

Next, Lemma 5.3 still holds, but its proof needs a slight modification because Lemma 2.5 might not apply. Instead, we need to use Lemma 4.3, which only guarantees that $\beta^*(g, B)$ is a non-self-crossing cycle, which might pass multiple times through h^* .

Proof. (of Lemma 5.3 for a bisector $\beta^*(g, B)$) The original proof of Lemma 5.3 considers a maximal contiguous interval of edges of $\beta^*(g, b)$ whose corresponding primal edges have at least one red endpoint. It argues that the extreme vertices of such a path must be trichromatic. Since in a simple cycle extreme vertices of maximal subpaths are distinct, and there are at most two trichromatic vertices (by Lemma 2.4), it follows there can only be one such maximal subpath. Here, if h^* appears more than once in $\beta^*(g, B)$, and if h^* is trichromatic, we could have two edge-disjoint maximal subpaths I_1 , I_2 of $\beta^*(g, B)$ that share h^* as an endpoint.

We prove by contradiction that this does not happen. Assume that h^* is trichromatic. Then, by Lemma 2.4, there is at most one other trichromatic vertex $x^* \neq h^*$ along $\beta^*(g, B)$. It is impossible that both I_1 and I_2 share x^* too; by Lemma 4.3, h^* is the only vertex that can have degree greater than 2 in $\beta^*(g, B)$, and so we could have merged I_1 and I_2 into a larger subpath, contradicting their maximality. Hence, among the four endpoints of I_1 and I_2 , at least three are h^* . This, combined with the fact that $\beta^*(g,B)$ is non-self-crossing, imply the following property: We can choose an endpoint of I_1 equal to h^* and an endpoint of I_2 equal to h^* , choose edges e_1^* , e_2^* incident to the first endpoint, with $e_1^* \notin I_1$ and $e_2^* \in I_1$, and choose edges e_3^* , e_4^* incident to the second endpoint, with $e_3^* \notin I_2$ and $e_4^* \in I_2$, so that the cyclic order of these edges around h^* is $(e_1^*, e_2^*, e_3^*, e_4^*)$. Note that $e_3^* \notin I_1$, by the maximality of I_1 and I_2 . As in the original proof of Lemma 5.3, for each of e_2^* , e_4^* , its primal edge has at least one red endpoint, and for each of e_1^* , e_3^* , its primal edge has one green endpoint and one blue endpoint. The two red endpoints can be connected by a path in Vor(r), consisting exclusively of red vertices, and the two green endpoints can be connected by a path in Vor(g), consisting exclusively of green vertices. However, by the cyclic order of these edges along ∂h , the red and the green paths must cross one another, which is impossible because Vor(r)and Vor(g) are disjoint. This contradiction shows that Lemma 5.3 continues to hold in this case too. See Figure 11.

We also need to slightly revise the statement of Lemma 4.1 as follows: Let g be a site and B be a set of sites on a single hole h. Let $b \in B$, and let X be the segment of $\beta^*(g,b)$ along $\beta^*(g,B)$. Note that, by Lemma 4.4, X is a well defined single segment of $\beta^*(g,B)$. Let $v \neq g$ be a node in the cell Vor(g) in $VD(g \cup B)$. Let q be the parent of v in T_q . Then the following hold:

- 1. The arcs in $R_v^* := \{e^* \in \beta^*(g, B) \mid \operatorname{pre}_g(pv) < \operatorname{pre}_g(e^*) < \operatorname{pre}_g(vp)\}$ form a subpath of $\beta^*(g, B)$.
- 2. The labels $\operatorname{pre}_{g}(e^{*})$ are strictly monotone along R_{v}^{*} .

Let v be a node in the cell Vor(b) in $VD(g \cup B)$. Let p be the parent of v in T_b . Then the following hold:

- 1. The arcs in $R_v^* := \{e^* \in X \mid pre_b(pv) < pre_b(e^*) < pre_b(vp)\}$ is a contiguous subpath of X.
- 2. The labels $\operatorname{pre}_{h}(e^{*})$ are strictly monotone along R_{u}^{*} .

The proof for $v \in \text{Vor}(g)$ is the same as the original proof of Lemma 4.1, by considering a super blue site v_B instead of the individual sites in B. The proof for $v \in \text{Vor}(b)$ is also the same as the original proof of Lemma 4.1, applied to just the cell Vor(b) of the diagram $\text{VD}(g \cup B)$.

Note that, by Lemma 4.4, $\beta^*(g, B)$ consists of at most |B| segments, each belonging to $\beta^*(g, b_j)$ for a different b_j . We will perform the bitonic search in two phases, first to locate the (at most

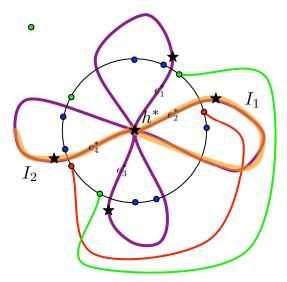


Figure 11: Modification to the proof of Lemma 5.3. The bisector $\beta^*(g, B)$ is shown in purple. Two non-consecutive subpaths, I_1, I_2 , of $\beta^*(g, B)$ formed by edges of $Q_{\geq x}^*$ are highlighted in orange. These subpaths meet at the dual vertex h^* . The edges $e_1^*, e_2^*, e_3^*, e_4^*$ are indicated (their endpoints (dual vertices) are shown as stars), as well as a possible coloring of their primal endpoints. A contradiction arises since the red path and the green path intersect.

two) segments containing a trichromatic vertex, and then locating the trichromatic vertex within each segment.

In the first phase of the bitonic search we choose at each step an arc \hat{e}^* of $\beta^*(g,B)$ from a segment of $\beta^*(g,b_j)$ that roughly partitions the number of segments of the active portion of the search equally. Thus, when we handle the arc \hat{e}^* , we know the site $b \in B$ such that \hat{e}^* belongs to the segment X of $\beta^*(g,b)$ on $\beta^*(g,B)$. Suppose that $\Delta^r(\hat{e}^*) = x$, and let uv be the unique tense arc at x. If $v \in \text{Vor}(g)$, then the procedure GetInterval does not depend on the blue sites at all, and proceeds as in the single site case. If $v \in \text{Vor}(b)$, then, by Lemma 4.4, the interval that we seek consists only of edges on the boundary of Vor(b) in VD(g,B), so it is contained in the segment X. We can therefore find this interval by invoking the procedure GetInterval with the sites r,g,b as in the case of a single blue site b. The interval R_v^* returned is an interval of extreme edges e^* of $\{e^* \in \beta^*(g,b) \mid \Delta^r(e^*) \geq x\}$ such that (1) either the first or the last edge of R_v^* is of value x, and (2) R_v^* contains all edges of value x in $\beta^*(g,b)$ (and \hat{e}^* in particular). We are interested in a maximal such interval in $\{e^* \in \beta^*(g,B) \mid \Delta^r(e^*) \geq x\}$, not in $\{e^* \in \beta^*(g,b) \mid \Delta^r(e^*) \geq x\}$ (i.e., with respect to $\beta^*(g,B)$, not $\beta^*(g,b)$). Hence, we return the intersection of R_v^* and X. This can be computed in $\tilde{O}(1)$ time by checking whether each endpoint of R_v^* belongs to X, and if not, truncating R_v^* at the corresponding endpoint of X.

In the second phase, we complete the bitonic search within a single segment of $\beta^*(g, B)$ that belongs to $\beta^*(g, b)$ for a specific site b. The search is conducted in the same manner as in the first phase since we know the relevant site $b \in B$.

6 Computing the Voronoi diagram

In this section we describe an algorithm that, given access to the pre-computed representation of the bisectors (Theorem 3.2), and the mechanism for computing trichromatic vertices provided by Theorem 5.2, computes $VD^*(S)$ in $\tilde{O}(|S|)$ time. Thus we establish all parts of Theorem 1.1, except for the mechanism for maximum queries in a Voronoi cell (item (ii) in Theorem 1.1), which is shown in Section 7. The presentation proceeds through several stages that handle the cases where the sites lie on the boundary of a single hole, of two holes, of three holes, and finally the general case.

Representing the diagram. We represent $VD^*(S)$ by a reduced graph in which we contract all the vertices of degree 2. That is, we replace each path $p^* = p_1^*, p_2^*, \ldots, p_l^* = q^*$ in $VD^*(S)$, where p^* and q^* are Voronoi vertices, and $p_2^*, p_3^*, \ldots, p_{l-1}^*$ are vertices of degree 2, by the single edge (p^*, q^*) . We represent this reduced graph using the standard DCEL data structure for representing planar maps (see [12] for details). Note that, $VD^*(S)$ and its reduced representation may be disconnected, and may contain parallel edges and self loops. The standard DCEL data structure can represent disconnected and non-simple planar maps. By Lemma 4.2, the path $(p^* = p_1^*, p_2^*, \ldots, p_l^* = q^*)$ is a contiguous portion of some bisector $\beta^*(u_1, u_2)$. We store with the contracted edge (p^*, q^*) pointers that (a) identify the sites u_1, u_2 whose dual cells are adjacent to this edge, and (b) point to the first and the last edges of this portion, namely to the edges (p^*, p_2^*) and (p_{l-1}^*, q^*) .

6.1 Single hole

The divide-and-conquer mechanism. Assume that all sites lie on a single face (hole) h_1 of the graph P, and let h_1^* denote its dual vertex. Note that here we only assume that the sites of the diagram are on a single hole, not that there is just a single hole (a possibly non-triangulated face of P). We describe a divide-and-conquer algorithm for constructing $VD^*(S)$ in $\tilde{O}(|S|)$ time. Note that in this case the diagram does not contain an isolated loop; that is, its edges form a connected graph (see below for a more precise statement and justification).

We partition the set S of sites into two contiguous subsets of (roughly) the same size $k \approx |S|/2$. Each subset is consecutive in the cyclic order around ∂h_1 ; to simplify the notation, we assume that they have exactly the same size. The sites in one subset, G, denoted as g_1, \ldots, g_k in their clockwise order around h_1 , are referred to as the *green* sites, and those of the other subset R, denoted as r_1, \ldots, r_k in their clockwise order around h_1 , are the red sites. If k > 3 we recursively compute the Voronoi diagram of G, denoted as $\mathrm{VD}^*(G)$, and the Voronoi diagram of G, denoted as $\mathrm{VD}^*(G)$, and the Voronoi diagram of G, denoted as $\mathrm{VD}^*(G)$ (resp., $\mathrm{VD}^*(G)$) using the algorithm of Section 5 and if K = 2, $\mathrm{VD}^*(G)$ (resp., $\mathrm{VD}^*(G)$) is the bisector of the two sites in G (resp., R). We now describe how to merge these two diagrams and obtain $\mathrm{VD}^*(S)$, in $\tilde{O}(|S|)$ time.

Constructing $\beta^*(G, R)$. To merge $\mathrm{VD}^*(G)$ and $\mathrm{VD}^*(R)$, we have to identify all segments of the bisectors $\beta^*(g, r)$, for $g \in G$ and $r \in R$, that belong to $\mathrm{VD}^*(S)$. Recall that we denoted the subgraph of $\mathrm{VD}^*(S)$ induced by the edges of these segments by $\beta^*(G, R)$. The structure of $\beta^*(G, R)$ is specified by Lemma 4.3 (this is the case where $h_g = h_b$ in the statement of the lemma).

Our algorithm consists of two main stages. In the first stage we identify the edges of $\beta^*(G, R)$ that are incident to h_1^* ; that is, edges of $\beta^*(G, R)$ that are dual to edges on ∂h_1 . We denote this subset of $\beta^*(G, R)$ by $\beta_I^*(G, R)$. In the second stage we compute the paths that comprise $\beta^*(G, R)$, each of which connects a pair of edges of $\beta_I^*(G, R)$, as obtained in Stage 1. Each such path is a concatenation of contiguous portions of "bichromatic" bisectors of the form $\beta^*(g_i, r_j)$.

Stage 1. We partition ∂h_1 into segments by cutting off its edges whose duals are in $VD^*(G) \cup VD^*(R)$. The vertices in each such segment belong to a single Voronoi cell $Vor(g_i)$ of VD(G), and to a single Voronoi cell $Vor(r_j)$ of VD(R), and we then denote this segment by A_{ij} . Consider the bisector $\beta^*(g_i, r_j)$. It is a simple cycle incident to h_1^* , so it has at most two edges that cross ∂h_1 . These edges are stored with $\beta^*(g_i, r_j)$ when it is constructed by the sweeping procedure at preprocessing. For each segment A_{ij} , we check whether one of the edges, e^* , of $\beta^*(g_i, r_j)$ that is incident to h_1^* is dual to an edge in A_{ij} . This can be done by assigning to each edge a number according to the cyclic walk along h_1 , and checking if the number assigned to e is between the numbers assigned to the endpoints of A_{ij} . If we find such an edge e^* , it belongs to $\beta_I^*(G, R)$, and we add it to this set.

Another way in which an edge e^* can belong to $\beta_I^*(G,R)$ is when it is a delimiter between two consecutive segments A_{ij} and $A_{i'j'}$ (where we have i=i' or j=j', but not both). Let e=xx' be the primal edge of ∂h dual to e^* , with $x \in A_{ij}$ and $x' \in A_{i'j'}$. In this case, the site in $G \cup R$ nearest to x must be either g_i or r_j , and the site nearest to x' must be either $g_{i'}$ or $r_{j'}$. Then e^* is an edge of $\beta_I^*(G,R)$ if and only if the site nearest to x and the site nearest to x' are of different colors (a test that we can perform in constant time).

Since the preceding arguments exhaust all possibilities, we obtain the following lemma that asserts the correctness of this stage.

Lemma 6.1. The procedure described above identifies all edges of $\beta_I^*(G,R)$.

Stage 2. By Lemma 4.3, $\beta^*(G, R)$ is a union of edge-disjoint simple cycles, all passing through h_1^* ; we refer to these sub-cycles simply as cycles. The set $\beta_I^*(G, R)$ produced in Stage 1 consists of the edges incident to h_1^* on each of these cycles. Moreover, as already argued, each of these cycles contains exactly two such edges. Saying it slightly differently (with a bit of notation abuse) ignoring h_1^* , each of these cycles is a simple path in P^* that starts and ends at a pair of respective edges of $\beta_I^*(G, R)$, and otherwise does not meet ∂h_1 . Stage 2 constructs these paths one at a time, picking an edge e_1^* of $\beta_I^*(G, R)$, and tracing the path γ that starts at e_1^* until it reaches ∂h_1 again, at another "matched" edge $e_2^* \in \beta_I^*(G, R)$; the stage repeats this tracing step until all the edges of $\beta_I^*(G, R)$ are exhausted.

We assume that each of $VD^*(G)$ and $VD^*(R)$ has at least two non-empty cells. The procedure for the other cases is a degenerate version of the one we describe. We compute the path $\gamma \in \beta^*(G,R)$ containing an initial edge $e_1^* \in \beta_I^*(G,R)$ as follows. Let $\beta^*(g_i,r_i)$ be the bisector that contains e_1^* in $\beta^*(G,R)$. It follows that e_1^* is either contained in, or lies on the boundary of $Vor^*(g_i)$ in $VD^*(G)$, and the same holds for $Vor^*(r_i)$ in $VD^*(R)$. We would like to use Theorem 5.2 with $r_i, g_i, G \setminus \{g_i\}$ and with $g_i, r_j, R \setminus \{r_j\}$. We have already computed $VD^*(G)$, so $\beta^*(g_j, G \setminus \{g_i\})$ is available (it is the boundary of the Voronoi cell of g_j in $VD^*(G)$). Therefore, requirement (iii) in the statement of the theorem is satisfied. To satisfy requirement (ii) we compute, for each site in S, the Voronoi cell in VD(G) containing it. The following short description of this computation does not assume the sites are on a single hole, in preparation for the multi-hole cases. Each hole h is either entirely contained in a single Voronoi cell in VD(G) or is intersected by Voronoi edges of $VD^*(G)$. In the latter case we can infer which portion of the sites on h belongs to which cell by inspecting the order of the edges of $VD^*(G)$ incident to h along the boundary of h. We had already mentioned in the description of Stage 1 that the edges of a bisector that are incident to a hole are stored with the bisector when it is constructed by the sweeping procedure at preprocessing. In the former case all the sites on h are in the same Voronoi cell of VD(G), so we can choose an arbitrary site on h and find its Voronoi cell by explicitly inspecting its distance from each site in G. Thus, the total time required to find, for all sites $s \in S$ the Voronoi cell of VD(G) to which s belongs is O(|G|), which is dominated by the time invested to compute $VD^*(G)$ in the first place.

We use Theorem 5.2 with $r_j, g_i, G \setminus \{g_i\}$ to find the (one or two) trichromatic vertices of $VD^*(r_j, g_i, G \setminus \{g_i\})$. Similarly, we use Theorem 5.2 with $g_i, r_j, R \setminus \{r_j\}$ to find the (one or two) trichromatic vertices of $VD^*(g_i, r_j, R \setminus \{r_j\})$. Note that h_1^* is a trichromatic vertex in both diagrams, so it is always one of the vertices returned by the algorithm of Theorem 5.2.

Denote by I_g the segment of the bisector $\beta^*(g_i, r_j)$ starting with e_1^* and ending at the first trichromatic vertex of $\mathrm{VD}^*(r_j,g_i,G\setminus\{g_i\})$ encountered along $\beta^*(g_i,r_j)$ (I_g may be all of $\beta^*(g_i,r_j)$ in case e_1^* is incident to the single trichromatic vertex of $VD^*(r_i, g_i, G \setminus \{g_i\})$). Let I_r be the segment of the bisector $\beta^*(g_i, r_j)$ starting with e_1^* and ending at the first trichromatic vertex of $VD^*(g_i, r_i, R \setminus \{r_i\})$ encountered along $\beta^*(g_i, r_i)$ (I_r may be all of $\beta^*(g_i, r_i)$ in case e_1^* is incident to the singletrichromatic vertex of $VD^*(g_i, r_j, R \setminus \{r_j\})$). Let I be the shorter of the segments I_g and I_r . The segment I of $\beta^*(g_i, r_i)$ is a Voronoi edge (of the final diagram) in $\beta^*(G, R)$. If I is the entire $\beta^*(g_i, r_i)$ then $\gamma = I$ and we are done. Otherwise, each endpoint of I is a Voronoi vertex of $VD^*(S)$ adjacent to the cells $Vor(g_i)$, $Vor(r_i)$, and to a third cell which is either $Vor(g_{i'})$ for some green site $g_{i'} \neq g_i$, or $Vor(r_{j'})$ for some red site $r_{j'} \neq r_j$. Let f^* be the endpoint of I different from h_1^* . Assume for concreteness that f^* is adjacent in $VD^*(S)$ to $Vor(g_i)$, $Vor(r_i)$, and to some other $Vor(r_{j'})$. Let e_2^* be the edge of $\beta^*(g_i, r_{j'})$ incident to f^* that is on the boundary of $Vor(r_{j'})$ in $VD^*(S)$ (the third edge adjacent to f^* in $VD^*(S)$ is an edge of $\beta^*(r_j, r_{j'})$ from $VD^*(R)$, and is not part of $\beta^*(G,R)$). We continue tracing γ by repeating the above procedure with e_2^* taking the role of e_1^* . We continue tracing γ in this manner, identifying the Voronoi edges on γ one by one, until we get back to h_1^* through an edge $a^* \in \beta_I^*(G, R)$. We then discard e_1^* and a^* from $\beta_I^*(G, R)$, and keep performing this tracing procedure from another edge of $\beta_I^*(G,R)$, until all edges of $\beta_I^*(G,R)$ are exhausted, obtaining in this way all the cycles of $\beta^*(G,R)$. See Figure 12 for an illustration.

Wrap-up. Once we have computed the simple cycles comprising the non-self-crossing cycle $\beta^*(G,R)$, we can assemble the entire Voronoi diagram $\mathrm{VD}^*(S)$ by pasting parts of $\mathrm{VD}^*(G)$ and $\mathrm{VD}^*(R)$ to $\beta^*(G,R)$ as follows. Consider the bisector $\beta^*(G,R)$ as a cycle in the plane. It intersects the embedding of $\mathrm{VD}^*(G)$ at the endpoints of segments of $\beta^*(G,R)$ (each such intersection is either a Voronoi vertex of $\mathrm{VD}^*(G)$ or a degree 2 vertex on some Voronoi edge of $\mathrm{VD}^*(G)$). We use the DCEL representation to cut $\mathrm{VD}^*(G)$ along $\beta^*(G,R)$, keeping just parts of $\mathrm{VD}^*(G)$ that belong to the G side of $\beta^*(G,R)$. We repeat the process for $\mathrm{VD}^*(R)$, and then glue together $\beta^*(G,R)$ and the parts we kept from $\mathrm{VD}^*(G)$ and $\mathrm{VD}^*(R)$. This is done by identifying the endpoints of segments of $\beta^*(G,R)$ that appear in multiple parts.

Running time. Each call to Theorem 5.2 takes $\tilde{O}(1)$ time, and the number of calls is proportional to the overall complexity of VD(G), VD(R), and VD(S), which is O(|S|). It follows that the overall cost of the divide-and-conquer mechanism is $\tilde{O}(|S|)$.

6.2 Two holes

Assume now that the sites S are located on only two holes (distinguished faces) h_1 and h_2 of P. We call the sites on ∂h_1 (resp., on ∂h_2) the green sites (resp., red sites), and denote those subsets of S by G and R, respectively. We extend the algorithm of Section 6.1 to compute $VD^*(S)$ in this "bichromatic" case. Let h_1^* and h_2^* be the dual vertices of h_1 and h_2 , respectively.

Our algorithm first computes the Voronoi diagram $VD^*(G)$ of the green sites, and the Voronoi diagram $VD^*(R)$ of the red sites, using the algorithm of Section 6.1. (That algorithm works in the presence of other holes that have no sites incident to them.) We then merge $VD^*(G)$ and $VD^*(R)$ into $VD^*(S)$, by finding the bisector $\beta^*(G,R)$. This bisector consists of the bichromatic edges of $VD^*(S)$, each of which corresponds to a segment of a bisector of the form $\beta^*(g,r)$, for some $g \in G$ and $r \in R$. The structure of $\beta^*(G,R)$ is characterized in Lemma 4.3.

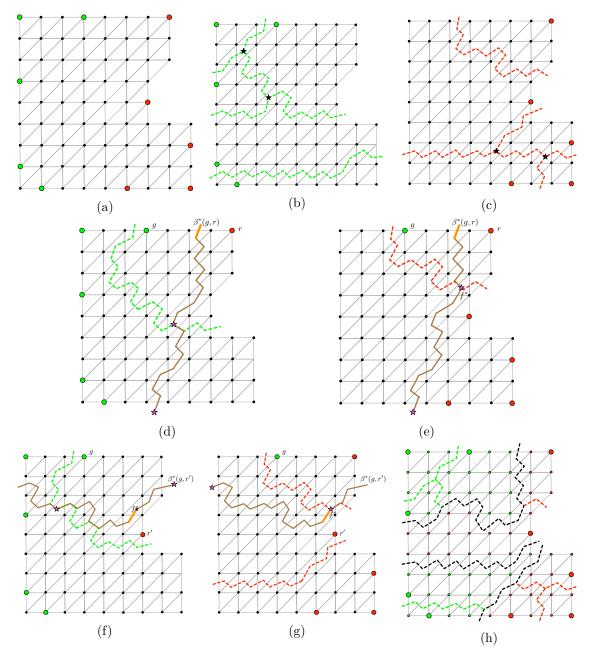


Figure 12: Illustration of Stage 2 of the construction. (a) A graph with a set S of sites (larger circles) on a single hole, partitioned into green and red sites. (b) $VD^*(G)$. (c) $VD^*(R)$. (d) An arc e_1^* of $\beta_I^*(G,R)$ (orange) belongs to $\beta^*(g,r)$ (brown). We compute the trichromatic vertices of $VD^*(r,g,G\setminus\{g\})$ (magenta stars). (e) Similarly, we compute the trichromatic vertices of $VD^*(g,r,R\setminus\{r\})$. Since I_r is shorter than I_g , I_r is a Voronoi edge of $VD^*(S)$ in $\beta^*(G,B)$. (f) The arc e_2^* (orange) belongs to $\beta^*(g,r')$. We compute the trichromatic vertices of $VD^*(r',g,G\setminus\{g\})$. (g) Similarly, we compute the trichromatic vertices of $VD^*(g,r',R\setminus\{r'\})$. (h) The complete diagram $VD^*(S)$. The bisector $\beta^*(G,B)$ is shown in black.

Our algorithm for computing $\beta^*(G, R)$ has two stages, similar to the two stages of the algorithm in the previous subsection. In the first stage we compute the edges of $\beta^*(G, R)$ that are dual to edges of h_1 or of h_2 . We denote this subset of $\beta^*(G, R)$ by $\beta_I^*(G, R)$. This is done in exactly the same way as the computation of $\beta_I^*(G, R)$ in the previous section.

Note however that here, in contrast with the previous algorithm, $\beta_I^*(G, R)$ may be empty, in case $\beta^*(G, R)$ is a simple cycle which does not contain h_1^* and h_2^* . When $\beta_I^*(G, R) = \emptyset$, we identify an edge e^* on the "free-floating" cycle $\beta^*(G, R)$, using a special procedure that we describe below.

In the second stage we construct the whole $\beta^*(G, R)$. If $\beta_I^*(G, R) \neq \emptyset$ (i.e., if $\beta^*(G, B)$ is incident to h_1^* or to h_2^*), then $\beta^*(G, R)$ decomposes into simple sub-cycles each passing through h_1^* and/or h_2^* . Each sub-cycle decomposes into one or two paths between edges of $\beta_I^*(G, R)$. If the cycle contains only h_1^* (resp., h_2^*) it becomes a single path when we delete h_1^* (resp., h_2^*). This path connects a pair of edges of $\beta_I^*(G, R)$, where the two edges in such a pair are both dual to edges of h_1 (resp., h_2). If the cycle contains both holes then it splits into two paths when we delete h_1^* and h_2^* . Each of these paths connects a pair of edges of $\beta_I^*(G, R)$, where one is dual to an edge of h_1 and one dual to an edge of h_2 . We compute these paths and cycles exactly as we computed, in Section 6.1, the paths of $\beta^*(G, R)$ connecting pairs of edges of $\beta_I^*(G, R)$.

If $\beta^*(G, R)$ is a simple cycle that does not contain h_1^* and h_2^* , we compute it using a similar tracing procedure, but this time starting from the edge $e^* \in \beta^*(G, R)$ that is produced by the special procedure. To complete the description of the computation of $\beta^*(G, R)$, it remains to describe the special procedure.

Finding an edge $e^* \in VD^*(G, R)$ when $VD^*(G, R)$ does not meet the holes. We split this procedure into two cases.

Case 1: There is a path between h_1^* and h_2^* in VD*(G). (The case where there is a path between h_1^* and h_2^* in VD*(R) is treated symmetrically.) It is easy to verify that there is such a path if and only if some edge of VD*(G) passes through h_2^* (as already noted, this information is available from the preprocessing stage). Let $\pi^*(h_1^*, h_2^*)$ be such a path in VD*(G) between h_1^* and h_2^* . We say that an edge e^* of is green (resp. red), if both endpoints of e belong to green (resp. red) cells of VD(S). Note that if an edge is neither green nor red then it belongs, by definition, to $\beta^*(G, R)$, so our goal is to find such an edge. Since (we assume that) $\beta^*(G, R)$ is a simple cycle separating G and R, it follows that the entire ∂h_1 (resp., ∂h_2) is contained in green (resp., red) cells of VD*(S). Hence the first edge of $\pi^*(h_1^*, h_2^*)$ is green, and the last edge of $\pi^*(h_1^*, h_2^*)$ is red. It follows that $\pi^*(h_1^*, h_2^*)$ contains a vertex x^* such that the two edges of $\pi^*(h_1^*, h_2^*)$ incident to x^* are neither both green nor both red. Therefore, the primal face x corresponding to x^* has incident primal vertices both in green and red cells of VD(S), so some edge (in fact, at least two edges) incident to x^* is an edge of $\beta^*(G, R)$. We first find such a vertex x^* by binary search, and then find an incident edge of $\beta^*(G, R)$ by binary search as follows.

Consider a candidate dual vertex x^* of $\pi^*(h_1^*, h_2^*)$. Denote the dual edges to the two edges of $\pi^*(h_1^*, h_2^*)$ incident to x^* by x_1y_1 and x_2y_2 . See Figure 13. We find by "brute force" the Voronoi cells to which the four primal vertices x_1, x_2, y_1, y_2 belong (i.e., by comparing the distances from each of these primal vertices to all sites in S). If not all four vertices belong to cells of the same color, the binary search is done. If all four vertices are in green (resp. red) cells we continue the search in the subpath of $\pi^*(h_1^*, h_2^*)$ between x^* and h_2^* (resp. between h_1^* and x^*). This binary search takes $O(|S| \log n) = \tilde{O}(|S|)$ time.

After identifying a vertex x^* we need to identify an edge of $\beta^*(G, R)$ incident to x^* . Since, by Lemma 4.3, the degree of x^* in $\beta^*(G, R)$ is 2, the primal vertices on the boundary of the primal face x dual to x^* can be partitioned into two maximal sets of consecutive vertices, such that all the vertices in one set are in green Voronoi cells in VD(S), and those in the other set are in red

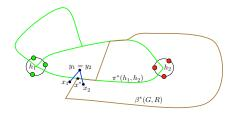


Figure 13: Illustration of Case 1. The diagram $VD^*(G)$ is shown in green. The bisector $\beta^*(G, R)$ is brown. In this example, x_1 and x_2 are in green cells of $VD^*(G \cup R)$, and $y_1 = y_2$ is in a red cell.

cells. Since we have already located a vertex in each set, the two edges of $\beta^*(G, R)$ incident to x^* can be found by binary search, where at each step of the binary search we consider a single edge e on the boundary of the face x, and identify, by "brute force", the Voronoi cells in VD(S) to which the two endpoints of e belong. This binary search also takes $O(|S| \log n) = \tilde{O}(|S|)$ time.

Case 2: The hole h_2 is contained in a single cell of $VD^*(G)$ and the hole h_1 is contained in a single cell of $VD^*(R)$ (that is, no edge of $VD^*(G)$ (resp., $VD^*(R)$) crosses any of ∂h_2 (resp., ∂h_1)). Let g be the green site such that all the vertices of ∂h_2 lie in Vor(g) in VD(G), and let r be the red site such that all the vertices of ∂h_1 lie in Vor(r) in VD(R). We use Theorem 5.2 to compute the trichromatic vertices of $VD^*(g, r, R \setminus r)$ and of $VD^*(r, g, G \setminus g)$. The requirements for applying the theorem are satisfied for the same reasons as in the single hole case. There are two subcases depending on whether any trichromatic vertices were found in any of these two applications of Theorem 5.2.

Subcase 2(a): If no trichromatic vertices were found, then either (i) $\beta^*(g,r)$ is empty, or (ii) the boundary of $Vor^*(r)$ in $VD^*(R)$ is disjoint from the boundary of $Vor^*(g)$ in $VD^*(G)$, and the bisector $\beta^*(g,r)$ separates these two boundaries. See Figure 14. In case (i), suppose, without loss of generality, that $\beta^*(g,r)$ is empty because $\omega(g) + d_P(g,r) < \omega(r)$. Since we assumed that $\beta^*(G,R)$ does not intersect h_2 , it must be that, for every site $r' \in R$, $\omega(g) + d_P(g,r') < \omega(r')$. Therefore, in this case, $VD^*(S) = VD^*(G)$. In case (ii), $\beta^*(G,R)$ is the bisector $\beta^*(g,r)$.

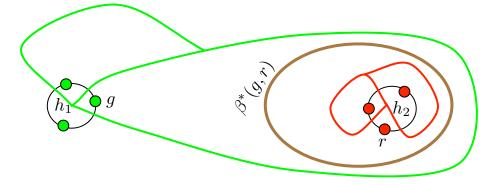


Figure 14: Ilustration of Subcase 2(a).ii. The diagram $VD^*(G)$ is shown in green. The diagram $VD^*(R)$ is shown in red. The bisector $\beta^*(g,r)$ is brown. In this example, $\beta^*(g,r) = \beta^*(G,R)$.

Subcase 2(b): Otherwise, at least one of the trichromatic vertices of $VD^*(g, r, R \setminus r)$ and of

VD* $(r, g, G \setminus g)$ must be a vertex of $\beta^*(G, R)$. To see this consider a curve π^* in the dual connecting h_1^* and h_2^* that lies inside or on the boundary of both Vor*(g) in VD*(G) and Vor*(r) in VD*(R). Since the bisector $\beta^*(r, g)$ separates h_1 from h_2 , it must cross π^* at some vertex x^* . Follow $\beta^*(r, g)$ from x^* until it first intersects a Voronoi edge of either Vor*(g) or Vor*(r) at some dual vertex y^* . Note that y^* is a trichromatic vertex of either VD* $(g, r, R \setminus r)$ or VD* $(r, g, G \setminus g)$. It follows that the portion of $\beta^*(r, g)$ between x^* and y^* is a portion of $\beta^*(G, R)$, and that y^* is a dual vertex on $\beta^*(R, G)$. See Figure 15. If y^* is not a hole, we can find which of the 3 incident edges belongs to $\beta^*(G, R)$ by "brute force". If y^* is a hole then one of the two edges of $\beta^*(g, r)$ incident to y^* is also an edge of $\beta^*(G, R)$. Since the edges of $\beta^*(g, r)$ incident to each hole were stored when $\beta^*(g, r)$ was constructed by the sweeping algorithm at preprocessing, we can access each of them and check which is an edge of $\beta^*(G, R)$ by "brute force".

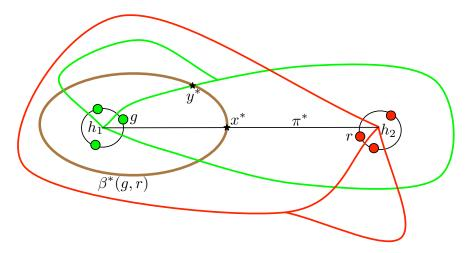


Figure 15: Ilustration of Subcase 2(b). The diagram $VD^*(G)$ is shown in green. The diagram $VD^*(R)$ is shown in red. The bisector $\beta^*(g,r)$ is brown.

Once we have computed $\beta^*(G, R)$, we paste it with the appropriate portions of $VD^*(G)$ and $VD^*(R)$, to obtain $VD^*(S)$, in a straightforward manner as we combined $\beta^*(G, R)$ with $VD^*(G)$ and $VD^*(R)$ in Section 6.1.

6.3 Three holes

The next stage is to compute all the O(1) "trichromatic" Voronoi diagrams, where each such diagram is of the form $\mathrm{VD}^*(S_i \cup S_j \cup S_k)$, for distinct indices $1 \leq i < j < k \leq t$, where S_i (resp., S_j , S_k) consists of all the sites on the boundary of *i*-th hole (resp., *j*-th hole, *k*-th hole) of P. Extending Lemma 2.4, we get the following interesting property.

Lemma 6.2. Let S, S', S'' be three subsets of sites, each appearing consecutively on the boundary of a single hole of P (when the holes are not distinct, the corresponding subsets are assumed to be separated along the common hole boundary). Then there are at most two trichromatic Voronoi vertices in $VD^*(S \cup S' \cup S'')$. That is, there are at most two faces of P for which there exist sites $u \in S$, $v \in S'$, and $w \in S''$, such that each of the cells Vor(u), Vor(v), Vor(w) contains a single vertex of f.

Proof. The proof proceeds essentially as in the proof of Lemma 2.4, by showing that the existence of three trichromatic vertices would lead to an impossible plane drawing of $K_{3,3}$. Here one set of

vertices are points inside the faces dual to the vertices, and another set are points inside the holes whose boundaries contain the sets S, S', S''. (When the holes are not distinct, we draw a separate point inside the hole for each subset along its boundary; the fact that these subsets are separated allows us to embed the relevant edges in a crossing-free manner.)

Fix three distinct holes, call them h_1 , h_2 , h_3 , and let S_1 , S_2 , S_3 be the respective subsets of sites, such that S_i lies on ∂h_i , for i=1,2,3. The preceding procedure has already computed the three bichromatic diagrams $VD^*(S_1 \cup S_2)$, $VD^*(S_1 \cup S_3)$, and $VD^*(S_2 \cup S_3)$. We now want to merge them into the trichromatic diagram $VD^*(S_1 \cup S_2 \cup S_3)$.

We take each bichromatic bisector of the form $\beta^*(u,v)$, for $u \in S_1$ and $v \in S_2$, that contains a Voronoi edge in $VD^*(S_1 \cup S_2)$, and note that there are only $O(|S_1| + |S_2|) = O(|S|)$ such bisectors. For each such bisector $\beta^*(u,v)$, we take the Voronoi cell $Vor^*(u)$ in $VD^*(S_1 \cup S_3)$ (assuming it is not empty), and denote it for specificity as $Vor_{13}^*(u)$. Let $W_{13}(u)$ be the set of all sites $w \in S_3$ such that there is a segment of the bisector $\beta^*(u, w)$ in $\operatorname{Vor}_{13}^*(u)$. We would like to find trichromatic vertices of $VD^*(v, u, W_{13}(u))$ that lie on an edge of $Vor_{13}^*(u)$. Such vertices are trichromatic vertices of VD* $(S_1 \cup S_2 \cup S_3)$. To find such vertices we would like to apply Theorem 5.2 to v, u, and $W_{13}(u)$. Requirement (ii) in the statement of Theorem 5.2 is satisfied as argued in the single hole case. Requirement (iii) might not be satisfied because $\beta^*(u, W_{13}(u))$ might not be fully represented in $VD^*(S_1 \cup S_3)$ ($Vor_{13}^*(u)$ contains parts of $\beta^*(u, W_{13}(u))$, but might also contain segments of bisectors between u and other sites in S_1). To satisfy requirement (iii) we compute $Vor^*(\{u\} \cup W_{13}(u))$ (this is a diagram involving sites on just two holes so we can use the algorithm in Section 6.2). This takes $O(|Vor_{13}^*(u)|)$ time. The boundary of the Voronoi cell of u in this diagram is the bisector $\beta^*(u, W_{13}(u))$. We can therefore apply Theorem 5.2 to v, u, and $W_{13}(u)$ in O(1) time. If we get two trichromatic vertices, we test each of them to see whether it lies on a Voronoi edge (edges) of $Vor_{13}^*(u)$. Each such vertex is a Voronoi vertex of $VD^*(S_1 \cup S_2 \cup S_3)$, as is easily verified, and otherwise it is not.

By checking all bisectors $\beta^*(u, v)$ that contain a Voronoi edge in $\mathrm{VD}^*(S_1 \cup S_2)$ we find the zero, one or two trichromatic vertices of $\mathrm{VD}^*(S_1 \cup S_2 \cup S_3)$. Constructing $\mathrm{VD}^*(S_1 \cup S_2 \cup S_3)$ is now done in a similar manner to the wrap-up stage in the single hole case, as follows. Assume first that two trichromatic vertices u^* and v^* were found. Consider $\beta^*(S_1, S_2)$. Recall that it is represented as a binary search tree over segments of bisectors of the form $\beta^*(u_i, v_j)$ for $u_i \in S_1, v_j \in S_2$. Both u^* and v^* are vertices on $\beta^*(S_1, S_2)$. We cut $\beta^*(S_1, S_2)$ at u^* and v^* , and keep just the subpath β^*_{12} of $\beta^*(S_1, S_2)$ that belongs to $\mathrm{VD}^*(S_1 \cup S_2 \cup S_3)$. In a similar manner we obtain the subpaths β^*_{13} of $\beta^*(S_1, S_3)$ and β^*_{23} of $\beta^*(S_2, S_3)$ that belong to $\mathrm{VD}^*(S_1 \cup S_2 \cup S_3)$. The concatenation of β^*_{12} and β^*_{13} is the cycle forming the boundary of the Voronoi cell of S_1 in $\mathrm{VD}^*(S_1 \cup S_2 \cup S_3)$. We therefore cut the DCEL representation of $\mathrm{VD}^*(S_1)$ along the concatenation of β^*_{12} and β^*_{13} and keep just the side that corresponds to the Voronoi cell of S_1 in $\mathrm{VD}^*(S_1 \cup S_2 \cup S_3)$. In a similar manner we obtain the DCEL representation of the the Voronoi cells of S_2 and of S_3 in $\mathrm{VD}^*(S_1 \cup S_2 \cup S_3)$. We then paste the three cells into the DCEL representation of $\mathrm{VD}^*(S_1 \cup S_2 \cup S_3)$ by identifying their common boundaries along $\beta^*_{12}, \beta^*_{13}$ and β^*_{23} .

The degenerate cases of a single or no trichromatic vertex in $VD^*(S_1 \cup S_2 \cup S_3)$ are similar to the case of two trichromatic vertices.

The total time to handle each site $u \in S_1$ is $\tilde{O}(|Vor_{13}(u)| + |Vor_{12}(u)|)$. The first term is for computing $\beta^*(u, W_{13}(u))$, and the second term accounts for all the applications of Theorem 5.2 involving u. Summing over all $u \in S_1$ we get $\tilde{O}(|S_1| + |S_2| + |S_3|)$. This completes the description of the construction of $VD(S_1 \cup S_2 \cup S_3)$ for the sites on a fixed triple of holes. We repeat this for all (the constant number of) such triples, and obtain all the trichromatic diagrams. It follows from the analysis presented above that the overall running time of the constructions is $\tilde{O}(|S|)$.

6.4 Handling multiple holes

The procedures presented so far construct all the trichromatic Voronoi diagrams, namely all the diagrams of the form $VD^*(S_i \cup S_j \cup S_k)$, for distinct indices $1 \le i < j < k \le t$, where S_i (resp., S_j , S_k) consists of all the sites on the boundary of the *i*-th hole (resp., *j*-th hole, *k*-th hole) of P. The final step in the construction, presented in this subsection, produces the overall diagram, of the entire set S, from these partial diagrams. (We assume here that there are at least four holes, otherwise this stage is not needed.)

Clearly, every Voronoi vertex in $VD^*(S)$ is also a Voronoi vertex in some trichromatic diagram, so the set of all the trichromatic vertices, over all the $\binom{t}{3}$ triples of holes, is a superset of the actual vertices of $VD^*(S)$. (To be precise, these sets also include "monochromatic" and "bichromatic" vertices, determined by sites that belong to just one hole or to two holes.) To find the real final Voronoi vertices and edges, we proceed as follows.

For each bisector $\beta^*(u, v)$, say, with $u \in S_1$ and $v \in S_2$, where S_1 and S_2 are the subsets of sites on the boundaries of two fixed respective holes h_1 , h_2 , we mark along $\beta^*(u, v)$ all the Voronoi edges and vertices that show up in any of the trichromatic diagrams $\mathrm{VD}^*(S_1 \cup S_2 \cup S_k)$, for $k = 3, \ldots, t$. We sort the resulting vertices in their order along $\beta^*(u, v)$, and thereby obtain a partition of $\beta^*(u, v)$ into "atomic" intervals, each delimited by two consecutive (real or fake) vertices.

We then count, for each atomic interval I, in how many trichromatic diagrams it is contained in a Voronoi edge (of that diagram). This is easy to do by computing this number for some initial interval in brute force (which takes $\tilde{O}(1)$ time), and then by updating the count by ± 1 as we move from one atomic interval to the next one.

As is clear from the construction, the portions of $\beta^*(u,v)$ that are Voronoi edges in the full diagram $VD^*(S)$ are precisely those that are covered by exactly t-2 trichromatic Voronoi edges if $i \neq j$, or by t-1 edges if i = j. (This is the number of possible indices $k \neq i, j$ in each of these cases.)

We can therefore identify in this manner all the true Voronoi edges along each bisector, and also the true Voronoi vertices (which are the endpoints of the true edges). Each true vertex arises in this manner three times. By matching these three occurrences, we can "stitch" together the edges and vertices of $VD^*(S)$ into a single planar graph that represents the diagram. It is also easy to augment this graph in situations where the diagram is not connected, using standard features of the DCEL data structure [12].

7 Preprocessing for max queries

In this section we establish the last part (item (ii)) of Theorem 1.1. Recall that P contains r vertices and a set S of b sites. We wish to preprocess P (independently of any weight assignment to the sites) in $\tilde{O}(rb^2)$ time, so that, given the cell $\mathrm{Vor}^*(v)$ of a site v, we can return the vertex $w \in \mathrm{Vor}(v)$ maximizing d(v,w) in time that is linear (up to polylogarithmic factors) in the number of Voronoi vertices of $\mathrm{Vor}^*(v)$. Cabello described a similar mechanism, but since in his Voronoi diagrams the sites are on a single hole, $\mathrm{VD}^*(S)$ is connected, so the boundary of each Voronoi region is a single cycle. As our treatment is more general, we need to handle the case of sites on multiple holes, where the boundary of Voronoi cells might consist of multiple cycles. Our approach for the single hole case is essentially that of Cabello, although our presentation is different. We then extend the technique to handle sites on multiple holes.

Let T be the shortest-path tree rooted at v in P and let T^* be the cotree of T. (That is, T^* is the tree whose edges are the duals of the edges which are not in T.) Let h_{∞} be the hole such that

 $v \in \partial h_{\infty}$, and let h_{∞}^* be the vertex dual to h_{∞} . We root T^* at h_{∞}^* and when we refer to an edge $f^*g^* \in T^*$ then f^* is the parent of g^* in T^* (i.e., f^* is closer to h_{∞}^* than g^*).

We label the vertices of P according to their distance (in P) from v and we label each face f (and its corresponding dual vertex f^*) that is not a hole of P with the maximum label of a vertex incident to f. Note that the trees T, T^* and the labels can be easily computed and stored in $\tilde{O}(rb)$ time

We will use the following properties of the boundary of the Voronoi cell of v in any Voronoi diagram VD(S) in P.

Lemma 7.1. The boundary of $Vor^*(v)$ is a set C^* of at most t vertex-disjoint non-self-crossing cycles, where t is the number of holes of P.

Proof. Add an artificial vertex x_h in each hole h of P, and artificial infinite-length edges connecting x_h to every vertex of h. The resulting piece P' has no holes. We consider x_h to belong to Vor(v) in VD(S) if and only if all vertices of h belong to Vor(v). It follows that $P' \setminus Vor(v)$ has at most t connected components. Hence, by the duality of cuts and cycles in planar graphs (see, e.g., [44]), the boundary of $Vor^*(v)$ is a set C^* of at most t mutually non-crossing simple cycles in P'^* . Since deleting the artificial edges is equivalent to contracting the duals of the artificial edges, C^* becomes a set of at most t mutually non-crossing non-self-crossing cycles in P^* . Since no two cycles cross, if any two cycles share a vertex, they can be combined into a single non-self-crossing cycle. \square

We assume that \mathcal{C}^* contains a cycle C_0^* through h_∞^* that encloses all the other cycles in \mathcal{C}^* . See Figures 16, 17. (If there is no such cycle then we add a dummy cycle enclosing all other cycles, which is a self loop through h_∞^* .) Furthermore, since $\operatorname{Vor}(v)$ is connected, no cycle $C_1^* \in \mathcal{C}^* \setminus \{C_0^*\}$ is enclosed by a cycle $C_2^* \in \mathcal{C}^* \setminus \{C_0^*\}$.

Our goal is to report the maximum label of a vertex that is enclosed by C_0^* and not enclosed by any $C^* \in \mathcal{C}^* \setminus \{C_0^*\}$.

We say that a face f of P belongs to Vor(v) if all vertices of f belong to Vor(v). Let C^* be a cycle in C^* . We say that an arc f^*g^* of T^* penetrates $Vor^*(v)$ at C^* (or, in short, penetrates at C^*) if the face f does not belongs to C^* and the face g belongs to Vor(v). We say that an arc f^*g^* of T^* exits $Vor^*(v)$ at C^* if the face g belongs to C^* and the face f belongs to Vor(v).

Lemma 7.2. Every root-to-leaf path in T^* contains at most one arc penetrating at C_0^* and no arc exiting at C_0^* .

Proof. Clearly, for a root-to-leaf path of T^* to contain two arcs penetrating at C_0^* , there must be an arc between them on the path that exits at C_0^* . It therefore suffices to show there are no exiting arcs. Since the root h_{∞}^* is not strictly enclosed by C_0^* , any root-to-leaf path of T^* must penetrate at C_0^* before exiting at C_0^* . Suppose for the sake of contradiction that $f_0^*g_0^*$ is a penetrating arc and $f_1^*g_1^*$ is its descendant exiting arc. Consider the cycle formed by the f_0^* -to- g_1^* path in T^* and a f_0^* -to- g_1^* subpath of C_0^* . This cycle partitions Vor(v) into two nonempty regions which gives a contradiction since T does not cross T^* , but the subtree of T spanning Vor(v) is connected.

To simplify the presentation we first assume that C_0^* is the only cycle in \mathcal{C}^* (this is the case, for example, when all the sites are on a single hole). We will remove this assumption later. Each vertex $u \in \text{Vor}(v)$ is either adjacent to an arc of C_0^* or to a face f which is strictly enclosed by C_0^* . By Lemma 7.2, for any penetrating arc $f^*g^* \in T^*$, the subtree of T^* rooted at g^* consists only of faces (of P, i.e., vertices of P^*) strictly enclosed by C_0^* . Conversely, since the root of T^* is not strictly enclosed by C_0^* , every face which is strictly enclosed by C_0^* belongs to the subtree of g^* for some penetrating arc $f^*g^* \in T^*$. It follows that it suffices to find the maximum label among the

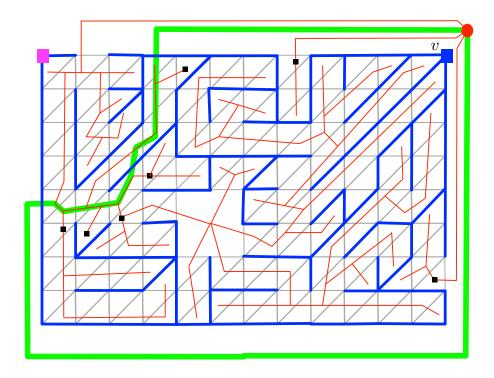


Figure 16: A graph with two holes. Two sites are shown, both on the external hole (blue and pink squares). The site on the upper right corner is v. In this example, $Vor^*(v)$ (green) consists of one simple cycle that goes through the infinite face. T is shown in blue and T^* in red. Heads of arcs penetrating at C_0^* are indicated by black squares.

labels of the (primal) vertices of Vor(v) adjacent to arcs of C_0^* and of the labels of the dual vertices in each of the subtrees of T^* rooted at an arc penetrating at C_0^* .

Preprocessing. For each node $g^* \in T^*$ we compute the maximum label of a node in the subtree of g^* in T^* (denoted by $T_{g^*}^*$). Then, we extend the computation of the persistent binary search trees representing the bisectors $\beta^*(v,w)$ (see Section 3) to store, with each dual vertex f^* on a bisector $\beta^*(v,w)$ that is not a hole, a value $\ell(f^*)$, defined as follows. Let g^* be the neighbor of f^* that does not belong to $\beta^*(v,w)$ (recall that f^* has exactly three incident arcs, two of which belong to $\beta^*(v,w)$). If the arc f^*g^* is an arc of T^* that penetrates $\beta^*(v,w)$ (i.e., if f^* is on $\beta^*(v,w)$ and g^* belongs to Vor(v) in $VD(\{v,w\})$), we set $\ell(f^*)$ to the maximum label of a node in $T_{g^*}^*$. Otherwise we set $\ell(f^*)$ to 0. Next, with each arc e^* of $\beta^*(v,w)$ we store a value $\ell(e^*)$ which is equal to the label of the endpoint of the primal arc e that is closer to v. In addition, we store at the nodes of the binary search tree representing each bisector $\beta^*(v,w)$, the maximum of the $\ell(\cdot)$ values of the arcs and vertices in its subtree (of the binary search tree). This allows us to compute the maximum value of a node in a segment of $\beta^*(v,w)$ in logarithmic time. In addition, we construct a data structure for range maximum queries (RMQ) for the arcs incident to h_∞^* in their cyclic order around h_∞ , where the value $\ell(h_\infty^*g^*)$ of each arc $h_\infty^*g^*$ is defined to be the maximum label of a

vertex of $T_{g^*}^*$. All these additions to the preprocessing can be done within the $O(rb^2)$ time to compute the bisectors in Theorem 3.2.

Query. For the query, we are given the representation of C_0^* as a sequence of segments of bisectors $\beta^*(v,\cdot)$, and we need to report the maximum label of a vertex in $\operatorname{Vor}(v)$. We query each segment γ^* of a bisector on C_0^* for the maximum value of $\ell(f^*)$ and $\ell(e^*)$ among the interior vertices f^* and the arcs of γ^* , respectively. This takes $O(\log r)$ time per segment. In addition, for each two consecutive segments with a shared dual vertex f^* , we check whether the arc f^*g^* incident to f^* but not on C_0^* belongs to T^* and penetrates at C_0^* . If so, we take the maximum label of a node in $T_{g^*}^*$ as a candidate value for the maximum distance as well. The reason endpoints of segments are treated differently than interior vertices of a segment is that at an interior vertex f^* , the two arcs of the bisector incident to f^* are also arcs of C_0^* , whereas when f^* is the meeting point of two segments of two distinct bisectors this is not the case. Finally, if $g^*h_\infty^*$ and $h_\infty^*g'^*$ are two consecutive arcs of C_0^* incident to h_∞^* , we query the RMQ data structure of h_∞^* for the maximum value associated with the arcs (strictly) between $h_\infty^*g^*$ and $h_\infty^*g'^*$ in the cyclic order around h_∞^* that are enclosed by C_0^* . The desired maximum value is the largest among all these candidate values.

7.1 Working with multiple cycles

We now remove the assumption C^* consists of just C_0 . The challenge in this case is that a branch of T^* that penetrates C_0^* may go in and out of $Vor^*(v)$ through other cycles in C^* . We show, however, that because the sites lie on a constant number of holes, there is a constant number of problematic branches of T^* and we can handle them with a special data structure. Recall that we would like to report the maximum label of a (primal) vertex strictly enclosed by C_0^* but not enclosed by any $C^* \in C^* \setminus \{C_0^*\}$.

Consider traversing a root-to-leaf path Q in T^* . It starts with a prefix of faces that are not strictly enclosed by C_0^* , followed by an arc f^*g^* that penetrates $\mathrm{Vor}^*(v)$ at C_0^* . By Lemma 7.2, the suffix of Q starting at g^* is strictly enclosed by C_0^* . This suffix of Q is not enclosed by any other cycle in C^* until it uses an arc that exits $\mathrm{Vor}^*(v)$ at some $C^* \in C^*$. From that point on it is enclosed by C^* until it encounters an arc that penetrates at C^* , and so on. Therefore, we would like to report the maximum in any subtree rooted at g^* for any penetrating arc f^*g^* (at any $C^* \in C^*$), but remove from each such subtree the subtrees rooted at g^* for any exiting arc f^*g^* . The next two lemmas characterize the exiting arcs.

Lemma 7.3. For every cycle $C^* \in \mathcal{C} \setminus C_0^*$ there is exactly one arc of T^* that exits at C^* .

Proof. Since T^* is a spanning tree there is at least one such arc. Assume there are two arcs $f_0^*g_0^*, f_1^*g_1^*$ exiting at C^* . The cycle formed by one of the portions of C^* between g_0^*, g_1^* and the unique g_0^* -to- g_1^* path in T^* (not necessarily directed) partitions Vor(v) into two nonempty regions. A contradiction arises since T does not cross T^* , but the subtree of T spanning Vor(v) is connected.

Corollary 7.4. Let $h \neq h_{\infty}$ be a hole, and suppose that there is a cycle $C^* \in C^* \setminus C_0^*$ that either strictly encloses h^* or goes through h^* . Then the unique arc of T^* that exits at C^* is on the path from h_{∞}^* to h^* in T^* .

Proof. Observe that since $h^* \neq h_{\infty}^*$ is on C^* or strictly enclosed by C^* then, by definition of the boundary cycle C^* , the hole h does not belong to Vor(v). Therefore, the path in T^* from h_{∞}^* to h^* must exit $Vor^*(v)$ at C^* to get to h^* . By Lemma 7.3, this is the unique arc exiting at C^* .

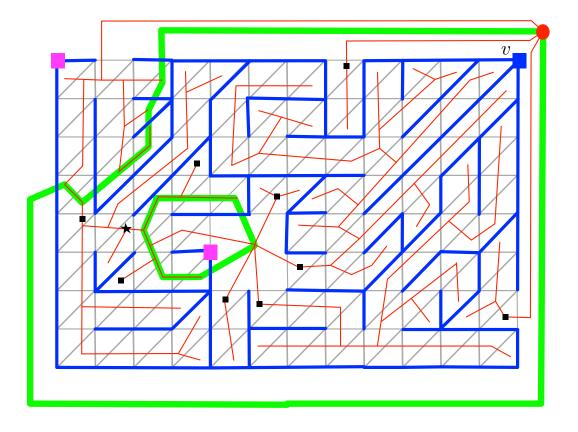


Figure 17: A graph with two holes. Three sites are shown (blue and pink squares), two on the external hole and one on the inner hole. The blue site on the upper right corner is v. In this example, $Vor^*(v)$ (green) consists of two cycles. T is shown in blue and T^* in red. Heads of arcs penetrating $Vor^*(v)$ are indicated by black squares. The tail of an arc exiting $Vor^*(v)$ is indicated by a black star.

Preprocessing (with multiple holes). For every hole $h \in \mathcal{H}$, let $T^*[h^*]$ denote the path from h_{∞}^* to h^* (the vertex dual to h) in T^* . Consider the subtree $T_{\mathcal{H}}^*$ of T^* which is the union of the paths $T^*[h^*]$ over all holes $h \in \mathcal{H}$.

We construct a data structure that can answer the following queries on $T^*_{\mathcal{H}}$. Given dual vertices $v^*_1, v^*_2, \dots v^*_k$ in $T^*_{\mathcal{H}}$ (where $k \leq t$) such that v^*_1 is an ancestor of all the other v^*_i 's, return the maximum label of a vertex in $T^*_{v^*_1} \setminus \bigcup_i T^*_{v^*_i}$. We obtain this data structure by contracting all the arcs of $T^* \setminus T^*_{\mathcal{H}}$ into their ancestors in $T^*_{\mathcal{H}}$, keeping in each vertex v^* of $T^*_{\mathcal{H}}$ the maximum label of a vertex in the subgraph contracted to v^* . We then represent $T^*_{\mathcal{H}}$ (with these maxima as the vertex values) by an Euler tour tree [39]. We can construct this data structure within the $\tilde{O}(r)$ time that it takes to compute T^* .

At the vertices f^* of the bisectors $\beta^*(v,w)$ we store the labels $\ell(f^*)$ which are defined as before

with the difference that we set $\ell(f^*) = 0$ if the penetrating arc f^*g^* is in $T^*_{\mathcal{H}}$ (in the query, these arcs will be taken into account separately). We also store, for each vertex $f^* \in \beta^*(v, w)$, which does not correspond to a hole, a boolean flag $b(f^*)$ which is 1, if the arc e^* incident to f^* that is not an arc of $\beta^*(v, w)$, belongs to $T^*_{\mathcal{H}}$ and e^* has one endpoint on $\beta^*(v, w)$ and the other endpoint belongs to Vor(v) in VD(v, w) (i.e., e^* either penetrates or exits Vor(v) at $\beta^*(v, w)$. We maintain these flags so that we can list all such dual vertices in any segment of $\beta^*(v, w)$ in $O(\log r)$ time per dual vertex.

Finally, we maintain an RMQ data structure over the arcs of each hole h in their cyclic order around h. The value $\ell(h^*g^*)$ of each arc h^*g^* is defined to be the maximum label of a vertex in T_g^* if $h^*g^* \in T^* \setminus T_{\mathcal{H}}^*$ and 0 otherwise. We also store with h^* the indices of the (constant number of) arcs of $T_{\mathcal{H}}^*$ that are incident to h^* .

Query (with multiple holes). We traverse the cycles $C^* \in \mathcal{C}^*$. For each cycle C^* , we query the representation of each segment γ^* of a bisector $\beta^*(v,\cdot)$ in C^* and find the maximum value of $\ell(f^*)$ over all interior vertices $f^* \in \gamma^*$ and arcs $e^* \in \gamma^*$. This takes $O(\log r)$ time per segment. The maximum in each segment is a candidate for the maximum distance from v to a vertex in Vor(v). In addition, for each pair of consecutive segments with a common dual vertex f^* , we check whether the third arc f^*g^* belongs to $T^* \setminus T^*_{\mathcal{H}}$ and penetrates at C^* . If so, we consider the maximum label in T^*_g as a candidate for the maximum as well. Finally, for each hole h that C^* crosses we identify the pair of consecutive arcs g^*h^* and $h^*g'^*$ of C^* which are incident to h^* , and we query the RMQ of h^* for the maximum value associated with the arcs which are between g^*h^* and $h^*g'^*$ in the cyclic order of the arcs around h^* and inside $Vor^*(v)$. We pick the largest among all these candidates as a candidate for the maximum distance as well.

It remains to handle vertices of C^* that belong to $T^*_{\mathcal{H}}$. For this we collect a set X of arcs while traversing the cycles in C^* as follows. For each dual vertex f^* such that the flag $b(f^*)$ is 1 we put the arc f^*g^* incident to f^* which is not in C^* in X. From the definition of the flags, the arcs in X are in $T^*_{\mathcal{H}}$. Note that each arc $f^*g^* \in X$ either penetrates or exits a cycle $C^* \in C^*$, and furthermore there can be multiple penetrating arcs collected at the same cycle C^* . For each hole h such that h^* is in some cycle C^* we add to X the arcs of $T^*_{\mathcal{H}}$ incident to h^* (and in Vor(v)).

If we consider all the arcs in X on a root-to-leaf path in $T_{\mathcal{H}}^*$, they must alternate between penetrating and exiting, with the first such arc penetrating, and the last such arc exiting. Since there are O(1) leaves in $T_{\mathcal{H}}^*$ and also O(1) collected arcs that exit, we have that |X| = O(1). We then use the Euler tour tree data structure for $T_{\mathcal{H}}^*$ to retrieve the contribution of each subtree of T^* rooted at the vertex internal to $Vor^*(v)$ of each penetrating arc of X. Let v_1^* be an endpoint, internal to $Vor^*(v)$, of a penetrating arc in X. We identify all the exiting arcs e^* in X which are descendants of v_1^* , such that the v_1^* -to- e^* path in $T_{\mathcal{H}}^*$ contains no other arc of X. Let $v_2^*, \ldots, v_i^* \in X$ be the endpoints, internal to $Vor^*(v)$, of these exiting arcs. We query the Euler tour data structure for $T_{\mathcal{H}}^*$ with $v_1^*, v_2^*, \dots, v_j^*$ and take the returned value as another candidate for the maximum distance. Specifically, we identify the queries to the Euler tour data structure for $T_{\mathcal{H}}^*$ as follows. Let X' be the set of endpoints, internal to $Vor^*(v)$, of the arcs in X. We define the depth of a vertex $g^* \in X'$ to be the number of vertices in X' that are proper ancestors of g^* in $T_{\mathcal{H}}^*$. Note that vertices at even depth are endpoints of penetrating arcs, and vertices at odd depths are endpoints of exiting arcs. For every i and for every $g^* \in X$ of depth 2i, we query the Euler tour data structure for $T_{\mathcal{H}}^*$ with $v_1^* = g^*$, and $v_2^*, v_3^*, \dots, v_i^*$ the descendants of g^* in $T_{\mathcal{H}}^*$ that belong to X' and have depth 2i+1. Since |X| = O(1), we perform a constant number of queries, and, can compute the appropriate vertices for each query in O(1) time. See Figure 18 for an illustration.

We have thus established the following towards the proof of Theorem 1.1.

Theorem 7.5. Consider the settings of Theorem 1.1. One can preprocess P in $\tilde{O}(rb^2)$ time so

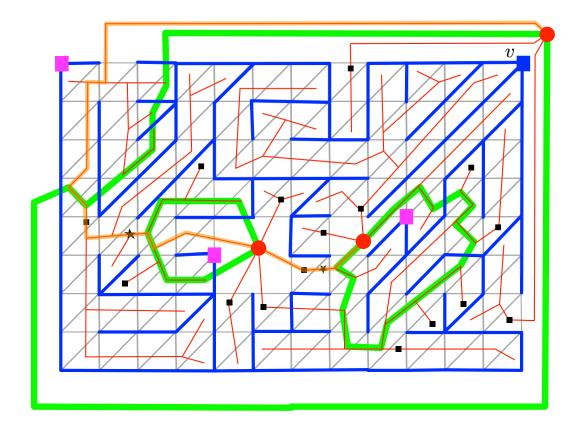


Figure 18: A graph with three holes (red circles). Four sites are shown (blue and pink squares), two on the external hole and one on each of the inner holes. The blue site on the upper right corner is v. In this example, $\operatorname{Vor}^*(v)$ (green) consists of three cycles. T is shown in blue and T^* in red. The tree $T^*_{\mathcal{H}}$ (a path in this example) is highlighted in orange. Heads of arcs penetrating $\operatorname{Vor}^*(v)$ are indicated by black squares. The tail of an arc exiting $\operatorname{Vor}^*(v)$ is indicated by a black star. The set X consists the two dual vertices marked by a black square in $T^*_{\mathcal{H}}$, and the two dual vertices marked by a black star in $T^*_{\mathcal{H}}$. These are the endpoints of penetrating and exiting arcs that belong to $T^*_{\mathcal{H}}$. Observe that for any penetrating arc e^* not in $T^*_{\mathcal{H}}$, the entire subtree of e^* in T^* is in $\operatorname{Vor}(v)$. Candidates from these subtrees of T^* are accounted for as in the single cycle case. For the penetrating arc e^* in $T^*_{\mathcal{H}}$ only the portion of the subtree of e^* that is not in the subtree of any of the following exiting arc in $T^*_{\mathcal{H}}$ is in $\operatorname{Vor}(v)$. Candidates from this portion are accounted for by querying the tree $T^*_{\mathcal{H}}$.

that, for any site $u \in S$, the maximum distance from u to a vertex in Vor(u) in $VD(S, \omega)$ can be retrieved in $\tilde{O}(|\partial Vor(u)|)$ time, where $|\partial Vor(u)|$ denotes the complexity of Vor(u).

References

[1] A. Abboud and S. Dahlgaard. Popular conjectures as a barrier for dynamic planar graph algorithms. In *FOCS*, pages 476–486, 2016.

- [2] A. Abboud, F. Grandoni, and V. Vassilevska Williams Williams. Subcubic equivalences between graph centrality problems, APSP and diameter. In *SODA*, pages 1681–1697, 2015.
- [3] A. Abboud and K. Lewi. Exact weight subgraphs and the k-SUM conjecture. In *ICALP*, pages 1–12, 2013.
- [4] A. Abboud and V. Vassilevska Williams. Popular conjectures imply strong lower bounds for dynamic problems. In *FOCS*, pages 434–443, 2014.
- [5] A. Abboud, V. Vassilevska Williams, and J. R. Wang. Approximation and fixed parameter subquadratic algorithms for radius and diameter in sparse graphs. In SODA, pages 377–391, 2016.
- [6] A. Abboud, V. Vassilevska Williams, and H. Yu. Matching triangles and basing hardness on an extremely popular conjecture. In *STOC*, pages 41–50, 2015.
- [7] A. Aggarwal, M. M. Klawe, S. Moran, P. Shor, and R. Wilber. Geometric applications of a matrix-searching algorithm. *Algorithmica*, 2(1):195–208, 1987.
- [8] F. Aurenhammer. Voronoi diagrams A survey of a fundamental geometric data structure. *ACM Comput. Surv.*, 23(3):345–405, 1991.
- [9] A. Backurs, N. Dikkala, and C. Tzamos. Tight hardness results for maximum weight rectangles. In ICALP, pages 81:1–81:13, 2016.
- [10] A. Backurs and C. Tzamos. Improving Viterbi is hard: Better runtimes imply faster clique algorithms. In *ICML*, pages 311–321, 2017.
- [11] B. Ben-Moshe, B. K. Bhattacharya, Q. Shi, and A. Tamir. Efficient algorithms for center problems in cactus networks. *Theor. Comput. Sci.*, 378(3):237–252, 2007.
- [12] M. de Berg, O. Cheong, M. van Kreveld, and M. Overmars. *Computational Geometry: Algorithms and Applications*. Springer-Verlag, 3rd edition edition, 2008.
- [13] K. Bringmann, P. Gawrychowski, S. Mozes, and O. Weimann. Tree edit distance cannot be computed in strongly subcubic time (unless APSP can). In *SODA*, pages 1190–1206, 2018.
- [14] S. Cabello. Subquadratic algorithms for the diameter and the sum of pairwise distances in planar graphs. In *ACM Trans. Algorithms*, 15(2):21:1–21:38, 2019.
- [15] S. Cabello, E. Chambers, and J. Erickson. Multiple-source shortest paths in embedded graphs. SIAM J. Comput., 42(4):1542–1571, 2013.
- [16] T. M. Chan. All-pairs shortest paths for unweighted undirected graphs in o(mn) time. In SODA, pages 514–523, 2006.
- [17] T. M. Chan. All-pairs shortest paths with real weights in $O(n^3/\log n)$ time. Algorithmica, $50(2):236-243,\ 2008.$
- [18] T. M. Chan. More algorithms for all-pairs shortest paths in weighted graphs. SIAM J. Comput., 39(5):2075–2089, 2010.
- [19] P. Charalampopoulos, P. Gawrychowski, S. Mozes, and O. Weimann. Almost optimal distance oracles for planar graphs. In *STOC*, pages 138–151, 2019.

- [20] V. Chepoi and F. F. Dragan. A linear-time algorithm for finding a central vertex of a chordal graph. In ESA, pages 159–170, 1994.
- [21] V. Chepoi, F. F. Dragan, B. Estellon, M. Habib, and Y. Vaxès. Diameters, centers, and approximating trees of delta-hyperbolic spaces and graphs. In *SoCG*, pages 59–68, 2008.
- [22] V. Chepoi, F. F. Dragan, and Y. Vaxès. Center and diameter problems in plane triangulations and quadrangulations. In *SODA*, pages 346–355, 2002.
- [23] K. Clarkson and P. Shor. Applications of random sampling in computational geometry, II. Discrete & Comput. Geom., 4(5):387–421, 1989.
- [24] V. Cohen-Addad, S. Dahlgaard, and C. Wulff-Nilsen. Fast and compact exact distance oracle for planar graphs. In *FOCS*, pages 962–973, 2017.
- [25] É. Colin de Verdière. Shortest cut graph of a surface with prescribed vertex set. In ESA, pages 100–111, 2010.
- [26] W. Dobosiewicz. A more efficient algorithm for the min-plus multiplication. *International Journal of Computer Mathematics*, 32(1-2):49–60, 1990.
- [27] F. F. Dragan and F. Nicolai. LexBFS-orderings of distance-hereditary graphs with application to the diametral pair problem. *Discrete Applied Mathematics*, 98(3):191–207, 2000.
- [28] D. Eppstein. Subgraph isomorphism in planar graphs and related problems. In *SODA*, pages 632–640, 1995.
- [29] J. Fakcharoenphol and S. Rao. Planar graphs, negative weight edges, shortest paths, and near linear time. J. Comput. Syst. Sci., 72(5):868–889, 2006.
- [30] A. M. Farley and A. Proskurowski. Computation of the center and diameter of outerplanar graphs. *Discrete Applied Mathematics*, 2(3):185–191, 1980.
- [31] R. Floyd. Algorithm 97: Shortest path. Commun. ACM, 5(6):345, 1962.
- [32] G. N. Frederickson. Fast algorithms for shortest paths in planar graphs, with applications. SIAM J. Comput., 16(6):1004–1022, 1987.
- [33] M. Fredman. New bounds on the complexity of the shortest path problem. SIAM J. Comput., 5(1):83–89, 1976.
- [34] P. Gawrychowski, S. Mozes, O. Weimann, and C. Wulff-Nilsen. Better tradeoffs for exact distance oracles in planar graphs. In *SODA*, pages 515–529, 2018.
- [35] Y. Han. Improved algorithm for all pairs shortest paths. *Information Processing Letters*, 91(5):245–250, 2004.
- [36] Y. Han. An $O(n^3(\log \log n/\log n)^{5/4})$ time algorithm for all pairs shortest paths. Algorithmica, 51(4):428–434, 2008.
- [37] Y. Han and T. Takaoka. An $O(n^3 \log \log n / \log^2 n)$ time algorithm for all pairs shortest paths. In SWAT, pages 131–141, 2012.

- [38] D. Hartvigsen and R. Mardon. The all-pairs min cut problem and the minimum cycle basis problem on planar graphs. *Journal of Discrete Mathematics*, 7(3):403–418, 1994.
- [39] M. R. Henzinger and V. King. Maintaining minimum spanning trees in dynamic graphs. *SIAM J. Comput.*, 31(2):364–374, 2001.
- [40] M. R. Henzinger, P. N. Klein, S. Rao, and S. Subramanian. Faster shortest-path algorithms for planar graphs. *Journal of Computer and System Sciences*, 55(1):3–23, 1997.
- [41] J. Hershberger and S. Suri. Matrix searching with the shortest-path metric. SIAM J. Comput., 26(6):1612–1634, 1997.
- [42] T. Husfeldt. Computing graph distances parameterized by treewidth and diameter. In *IPEC*, pages 16:1–16:11, 2016.
- [43] R. Impagliazzo, R. Paturi, and F. Zane. Which problems have strongly exponential complexity? Journal of Computer and System Sciences, 63(4):512–530, 2001.
- [44] P. Klein and S. Mozes. Optimization algorithms for planar graphs. http://planarity.org. Book draft.
- [45] P. N. Klein. Multiple-source shortest paths in planar graphs. In SODA, pages 146–155, 2005.
- [46] P. N. Klein, S. Mozes, and C. Sommer. Structured recursive separator decompositions for planar graphs in linear time. In *STOC*, pages 505–514, 2013.
- [47] R. Klein. Concrete and Abstract Voronoi Diagrams, volume 400 of Lecture Notes in Computer Science. Springer, 1989.
- [48] R. Klein, E. Langetepe, and Z. Nilforoushan. Abstract Voronoi diagrams revisited. *Comput. Geom.*, 42(9):885–902, 2009.
- [49] R. Klein, K. Mehlhorn, and S. Meiser. Randomized incremental construction of abstract Voronoi diagrams. *Comput. Geom.*, 3:157–184, 1993.
- [50] D. Marx and M. Pilipczuk. Optimal parameterized algorithms for planar facility location problems using Voronoi diagrams. In ESA, pages 865–877, 2015.
- [51] S. Olariu. A simple linear-time algorithm for computing the center of an interval graph. *International Journal of Computer Mathematics*, 34:121–128, 1990.
- [52] L. Roditty and V. Vassilevska Williams. Fast approximation algorithms for the diameter and radius of sparse graphs. In *STOC*, pages 515–524, 2013.
- [53] L. Roditty and U. Zwick. On dynamic shortest paths problems. *Algorithmica*, 61(2):389–401, 2011.
- [54] N. Sarnak and R. E. Tarjan. Planar point location using persistent search trees. *Commun. ACM*, 29(7):669–679, 1986.
- [55] M. I. Shamos and D. Hoey. Closest-point problems. In SFCS, pages 151–162, 1975.
- [56] T. Takaoka. A new upper bound on the complexity of the all pairs shortest path problem. *Information Processing Letters*, 43(4):195–199, 1992.

- [57] T. Takaoka. An $O(n^3 \log \log n / \log n)$ time algorithm for the all-pairs shortest path problem. Information Processing Letters, 96(5):155–161, 2005.
- [58] V. Vassilevska Williams and R. Williams. Subcubic equivalences between path, matrix and triangle problems. In *FOCS*, pages 645–654, 2010.
- [59] V. Vassilevska Williams and R. Williams. Finding, minimizing, and counting weighted subgraphs. SIAM J. Comput., 42(3):831–854, 2013.
- [60] S. Warshall. A theorem on Boolean matrices. J. ACM, 9(1):11–12, 1962.
- [61] R. Williams. Faster all-pairs shortest paths via circuit complexity. In *STOC*, pages 664–673, 2014.
- [62] J. Erickson and K. Fox and L. Lkhamsuren. Holiest minimum-cost paths and flows in surface graphs. In *STOC*, pages 1319–1332, 2018.
- [63] C. Wulff-Nilsen. Wiener index and diameter of a planar graph in subquadratic time. Technical report, 08-16, Department of Computer Science, University of Copenhagen, 2008. Available at http://www.diku.dk/OLD/publikationer/tekniske.rapporter/rapporter/08-16.pdf. Preliminary version in EuroCG 2009.
- [64] C. Wulff-Nilsen. Wiener index, diameter, and stretch factor of a weighted planar graph in subquadratic time, 2010. Paper M in the PhD thesis of C. Wulff-Nilsen, available at http://www.diku.dk/forskning/phd-studiet/phd/ThesisChristian.pdf.
- [65] U. Zwick. A slightly improved sub-cubic algorithm for the all pairs shortest paths problem with real edge lengths. In *ISAAC*, pages 921–932, 2004.