An algorithm to compute the Teichmüller polynomial from matrices

HYUNGRYUL BAIK, CHENXI WU APPENDIX BY KYEONGRO KIM AND TAEHYOUK JO

ABSTRACT. In their precedent work, the authors constructed closed oriented hyperbolic surfaces with pseudo-Anosov homeomorphisms from certain class of integral matrices. In this paper, we present a very simple algorithm to compute the Teichmüller polynomial corresponding to those surface homeomorphisms by first constructing an invariant track whose first homology group can be naturally identified with the first homology group of the surface, and computing its Alexander polynomial.

1. INTRODUCTION

For orientable 3-manifolds, Thurston defined a norm, so-called *Thurston* norm, on the second homology group. In this paper, by Thurston norm, we always mean the dual norm on the first cohomology group. The unit norm ball for Thurston norm is a rational polytope. Thurston showed that for a top-dimensional face F of the unit norm ball, if an integral point in the cone $F \cdot \mathbb{R}_+$ is represented by a fibration of the 3-manifold over S^1 , then all integral points in the same cone are also represented by fibrations. In this case, F is called a *fibered face*, and $F \cdot \mathbb{R}_+$ is called a *fibered cone*.

In [12], McMullen defined a polynomial invariant for fibered faces, socalled *Teichmüller polynomial*. If we are given a surface S with a pseudo-Anosov monodromy ϕ , we will simply say the Teichmüller polynomial for the pair (S, ϕ) to denote the Teichmüller polynomial for the fibered cone which contains a cohomology corresponding to the fibration defined by S, ϕ .

There have been a lot of interesting applications of Teichmüller polynomials by many authors which we do not even attempt to make a complete list here. One of the most noteworthy application of Teichmüller polynomial lies in the study of minimal dilatation of pseudo-Anosov surface homeomorphisms. See, for instance, [5, 8, 10, 9, 15].

There are also other polynomial invariants developed in the literature as analogues to Teichmüller polynomial. For instance, Dowdall, Kapovich, and Leininger defined the poynomial invariant, which they call a McMullen polynomial, for the cohomology classes of free-by-cyclic groups in [4] based on [3], which is in a sense a generalization of the Teichmüller polynomial. A similar result was obtained by Algom-Kfir, Hironaka, and Rafi in [1]. We

Date: March 14, 2018.

also note that in [14], McMullen used so-called clique polynomials to give a sharp lower bound on the spectral radius of a reciprocal Perron-Frobenius matrix with a given size.

The first step in McMullen's construction of Teichmüller polynomial is to define a module from the 2-dimensional lamination (i.e. the suspension of the stable lamination of the pseudo-Anosov monodromy of a fibration). This 2-dimensional lamination (up to isotopy) does not depend on the choice of the fibration of the manifold. One can replace the stable lamination by the invariant train track, and then the 2-dimensional lamination is replaced by a branched surface.

The definition of Teichmüller polynomial in [12] is through an algorithm of computing them based on these invariant train tracks. However, due to the importance of this invariant other more efficient algorithms of computation in specific cases have been developed, e.g. [11].

In this paper, we present a simple algorithm to compute Teichmüller polynomial for so-called *odd-block surfaces* constructed from some $\{0, 1\}$ matrices in a precedent work of the authors [2]. The definition and construction of such surfaces will be recalled in Section 2. Odd-block surfaces form a large class of translation surfaces which come with pseudo-Anosov self-homeomorphisms. We observe that for this special case, the Teichmüller polynomial is just the Alexander polynomial of an associated finitely presented group, and the latter is fairly easy to understand and compute.

This reduction of the computation of the Teichmüller polynomial to the computation of the Alexander polynomial is described in Proposition 2. As explained in the proof of Proposition 2, what makes our algorithm to work for odd-block surface is that the matrix we start with in our construction indicates the transition matrix of a Markov partition of the surface under this pseudo-Anosov map, and the rectangular blocks of this Markov partition is ordered in a very regular way which allows us to analyze its lift to the abelian cover easily. In particular, one gets a natural identification between the first homology of the surface and the first homology of the train track we construct in the algorithm (see Step I in Section 3), and this allows us to compute the Teichmüller polynomial via the Alexander polynomial of the branched surface which is the suspension of the train track we deal with. Also, it is essential that the train track in our case is orientable as explained in the proof of Proposition 2.

After we recall the set up in Section 2, we present our algorithm in Section 3 using a running example, and a give a proof of that our algorithm works in Section 4.

2. Construction of odd-block surfaces

In this section, we quickly recall the construction of surfaces given in [2]. We start with an aperiodic non-singular $n \times n$ matrix M with only entires

0 and 1 satisfying so-called odd-block condition. Namely, M is said to be an odd-block matrix if the following two conditions are satisfied:

- (i) In each column of A, the non-zero entries form one consecutive block; and
- (ii) There is a map $\phi : \{0, 1, ..., n\} \rightarrow \{0, 1, ..., n\}$ such that the entry A_{ij} is odd if and only if $\min\{\phi(j-1), \phi(j)\} < i \leq \max\{\phi(j-1), \phi(j)\}$.

In each column, inside the consecutive block of non-zero entries, there is a consecutive sub-block of odd entries. Moreover, the "final position" of the odd-block in a column is the "initial position" of the odd-block in the next column where "final position" and "initial position" are just the values of the function ϕ in the definition. Hence the odd-blocks form a snake-shape. Note that the odd-block in some column could be empty. The concept of oddblock matrices are originally introduced in [16], but the name was coined in [2] where the properties of odd-block matrices were further investigated.

Let us use the following running example:

$$M = \begin{pmatrix} 0 & 0 & 0 & 0 & 0 & 0 & 1 & 1 \\ 0 & 0 & 0 & 0 & 1 & 1 & 1 & 1 \\ 0 & 0 & 0 & 0 & 1 & 1 & 1 & 0 \\ 0 & 0 & 1 & 1 & 1 & 1 & 1 & 0 \\ 0 & 0 & 1 & 1 & 1 & 0 & 0 & 0 \\ 1 & 1 & 1 & 1 & 1 & 0 & 0 & 0 \\ 1 & 1 & 1 & 0 & 0 & 0 & 0 & 0 \\ 0 & 1 & 1 & 0 & 0 & 0 & 0 & 0 \end{pmatrix}$$

In the rest of the section, we will follow the recipe given in [2] to construct a surface of finite type and an orientation-preserving pseudo-Anosov homeomorphism from the above matrix M. In fact, one could construct an orientation-reserving homeomorphism but since we are going to use only orientation-preserving homeomorphisms for the rest of the paper, we only recall the process of constructing orientation-preserving pseudo-Anosov homeomorphisms.

The eigenvalue \vec{v} of M^T for the leading eigenvalue normalized so that the L^1 -norm is 1 is (approximately)

 $\{0.0740679, 0.0874795, 0.187546, 0.134026, 0.21327, 0.117861, 0.139202, 0.0465469\}.$

Let v_i denote the *i*th entry of \vec{v} . Then one can use \vec{v} to get a partition $\{x_0, x_1, \ldots, x_8\}$ of [0, 1] so that $x_i - x_{i-1} = v_i$ for each $i = 1, \ldots, 8$. Let's consider the 8×8 grid diagram so that the boxes corresponds to the entries of M flipped upside down. Identify each side of this grid diagram with the closed interval [0, 1] so that that diagram represents the region $[0, 1] \times [0, 1]$. We adjusts the heights and widths of rows and columns of this diagram so that the *i*th column has width v_i and (n - i)th row has height v_i for each *i*.

In each box with entry 1, we draw a line segment connecting the top and the bottom of the box. By arranging them appropriately, one can always draw a graph of a continuous piecewise-linear map h_M as in Figure ??.

As shown in [16], for the map h_M , M is an extended incident matrix, the set $\{x_0, \ldots, x_8\}$ is contained in the post-critical set of h_M , and the leading eigenvalue of M is the absolute value of the slope in each piece. Say λ_M is the leading eigenvalue.

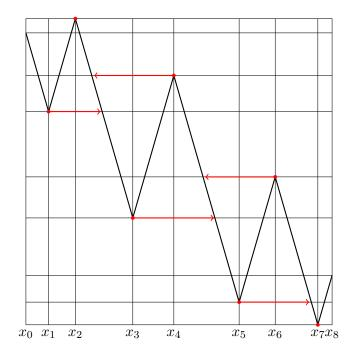


FIGURE 1. The above figure shows the graph of a piecewise-linear map h_M whose extended incident matrix is M. Here $\alpha(1) = \alpha(3) = \alpha(5) = 1$, $\alpha(4) = \alpha(6) = -1$, and $\alpha(2), \alpha(7)$ are undefined.

The red dots are $\{(x_i, h_M(x_i)) : i = 1, ..., 7\}$. One define so-called *alignment function* $\alpha : \{1, ..., 7\} \rightarrow \{-1, 1\}$ as follows; at each *i*, consider the horizontal line passing through $(x_i, h_M(x_i))$. If the horizontal line meets the graph of h_M on the right side of x_i , then define $\alpha(i) = 1$, and if it meets the graph on the left side, define $\alpha(i) = -1$. If the horizontal line meets the graph of h_M meets on both sides of x_i , then the construction fails. If the horizontal line does not meet the graph at all, we leave α undefined at that point. In our running example, $\alpha(1) = \alpha(3) = \alpha(5) = 1$, $\alpha(4) = \alpha(6) = -1$, and $\alpha(2), \alpha(7)$ are undefined.

At the moment, the alignment function α is defined only on a proper subset of $\{1, \ldots, 7\}$. As defined in [2], we say M satisfies the **alignment condition** if α can be extended to the entire $\{1, \ldots, 7\}$ while satisfying the following conditions;

(a) For critical
$$x_i$$
, $\alpha(i) = \begin{cases} -1 & \text{if } x_i \text{ is a local max.} \\ 1 & \text{if } x_i \text{ is a local min.} \end{cases}$

An algorithm to compute the Teichmüller polynomial from matrices

(b) For noncritical
$$x_i$$
, $\alpha(i) = \begin{cases} \alpha(\phi_i) & \text{if } h'(x_i) > 0. \\ -\alpha(\phi_i) & \text{if } h'(x_i) < 0. \end{cases}$

In our example, the condition (b) is vacuously satisfied, since there is no non-critical x_i . Setting $\alpha(2) = -1$ and $\alpha(7) = 1$, we get an alignment function α defined at every x_i .

Now let's go back to the grid diagram above but flip it along the horizontal axis once more so that the *i*th row has height v_i . We consider rectangles R_i , i = 1, ..., 8, for the rows of this grid diagram. More precisely, R_i is obtained from putting the boxes in *i*th row which are labeled with 1 side by side. In our example, all the 1's in each row are consecutive, but it is not necessarily the case (see, for instance, Figure 3 of [2]). From the same grid diagram, we define another set of rectangles C_i , i = 1, ..., 8, for columns of the diagram. Namely, C_i is just the non-zero block in the *i*th column.

We make a polygonal region P_0 by putting R_{i+1} right below R_i for each i with the following rule; align R_i, R_{i+1} on the left or right according to whether $\alpha(i) = -1$ or 1 respectively. Note that P_0 is the union of R_i 's but at the same time the union of C_i 's.

We define a piecewise-affine map f from P_o to P_o as follows; we map each R_i to C_i via an affine map which stretches R_i vertically by the factor of λ_M and compresses horizontally by the factor of $1/\lambda_M$. When h_M has negative derivative on $[x_{i-1}, x_i]$, we compose this affine map with 180 degree rotation. Then we obtain a piecewise-affine map on P_0 which is well-defined in the interior of each R_i . For our example, see Figure ??.

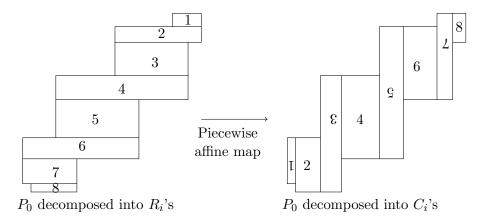


FIGURE 2. A piecewise-affine map constructed from h_M .

Note that f is not well-defined on line segments shared by R_i and R_{i+1} . For each such line segment, f has two images. To make f well-defined, we need to identify those two images. By doing this for every such line segment, one gets well-defined f. On the other hand, this process still leaves a problem of ill-definedness of f^2 , so the images of the parts of P_0 which are identified in the previous step need to be identified again. Repeating this process, one gets infinitely many gluing information on the boundary of P_0 . By definition of f, these gluing information are all on the horizontal edges of P_0 .

To get gluing information on the vertical edges of P_0 , one just repeat the same process with f^{-1} instead of f, and focus on the line segments shared by C_i 's. What the authors showed in [2] is that the quotient of P_0 with these gluing information on the boundary given by the map f is a closed surface equipped with a singular Euclidean metric with finitely many singular points. By construction, f is automatically a pseudo-Anosov map on this surface.

Hence, we just obtained a translation surface with a pseudo-Anosov homeomorphism on it. Let us call a translation surface obtained in above process a **odd-block surface**.

Even though one can produce a large class of examples using the constructed described above, it seems to be not so easy to characterize the odd-block surfaces with their intrinsic properties. We propose the following open problem for future research.

Question 1. Find an interesting chracterization of odd-block surfaces.

In the rest of the paper, we will focus on the case when n is even and any two consecutive entries of the eigenvector corresponding to the leading eigenvalue are different. As shown in [2] (very last part of Section 5), a careful analysis of the gluing information on the boundary of P_0 reveals that the resulting translation surface has n + 1 cone points Q_i 's with cone angle π and a single cone point Q with cone angle $(n-1)\pi$. The assumption that two consecutive entries of the eigenvector guarantees that the neighboring rectangles all have different heights hence none of the Q_i would disappear. Taking the double cover of the surface which are ramified at Q and Q_i 's, one gets a surface S_g where the genus g of the surface is exactly n/2. In this case, the curves connecting Q_i and Q_{i+1} in P_0 lift to loops which form a basis of $H_1(S_g)$. It is also observed in [2] that with respect to this basis, M represents the action of the lift of the pseudo-Anosov map constructed above on $H_1(S_g)$.

3. An algorithm to compute Teichmüller polynomial for odd-block surfaces

Let n be an even number and M be a $n \times n$ non-singular, aperiodic, oddblock $\{0, 1\}$ -matrix, such that any two consecutive entries of the eigenvector corresponding to the leading eigenvalue are different. Say S' is an odd-block surface and ψ' is an orientation-preserving pseudo-Anosov homeomorphism constructed as in the previous section.

As we remarked at the end of the last section, one can take a branched double cover S of S' whose genus is exactly n/2, and ψ' lifts to a pseudo-Anosov homeomorphism ψ .

Consider the mapping torus $N_{\psi} = S \times [0,1]/(x,1) \sim (\psi(x),0)$. In $H^1(N_{\psi},\mathbb{R})$, there exists a fibered cone containing an integral cohomology class corresponding to the fibration with fiber S and monodromy ψ .

In this case, we present an algorithm which computes the Teichmüller polynomial associated with this fibered cone.

As a running example, again we use M defined in the previous section;

$$M = \begin{pmatrix} 0 & 0 & 0 & 0 & 0 & 0 & 1 & 1 \\ 0 & 0 & 0 & 0 & 1 & 1 & 1 & 1 \\ 0 & 0 & 0 & 0 & 1 & 1 & 1 & 1 & 0 \\ 0 & 0 & 1 & 1 & 1 & 1 & 1 & 0 & 0 \\ 0 & 0 & 1 & 1 & 1 & 1 & 0 & 0 & 0 \\ 1 & 1 & 1 & 1 & 1 & 0 & 0 & 0 & 0 \\ 1 & 1 & 1 & 0 & 0 & 0 & 0 & 0 \end{pmatrix}$$

Step I. Compute the eigenvectors \vec{v}^j of M, and then for each non-zero entry v_i^j of \vec{v}^j , write $\sum_j v_i^j s_j$ as a superscript of every entry of *i*-th column of M. In our example, the only eigenvector \vec{v}^t is (1, 0, 0, 0, -1, 0, 1, 0). Hence the

result of Step I for our example is

$$\begin{pmatrix} 0 & 0 & 0 & 0 & 0 & 0 & 1^s & 1 \\ 0 & 0 & 0 & 0 & 1^{-s} & 1 & 1^s & 1 \\ 0 & 0 & 0 & 0 & 1^{-s} & 1 & 1^s & 0 \\ 0 & 0 & 1 & 1 & 1^{-s} & 1 & 1^s & 0 \\ 0 & 0 & 1 & 1 & 1^{-s} & 0 & 0 & 0 \\ 1^s & 1 & 1 & 1 & 1^{-s} & 0 & 0 & 0 \\ 1^s & 1 & 1 & 0 & 0 & 0 & 0 & 0 \\ 0 & 1 & 1 & 0 & 0 & 0 & 0 & 0 \end{pmatrix}$$

This is an example where the first betti number of the mapping cylinder is 2. The case when the first betti number is 1 is trivial in that the Teichmüller polynomial, as well as the Alexander polynomial of the suspended train track (c.f. Proposition 1), would both be identical to the characteristic polynomial of the original matrix. Note that in this case the Steps II-IV would not change the matrix, hence this is consistent with the result of our algorithm.

Step II. We push all superscripts $\sum n^j s_j$ to the right in each row. In this process, the entries of M are multiplied by t_j or t_j^{-1} by applying the following rules repeatedly;

•
$${}^{s_j}1 \mapsto t_j^{s_j}$$

• ${}^{-s_j}1 \mapsto \left(t_j^{-1}\right)^{-s_j}$

The result of Step II for our example is

0	0	0	0	0	0	1	t^s
0	0	0	0	1	1/t	1/t	1
0	0	0	0	1	1/t		
0	0	1	1	1	1/t	1/t	0
0	0	1	1	1^{-s}	0	0	0
1	t		t		0	0	0
1	t	t^s	0	0	0	0	0
0	1	1	0	0	0	0	0/

Step III. Let r be some row with superscript $\sum_j n^j s_j$ at the end. Now look at the rows above r which corresponds to decreasing piece in the piecewiselinear map (see the previous section for details). Say r_1, \ldots, r_k are such rows where each row r_i has superscript $\sum_j n_i^j s_j$ at the end. Then replace the row r by

$$r \cdot \prod_{j} t_{j}^{-\Sigma_{i} n_{i}^{j}} + \prod_{j} (t_{j}^{n^{j}} - 1) \cdot \Sigma_{l=1}^{k} \left(\prod_{j} t_{j}^{-\Sigma_{l=1}^{l} n_{i}^{j}} \right) r_{l}$$

and add a entry $\prod_j t_j^{n_j} - 1$ to the end. The final result for our example is

/0) 0	0	0	0	0	1	t	t-1
) 0	0	0	1	1/t	1/t	1	0
0) ()	0	0	1	1/t	1/t	0	0
0) ()	1	1	1	1/t	1/t	0	0
0) ()	1/t	1/t	2/t - 1	2/t(1/t-1)	2/t(1/t-1)	1/t - 1	1/t - 1
1		t	t	t	0	0	0	0
l t	t t^2	$t^2 + t - 1$	$t^2 - 1$	$t^2 + t - 2$	2 - 2/t	2 - 2/t	t-1	t-1
10) 1	1	0	0	0	0	0	0 /

Step IV. Let M be the resulting matrix from Step III, and let N be the matrix of the same size as M obtained by adding the zero column to the right of the identity matrix. And take the greatest common divisor of the largest minors of the matrix M - xN.

In our example, a direct computation shows that the gcd of the largest minors is the following polynomial;

$$x^{7} - x^{6} - (2t + 5 + 2/t)x^{5} + x^{4} - x^{3} + (2t + 5 + 2/t)x^{2} + x - 1.$$

We shall show in the next section, that:

Theorem 1. The polynomial obtained from steps I-IV is the Teichmüller polynomial of the pseudo-Anosov map on S.

Remark. We can verify the correctness of our algorithm in this example by using McMullen's algorithm. The "thickening" construction in the previous section gives us an Markov partition of the flat surface into 16 rectangular regions. This induces an invariant train track by associating an edge with each rectangle and a vertex with the each connected component of the union of the left edges (c.f. the proof section later). Hence, by section 3 of [12], we have:

Remark. In the case when n is odd, or more generally, when the genus of the surface constructed via the procedure [2] is of a genus smaller than n/2, the above procedure can still be used to calculate the Teichmüller polynomial so long as Step I above is modified to only consider those eigenvectors corresponding to (absolute) cohomology classes of the resulting surface.

4. Proof of the main theorem

Proof of theorem 1. Step I. We describe the invariant train track and the train track map.

As we explained in Section 2, an odd-block surfaces is built by gluing blocks where each block corresponds to a column of the given matrix, say

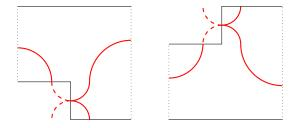


FIGURE 3. construction of a train track

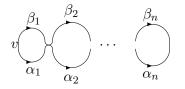


FIGURE 4. The invariant train track

M, and then we take a ramified double cover so that the invariant foliation is orientable. We call a block to be "in the front" if it is in the polygon P_0 described in Section 2, "in the back" if otherwise.

We call the part of the surface consisting of the original blocks the "front" and the part consisting of the other blocks the "back". Let (S_g, ψ) be the pair of the surface an the psuedo-Anosov map we obtain.

Now we can build an invariant (topological) train track as follows: each block corresponds to an edge and each connected component of the union of vertical edges of the blocks corresponds to a vertex. See Figure 3. We call an edge "in the front" if the corresponding block is in the front, "in the back" if the corresponding block is in the back.

On this graph, call it Γ , we get a map, call it ψ_* , induced by the surface map ψ .

Choose the vertex corresponding to the left-edge of the left-most rectangular block as the base point v. Then the invariant train track λ is as in Figure 4

Here, α_i are the edges in the front, and β_i are the edges in the back. The fundamental group of λ : $\pi_1(\lambda, v)$ is a free group generated by

$$\gamma_i = \prod_{j \in \{1,2,\dots,i-1\}} \beta_j \alpha_i \beta_i^{-1} (\prod_{j \in \{1,2,\dots,i-1\}} \beta_j)^{-1} .$$

Here, if S is an ordered set of indices, $\prod_{i \in S} g_i$ is the product of elements g_i in the order determined by the order of S.

Step II. Next, we describe an isotopic train track map that fixes a base point.

Let the "left-most" vertex, v, of Γ be the base point. For each loop γ in Γ based at v, $\psi_*(\gamma)$ is a loop conjugate to a loop based at v. This conjugacy can be written uniquely as follows: for each loop, we conjugate it to a based loop through an embedded path consisting of such edges.

Let ψ_1 be the map on Γ which maps each based loop γ to the conjugate based loop of $\psi_*(\gamma)$ as described above. Then this induces a homomorphism ψ_{1*} from $\pi_1(\Gamma, v)$ to itself.

We can now write down the map ψ_{1*} under the generating set γ_i using 1-dimensional PCF map f we started with, whose incidence matrix is M.

Recall that the post-critical set decomposes the interval into n segments, which we label $I_1, \ldots I_n$. Let \mathcal{I} be the index set of segments on which f is increasing and \mathcal{D} be the index set on which f is decreasing, and let w_i be the word (also seen as an ordered set) consisting of the indices of the edges in the image of I_i . Then, by the "thickening" construction in Section 2, we know that the image of α_i under ψ is $\prod_{j \in w_i} \alpha_j$ if $i \in \mathcal{I}$ and $\prod_{j \in w_i} \beta_j$ if $i \in \mathcal{D}$, and the image of β_i is s $\prod_{j \in w_i} \alpha_j$ if $i \in \mathcal{I}$ and $\prod_{j \in w_i} \beta_j$ if $i \in \mathcal{D}$.

Hence, we have:

$$\psi_{1*}(\gamma_1) = \prod_{j \in w_1} \gamma_j$$
$$\psi_{1*}(\gamma_i) = \prod_{k \in \mathcal{D} \cap \{1, \dots, i-1\}} (\prod_{j \in w_k} \gamma_j) \prod_{j \in w_i} \gamma_j (\prod_{k \in \mathcal{D} \cap \{1, \dots, i-1\}} (\prod_{j \in w_k} \gamma_j))^{-1}$$

Step III. We now describe the infinite cover of the train track graph as well as the map in II. In particular, we explain what choices have been made in the previous steps.

Note that the matrix M describes the induced action of ψ on the first homology of S_g . For simplicity, suppose the dimension of the eigenspace corresponding to the eigenvalue 1 of M is 1. Everything works exactly the same in the case the eigenspace has higher dimension.

Let \vec{x} be the eigenvector corresponding to the eigenvalue 1 of M. Now cut each edge of Γ in the front near the right endpoint of such an edge. Consider the \mathbb{Z} -copies of this cut Γ , and enumerate as Γ_i with $i \in \mathbb{Z}$. On each copy of Γ , the edge corresponds to the *i*-th block of the polygon P_0 in Section 2 is called *i*-th edge. Now glue *i*-th edge of Γ_j to the *i*-th edge of Γ_{j+x_i} for all *i* and *j* where x_i denotes the *i*-th entry of the vector \vec{x} . Then we call the resulting infinite graph Γ_{∞} which is \mathbb{Z} -fold cover of λ . Let ψ_{∞} be the lift of ψ_{1*} to Γ_{∞} so that all the lifts of the based point *v* are fixed. Step IV. Finally we obtain the algorithm from the map in III.

Let G be the HNN extension of $\pi_1(\lambda)$ with respect to the map we obtained in the previous step, i.e.,

$$G = <\pi_1(\lambda), u : u\gamma u^{-1} = \psi_{1*}(\gamma), \forall \gamma \in \pi_1(\lambda) > .$$

We can now compute the Alexander polynomial of G by Fox Calculus [6] (also c.f. [7]) and the Alexander Matrix is of size $(2g + 1) \times 2g$ because the presentation above has 2g + 1 generators $(\gamma_1, \ldots, \gamma_{2g}, u)$ and 2g relations $R_i = \psi_{1*}(\gamma_i)u\gamma_i^{-1}u^{-1}, i = 1, 2, \ldots 2g$, and is of the form $(M - [xI_{2g}, 0])^T$ where M is the $2g \times (2g + 1)$ matrix obtained by our algorithm and x is the variable corresponding to the generator u.

Lastly, we show that the Alexander polynomial of G is the Teichmüller polynomial of S.

Proposition 2. The Teichmüller polynomial for the pair (S, ψ) of oddblock surface and a pseudo-Anosov homeomorphism (obtained as in Section 2) coincides with the Alexander polynomial for the corresponding mapping torus of \mathcal{T} .

Proof. Let $A = H_1(M_{\psi}, \mathbb{Z})/\text{torsion}$, and let $\hat{A} = Hom(A, \mathbb{C}^*)$. Also, let $H = Hom(H^1(S, \mathbb{Z})^{\psi}, \mathbb{Z}) \cong \mathbb{Z}^b$ be the dual of the ψ -invariant cohomology of S. The we have the splitting $A = H \oplus \mathbb{Z}$, and (t, u) be the coordinates on \hat{A} adapted to the splitting. Note for our construction of τ in Step I, there is an identification between $H_1(S)$ and $H_1(\tau)$ (see also [2, Theorem 4]). Hence H is also the maximum subgroup of $H_1(\tau)$ that is invariant under ψ .

The rest of the proof is basically just copying and pasting the proof of Theorem 7.1 of [12]. Let P(t) and Q(t) denote the action of $\tilde{\psi}$ on $Z_1(\tau, \mathbb{C}_t)$ and $H_1(\tau, \mathbb{C}_t)$ respectively. Here the twisted coefficient \mathbb{C}_t takes value in $\mathbb{C}[\hat{H}]$ and corresponds to the abelian covering defined by \hat{H} .

Then by definition, the Alexander polynomial for \mathcal{T} is det(uI - Q(t)), and the Teichmüller polynomial for (S, ψ) is det(uI - P(t)). On the other hand, since τ is 1-dimensional and orientable, we have $Z_1(\tau, \mathbb{C}_t) \cong H_1(\tau, \mathbb{C}_t)$ for any character $t \in \hat{H}$. Note that the orientability of τ is essential here to get this identification between $Z_1(\tau, \mathbb{C}_t)$ and $H_1(\tau, \mathbb{C}_t)$. For instance, by Corollary 2.4 of [12], when τ is non-orientable, the rank of $Z_1(\tau, \mathbb{C}_t)$ is strictly smaller, so it cannot be isomorphic to $H_1(\tau, \mathbb{C}_t)$.

Note that in [12], Q(t) denotes the action on $H_1(S, \mathbb{C}_t)$ not on $H_1(\tau, \mathbb{C}_t)$, and the Alexander polynomial there means the Alexander polynomial of the 3-manifold. In that case, the Alexander polynomial is just a factor of Teichmüller polynomial. This is mainly due to the fact that the map in (7.1) of [12] is a mere surjection not an isomorphism. On the other hand, in our case, Q(t) is defined using $H_1(\tau, \mathbb{C}_t)$ not $H_1(S, \mathbb{C}_t)$, and we use the Alexander polynomial of the branched surface which is the suspension of the train track. so the range of the map π in (7.1) of [12] becomes the same group as the domain, and we have the isomorphism. This shows that P(t) = Q(t), and the proposition follows.

This concludes the proof of the main theorem.

Remark. In general, $H_1(S)$ is a quotient of $H_1(\tau, \mathbb{C}_t)$, hence the Teichmüller polynomial is a specialization of the Alexander polynomial for \mathcal{T} when τ is orientable. In our case, due to the identification between $H_1(S)$ and $H_1(\tau)$, this specialization is not needed.

Remark. In Step IV, say the eigenspace had dimension k, and we have the eigenvectors $\vec{x}_1, \ldots, \vec{x}_k$. Then we consider the \mathbb{Z}^k -copies of the cut Γ . So now each copy has k coordinates, so write Γ_{t_1,\ldots,t_k} with $(t_1,\ldots,t_k) \in \mathbb{Z}^k$. Then for each *i*-th edge of Γ_{t_1,\ldots,t_k} is glued to the *i*-th edge of $\Gamma_{t_1+(\vec{x}_1)_i,t_2+(\vec{x}_2)_i,\ldots,t_k+(\vec{x}_k)_i}$ where $(\vec{x}_j)_l$ denotes the *l*-th entry of the vector \vec{x}_j . This defines a \mathbb{Z}^k -fold cover of Γ we need to compute the Teichmüller polynomial.

5. Acknowledgements

We greatly appreciate Ahmad Rafiqi for many helpful discussions and comments. In particular, we are indebted to Ahmad for the running example in the paper whose Teichmüller polynomial was confirmed by his computation. We also thank Erwan Lanneau for a lot of inspiring discussions. Finally we thank the anonymous referee for helpful comments which greatly improved the readability of our paper.

The first author was partially supported by the ERC Grant Nb. 10160104.

HYUNGRYUL BAIK, CHENXI WU APPENDIX BY KYEONGRO KIM AND TAEHYOUK JO

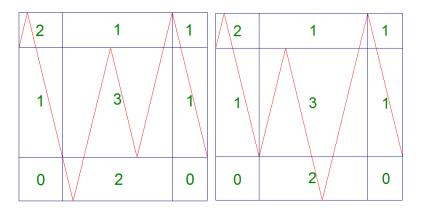


FIGURE 5. The piecewise-linear map h_M is not uniquely determined in the above example.

Appendix A. Odd-block matrices with entries bigger than 1

KyeongRo Kim and TaeHyouk Jo

In the main text of the paper, the authors provided an algorithm to compute the Teichmüller polynomial for odd-block surfaces, and the odd-block surfaces are constructed as described in Section 2 following [2]. One of the limitations of the construction of odd-block surfaces is that the given oddblock matrix is assumed to have only 0, 1 entires. The main purpose of this assumption is to guarantee the uniqueness of the corresponding piecewiselinear map h_M . See Figure 5 for an example of an odd-block matrix with entries bigger than 1 where h_M is not unique.

On the other hand, for any given odd-block matrix, one can obtain an odd-block matrix with $\{0, 1\}$ -entries with essentially the same information. More precisely, we prove the following theorem.

Theorem 3. Let M be an $n \times n$ non-singular, aperiodic, odd-block, nonnegative integral matrix. For each choice of the piecewise-linear map h_M , then there exists an aperiodic, odd-block matrix N with only $\{0, 1\}$ -entries such that h_N coincides with h_M . Furthermore, the leading eigenvalue of N is the leading eigenvalue of M.

Let M be a matrix as in Theorem 3. For instance, one can consider an example shown in the left part of Figure 6. We show that there is a canonical way to convert M into another aperiodic odd-block matrix \overline{M} with only entries 0 and 1, having the same leading eigenvalue (say λ).

Let v be the L^1 -normalized eigenvector of M^T for the leading eigenvalue. As we did in section 2, we get a partition $P = \{x_0, x_1, \dots, x_n\}$ of [0, 1] so that $v_i = x_i - x_{i-1}$ for each $i = 1, \dots, n$. Let's consider the $n \times n$ grid diagram on $[0, 1] \times [0, 1]$ generated by the partition P. Each (i, j) box corresponds to M_{ij} so that M is flipped upside down. Because M is odd-block, it is always possible to draw a graph of piecewise-linear map h_M so that the number of line segments of h_M in each box is the same with the corresponding entry

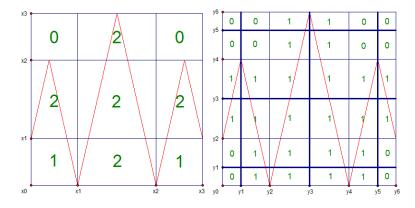


FIGURE 6. Left. An odd-block matrix M with a corresponding piecewise-linear map h_M . Right. A matrix obtained by splitting the matrix on the left.

of M. As we draw on the grid diagram, the slopes of h_M are either λ or $-\lambda$. There may be few possible graphs with that property, but one can choose any of them. Note that the conversion depends on the choice of the graph.

Now we are in a position to convert M. Let $\overline{P} = \{y_0, y_1, \dots, y_n\}$ be the union of P and the set of all critical points of h_M . Then since the postcritical set of h_M is contained in P, $h_M(\overline{P}) \subset \overline{P}$ and so \overline{P} is invariant under h_M . The extended incident matrix, say \overline{M} , of h_M associated with \overline{P} is the desired converted matrix. See the right part of Figure 6 for a resulting matrix \overline{M} of this process. Note that \overline{M} is inevitably singular because of duplicated rows.

Each entry of \overline{M} is 0 or 1. Since \overline{P} includes all critical points of h_M . The vector $w = (w_1, \dots, w_m)$, $w_i = y_i - y_{i-1}$ for each $i = 1, \dots, m$ is the L^1 -normalized eigenvector of \overline{M}^T for λ . This is because the equation $(\overline{M}^T w)_i = \lambda w_i$ simply represents the length relation between $[y_{i-1}, y_i]$ and $h_M([y_{i-1}, y_i])$.

To prove \overline{M} is aperiodic, we use following fact: For positive integer p, *i*-th column of \overline{M}^p is positive if and only if $h_M^p([y_{i-1}, y_i]) = [0, 1]$. Since M is aperiodic and $h_M([y_{i-1}, y_i]) = [x_j, x_k]$ for some j < k, $h_M^p([y_{i-1}, y_i])$ eventually covers [0, 1] as p grows. Thus \overline{M} is aperiodic. Finally, from the Perron-Frobenius theorem, we conclude that λ is the leading eigenvalue of \overline{M} as it is the associated eigenvalue of the positive eigenvector w of the aperiodic matrix \overline{M} .

References

 Y. Algom-Kfir, E. Hironaka, K. Rafi. (2015) Digraphs and cycle polynomials for free-by-cyclic groups. Geom. Topol. 19 (2015), no. 2, 1111–1154.

- [2] H. Baik, A. Rafiqi and C. Wu. (2016). Constructing pseudo-Anosov maps with given dilatations, Geom. Dedicata. 180(1): 39–48.
- S. Dowdall, I. Kapovich, C. Leininger. (2015) Dynamics on free-by-cyclic-groups. Geom. Topol., 19(5):2801–2899.
- [4] S. Dowdall, I. Kapovich, C. Leininger. McMullen polynomials and Lipschitz flows for free-by-cyclic groups. arXiv:1310.7481
- [5] B. Farb, C. Leininger, D. Margalit. (2011) Small dilatation pseudo-Anosov homeomorphisms and 3-manifolds. Adv. Math. 228, no. 3, 14661502.
- [6] R. Fox. (1953) Free differential calculus. I: Derivation in the free group ring. Ann. Math.: 547–560.
- [7] E. Hironaka. (1997) Alexander stratifications of character varieties. Annales de l'institut Fourier. Vol. 47. No. 2.
- [8] E. Hironaka. (2010) Small dilatation mapping classes coming from the simplest hyperbolic braid. Algebr. Geom. Topol. 10, no. 4, 20412060.
- [9] E. Hironaka. (2014) Penner sequences and asymptotics of minimum dilatations for subfamilies of the mapping class group. Topology Proc. 44, 315324.
- [10] E. Kin, S. Kojima, M. Takasawa. (2013) Minimal dilatations of pseudo-Anosovs generated by the magic 3-manifold and their asymptotic behavior. Algebr. Geom. Topol. 13, no. 6, 35373602.
- [11] E. Lanneau, F. Valdes. (2014) Computing the Teichmüller polynomial. arXiv:1412.3983
- [12] C. McMullen. (2000) Polynomial invariants for fibered 3-manifolds and Teichmüller geodesics for foliations. Ann. Sci. Éc. Norm. Supér, 33(4): 519–560.
- [13] C. McMullen. (2002) The Alexander polynomial of a 3-manifold and the Thurston norm on cohomology. Ann. Sci. Éc. Norm. Supér. 35(2): 153–171.
- [14] C. McMullen. (2015) Entropy and the clique polynomial. J Topol. 8 (1): 184–212.
- [15] H. Sun. (2015) A transcendental invariant of pseudo-Anosov maps. J. Topol. 8 (2015), no. 3, 711743.
- [16] W. Thurston. (2014) Entropy in dimension one. arXiv:1402.2008.

Department of Mathematical Sciences KAIST 291 Daehak-ro, Yuseong-gu Daejeon 34141, South Korea E-mail: hrbaik@kaist.ac.kr Department of Mathematics Rutgers University Hill Center - Busch Campus 110 Frelinghuysen Road Piscataway, NJ 08854-8019, USA E-mail: cwu@math.rutgers.edu

KyeongRo Kim: Department of Mathematical Sciences KAIST 291 Daehak-ro, Yuseong-gu Daejeon 34141, South Korea E-mail: cantor14@kaist.ac.kr

TaeHyouk Jo: Department of Mathematical Sciences KAIST 291 Daehak-ro, Yuseong-gu Daejeon 34141, South Korea E-mail: lyra95@kaist.ac.kr