Estimates of size of cycle in a predator-prey system

Niklas L.P. Lundström¹ and Gunnar Söderbacka²

¹Department of Mathematics and Mathematical Statistics, Umeå University SE-90187 Umeå, Sweden; niklas.lundstrom@umu.se

²Åbo Akademi, 20500 Åbo, Finland; gsoderba@abo.fi

April 7, 2022

Abstract

We consider a Rosenzweig-MacArthur predator-prey system which incorporates logistic growth of the prey in the absence of predators and a Holling type II functional response for interaction between predators and preys. We assume that parameters take values in a range which guarantees that all solutions tend to a unique limit cycle and prove estimates for the maximal and minimal predator and prey population densities of this cycle. Our estimates are simple functions of the model parameters and hold for cases when the cycle exhibits small predator and prey abundances and large amplitudes. The proof consists of constructions of several Lyapunov-type functions and derivation of a large number of non-trivial estimates which are also of independent interest.

2010 Mathematics Subject Classification. Primary 34D23, 34C05.

Keywords: locating limit cycle; locating attractor; size of limit cycle; Lyapunov function; Lyapunov stability

1 Introduction

The dynamical relationship between predators and preys, most simply described by Lotka-Volterra-type ordinary differential equations, has been investigated widely in recent years. One well known mathematical model describing this relationship is the Rosenzweig-MacArthur extension of the classical Lotka-Volterra model, see e.g. [15, 23, 19, 21, 24, 7], in which various interaction rates between the populations have nonlinear dependence on the prey concentration according to

$$\frac{dS}{dt} = rS\left(1 - \frac{S}{K}\right) - \frac{qXS}{H+S},$$

$$\frac{dX}{dt} = \frac{pXS}{H+S} - dX.$$
 (1.1)

Here, S = S(t) and X = X(t) denotes the population densities of prey and predator, respectively, and r, K, q, H, p and d are positive parameters. The biological meanings of the parameters are the following: r is the intrinsic growth rate of the prey; K is the prey carrying capacity; q is the maximal consumption rate of predators; H is the amount of prey needed to achieve one-half of q; d is the per capita death rate of predators; and p is the efficiency with which predators convert consumed prey into new predators.

In this paper, we prove analytical estimates of the size of a limit cycle in the following version of system (1.1):

$$\frac{ds}{d\tau} = (h(s) - x) s,$$

$$\frac{dx}{d\tau} = (s - \lambda) x, \quad \text{where} \quad h(s) = (1 - s) (s + a) \quad (1.2)$$

and $s = s(\tau)$ and $x = x(\tau)$ denote the population densities of prey and predator, respectively. We will focus on the dynamics of system (1.2) when the parameters a and λ take on small values, namely, we assume

$$a < 0.1$$
 and $\lambda < 0.1$. (1.3)

In order to describe the simple relation between the above Rosenzweig-MacArthur system in (1.2) and the more standard version given in (1.1), we observe that by introducing the scaled time τ , the state variables $s = s(\tau)$ and $x = x(\tau)$ and the parameters a, b and λ according to

$$\tau = \int \frac{rK}{H + S\left(t\right)} dt, \quad s = \frac{S}{K}, \quad x = \frac{qX}{rK}, \quad a = \frac{H}{K}, \quad b = \frac{p - d}{r} \quad \text{and} \quad \lambda = \frac{dH}{rK},$$

the standard system in (1.1) transforms to system (1.2) when b = 1.

Rosenzweig-MacArthur systems incorporate logistic growth of the prey in the absence of predators and a Holling type II functional response (Michaelis-Menten kinetics) for interaction between predators and preys. A literature survey shows that the model has been widely used in real life ecological applications, see e.g. [5, 17, 18, 16, 15], including the spatiotemporal dynamics of an aquatic community of phytoplankton and zooplankton [20] as well as dynamics of microbial competition [8, 1, 22].

From a mathematical point of view, the dynamics of systems of type (1.1) and (1.2) has been frequently studied, see e.g. [6, 2, 12, 3, 10, 13, 11, 9, 4] and the references therein. In particular, system (1.2) always has a unique positive equilibrium at $(x, s) = ((1 - \lambda) (\lambda + a), \lambda)$ which attracts the whole positive space when $2\lambda + a > 1$. At $2\lambda + a = 1$ there is a Hopf bifurcation in which the equilibrium loses stability and a stable limit cycle, surrounding the equilibrium, is created. In particular, for $2\lambda + a < 1$ the equilibrium is a source and the cycle attracts the whole positive space (except the source), [2]. Our main results are analytical estimates of the size of this unique limit cycle when parameters values of a and λ are small. Namely, we assume (1.3) and in such cases the amplitude of the cycle becomes large and x and s may become very small during a large portion of the cycle. Biologically, this means that the modeled population exhibits small predator and prey abundances, indicating that the population suffers a relatively high risk of going extinct because of random perturbations. This underscores the importance of understanding the dynamics of systems of type (1.2) under assumption (1.3). To further motivate our analytical estimates, we mention that it is notrivial to obtain accurate numerical results by integrating the equations (1.2) using standard numerical methods when a and λ are small, see Section 5.

Before stating our main results, let us note that the above Rosenzweig-MacArthur systems are very simplified models of reality and therefore usually not directly applicable in biology without modifications. For example, it is clear from our main results that in model (1.2) predator and prey populations can decrease to unacceptable low abundances and still survive. However, we believe that even though our main results are proved for such simple models, they may be useful when investigating dynamics also in more complex and realistic systems, such as, e.g., systems modeling the interactions of several predators and one prey, or seasonally dependent systems, see e.g. [1, 14, 4].

Our main results are summarized in the following theorem.

Theorem 1 Let x_{max} and s_{max} be the maximal x- and s-values and let x_{min} and s_{min} be the minimal x- and s-values in the unique limit cycle of system (1.2) under assumption (1.3). Then the predator density satisfies

$$1 < x_{max} < 1.6$$
 and $\exp\left(-\frac{x_{max}}{a}\right) < x_{min} < \exp\left(-\frac{x_{max}}{a\kappa_1}\right)$,

and the prey density satisfies

$$0.9 < s_{max} < 1$$
 and $\exp\left(-\frac{x_{max}}{\lambda\kappa_2}\right) < s_{min} < \exp\left(-\frac{x_{max}}{\lambda\kappa_3}\right)$

where

$$1 < \kappa_1 = \frac{1 + e^{-2\frac{\lambda}{a}}}{1 - 2.1\lambda - 0.31a} < 1.32 \left(1 + e^{-2\frac{\lambda}{a}}\right),$$

$$1 > \kappa_2 = \frac{1}{1 + \lambda \left(1 - \ln\left(\lambda\right)\right)} > 0.75 \quad and \quad 1 < \kappa_3 = \frac{1}{1 - 0.3\lambda - a \left(1.3 - \ln\left(a\right)\right)} < 1.64.$$

From the expressions for κ_1, κ_2 and κ_3 in Theorem 1 we conclude that

$$\kappa_1 \searrow 1 \quad \text{if} \quad a \to 0 \quad \text{and} \quad \frac{\lambda}{a} \to 0,$$

$$\kappa_2 \nearrow 1 \quad \text{if} \quad \lambda \to 0,$$

$$\kappa_3 \searrow 1 \quad \text{if} \quad a \to 0 \quad \text{and} \quad \lambda \to 0.$$

Therefore, Theorem 1 yields the following remark.

Remark 1 Let x_{max} and s_{max} be the maximal x- and s-values and let x_{min} and s_{min} be the minimal x- and s-values in the unique limit cycle of system (1.2) under assumption (1.3). If both a and $\frac{\lambda}{a}$ are small, then the estimate

$$x_{min} \approx \exp\left(-\frac{x_{max}}{a}\right)$$

is good for the minimal predator biomass of the unique limit cycle. Similarly, if both a and λ are small, then the estimate

$$s_{min} \approx \exp\left(-\frac{x_{max}}{\lambda}\right)$$

is good for the minimal prey biomass of the unique limit cycle.

Before discussing the outline of the proof of Theorem 1, we state its analogue for the more standard version of the Rosenzweig-MacArthur system given in (1.1) as a corollary. In this setting, assumption (1.3) takes the form

$$\frac{H}{K} < 0.1, \qquad \frac{dH}{rK} < 0.1 \qquad \text{and} \qquad \frac{p-d}{r} = 1.$$
 (1.4)

The biological meaning of the first two inequalities is that the half saturation rate for predators (H) is assumed small compared to the carrying capacity of the prev (K), and that the death rate of predators (d) is assumed small compared to the growth rate of the prey (r) times K/H. The third assumption in (1.4) says that the growth rate of the prev (r) equals the difference between the efficiency of the predators (p) and the death rate of predators (d). Theorem 1 immediately implies the following result.

Corollary 1 Let X_{max} and S_{max} be the maximal predator and prey densities and let X_{min} and S_{min} be the minimal predator and prey densities of the unique limit cycle in system (1.1) under assumption (1.4). Then the predator density satisfies

$$1 < \frac{qX_{max}}{rK} < 1.6$$
 and $\exp\left(-\frac{qX_{max}}{rH}\right) < \frac{qX_{min}}{rK} < \exp\left(-\frac{qX_{max}}{rH\kappa_1}\right)$,

and the prey density satisfies

$$0.9 < \frac{S_{max}}{K} < 1 \qquad and \qquad \exp\left(-\frac{qX_{max}}{dH\kappa_2}\right) < \frac{S_{min}}{K} < \exp\left(-\frac{qX_{max}}{dH\kappa_3}\right),$$

where κ_1 , κ_2 and κ_3 are given by Theorem 1 with $a = \frac{H}{K}$ and $\lambda = \frac{dH}{rK}$. Moreover, if $\frac{H}{K}$ and $\frac{d}{r}$ are small, then the estimate $X_{min} \approx \frac{rK}{q} \exp\left(-\frac{qX_{max}}{rH}\right)$ is good for the minimal predator biomass, and if $\frac{H}{K}$ and $\frac{dH}{rK}$ are small, then the estimate $S_{min} \approx K \exp\left(-\frac{qX_{max}}{dH}\right)$ is good for the minimal prey biomass.

The proof of Theorem 1 consists of constructions of several Lyapunov-type functions and derivation of a large number of non-trivial estimates. We believe that these methods and constructions have values also beyond this paper as they present methods and ideas that, potentially, can be useful for proving analogous results for dynamics in similar systems as well as in more complex systems.

The proof is constructed in a way such that Theorem 1 is a direct consequence of four statements, namely Statement 1-4, which we prove in Sections 2, 3 and 4. In addition to the estimates in Theorem 1 it is also possible to find, from these statements, a positively invariant region trapping the unique limit cycle inside. In fact, the limit cycle will be inside an outer boundary consisting of the part of a trajectory \hat{T} with initial condition x(0) = 1.6, $s = \lambda$ and the part of $s = \lambda$ between $(1.6, \lambda)$ and the next intersection with $s = \lambda$ when $x > h(\lambda)$. It will also be outside an inner boundary consisting of the part of $s = \lambda$ between $(1, \lambda)$ and the next intersection with $s = \lambda$ when $x > h(\lambda)$. It will also be outside an inner boundary consisting of the part of a trajectory \check{T} with initial condition x(0) = 1, $s = \lambda$ and the part of $s = \lambda$ between $(1, \lambda)$ and the next intersection with $s = \lambda$ when $x > h(\lambda)$. Estimates for these boundaries can be found from given statements and lemmas, even if we do not write them explicitly here. We also point out that better but more complicated estimates than those summarized in Theorem 1 follow from lemmas which are used for the proof of Statements 1-4 and Theorem 1.

To outline the proof of Theorem 1 we first observe that the coordinate axes are invariant, and hence the region x, s > 0 is also invariant. Therefore, we consider solutions only for positive s and x. Moreover, system (1.2) has isoclines at x = h(s) and $s = \lambda$, which leads us to split the proof by introducing the following four regions:

Region 1, where x > h(s), $s > \lambda$ and x is growing and s decreasing. Region 2, where x > h(s), $s < \lambda$ and both x and s decrease. Region 3, where x < h(s), $s < \lambda$ and x decreases and s grows.

Region 4, where x < h(s), $s > \lambda$ and both x and s increase.

Any trajectory starting in Region 1 will enter Region 2 from where it will enter Region 3 and then Region 4 and finally Region 1 again, and the behaviour repeats infinitely. Figure 1 illustrates the four regions together with isoclines and points which will be used in the proof of Theorem 1. Behaviour and estimates for trajectories in different regions are examined in different sections. Behaviour in Region 1 are examined in Section 2. Section 3 considers Regions 2 and 3 while Region 4 is considered in Section 4. The main results in Regions 1-4 will be concluded in Statements 1-4. We end the paper by giving some numerical results in Section 5.

2 Estimates in Region 1

We begin this section by proving a lemma which gives a bounded region into which all trajectories will enter after sufficient time and which will be used in several places in the proof of Theorem 1.

Lemma 1 Consider the function

$$V_g(s) = \frac{\alpha (1-s)}{1+\beta (1-s)}$$
 where $\alpha = 2-\lambda+a$ and $\beta = \frac{\lambda+1}{a-2\lambda+3}$.

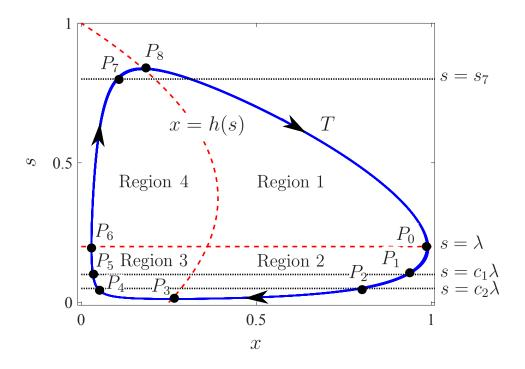


Figure 1: Notations of the four Regions 1-4, the points P_1 - P_8 on a trajectory T (blue, solid), and the isoclines x = h(s) and $s = \lambda$ (red, dotted) of system (1.2).

All solutions of system (1.2) under condition (1.3) with positive initial values will enter into the region determined by the inequalities $x < V_g(s), x > 0$, s > 0 and remain there.

Proof of Lemma 1. Let $U = x - \alpha (1 - s)$. Differentiation with respect to time and using (1.2) yield

$$U' = -(1-s)^{2}(s+\lambda) \alpha + \gamma (\lambda s - s - as - \lambda) < 0$$

for $\gamma \ge 0$ when $x = \alpha (1-s) + \gamma$. Thus all trajectories will enter the region $x < \alpha (1-s)$ and remain there, see Figure 2. Let also

$$V = (1 + \beta (1 - s)) x - \alpha (1 - s),$$

and notice that $\frac{\partial V}{\partial x}, \frac{\partial V}{\partial s} > 0$ since $0 < \beta < 1 < \alpha$ and, after sufficient time, s < 1 and $x < \alpha$. Calculating the derivative of V with respect to time we get

$$V' = -\frac{\alpha \left(1-s\right)^3 S}{\left(4-\lambda s-s+a-\lambda\right)^2}$$

at $x = V_q$, where

$$S = (\lambda + 1) (a - 3\lambda + 2) s + \lambda (a - \lambda + 4)^{2}.$$

Because S > 0 for $a, \lambda < 0.1$ we get $V' \leq 0$ for $0 < s \leq 1$ and V' = 0 only for s = 1. Because $\beta > 0$ we have $V_g < \alpha (1 - s)$ and since $h(s) < V_g(s)$ for 0 < s < 1 all trajectories

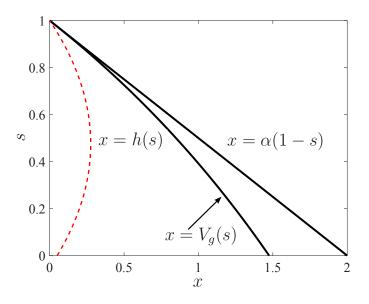


Figure 2: Geometry in the proof of Lemma 1.

entering $x < \alpha (1-s)$ also enter region $x < V_g$, where they remain because of the sign of V'. \Box

The maximal x-value for a trajectory is attended when it escapes from Region 1 to Region 2. In this section we will give estimates for maximal x-value, when trajectory starts on boundary of Region 1.

Statement 1 Any trajectory starting on the isocline x = h(s), $s > \lambda$ has a maximum x_0 before it enters Region 2 and $x_0 < 1.6$. Moreover, if the trajectory starts from a point where s > 0.9, then $x_0 > 1$.

We formulate the last part of the statement as lemma with own proof.

Lemma 2 Any trajectory starting on the isocline x = h(s), s > 0.9 has a maximum x_0 before it enters Region 2 and $x_0 > 1$.

Proof of Lemma 2. In Region 1 the x-value on the trajectory is growing while the s-value is decreasing, and x' is smallest for greatest λ and s' is smallest for smallest a. This implies that in Region 1, for any $a, \lambda \in [0, 0.1)$, the x-value for a trajectory of system (1.2) is always growing stronger than the x-value for a trajectory of the system obtained for a = 0 and $\lambda = 0.1$, since $\left|\frac{dx}{ds}\right|$ will then be smallest. By this fact we are able to construct a bound for the minimal value of x_0 by using system (1.2) with a = 0 and $\lambda = 0.1$ fixed.

We define the continuous function f by

$$f(s) = \begin{cases} 0.513 + 1.33s - 2s^2 & 0.7 < s \le 0.9\\ 1.045 - 0.13s - s^2 & 0.5 < s \le 0.7\\ 1.08 - 0.2s - s^2 & 0.3 < s \le 0.5\\ 0.975 + 0.45s - 2s^2 & 0.1 \le s \le 0.3 \end{cases}$$

and consider the function Y defined by Y(x, s) = x - f(s). The derivative of Y with respect to time, considering system (1.2) with a = 0, $\lambda = 0.1$ and substituting x = f(s), is a fourth order polynomial on each piece of definition. By standard techniques it can be shown that this derivative is positive on each piece. Thus, x grows faster than f(s) on the curve x = f(s). Moreover, for s = 0.9 we get f(s) = 0.09, meaning that the point (f(s), s) = (0.09, 0.9) is

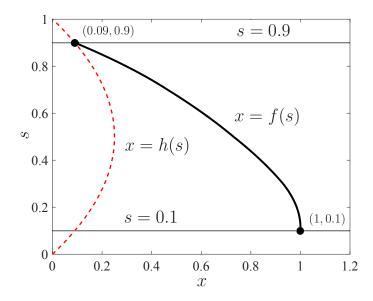


Figure 3: Geometry in the proof of Lemma 2.

on the isocline x = h(s) because h(0.9) = 0.09, see Figure 3. We conclude that trajectories intersect the pieces of x = f(s) transversally going from the region defined by x < f(s) to region where x > f(s). The isocline of any system (1.2) under condition (1.3) is above the isocline for the system we considered, meaning x is greater and also trajectories cannot intersect x = f(s) before s < 0.1. Moreover f(0.1) = 1. Thus any trajectory for any $a, \lambda \in [0, 0.1)$ under our conditions that start on the isocline x = h(s), s > 0.9, will at s = 0.1 have an x-value greater than 1 and consequently this holds also at $s = \lambda$. Therefore, $x_0 > 1$ and the proof of Lemma 2 is complete.

Proof of Statement 1. We first recall the notations from Lemma 1 and also the fact that the maximum of a trajectory taken for $s = \lambda$ before it enters Region 2 is less than $V_g(\lambda)$, and

$$V_g(\lambda) = -\frac{(\lambda - 1) (a - 2\lambda + 3) \alpha}{a - \lambda^2 - 2\lambda + 4}.$$

For $a, \lambda \in (0, 0.1]$, the derivative of $V_q(\lambda)$ with respect to a is

$$\frac{(1-\lambda)\left(a^2-2\,\lambda^2\,a-4\,\lambda\,a+8\,a+3\,\lambda^3-\lambda^2-15\,\lambda+14\right)}{\left(a-\lambda^2-2\,\lambda+4\right)^2} > 0,$$

and derivative of $V_{g}(\lambda)$ with respect to λ is

$$-\frac{a^3 + \lambda^2 a^2 - 8 \lambda a^2 + 10 a^2 + 20 \lambda^2 a - 52 \lambda a + 35 a - 2 \lambda^4 - 8 \lambda^3 + 55 \lambda^2 - 84 \lambda + 40}{(a - \lambda^2 - 2 \lambda + 4)^2} < 0.$$

Thus, $V_g(\lambda)$ is less than its value for a = 0.1 and $\lambda = 0$, which is less than 1.588. Since the estimate from below follows from Lemma 2, the proof of Statement 1 is complete.

3 Estimates in Region 2 and Region 3

We consider a trajectory T of system (1.2) under condition (1.3) with initial condition $x(0) = x_0$, $s(0) = \lambda$, where $1 < x_0 < 1.6$. We suppose c_1 and c_2 are such that $0 < c_2 < c_1 < \lambda$. If T intersects $s = c_2\lambda$ before escaping Region 2 we denote the point of first intersection with $s = c_1\lambda$ by $P_1 = (x_1, c_1\lambda)$ and the point of first intersection with $s = c_2\lambda$ by $P_2 = (x_2, c_2\lambda)$. We denote the next intersection with the isocline x = h(s) by $P_3 = (x_3, s_3)$, where $x_3 = h(s_3)$. The second intersection with $s = c_2\lambda$ we denote by $P_4 = (x_4, c_2\lambda)$ and the second intersection with $s = c_1\lambda$ by $P_5 = (x_5, c_1\lambda)$. The next intersection with $s = \lambda$ we denote by $P_6 = (x_6, \lambda)$. The lowest s-value of the trajectory before it escapes to Region 4 will be at P_3 and the lowest x-value at P_6 . The notations are illustrated in Figure 1, where there are added also points used in Section 4. We point out that trajectory T is normally not a cycle, even though such case is illustrated in Figure 1.

The main results in this section are given in Statements 2 and 3 which give main estimates in Regions 2 and 3. Statement 2 gives a lower and upper bound for minimal x-value and Statement 3 gives a lower and upper bound for minimal s-value of the part of the trajectory in Regions 2 and 3. Lemma 3 gives a better upper estimate for lowest x-value which is needed also in Section 4. These estimates will also serve as upper and lower estimates for the unique cycle of system (1.2) under condition (1.3). In the proofs of Statement 2 and Lemma 3 we assume $c_1 = e^{-2}$, $c_2 = e^{-4}$.

We here give these three main results of this section.

Lemma 3 Trajectory T intersects $s = e^{-4}\lambda$ before escaping Region 2 and for x_6 we have the estimate

$$x_6 < 1.015 \, e^{-2A - \frac{\theta(\tilde{x}_2)}{a + e^{-4}\lambda}} \tag{3.1}$$

where

$$\tilde{x}_2 = x_0 - 3.8 \lambda, \qquad \theta(\tilde{x}_2) = \tilde{x}_2 - (a + e^{-4}\lambda) \ln(\tilde{x}_2), \qquad A = \frac{(1 - e^{-2})\lambda}{a + e^{-2}\lambda}.$$

More general estimates than in Lemma 3 and Statement 2 are given in Lemma 4 and 5. These are formulated for general choices of parameters c_1 and c_2 , which are fixed in proofs of Lemma 3 and Statement 2.

Statement 2 For the intersection of trajectory T with the isocline $s = \lambda$ at $P_6 = (x_6, s_6)$ the following estimates are valid for the x-value.

$$e^{-\frac{x_0}{a}} < x_6 < e^{-\frac{x_0}{a\kappa_1}},$$
 (3.2)

where

$$1 < \kappa_1 < \frac{1 + e^{-2\frac{\lambda}{a}}}{1 - 2.1\lambda - 0.31a} < 1.32\left(1 + e^{-2\frac{\lambda}{a}}\right).$$
(3.3)

From Statement 2 it follows that for small $\frac{\lambda}{a}$ and a the estimate $e^{-\frac{x_0}{a}}$ is good for the minimal x-value on trajectory T.

Statement 3 For the intersection of trajectory T with the isocline x = h(s) at $P_3 = (x_3, s_3)$ the following estimates are valid for the s-value.

$$e^{-\frac{x_0}{\lambda\kappa_2}} < s_3 < e^{-\frac{x_0}{\lambda\kappa_3}},$$
 (3.4)

where

$$1 > \kappa_2 > \frac{1}{1 + \lambda \left(1 - \ln(\lambda)\right)} > 0.75,$$

and

$$1 < \kappa_3 < \frac{1}{1 - 0.3\lambda - a(1.3 - \ln(a))} < 1.64.$$

From Statement 3 we see that for small λ , *a* the estimate $e^{-\frac{x_0}{\lambda}}$ is good for the minimal *s*-value on *T*.

The proof of Statement 2 is following from Lemma 3 and Statement 1 and a short Lemma 14. The proofs of Lemmas 3-5 are built on Lemmas 6-9. Lemmas 6-7 give estimates for trajectory from start to P_2 ($c_2\lambda < s < \lambda$ in Region 2). Lemma 8 gives estimate of the behaviour between P_2 and P_4 ($s < c_2\lambda$) and Lemma 9 for the behaviour between P_4 and P_5 ($c_2\lambda < s < c_1\lambda$ in Region 3). Lemmas 6-9 use more new lemmas about which we inform later. The section ends with the proof of Statement 3.

Before we start with the proofs of the Statements and Lemma 3 we introduce Lemmas 4 and 5. Lemma 5 can be seen as corollary from Lemma 4. The proof of Lemma 3 is very similar to proof of Lemma 4. We wish to formulate the most general upper estimate for x_6 in Lemma 4. We find such an estimate in the case T intersects $s = c_2 \lambda$ before escaping Region 2 using auxiliary estimates for x_1 , x_2 , x_4 and x_5 . For the estimate we need some notations and assumptions.

We introduce the following notations

$$C_1 = (1 - c_1 + \ln(c_1))\lambda, \qquad C_2 = \left(c_1 - c_2 + \ln\left(\frac{c_2}{c_1}\right)\right)\lambda,$$
 (3.5)

and notice that $C_1, C_2 < 0$. Moreover, we let

$$H_0 = a + \lambda, \qquad H_1 = a + c_1 \lambda, \qquad H_2 = a + c_2 \lambda.$$
 (3.6)

Next, we assume that

$$C_1 > -\left(\sqrt{x_0} - \sqrt{H_0}\right)^2,$$
 (3.7)

and defined the function Q_1 by

$$Q_1(x) = x^2 - (H_0 + C_1 + x_0)x + H_0 x_0.$$
(3.8)

If (3.7) is satisfied, then Q_1 has a unique root x_1^+ in the interval $(\sqrt{H_0x_0}, x_0)$. Similarly, we assume that

$$C_2 > -\left(\sqrt{x_1^+} - \sqrt{H_1}\right)^2,$$
 (3.9)

and define the function Q_2 by

$$Q_2(x) = x^2 - (H_1 + C_2 + x_1^+) x + H_1 x_1^+.$$
(3.10)

Again, if (3.9) is satisfied we note that then Q_2 has a unique root x_2^+ in the interval $\left(\sqrt{H_1x_1^+}, x_1^+\right)$. We also introduce a function θ and a number \tilde{C} by

$$\theta(x) = x - H_2 \ln(x), \qquad \tilde{C} = \theta(x_2^+).$$
(3.11)

We make one more assumption

$$k = H_2 e^{\frac{\tilde{C}}{H_2}} > 4. ag{3.12}$$

Also the following notations are needed

$$\hat{z} = \frac{1}{\sqrt{k^2 - 4k}}, \qquad M = \frac{c_2}{c_1} \qquad \text{and} \qquad A = \frac{(1 - c_1)\lambda}{H_1}.$$
 (3.13)

With these assumptions and notations we can formulate an upper estimate for x_6 .

Lemma 4 Suppose assumptions (3.7), (3.9) and (3.12) are satisfied. Then the trajectory T intersects $s = c_2 \lambda$ before escaping Region 2 and for x_6 we have the estimate

$$x_6 < (1+\hat{z}) M^A e^{-\frac{\tilde{C}}{H_2}}.$$

From the definition of x_1^+ and x_2^+ , we obtain, for i = 1, 2, that $x_i^+ > x_i^*$ where x_i^* is the value of x_i^+ for a = 0.1, $\lambda = 0.1$ and $x_0 = 1$. This will give us a new estimate as a corollary which we call Lemma 5. To formulate the lemma we need the notation

$$D_1^* = 1 - \frac{H_0^*}{x_1^*}, \qquad D_2^* = 1 - \frac{H_1^*}{x_2^*},$$

where H_i^* are the values of H_i , i = 0, 1, when $a = \lambda = 0.1$, that is, $H_0^* = 0.2$ and $H_1^* = (1 + c_1) \cdot 0.1$. With these notations we can formulate next lemma.

Lemma 5 Suppose assumptions (3.7), (3.9) and (3.12) are satisfied. Then the trajectory T intersects $s = c_2 \lambda$ before escaping Region 2 and for x_6 we have the estimate

$$x_6 < (1+\hat{z}) M^A e^{-\frac{\theta(\tilde{x}_2)}{H_2}},$$

where

$$\tilde{x}_2 = x_0 + \frac{C_1}{D_1^*} + \frac{C_2}{D_2^*}.$$

Because C_i , i = 1, 2 depend only on λ , D_i^* only on λ and c_1 , \tilde{x}_2 does not depend on a, only on λ , c_1 and x_0 . If we choose $c_1 = e^{-2}$, $c_2 = e^{-4}$ we are able to prove that assumptions (3.7), (3.9) and (3.12) are satisfied and get Lemma 3.

Lemma 4 is based on Lemmas 6, 8 and 9. We now give these lemmas and also Lemma 7 needed for Lemma 3. Lemma 7 can be seen as a corollary of Lemma 6.

Lemma 6 Suppose assumptions (3.7) and (3.9) are satisfied. Then the trajectory T intersects $s = c_i \lambda$, i = 1, 2, before escaping Region 2 at points $P_1 = (x_1, c_1 \lambda)$ and $P_2 = (x_2, c_2 \lambda)$, where

$$x_1 > x_0 + \frac{C_1}{1 - \frac{H_0}{x_1^+}}$$
 and $x_2 > x_0 + \frac{C_1}{1 - \frac{H_0}{x_1^+}} + \frac{C_2}{1 - \frac{H_1}{x_2^+}}$ (3.14)

Moreover, if x_i^* are the values for x_i^+ , i = 1, 2, when $a = \lambda = 0.1$ and $x_0 = 1$, then the inequalities in (3.14) remain valid for all $a, \lambda < 0.1$ if x_i^+ are replaced by x_i^* .

Using Lemma 6 for special values of c_i after calculating some quantities we get a corollary.

Lemma 7 Suppose that $c_1 = e^{-2}$ and $c_2 = e^{-4}$. Then the trajectory T intersects $s = c_2 \lambda$ before escaping Region 2 at point $P_2 = (x_2, c_2 \lambda)$, where

$$x_2 > x_0 - 3.8\lambda.$$

Lemma 8 Let T^* be a trajectory of system (1.2) under conditions (1.3) with initial conditions $x(0) = u, s(0) = \lambda^* < \lambda, u > 2.5H^*$ and $H^* = a + \lambda^* > h(\lambda^*)$. Then the trajectory T^* next time intersects $s = \lambda^*$ at a point $P = (v, \lambda^*)$ where

$$v < (1 + \hat{z}) e^{-\frac{\tilde{\theta}(u)}{H^*}},$$

and where

$$\tilde{\theta}(u) = u - H^* \ln(u), \qquad \hat{z} = \frac{1}{\sqrt{\tilde{k}^2 - 4\tilde{k}}} \qquad and \qquad \tilde{k} = \frac{H^*}{u} e^{\frac{u}{H^*}}.$$

Lemma 9 Let T^* be a trajectory of system (1.2) under conditions (1.3) with initial conditions $x(0) = u, s(0) = c_2\lambda, u < h(c_2\lambda)$. The trajectory T^* next time intersects $s = c_1\lambda$ at a point $P_v = (v, c_1\lambda)$ where

$$v < u M^A$$
.

We now proceed to prove these lemmas. We start with Lemma 6 and 7. The proof of Lemma 6 is based on Lemmas 10 and 11 which we give here, before the proofs of Lemma 8 and 9. We consider a trajectory T_2 of system (1.2) under conditions (1.3) with initial condition $x(0) = u > h(c_1^*\lambda), s(0) = c_1^*\lambda, 0 < c_1^* \leq 1$. Let c_2^* be a number less than c_1^* . We introduce the quantities C and H and the function R by

$$C = \left(c_1^* - c_2^* + \ln\left(\frac{c_2^*}{c_1^*}\right)\right)\lambda, \qquad H = a + c_1^*\lambda, \qquad R(x) = x - u - H\ln\left(\frac{x}{u}\right).$$

We are interested in whether T_2 intersects $s = c_2^* \lambda$ before escaping Region 2. We are also interested in a lower estimate for the x-value of such an intersection. Lemma 10 gives an answer to these questions and Lemma 11 gives a more explicit estimate.

Lemma 10 If the equation R(x) = C has a solution $x = \bar{x}$, $H < \bar{x} < u$, then the trajectory T_2 intersects $s = c_2^* \lambda$ before escaping Region 2 at a point $\tilde{P} = (\tilde{x}, c_2^* \lambda)$, where $\tilde{x} > \bar{x}$.

Suppose H, C and u satisfy the following assumptions

$$0 < H < 0.2, \qquad H < u, \qquad -\left(\sqrt{u} - \sqrt{H}\right)^2 < C < 0,$$
 (3.15)

and define

$$\tilde{R}(x) = \left(1 - \frac{H}{x}\right)(x - u).$$

Then $Q(x) = (\tilde{R}(x) - C)x = x^2 - (H + C + u)x + Hu = 0$ has a unique root $x_+ \in (\sqrt{Hu}, u)$ and the following holds.

Lemma 11 If (3.15) is satisfied, then equation R(x) = C has exactly one solution \bar{x} for x > H and

$$\bar{x} > x_+ = u + \frac{C}{1 - \frac{H}{x_+}}.$$
(3.16)

Further if $H < H_m$ and x_m is the root of Q between \sqrt{Hu} and u for $H = H_m$ and u = 1, then

$$\bar{x} > u + \frac{C}{1 - \frac{H_m}{x_m}}.$$
 (3.17)

Proof of Lemma 10. We notice that the equation R(x) = C is equivalent to $U(x, c_2^*\lambda) = U(u, c_1^*\lambda)$, where

$$U(x,s) = x - H\ln(x) + s - \lambda \ln(s).$$
(3.18)

Because the equation has a solution \bar{x} , $H < \bar{x} < u$, and U is increasing in x and decreasing in s in Region 2 as long as H < x, the equation $U(x,s) = U(u,c_1^*\lambda)$ has a unique solution x(s) for any s between $c_2^*\lambda$ and $c_1^*\lambda$ and x(s) is increasing in s and $x(c_2^*\lambda) = \bar{x}$ and $x(c_1^*\lambda) = u$, see Figure 4. Derivation with respect to time gives $U'(x,s) = (h(s) - H)(s - \lambda) > 0$ in Region 2. Thus, because U(x,s) increases in x, the trajectory T_2 will remain in the region defined by x > x(s) until it intersects $s = c_2^*\lambda$ at \tilde{P} with $\tilde{x} > \bar{x}$. On trajectory part $U(x,s) > U(x(s),s) = U(u,c_1^*\lambda)$.

Proof of Lemma 11. We now use the auxiliary function $\tilde{R}(x) = (1 - \frac{H}{x})(x - u)$. From $\ln(\frac{x}{u}) > \frac{1}{x}(x - u)$ it follows that $R(x) < \tilde{R}(x)$ for x < u. Equation $\tilde{R}(x) = C$ has a unique solution x_+ in (\sqrt{Hu}, u) when (3.15) is satisfied. (\tilde{R} has a global minimum $\tilde{R}(\sqrt{Hu}) = -(\sqrt{u} - \sqrt{H})^2$ and $\tilde{R}(u) = 0$). Because $\tilde{R}(x) = C$ is equivalent with $Q(x) = 0, x_+$ is also the greatest root of Q. Equation R(x) = C has a unique solution \bar{x} in (H, u) such that $x_+ < \bar{x} < u$, because R(u) = 0 and $R(x_+) < \tilde{R}(x_+) = C$ and R is growing for x > H. Now we notice that Q(x) = 0 is equivalent to

$$x = u + \frac{C}{1 - \frac{H}{x}},$$

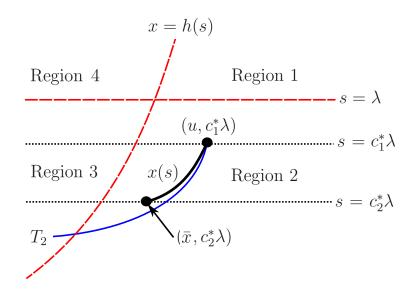


Figure 4: Geometry in the proof of Lemma 10.

from which we get (3.16).

To prove the second inequality we note that the function Q is increasing in H for x < u and decreasing in u for x > H, from which we conclude that x_+ is decreasing in H and increasing in u and, therefore, $\frac{H_m}{x_m} > \frac{H}{x_+}$ which implies (3.17). Thus, both inequalities of the lemma are proved and the proof is complete.

We can now prove Lemma 6.

Proof of Lemma 6. From Lemma 10 and Lemma 11 with $c_1^* = 1$, $c_2^* = c_1$, $C = C_1$, $H = H_0$, $u = x_0$ it follows that the trajectory T intersects $s = c_1\lambda$ before escaping Region 2, and that for this intersection the first inequality in Lemma 6 holds. Using Lemma 10 and Lemma 11 once again, this time with $c_1^* = c_1$, $c_2^* = c_2$, $C = C_2$, $H = H_1$, $u = x_1$, we conclude that T also intersects $s = c_2\lambda$ before escaping Region 2, and that for this intersection the second inequality in Lemma 6 holds. Indeed, to see that we can apply Lemma 11 here we observe that $u = x_1 > x_1^+ > \sqrt{H_0x_0} > a + \lambda > H_1$. Finally, we notice that H_0 and H_1 take their maximal values for $a = \lambda = 0.1$. Thus, the possibility to replace x_i^+ by x_i^* follows from inequality (3.17).

Proof of Lemma 7. We intend to use Lemma 6. Let $c_1 = e^{-2}$ and $c_2 = e^{-4}$. Using (3.5) and (3.6) we find $C_1 > -1.135\lambda$, $C_2 > -1.883\lambda$, $H_0 < 0.2$ and $H_1 < 0.1136$. Equation (3.8) with $x_0 = 1$ yields $x_1^* > 0.851$ and (3.10) with $x_1^+ = 0.851$ yields $x_2^* > 0.620$. Using these estimates we obtain $D_1 = 1 - \frac{H_0}{x_1^*} > 0.764$, $D_2 = 1 - \frac{H_1}{x_2^*} > 0.816$ and $\frac{C_1}{D_1} + \frac{C_2}{D_2} > -3.8\lambda$. Now, we note that the above estimates imply assumptions (3.7) and (3.9), and Lemma 7 now follows by an application of Lemma 6.

We have now proved Lemmas 6 and 7 and proceed to the proof of Lemma 8. Proof of Lemma

8 is based on Lemmas 12 and 13, we now introduce. We consider a trajectory T^* of system (1.2) under conditions (1.3) with initial conditions x(0) = u, $s(0) = \lambda^* < \lambda$, $u > a + \lambda^*$. Suppose $P = (v, \lambda^*)$ is the next intersection with $s = \lambda^*$. Let further

$$\theta(x) = x - H \ln(x) \,.$$

The following lemma which will also be used for Statement 3, gives estimates for v.

Lemma 12 Let \hat{x} be the solution to $\theta(x) = \theta(u), x < H = a + \lambda^*$ and \check{x} the solution to $\theta(x) = \theta(u), x < H = a$. Then for the next intersection of trajectory T^* with $s = \lambda^*$ at $P = (v, \lambda^*)$, it holds that $\check{x} < v < \hat{x}$.

Next lemma gives estimate for the equation in previous lemma.

Lemma 13 Suppose that C is a number such that $C > \theta(H)$ and suppose

$$k = He^{C/H} > 4, \qquad 0 < H < 0.2.$$

Then the equation

$$\theta(x) = C, \qquad x < H, \tag{3.19}$$

has a unique solution \bar{x} such that

 $e^{-C/H} < \bar{x} < (1+\hat{z}) e^{-C/H},$

where $\hat{z} = \frac{1}{\sqrt{k^2 - 4k}}$.

Proof of Lemma 12. The trajectory T^* escapes from Region 2 at a minimal s to Region 3, where s grows and after some time T^* intersects $s = \lambda^*$ at $P = (v, \lambda^*)$, see Figure 5. As in the proof of Lemma 10 we will make use of the function U defined in (3.18) to construct barriers for the trajectory T^* . We note that U is decreasing in s, increasing in x for x > H and decreasing in x for x < H. Moreover, $\theta(x) = U(x, \lambda^*)$.

We first prove the upper bound $v < \hat{x}$. Let $H = a + \lambda^*$ and let $\bar{s}(x)$ be the level curve to U such that $U(x, \bar{s}(x)) = \theta(u)$. The curve $\bar{s}(x)$ will have a minimum at $x = H = a + \lambda^*$ and intersect λ^* at $x = \hat{x}$ and also at x = u. Observe that, since $h(s) < h(\lambda^*) < \lambda^* + a = H$, the derivative of U with respect to time is positive: $U' = (h(s) - H)(s - \lambda) > 0$. Therefore, the trajectory T^* must stay below the curve $\bar{s}(x)$. On trajectory T^* we have $U(x,s) > U(x,\bar{s}(x)) = \theta(u) = \theta(\hat{x})$. Hence, recalling that U is decreasing in x for x < H, we have $v < \hat{x}$ and the upper bound follows.

The proof of the lower bound $\check{x} < v$ is similar. Let H = a and let $\underline{s}(x)$ be the level curve to U such that $U(x, \underline{s}(x)) = \theta(u)$. In this case, the derivative of U with respect to time is negative, and thus the trajectory T^* must stay above the curve $\underline{s}(x)$. On trajectory T^* we have $U(x, s) < U(x, \underline{s}(x)) = \theta(u) = \theta(\check{x})$, and it follows also that $\check{x} < v$. \Box

Proof of Lemma 13. It is clear that equation (3.19) must have a solution because $\theta(H) < C$ and $\theta(x) \to \infty$ for $x \to 0_+$. The solution is unique because θ is decreasing for x < H. Moreover, since $e^{-C/H} < H$ and $C < \theta(e^{-C/H})$, a solution \bar{x} of $\theta(x) = C$ must satisfy $\bar{x} > e^{-C/H}$, which proves the first inequality in Lemma 13.

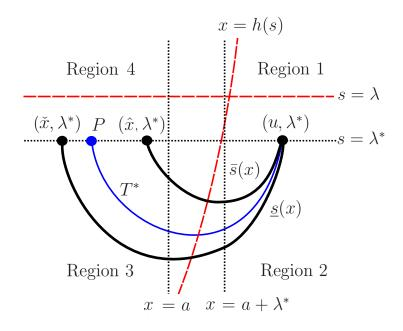


Figure 5: Geometry in the proof of Lemma 12.

Substitution of $x = (1+z) e^{-C/H}$ into $\theta(x)$ gives $\bar{\theta}(z) + C$ where $\bar{\theta}(z) = (1+z) e^{-C/H} - H \ln(1+z)$. Thus equation (3.19) is equivalent to $\bar{\theta}(z) = 0$. Let \bar{z} be the z-value corresponding to the solution \bar{x} ($\bar{x} = (1+\bar{z}) e^{-C/H}$). For z = 0 we get $\theta(x) = x + C > C$, so clearly $\bar{z} > 0$. We wish to find an upper estimate for \bar{z} . From $\ln(1+z) > \frac{z}{1+z}$ it follows that $\bar{\theta}(z) < (1+z) e^{-C/H} - \frac{Hz}{1+z} = \frac{e^{-C/H}}{1+z} \tilde{\theta}(z)$, where $\tilde{\theta}(z) = (1+z)^2 - kz$, $k = H e^{C/H}$. The function $\tilde{\theta}(z)$ has two roots because k > 4. We denote the smallest one by \tilde{z} . Clearly $\tilde{z} < \frac{k-2}{2}$, and $1 + \tilde{z} < k/2 < k$ which is equivalent to $\tilde{x} = (1+\tilde{z}) e^{-C/H} < H$. Because $\bar{\theta}(\tilde{z}) < \tilde{\theta}(\tilde{z}) = 0$ and $\bar{\theta}$ is decreasing in $(0, \tilde{z})$ we must have $\bar{z} < \tilde{z}$. Using the assumption k > 4 and the mean value theorem, we get an estimate for \tilde{z} :

$$\tilde{z} = \frac{k-2}{2} \left(1 - \sqrt{1 - \frac{4}{(k-2)^2}} \right) < \frac{k-2}{2} \cdot \frac{4}{(k-2)^2} \cdot \frac{1}{2\sqrt{1 - \frac{4}{(k-2)^2}}} = \frac{1}{\sqrt{k^2 - 4k}} = \hat{z}.$$

Now we conclude $0 < \bar{z} < \hat{z}$ and thereby $e^{-C/H} < \bar{x} < (1+\hat{z})e^{-C/H}$ and the lemma is proved.

We are now ready with the proofs of Lemma 12 and 13 and can use them for proving Lemma 8.

Proof of Lemma 8. The result follows from Lemma 12 and Lemma 13 by taking $H = H^*$ and $C = \tilde{\theta}(u)$. We observe that we will have $\tilde{k} > 4$ because $u > 2.5H^*$.

Now only Lemma 9 is left to be proved in order to give the proofs of Lemmas 3-5.

Proof of Lemma 9. The part of the trajectory between $P_u = (u, c_2\lambda)$ and P_v is in Region 3, where s' > 0 > x' and moreover $s < c_1\lambda$. There we get the following inequalities

$$\frac{dx}{ds} < \frac{\max x'}{\max s'} = \frac{(c_1 - 1)\lambda x}{(h(c_1\lambda) - x)s} < \frac{(c_1 - 1)\lambda x}{(a + c_1\lambda)s}$$

Integrating and using $u < c_2 \lambda$ we get

$$\int_{u}^{v} \frac{1}{x} dx < \int_{c_{2\lambda}}^{c_{1\lambda}} \frac{(c_{1}-1)\lambda}{a+c_{1\lambda}} \cdot \frac{1}{s} ds,$$

and, by using the notation in (3.13) we have $\ln(v) - \ln(u) < -A \ln(M^{-1})$ from which Lemma 9 follows.

We have now finished the proofs of all auxiliary results needed for Lemmas 3-5 and we will now continue by proving these lemmas.

Proof of Lemma 4. From Lemma 6 follows that the trajectory T intersects $s = c_2\lambda$ before escaping Region 2 at a point $P_2 = (x_2, c_2\lambda)$ where $x_2 > x_2^+$. From Lemma 7 it follows that $x_2^+ > x_0 - 3.8\lambda > 0.6$, and, therefore, we can apply Lemma 8 with $H^* = H_2 = a + c_2\lambda$. In particular, from Lemma 8 with $H^* = H_2$ and $\lambda^* = c_2\lambda$ it follows that the trajectory with initial condition $x(0) = x_2^+$, $s(0) = c_2\lambda = \lambda^*$ next time intersects $s = c_2\lambda$ at a point $\tilde{P}_4 = (\tilde{x}_4, c_2\lambda)$ where $\tilde{x}_4 < (1+\hat{z}) e^{-\frac{\theta(x_2^+)}{H_2}}$. Thus trajectory T intersects $s = c_2\lambda$ at a point $P_4 = (x_4, c_2\lambda)$, where $x_4 < \tilde{x}_4$. From Lemma 9 follows that a trajectory with initial condition $x(0) = \tilde{x}_4$, $s(0) = c_2\lambda$ next time intersects $s = c_1\lambda$ at a point $\tilde{P}_5 = (\tilde{x}_5, c_1\lambda)$, where $\tilde{x}_5 < \tilde{x}_4 M^A$. Thus trajectory T intersects $s = c_1\lambda$ next time at a point $P_5 = (x_5, c_1\lambda)$, where $x_5 < \tilde{x}_5$. Finally, because at $P_6 = (x_6, \lambda)$ (next intersection of T with $s = \lambda$), $x_6 < x_5$ we get

$$x_6 < x_5 < \tilde{x}_5 < \tilde{x}_4 M^A < (1+\hat{z}) M^A e^{-\frac{\theta(x_2^+)}{H_2}}$$

The proof of Lemma 4 is complete.

Proof of Lemma 5. The proof is analogous to the proof of Lemma 4. We only use Lemma 6 so that we replace x_2^+ by x_2^* and modify it by taking as H_0 and H_1 the values they get for $a = \lambda = 0.1$.

Proof of Lemma 3. The proof is analogous to proof of Lemma 4, we only use Lemma 7 instead of Lemma 6. In particular, from Lemma 7 it follows that the trajectory T intersects $s = e^{-4}\lambda$ before escaping Region 2 at a point $P_2 = (x_2, e^{-4}\lambda)$, where

$$x_2 > \tilde{x}_2 = x_0 - 3.8\lambda.$$

We now use Lemma 8 with $H^* = a + \lambda^*$, $\lambda^* = e^{-4}\lambda$ and $u = \tilde{x_2}$ to obtain $x_4 < \tilde{x}_4 = (1 + \hat{z}) e^{-\frac{\tilde{\theta}(\tilde{x}_2)}{a + e^{-4}\lambda}}$. To estimate \hat{z} , we carefully observe that the largest \hat{z} is obtained by setting $a = \lambda = 0.1$ and $x_0 = 1$. Indeed, we obtain $\hat{z} < 0.015$ and so

$$x_4 < \tilde{x}_4 = 1.015 e^{-\frac{\theta(\tilde{x}_2)}{a+e^{-4}\lambda}}.$$

From Lemma 9 follows that a trajectory with initial condition $x(0) = \tilde{x}_4$, $s(0) = e^{-4}\lambda$ next time intersects $s = e^{-2}\lambda$ at a point $\tilde{P}_5 = (\tilde{x}_5, e^{-2}\lambda)$, where $\tilde{x}_5 < \tilde{x}_4 M^A = \tilde{x}_4 e^{-2A}$. Thus trajectory T intersects $s = e^{-2}\lambda$ next time at a point $P_5 = (x_5, e^{-2}\lambda)$, where $x_5 < \tilde{x}_5$. Finally, because at $P_6 = (x_6, \lambda)$ we have $x_6 < x_5$, we get

$$x_6 < x_5 < \tilde{x}_5 < \tilde{x}_4 e^{-2A} < 1.015 e^{-2A - \frac{\theta(\tilde{x}_2)}{a + e^{-4\lambda}}},$$

which proves Lemma 3.

In order to prove Statement 2 we need one more lemma. The proof of it follows by using Lemma 13 with $C = \theta(u)$ and H = a, but it can also be proved shortly directly.

Lemma 14 Equation $\theta(x) = \theta(u)$, u > 1, where $\theta(x) = x - a \ln(x)$, a < 0.1, has a unique solution \bar{x} in (0, a) and $\bar{x} > e^{-\frac{u}{a}} = \check{x}$.

Proof. We first note that θ is decreasing in (0, a) and that θ has its global minimum at a. Moreover, $\theta(u) = u - a \ln(u) < u/a + e^{-u/a} = \theta(\check{x})$. Therefore, $\theta(a) < \theta(u) < \theta(\check{x})$ and thus there is a unique solution to $\theta(x) = \theta(u)$ between \check{x} and a.

We have now finished the proofs of all auxiliary lemmas and will proceed to the proofs of our main results for this section; Statement 2 and Statement 3.

Proof of Statement 2. Lemma 12 and Lemma 14 together give the lower estimate in Statement 2 if we use $\lambda^* = \lambda$ and $u = x_0$.

To prove the upper bound we first observe that from Statement 1 and Lemma 3 it follows that $x_0 - 3.8\lambda < \tilde{x}_2 < 1.6$, where \tilde{x}_2 is as defined in Lemma 3. Using this estimate we conclude, since $\frac{\ln(1.6)}{1.6} < 0.294$, that

$$\theta\left(\tilde{x}_{2}\right) = \tilde{x}_{2}\left(1 - H_{2}\frac{\ln\left(\tilde{x}_{2}\right)}{\tilde{x}_{2}}\right) > \tilde{x}_{2}\left(1 - 0.294H_{2}\right) > \left(x_{0} - 3.8\lambda\right)\left(1 - 0.294H_{2}\right).$$

From (3.1) in Lemma 3, using that $H_2 < H_1$, we get

$$\ln(x_6) < -2A - \frac{\theta(\tilde{x}_2)}{H_2} + \ln(1.015)$$

$$< \frac{-2(1-c_1)\lambda}{H_1} - \frac{(x_0 - 3.8\lambda)(1 - 0.294H_2) - H_2\ln(1.015)}{H_2}$$

$$< \frac{-2(1-c_1)\lambda - (x_0 - 3.8\lambda)(1 - 0.294H_2) + (a + c_2\lambda)\ln(1.015)}{H_1}$$

and hence, using that $1 < x_0$,

$$\ln(x_6) < \frac{-x_0 + (3.8 - 2(1 - c_1) + c_2 \ln(1.015) + 0.294c_2x_0)\lambda + (0.294x_0 + \ln(1.015))a}{H_1}$$

$$< \frac{-x_0(1 - 2.1\lambda - 0.31a)}{H_1} < -\frac{x_0}{1.32H_1}.$$

The above inequality gives the upper estimate in Statement 2 and the proof is complete. \Box

Proof of Statement 3. We denote by S_2 the part of the trajectory T between the initial point (x_0, λ) and $P_6 = (x_6, \lambda)$. Let $U(x, s) = x - H \ln(x) + s - \lambda \ln(s)$. We denote by \check{s} the solution to

$$U(x_0, \lambda) = U(a, s), \qquad H = a.$$
 (3.20)

The function U, for H = a, is decreasing in s ($s \leq \lambda$), decreasing in x for x < a and increasing in x for x > a. Thus the solutions to $U(x_0, \lambda) = U(x, s)$, $s \leq \lambda$, form a curve \check{S}_2 given by $s = \check{\sigma}(x)$, $x_6 \leq x \leq x_0$, where $\check{\sigma}$ has a minimum for x = a and is increasing for x > a and decreasing for x < a. Differentiating U with respect to time gives $U' = (h(\lambda) - H)(s - \lambda) < 0$ for $s < \lambda$ and $U(x, s) < U(x, \check{\sigma}(x))$ and $s > \check{\sigma}(x)$ for (x, s) on trajectory T.

We denote by \hat{s} the solution to

$$U(x_0,\lambda) = U(a+\lambda,s), \qquad H = a+\lambda.$$
(3.21)

Analogously we find that the solutions to $U(x_0, \lambda) = U(x, s), s \leq \lambda$ form a curve \hat{S}_2 given by $s = \hat{\sigma}(x), x_6 \leq x \leq x_0$, where $\hat{\sigma}$ has a minimum for $x = a + \lambda$ and is increasing for $x > a + \lambda$ and decreasing for $x < a + \lambda$. We now get U' > 0 for $s < \lambda$ and hence $U(x, s) > U(x, \hat{\sigma}(x))$ and $s < \hat{\sigma}(x)$ for (x, s) on trajectory T. We conclude that \hat{S}_2 and \check{S}_2 together form a closed region and S_2 is wholly inside this region. The s-values on \hat{S}_2 are greater than the corresponding s-values for T, except at the coinciding endpoints of the curves S_2 , \check{S}_2 and \check{S}_2 .

The minimum s-value on \tilde{S}_2 is \check{s} and it must be less than the minimal s-value on S_2 and we get $\check{s} < s_3$. Analogously we get $\hat{s} > s_3$, where \hat{s} is the minimum s-value on \hat{S}_2 . We will now find an estimate for the solution \check{s} to equation (3.20). To do so we first note that equation (3.20) is equivalent to

$$s - \lambda \ln(s) = x_0 - a \ln(x_0) + \rho(\lambda) - \rho(a) = L,$$

where $\rho(x) = x(1 - \ln(x))$. Because $-\lambda \ln(s) < s - \lambda \ln(s)$ and, since $1 < x_0$,

$$\hat{L} = x_0 + \rho(\lambda) - \rho(a) > L$$

and since $s - \lambda \ln(s)$ decreases in s, we get $\check{s} > e^{-\frac{\tilde{L}}{\lambda}}$. Moreover, from $\rho(a) > 0$ and $x_0 > 1$ it follows that $\hat{L} < x_0 + \rho(\lambda) < x_0(1 + \rho(\lambda))$ and thus

$$s_3 > \check{s} > e^{-\frac{\hat{L}}{\lambda}} > e^{-\frac{x_0}{\lambda\kappa_2}},$$

where $\kappa_2 > \frac{1}{1+\lambda(1-\ln(\lambda))}$. This proves the lower estimate in Statement 3.

To prove the upper estimate in Statement 3 we will now find an estimate for the solution \hat{s} to equation (3.21). To do so we first note that this equation is equivalent to

$$s - \lambda \ln(s) = x_0 - H \ln(x_0) + \rho(\lambda) - \rho(a + \lambda) = \mathring{L}.$$
(3.22)

To estimate the solution of (3.22) we will make use of Lemma 13. In particular, Lemma 13 with $H = \lambda$ and $C = \check{L}$ gives

$$\hat{s} < (1+\hat{z}) e^{-\frac{\hat{L}}{\lambda}}$$
 where $\hat{z} = \frac{1}{\sqrt{k^2 - 4k}}$. (3.23)

Next, we find a lower estimate of k. Using the inequality $\check{L} > 1 + \rho(\lambda) - \rho(a + \lambda) = \tilde{L}$, we see that $k = \lambda e^{\frac{\check{L}}{\lambda}} > \lambda e^{\frac{\check{L}}{\lambda}} = \tilde{k}$. The derivative with respect to a of \tilde{k} is of the same sign as the derivative of $-\rho(a + \lambda)$ with respect to a which is negative. \tilde{k} can also be written in form

$$\tilde{k} = e^{\frac{1}{\lambda} - \frac{a}{\lambda} + \left(1 + \frac{a}{\lambda}\right) \ln(a + \lambda)}$$

and the derivative of \tilde{k} with respect to λ can be seen to be

$$\frac{\partial \tilde{k}}{\partial \lambda} = \frac{\tilde{k}}{\lambda^2} \left(\lambda + a - 1 - a \ln \left(a + \lambda \right) \right)$$

which again is negative for our values of a and λ . Thus, \tilde{k} is greater than the value (> 324) it takes of $a = \lambda = 0.1$ and it follows that $\hat{z} < \frac{1}{\sqrt{\tilde{k}^2 - 4\tilde{k}}} < 0.004$. Using this estimate and (3.23) we conclude that $\hat{s} < 1.004e^{-\frac{\tilde{L}}{\lambda}}$.

For trajectory T we have $x_0 < 1.6$ and therefore $x_0 - H \ln(x_0) > x_0 (1 - 0.294 H)$. Moreover, $\rho(a + \lambda) - \rho(\lambda) < \rho(a)$ and we obtain

$$\ln(\hat{s}) < -\frac{x_0 (1 - 0.294 H) - \rho(a)}{\lambda} + \ln(1.004),$$

and so

$$\ln(\hat{s}) < -\frac{x_0}{\lambda} \left(1 - 0.294 H - \rho(a) - \lambda \ln(1.004)\right) < -\frac{x_0}{\lambda} \left(1 - 0.3 \lambda - a \left(1.3 - \ln(a)\right)\right).$$

Thus $s_3 < \hat{s} < e^{-\frac{x_0}{\lambda \kappa_3}}$, where κ_3 is as in Statement 3, and the proof is complete.

4 Estimates in Region 4

We again consider a trajectory T of system (1.2) under conditions (1.3) with initial condition $x(0) = x_0 > 1$, $s(0) = \lambda$. We are interested in the behaviour of the trajectory in Region 4. The trajectory enters Region 4 at point $P_6 = (x_6, \lambda)$. We are interested in the next intersection of the trajectory with $s = s_7 > 0.5$ at point $P_7 = (x_7, s_7)$ (if it occurs before escaping Region 4) and of the next intersection with the isocline x = h(s) at $P_8 = (x_8, s_8)$, where $x_8 = h(s_8)$. Lemma 3 from previous section gives an estimate for x_6 and we are able to show that for such x_6 the trajectory will intersect s = 0.8 before escaping Region 4 and the escaping occurs at P_8 , where $s_8 > 0.9$.

The main result is Statement 4 which is based on the following two lemmas.

Lemma 15 The trajectory T after intersecting $s = \lambda$ next time always intersects s = 0.8 at a point $P_7 = (x_7, 0.8)$, where $x_7 < 0.012$, before escaping Region 4.

Lemma 16 If trajectory T after intersecting $s = \lambda$ next time intersects s = 0.8 at a point $P_7 = (x_7, 0.8)$ where $x_7 < 0.012$ then it intersects the isocline s' = 0 next time for an s-value greater than 0.9.

From these lemmas follows

Statement 4 Trajectory T after intersecting $s = \lambda$ at P_4 escapes from Region 4 at an s-value greater than 0.9.

The trajectory in Region 4 is well estimated by $x = x_6 B$ for s < 0.8, where B is defined in (4.3). For s > 0.8 expression (4.12) gives a one-sided estimate for the trajectory while remaining in Region 4 and (4.13) gives an estimate for s_8 substituting m = 0.8.

The proof of Lemma 16 is at the end of the section. The proof of Lemma 15 is based on some lemmas we provide here. Lemma 15 uses Lemma 18 and Lemma 19. Lemma 18 gives us necessary conditions in form of inequalities for the trajectory to intersect $s = s_7$ before escaping Region 4 and an estimate for x-value at intersection point P_7 . Lemma 19 tells us that we have to check the inequalities only for $a, \lambda = 0.1$ to be sure they hold for all other parameters. Lemma 18 is based on Lemma 17 and Lemma 3, where Lemma 17 gives estimates in Region 4 and Lemma 3 takes care of estimates for trajectory in Regions 2 and 3. Lemma 17 is based on Lemma 20 and 21. Lemma 20 gives us estimates for trajectory in a part of Region 4 and Lemma 21 tells us that we need to check these estimates only for $s = \lambda$ and $s = s_7$ in order to be sure the trajectory will stay in the region.

We now give Lemmas 17-19. Lemma 19 can be proved directly, but the proof of Lemma 17, which is needed for proving Lemma 18, needs more lemmas and is given later.

Lemma 17 Suppose 0 < k < 1 and $s_7 \ge 0.5$. If

$$x_6 K_7 \left(\frac{1}{a+\lambda}\right)^{\frac{1}{k}} < (1-k) h(s_7)$$

$$(4.1)$$

where $K_7 = \left(e^{\frac{\lambda}{s_7}}\frac{s_7+a}{1-s_7}\right)^{\frac{1}{k}}$ and $x_6 < (1-k) h(\lambda)$, then the trajectory T intersects $s = s_7$ before escaping Region 4 and at the intersection $P_7 = (x_7, s_7)$ the estimate

$$x_7 < x_6 K_7 \left(\frac{1}{a+\lambda}\right)^{\frac{1}{k}}$$

is satisfied.

Lemma 3 gives estimate for x_6 and thus from Lemma 3 and Lemma 17 we get a new statement. For this we introduce the function $\eta(a, \lambda)$ to find out whether inequality (4.1) holds.

$$\eta(a,\lambda) = K_7 \left(\frac{1}{a+\lambda}\right)^{\frac{1}{k}} 1.015 e^{-2A - \frac{\theta(\tilde{x}_2)}{H_2}}$$

(Notations from Lemma 3 are used here).

Lemma 18 Suppose 0 < k < 1 and $s_7 \ge 0.5$. If

$$\eta(a,\lambda) < (1-k) h(s_7) \tag{4.2}$$

and $x_6 < (1-k) h(\lambda)$, then the trajectory T intersects $s = s_7$ before escaping Region 4 and at the intersection $P_7 = (x_7, s_7)$ the estimate $x_7 < \eta(a, \lambda)$ holds.

The following lemma tells us that to prove that (4.2) holds for all $a, \lambda \in [0, 0.1)$, it is enough to prove the inequality for $a = \lambda = 0.1$ fixed in the left hand side, i.e., $\eta(0.1, 0.1) < 0.1$ $(1-k) h(s_7).$

Lemma 19 The derivatives of $\eta(a, \lambda)$ with respect to a and λ are positive if $k \geq 0.9$.

Proof. Calculations give $\frac{\partial \eta}{\partial \lambda} = \xi_{\lambda} \eta(a, \lambda)$, where

$$\xi_{\lambda} = \frac{1}{s_7} - \frac{1}{k(a+\lambda)} - 2\frac{\partial A}{\partial \lambda} + 3.8\left(\frac{1}{H_2} - \frac{1}{\tilde{x}_2}\right) + \frac{\tilde{x}_2 c_2}{H_2^2}$$

and

$$\frac{\partial A}{\partial \lambda} = \frac{(1-c_1)a}{H_1^2} < \frac{0.9a}{H_1^2} < \frac{0.9}{H_1}.$$

For ξ_{λ} we get the estimate

$$\xi_{\lambda} > -\frac{1}{k(a+\lambda)} - \frac{1.8}{H_1} + \frac{3.8}{H_2} - \frac{3.8}{0.6} > -\frac{3}{H_2} + \frac{3.8}{H_2} - \frac{3.8}{0.6} > \frac{0.8}{H_2} - \frac{3.8}{0.6} > 0,$$

because $H_2 < 0.11$. Thus, since $\eta(a, \lambda) > 0$ we conclude that $\eta(a, \lambda)$ is increasing in λ . Calculations also give $\frac{\partial \eta}{\partial a} = \xi_a \eta (a, \lambda)$, where

$$\xi_a = \frac{1}{k(s_7 + a)} - \frac{1}{k(a + \lambda)} + 2\frac{(1 - c_1)\lambda}{H_1^2} + \frac{\tilde{x}_2}{H_2^2}.$$

For ξ_a we get the estimate

$$\xi_a > -\frac{1}{k(a+\lambda)} + \frac{\tilde{x}_2}{H_2^2} > -\frac{1}{kH_2} + \frac{0.6}{H_2^2} = \frac{1}{H_2} \left(\frac{0.6}{H_2} - \frac{1}{k}\right) > 0.$$

Thus, $\eta(a, \lambda)$ is increasing also in a and the proof of the Lemma 19 is complete.

We now proceed to the proof of Lemma 17, which follows from Lemma 20 and 21. These lemmas we formulate now. For the statements we need the following notations:

$$B = E_1 E_2 E_3 E_4, (4.3)$$

where

$$E_1 = \left(\frac{s+a}{s}\right)^{k_2}, \qquad E_2 = \left(\frac{\lambda}{a+\lambda}\right)^{k_2}, \qquad (4.4)$$

$$E_{3} = \left(\frac{(s+a)(1-\lambda)}{1-s}\right)^{k_{3}}, \qquad E_{4} = \left(\frac{1}{a+\lambda}\right)^{k_{3}}, \qquad (4.5)$$
$$k_{2} = \frac{\lambda}{a} \qquad \text{and} \qquad k_{3} = \frac{1-\lambda}{1+a}.$$

a

Lemma 20 Suppose that $x_6 < (1 - k) h(\lambda)$. Then as long as the trajectory stays in the region determined by x < (1 - k) h(s) the following estimates are valid:

$$x < x_6 B^{\frac{1}{k}} \tag{4.6}$$

and, when $s \geq 0.5$,

$$x < x_6 K \left(\frac{1}{a+\lambda}\right)^{\frac{1}{k}}$$
 where $K = \left(e^{\frac{\lambda}{s}} \cdot \frac{s+a}{1-s}\right)^{\frac{1}{k}}$. (4.7)

Lemma 21 Suppose $x_6 < (1-k) h(\lambda)$ and $x_6 (B_7)^{\frac{1}{k}} < (1-k) h(s_7)$, where B_7 is the value B takes for $s = s_7 \ge 0.5$. Then the trajectory T intersects x = (1-k) h(s) next time after P_6 for $s > s_7$ and is inside the region determined by x < (1-k) h(s) before it intersects $s = s_7$.

Proof of Lemma 20. When x < (1-k) h(s) we have s' > kh(s) s > 0 and x' > 0. Thus we get the inequality

$$\frac{dx}{ds} < \frac{(s-\lambda)s}{kh(s)s}.$$

Integrating gives

$$x < x_6 \left(\frac{F(s)}{F(\lambda)}\right)^{\frac{1}{k}}$$
 where $F(y) = \frac{(y+a)^{k_1}}{y^{k_2}(1-y)^{k_3}}$ (4.8)

and where $k_1 = \frac{a+\lambda}{a(a+1)}$. But

$$\frac{F(s)}{F(\lambda)} = \left(\frac{s+a}{\lambda+a}\right)^{k_1} \left(\frac{\lambda}{s}\right)^{k_2} \left(\frac{1-\lambda}{1-s}\right)^{k_3}$$

and because $k_1 = k_2 + k_3$ we get

$$\frac{F(s)}{F(\lambda)} = \left(\frac{s+a}{s}\right)^{k_2} \left(\frac{\lambda}{\lambda+a}\right)^{k_2} \left(\frac{(1-\lambda)(s+a)}{1-s}\right)^{k_3} \left(\frac{1}{\lambda+a}\right)^{k_3}.$$

Choosing $B = \frac{F(s)}{F(\lambda)} = E_1 E_2 E_3 E_4$ we get estimate (4.6).

To prove (4.7) we note that for E_i , i = 1, 2, 3, 4 we get the following estimates

$$E_{1} = \left(\left(1 + \frac{1}{\frac{s}{a}} \right)^{\frac{s}{a}} \right)^{\frac{s}{a}} < e^{\frac{\lambda}{s}}, \qquad E_{2} = \frac{1}{\left(1 + \frac{1}{k_{2}} \right)^{k_{2}}} < 1$$
$$k_{3} < 1, \qquad E_{3} < \left(\frac{s+a}{1-s} \right)^{k_{3}} < \frac{s+a}{1-s}, \qquad E_{4} < \frac{1}{\lambda+a}$$

All these estimates together give (4.7).

Proof of Lemma 21. We first claim that the assumptions in the lemma implies

$$\frac{B(s)^{\frac{1}{k}}}{h(s)} < \frac{1-k}{x_6} \quad \text{for all} \quad s \in [\lambda, s_7].$$

$$(4.9)$$

Next, assume, by way of contradiction, that the trajectory T intersects the curve x = (1 - k) h(s) for some $s \in [\lambda, s_7]$. Using claim (4.9) we then obtain $x_6B(s)^{\frac{1}{k}} < x$ for the point of intersection. But from (4.6) in Lemma 20 it follows that $x < x_6B(s)^{\frac{1}{k}}$ as long as T stays in the region defined by x < (1 - k) h(s). Using continuity this leads to a contradiction. Hence, we conclude that the trajectory T intersects x = (1 - k) h(s) next time, after P_6 , for $s > s_7$ and T is inside the region determined by x < (1 - k) h(s) before it intersects $s = s_7$.

To finish the proof of Lemma 21 it remains to prove that claim (4.9) holds true. To do so we observe that differentiating $G(s) = \frac{F(s)^{\frac{1}{k}}}{h(s)}$ with respect to s, where F(s) is given by (4.8), gives

$$G'(s) = \frac{F(s)^{\frac{1}{k}}}{k(1-s)^2 s(s+a)^2} G^*(s),$$

where

$$G^{*}(s) = 2ks^{2} + (ak - k + 1)s - \lambda.$$

We conclude that G(s) has a unique minimum between $s = \lambda$ and s = 0.5, when $a, \lambda < 0.1$ and 0 < k < 1, because

$$\frac{9\lambda (a+2\lambda -1)}{10} = G^*(\lambda) < 0 < G^*(0.5) = \frac{9a-20\lambda +10}{20},$$

and G^* is increasing in s. Thus, the maximal value of G in $[\lambda, s_7]$ is either $G(\lambda)$ or $G(s_7)$. Claim (4.9) now follows since $\frac{G(s)}{F(\lambda)\frac{1}{k}} = \frac{B(s)\frac{1}{k}}{h(s)}$ and the assumptions in the lemma equals

$$\frac{B(\lambda)^{\frac{1}{k}}}{h(\lambda)} < \frac{1-k}{x_6} \quad \text{and} \quad \frac{B(s_7)^{\frac{1}{k}}}{h(s_7)} < \frac{1-k}{x_6}$$

The proof of Lemma 21 is complete.

We are now ready with proofs of Lemmas 20 and 21 and can use them for getting proofs of Lemma 17 and 18.

Proof of Lemma 17. The proof follows from Lemma 20 and 21. Lemma 21 tells that the trajectory will be inside the region x < (1-k) h(s) and then Lemma 20 gives us the necessary estimates.

Finally, we are ready with all proofs of auxiliary results and can prove the main Lemmas 15 and 16 from which Statement 4 follows.

Proof of Lemma 15. We choose k = 0.9 and $s_7 = 0.8$ and calculate $\eta(0.1, 0.1) < 0.012 < (1-k) h(s_7)$ and then from Lemma 19 it follows that inequality (4.2) holds for all $a, \lambda \in [0, 0.1)$.

Since $\eta(a, \lambda) < 0.012$ it follows that $x_6 K_7 \left(\frac{1}{a+\lambda}\right)^{\frac{1}{k}} < 0.012$ and because $K_7 > 1$ we also get, using k = 0.9, that $x_6 < 0.012 \cdot (a+\lambda) < (1-k) h(\lambda)$. Lemma 15 now follows by an application of Lemma 18.

Proof of Lemma 16. We consider trajectories of system (1.2) in region

$$E_{m,s_7} = \{(x,s) \mid 0 < x < m(1-s), s > s_7\},\$$

where $m \leq s_7$. Observe that

$$m(1-s) \leq s_7(1-s) < s(1-s) < (s+a)(1-s) = h(s).$$

In E_{m,s_7} we get the estimates

$$s' > (m(1-s) - x)s, \quad x' < sx$$
 and hence $\frac{ds}{dx} > \frac{m(1-s) - x}{x}.$ (4.10)

Let us consider a trajectory with initial condition $x(0) = x_7$, $s(0) = s_7$, where $x_7 < m(1-s_7)$. Using (4.10), we conclude that as long as this trajectory remains in E_{m,s_7} , it will be in the subregion bounded by the trajectory of the linear system

$$s' = m(1-s) - x, \quad x' = x,$$
 (4.11)

with initial condition $x(0) = x_7$, $s(0) = s_7$ and the lines x = m(1-s) and x = 0. Solving system (4.11) we find that the trajectory follows the curve

$$s = d\left(\frac{x_7}{x}\right)^m + 1 - \frac{x}{1+m}$$
 with $d = s_7 + \frac{x_7}{1+m} - 1.$ (4.12)

The trajectory leaves E_{m,s_7} when x = m (1-s). (Observe that then s' = 0 for (4.11)). Substituting x = m (1-s) into (4.12) we get

$$\frac{dx_7^m}{m^m \left(1-s\right)^m} + 1 - s - \frac{m}{m+1} \left(1-s\right) = 0,$$

which is equivalent to

$$1 - s = \frac{(-d)^{\frac{1}{m+1}} x_7^{\frac{m}{m+1}}}{m^{\frac{m}{m+1}}} (1+m)^{\frac{1}{m+1}}.$$
(4.13)

The above expression for 1 - s increases with x_7 , for all $m \ge 0$, because

$$\frac{\partial}{\partial x_7} \left(-dx_7^m \right) = -\left(\frac{x_7}{1+m} + m \left(s_7 + \frac{x_7}{m+1} - 1 \right) \right) x_7^{m-1} = x_7^{m-1} \left(m \left(1 - s_7 \right) - x_7 \right) > 0.$$

Thus, a lower boundary for the maximal s can be calculated from (4.13) for given (x_7, s_7) choosing $m = s_7$. Calculations show that if $s_7 = 0.8$ and $x_7 < 0.012$, then the maximal s is greater than 0.9379. We observe that system (4.11) is not depending on a or λ . Hence, the results are independent of these parameters. The proof of Lemma 16 is complete.

5 Numerical results

Before comparing our analytical estimates to numerical simulations, let us mention that to achieve accurate numerics of system (1.2) under assumption (1.3) we recommend to transform the equations (e.g. log transformations) to avoid variables taking on very small values. Imposing linear approximations near the unstable equilibria at (x, s) = (0, 0) and (x, s) = (0, 1) are also helpful. Indeed, implementing MATLABs ode-solver ODE45 directly on system (1.2) may result in trajectories not satisfying Theorem 1, when $a \leq 0.2$ and $\lambda \leq 0.2a$, unless tolerance settings are forced to minimum values. The true trajectory comes to much smaller population densities and also spend more time at these very low population abundances. Therefore, one has to be careful, since such results would give, e.g., a far to good picture of the populations chances to survive from any perturbation.

In Figure 6 the maximal x- and s-values, x_{max} and s_{max} , for the unique limit cycle are plotted as functions of the parameters a and λ , together with the analytical estimates given in Theorem 1. Similarly, in Figure 7 the minimal x- and s-values, x_{min} and s_{min} , for the unique limit cycle are plotted. The analytical estimates for x_{min} and s_{min} is produced by using the corresponding estimate for the maximal x-value, $x_{max} = 1.6$.

Suppose now that (x_{max}, λ) , $(h(s_{min}), s_{min})$ and (x_{min}, λ) are points on the simulated limit cycle and let τ_s and τ_x be such that

$$s_{min} = \exp\left(-\frac{x_{max}}{\tau_s\lambda}\right)$$
 and $x_{min} = \exp\left(-\frac{x_{max}}{\tau_xa}\right)$.

We can thus say that τ_s and τ_x are measures of how good the approximations

$$s_{min} \approx \exp\left(-\frac{x_{max}}{\lambda}\right)$$
 and $x_{min} \approx \exp\left(-\frac{x_{max}}{a}\right)$,

stated in Remark 1, are. Figure 8 shows level curves of the functions τ_s and τ_x in the $a\lambda$ -plane for $a, \lambda \in (0.01, 0.1)$. From Figure 8 (a) we can observe that the approximation for s_{min} is good for $a \approx \lambda$, while Figure 8 (b) shows that the approximation for x_{min} is good for $\lambda \approx 0.01$.

We end this section by plotting the functions τ_x and τ_s , for small values of a, as functions of λ in Figure 9 together with the analytical estimates for τ_x and τ_s given by κ_1 , κ_2 and κ_3 in Theorem 1. As λ and $\frac{\lambda}{a}$ approaches zero, the lower estimate for τ_s approaches 1 ($\kappa_2 \rightarrow 1$) while κ_1 and κ_3 , giving upper estimates of τ_x and τ_s , stays a bit away from 1 for all λ .

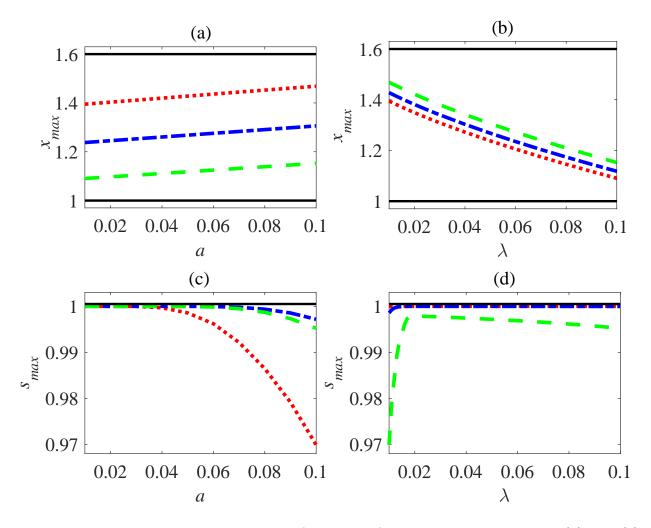


Figure 6: The maximal x- and s-values as functions of the parameters a and λ . (a) and (c): $\lambda = 0.1$ (green, dashed), $\lambda = 0.05$ (blue, dashdot), $\lambda = 0.01$ (red, dotted). (b) and (d): a = 0.1 (green, dashed), a = 0.05 (blue, dashdot), a = 0.01 (red, dotted). Black solid lines show analytical estimates for x_{max} and s_{max} from Theorem 1.

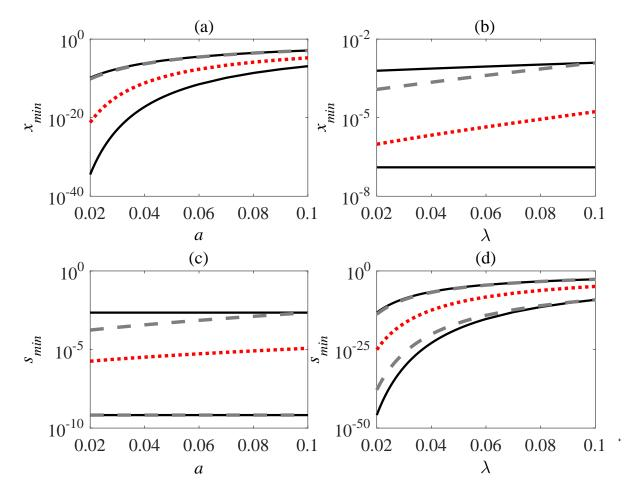


Figure 7: The minimal x- and s-values as functions of the parameters a and λ (red, dotted): (a) and (c): $\lambda = 0.1$. (b) and (d): a = 0.1. Grey dashed curves show analytical estimates for x_{min} and s_{min} given in Theorem 1 using κ_1 , κ_2 and κ_3 , while black solid curves show estimates produced by using the bounds of κ_1 , κ_2 and κ_3 given in Theorem 1.

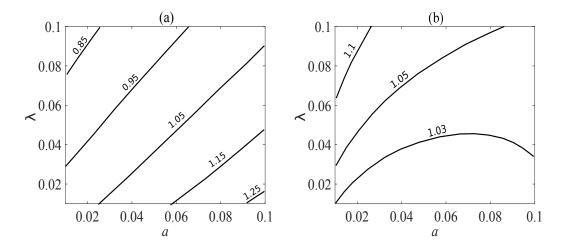


Figure 8: Level curves of (a) τ_s and (b) τ_x as functions of a and λ . Observe the nonlinear steps between curves for τ_x . The function τ_s is close to one when $a \approx \lambda$, while τ_x is close to one when $\lambda \approx 0.01$.

.

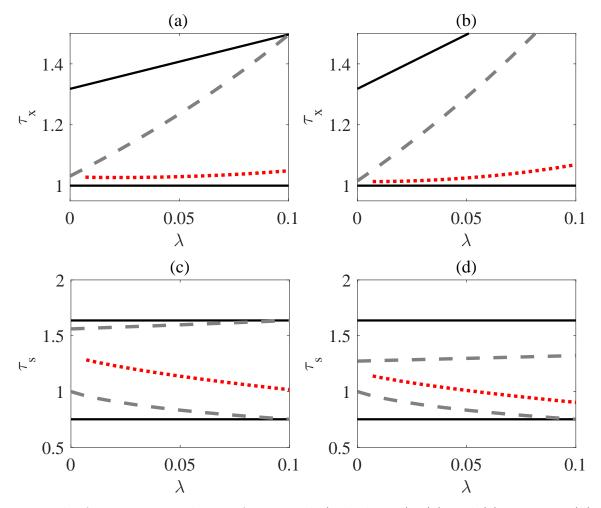


Figure 9: The functions τ_s and τ_x as functions λ (red, dotted): (a) and (c) a = 0.1, (b) and (d) a = 0.05. Grey dashed curves show analytical estimates for τ_x and τ_s given by κ_1 , κ_2 and κ_3 in Theorem 1, while the black solid curves show analytical estimates produced by using the bounds of κ_1 , κ_2 and κ_3 in Theorem 1.

•

References

- [1] Butler G. J., S. B. Hsu, P. Waltman. *Coexistence of competing predators in a chemostat.* Journal of Mathematical Biology 17.2 (1983): 133-151.
- [2] Cheng K-S. Uniqueness of a limit cycle for a predator-prey system. SIAM Journal on Mathematical Analysis 12.4 (1981): 541-548.
- [3] Ding S-H. Global structure of a kind of predator-prey system. Applied Mathematics and Mechanics 9.10 (1988): 999-1003.
- [4] Eirola T., A.V. Osipov, G. Söderbacka. Chaotic regimes in a dynamical system of the type many predators one prey. Research reports A 386, Helsinki University of Technology, 1996.
- [5] Gonzlez-Olivares E., R. Ramos-Jiliberto. Dynamic consequences of prey refuges in a simple model system: more prey, fewer predators and enhanced stability. Ecological modelling 166.1 (2003): 135-146.
- [6] Hastings A. Global stability of two species systems. Journal of Mathematical Biology 5.4 (1977): 399-403.
- [7] Hastings A. Population Biology, concepts and models. Springer, New York, 1998.
- [8] Hsu S-B, S. Hubbell, P. Waltman. A mathematical theory for single-nutrient competition in continuous cultures of micro-organisms. SIAM Journal on Applied Mathematics 32.2 (1977): 366-383.
- [9] Hsu S-B, T-W Huang. Global stability for a class of predator-prey systems SIAM Journal on Applied Mathematics 55.3 (1995): 763-783.
- [10] Huang X-C. Uniqueness of limit cycles of generalised Liénard systems and predator-prey systems. Journal of Physics A: Mathematical and General 21.13 (1988): L685.
- [11] Huang X-C, S. J. Merrill. Conditions for uniqueness of limit cycles in general predator-prey systems. Mathematical biosciences 96.1 (1989): 47-60.
- [12] Keener J. P. Oscillatory coexistence in the chemostat: a codimension two unfolding. SIAM Journal on Applied Mathematics 43.5 (1983): 1005-1018.
- [13] Kuang Y., H. I. Freedman. Uniqueness of limit cycles in Gause-type models of predator-prey systems. Mathematical Biosciences 88.1 (1988): 67-84.
- [14] Rinaldi S., S. Muratori, Y. Kuznetsov. Multiple attractors, catastrophes and chaos in seasonally perturbed predator-prey communities. Bulletin of mathematical Biology 55.1 (1993): 15-35.
- [15] Rosenzweig M. L. Paradox of enrichment: destabilization of exploitation ecosystems in ecological time. Science 171.3969 (1971): 385-387.

- [16] Rosenzweig M. L., R. MacArthur. Graphical representation and stability conditions of predator-prey interaction. American Naturalist (1963) 97, 209-223.
- [17] Wang J., J. Wei, J. Shi. Global bifurcation analysis and pattern formation in homogeneous diffusive predatorprey systems. Journal of Differential Equations 260.4 (2016): 3495-3523.
- [18] May R. M. Limit cycles in predator-prey communities. Science 177.4052 (1972): 900-902.
- [19] May R. M. Stability and Complexity in Model Ecosystems. Princeton University Press, 1974, Princeton. p. 261.
- [20] Medvinsky A. B., Petrovskii S. V., Tikhonova I. A., Malchow H. & Li B. L. Spatiotemporal complexity of plankton and fish dynamics. SIAM review 44.3 (2002): 311-370.
- [21] Murray J. D. Mathematical Biology. Springer, Berlin, 1989, p. 767.
- [22] Smith H. L., P. Waltman. The theory of the chemostat: dynamics of microbial competition. Cambridge university press, 1995.
- [23] Turchin P. Complex Population Dynamics, Princeton university press, 2003.
- [24] Yodzis P. Introduction to Theoretical Ecology. Harper and Row, New York, 1989, p. 384.