Improved magneto-optical trapping of Ca

Michael Mills,¹ Prateek Puri,¹ Yanmei Yu,^{2,3} Andrei Derevianko,³ Christian Schneider,¹ and Eric R. Hudson¹

¹Department of Physics and Astronomy, University of California – Los Angeles, Los Angeles, California, 90095, USA

²Beijing National Laboratory for Condensed Matter Physics,

Institute of Physics, Chinese Academy of Sciences, Beijing 100190,China

³Department of Physics, University of Nevada, Reno, Nevada 89557, USA

(Dated: January 19, 2017)

We investigate the limiting factors in the standard implementation of the Ca magneto-optical trap. We find that intercombination transitions from the 4s5p 1P_1 state used to repump electronic population from the 3d4s 1D_2 state severely reduce the trap lifetime. We explore seven alternative repumping schemes theoretically and investigate five of them experimentally. We find all five of these schemes yield a significant increase in trap lifetime and consequently improve the number of atoms and peak atom density by as much as $\sim 20\times$ and $\sim 6\times$, respectively. One of these transitions, at 453 nm, is shown to approach the fundamental limit for a Ca magneto-optical trap with repumping only from the 3d4s 1D_2 state, yielding a trap lifetime of \sim 5 s.

I. INTRODUCTION

The magneto-optical trap (MOT) [1] is an integral part of atomic and molecular physics, where it is the starting point for a variety of experiments including precision tests of fundamental physics [2], studies of quantum many-body physics [3], and production of ultracold molecules [4, 5]. At present, atomic MOTs have been constructed for atoms within Groups 1, 2, 6, 12, and 18, as well as the lanthanides. Extension to atoms in other Groups is often limited by the availability of appropriate laser technology for driving the necessary cooling transitions and complications due to the electronic structure of the atom. For example, if there are multiple electronic states below the upper electronic state of the primary laser cooling transition, then radiative decay into these lower levels can severely reduce, and even eliminate, the laser cooling force. For these reasons, the Group 1 atoms, with their lone optically active, unpaired electron, provide the simplest, and often best performing, MOTs.

Nonetheless, the same 'complications' that can limit the laser cooling process often host interesting and useful phenomena. A prime example of this are the ${}^{3}P$ states of Group 2(-like) atoms, which, while detrimental to the performance of a standard MOT, allow the construction of next-generation optical atomic clocks that outperform the Cesium standard [6]. One such MOT of this type is the Ca MOT. Calcium MOTs have been utilized in atomic optical clock experiments using the 657 nm ${}^{3}P_{1} \leftarrow {}^{1}S_{0}$ intercombination line [7–9] and have significant appeal due to their simplicity of construction as portable optical frequency standards [10]. However, despite this appeal, the details of the Ca electronic structure lead to relatively poor performance of Ca MOTs, including a short trap lifetime limited by optical pumping into dark states and a low achievable peak atomic density. For these reasons, other Group 2(-like) atoms such as Sr, Yb, and Hg have become more popular choices for optical frequency standards [6, 11].

Given the potential of Ca as a portable frequency stan-

dard, as well as its utility in our own experiments as a sympathetic coolant for molecular ions [4], we have performed a detailed combined experimental and theoretical study of Ca MOT operation. Specifically, relativistic many-body calculations are performed for the first 75 energy levels of the Ca atom, providing reliable electronic structure and transition matrix elements for this multi-electron atom. The results of this calculation are incorporated into a rate equation model for the populations in the Ca atom, which is used to evaluate specific repumping schemes and identify seven promising transitions. In total, we experimentally investigate five alternative repumping schemes and find that all of them vield Ca MOTs with lifetimes and atom numbers improved by $\sim 10\times$ over the traditional scheme described in Ref. [12]. The best of these schemes, which utilizes repumping to a highly configuration-mixed state with a 453 nm repumping laser, produces a Ca MOT with lifetime, number, and density improved over the standard MOT by $\sim 25\times$, $\sim 20\times$, and $\sim 6\times$, respectively.

In the remainder of this paper, we first present the details of the relativistic many-body calculation of the Ca energy levels and the resulting rate equation model of the Ca populations. We then use this rate equation model to explain the poor performance of the traditional Ca MOT. From this work, we propose seven alternative MOT operation schemes and experimentally investigate five of them. We characterize the differences in these MOT operation schemes, reporting the achievable MOT lifetimes, density, and trapped atom numbers, as well as the necessary repumping laser frequencies. We conclude with discussion of the ideal repumping scheme for Ca MOT operation and possible extension to other Group 2(-like) atoms.

II. RELATIVISTIC MANY-BODY CALCULATIONS OF ATOMIC STRUCTURE

The analysis of MOT performance requires estimates of electric-dipole transition rates between the 75 lowest-

States		ΔE , cm	1^{-1}	$ \langle f D i\rangle $, a.u.	
initial	final	CI+MBPT	NIST	CI+MBPT	NIST
$4s4p^{-1}P_1$	$4s^2 ^1S_0$	23491	23652	4.9	4.9
$4s5s\ ^{3}S_{1}$	$4s4p\ ^{3}P_{0}$	16604	16382	1.8	1.8
$4s5s\ ^{3}S_{1}$	$4s4p~^3P_1$	16550	16329	3.1	3.2
$4s5s\ ^{3}S_{1}$	$4s4p\ ^{3}P_{2}$	16440	16224	4.0	4.1
$4s5p^{-1}P_1$	$3d4s\ ^{1}D_{2}$	14259	14882	2.4	2.3
$4p^2 \ ^1D_2$	$4s4p \ ^{1}P_{1}$	17691	17068	5.6	5.7
$4s6p^{-1}P_{1}$	$4s^2 {}^1S_0$	41788	41679	0.4	0.6
$4s4f {}^{1}F_{3}$	$3d4s\ ^{1}D_{2}$	19943	20494	3.5	2.8
$4s5f^{-1}F_3$	$3d4s\ ^{1}D_{2}$	22421	22955	2.3	2.3
$4s7p^{-1}P_{1}$	$4s^2 {}^1S_0$	46975	45425	0.6	0.5
$4snp$ $^{1}P_{1}$	$4s^2 ^1S_0$	44383	43933	0.8	0.7

TABLE I. Comparison of selected NIST recommended and theoretical CI+MBPT values. The recommended values of $|\langle f||D||i\rangle|$ are derived from transition rates compiled in the NIST atomic spectra database [13] as $\sqrt{1.5 \times 10^{-8} A_{fi} \lambda^3 g_f/303.8}$, where A_{fi} is transition rate in 10⁸/s, λ is wavelength in Å, $g_f = (2J_f + 1)$ with J_f being the final state angular momentum.

energy levels of Ca, including both spin-allowed and spin-forbidden (intercombination) transitions. While the energy levels are well established, transition rates (811 possible channels) are generally unknown, and we evaluated them using methods of relativistic many-body theory. Ab initio relativistic calculations are necessary as the analysis requires inclusion of transition amplitudes that are forbidden at the non-relativistic level.

Calcium is an atom with two valence electrons outside a tightly bound core. We employ a systematic formalism that combines advantages of both the configuration interaction (CI) method and many-body perturbation theory (MBPT), the CI+MBPT method [14]. The CI+MBPT method has been used extensively for evaluation of atomic properties (see, e.g., review [15] for optical lattice clock applications and references therein). Relativistic effects are included exactly, as the formalism starts from the Dirac equation and employs relativistic bi-spinor wave functions throughout the entire calculation. In our treatment, the CI model space is limited to excitations of valence electrons. Contributions involving excitations of core electrons are treated within MBPT. In this approach, we first solve for the valence electron orbitals and energies in the field of core electrons. The oneelectron effective potential includes both the frozen-core Dirac-Hartree-Fock (DHF V^{N-2}) and self-energy (corepolarization) potentials. The self-energy correction is computed using second-order MBPT diagrams involving virtual core excitations. At the next step, the computed one-electron valence orbitals are used to diagonalize the atomic Hamiltonian in the model space of two valence electrons within the CI method. The CI Hamiltonian includes the residual (beyond DHF) Coulomb interaction between the valence electrons and their core-polarizationmediated interaction. The latter was computed in the second-order MBPT. This step yields two-electron wavefunctions and energies. Finally, with the obtained wavefunctions we calculated the required electric-dipole ma-In calculations of transition rates we trix elements.

used experimental energy intervals and the computed CI+MBPT matrix elements.

We used two independent CI+MBPT implementations: (i) by the Reno group (see the discussion of the earlier version in Ref. [16]) and (ii) a recently published package [17]. The practical goal of the calculations was not to reach the highest possible accuracy, but rather to generate the large amount of data needed for the transition array involving the 75 lowest-energy levels. An additional computational challenge was the inclusion of high angular momenta states, e.g., the 4s5g 3G state. The Reno code was run on a large basis set but without including core-polarization-mediated interaction in the CI Hamiltonian due to considerable computational costs. The production runs with the package of Ref. [17] employed a smaller basis set (due to code limitations) but treated the correlation problem more fully. Our final values combine the outputs of the two codes. The bulk of the results comes from the package of Ref. [17]. These results are augmented with the ns8s states from the Reno code due to the limited number of roots in the package of Ref. [17].

We assessed the quality of the calculations by comparing the CI+MBPT energies with the NIST recommended values [13] and by comparing computed transition rates with the NIST recommended data, when available. A representative comparison is presented in Table I. From this table, we see that the energy intervals are reproduced with a few percent accuracy, while matrix elements with 1-30% accuracy. Such accuracies are sufficient for the goals of this paper. The full transition array with 811 entries together with a Mathematica front-end for accessing these data can be found in the supplementary materials. Detailed formatted tables will be published elsewhere.

III. RATE EQUATION MODEL OF CA ELECTRONIC STATE POPULATIONS

Using these calculated transition rates, we create a rate model including the first 75 excited states of calcium. As an example, the differential equation for state i with a laser driving from state i to state k is given by

$$\frac{d}{dt}N_{i} = \sum_{j>i} A_{ji}N_{j} - \sum_{j$$

where N_i is the number of atoms in state i, A_{ij} is the decay rate of state i to j, c is the speed of light in a vacuum, \hbar is the reduced Planck constant, ω_{ik} is the angular transition frequency between state i and k, ω_l (I_l) is the angular frequency (intensity) of the applied laser, Γ_k is the natural linewidth of state k, and j_i is the total angular momentum quantum number of state i.

IV. EVALUATION OF THE STANDARD Ca MOT OPERATION

The standard implementation of a Ca MOT is formed by laser cooling on the strong $4s4p~^1P_1 \leftarrow 4s^2~^1S_0$ transition at 423 nm in the presence of an anti-Helmholtz magnetic field with gradient of 60 G/cm in the axial direction. This transition will incur loss from the laser cooling cycle primarily due to decay from the 4s4p $^{1}P_{1}$ state to the 3d4s 1D_2 state. This 1D_2 state, as shown in Fig. 1, decays to the 4s4p 3P_1 (83% branching) and $^{3}P_{2}$ (17% branching) states with a total lifetime of 1.71 ms [18]. The ${}^{3}P_{1}$ state decays to the ground state with a lifetime of 0.331 ms, while the ${}^{3}P_{2}$ state has a lifetime of 118 minutes, leading to loss from the laser cooling cycle [16, 18]. This loss, which is proportional to the 4s4p $^{1}P_{1}$ state population, limits the lifetime of the Ca MOT and according to the rate model with our MOT parameters leads to a MOT lifetime of 27 ms. As detailed later, we experimentally observe a MOT lifetime of 29(5) ms in this configuration.

To extend the MOT lifetime, a repumping laser is usually added to drive the 4s5p $^1P_1 \leftarrow 3d4s$ 1D_2 transition at 672 nm in order to return electronic population in the 3d4s 1D_2 level to the laser cooling cycle before it decays to the 4s4p 3P_1 and 3P_2 states [19]. In this configuration, the rate equation model predicts that the MOT lifetime is increased to 98 ms for our MOT parameters. As detailed later, we experimentally observe a MOT lifetime of 93(6) ms in this configuration.

Interestingly, it is often assumed that the lack of a further increase in the MOT lifetime with this repumping scheme is an incomplete depletion of the 3d4s 1D_2 state due to unfavorable branching ratios in the 4s5p

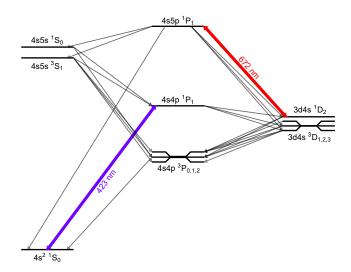


FIG. 1. Relevant level structure for operation of a standard calcium MOT. Laser cooling is accomplished on the 423 nm 4s4p $^1P_1 \leftarrow 4s^2$ 1S_0 transition. Atoms that decay to the 3d4s 1D_2 state are repumped back into the cooling cycle via the 672 nm 4s5p $^1P_1 \leftarrow 3d4s$ 1D_2 transition, while those in the long-lived 4s4p $^3P_{0,2}$ states are lost from the MOT.

 1P_1 state [19]. This state decays primarily back to the 3d4s 1D_2 state and only weakly back in the cooling cycle. However, the rate equation model reveals that the MOT lifetime is actually limited by the decay of the 4s5p 1P_1 state to the 4s5s 3S_1 , 3d4s 3D_1 , and 3d4s 3D_2 states, all of which decay primarily to the 4s4p $^3P_{0,1,2}$ states, as shown in Fig. 1, as first pointed out in Ref. [20]. Specifically, according to the theoretical calculations, the 4s5p 1P_1 state decays indirectly to the lossy 4s4p 3P_0 and 3P_2 states at a total rate of 8×10^4 s⁻¹, while the 3d4s 1D_2 state decays to the 4s4p 3P_2 state at a rate of only 80 s⁻¹. With this understanding, the natural question arises: Is there an alternative repumping scheme that would suppress the loss into these triplet states?

V. EVALUATION OF ALTERNATIVE Ca MOT OPERATION SCHEMES

The ideal repumping laser out of the 3d4s 1D_2 state would quickly transfer population from the 1D_2 state back into to the cooling cycle with perfect efficiency. With this idealized scheme, the rate model predicts a lifetime of 3.0 s with our MOT parameters. This lifetime is limited by the decay of the 4s4p 1P_1 state to 3d4s 3D_1 and 3D_2 states and is thus dependent on the 4s4p 1P_1 state population; lowering the 4s4p 1P_1 state population by decreasing 423 nm cooling laser intensity while maintaining reasonable MOT performance can extend the lifetime by $\sim 2\times$. Since this lifetime is similar to lifetimes set by other effects in most systems, such as collisions with background gas, it is likely unnecessary for the majority of applications to employ a more compli-

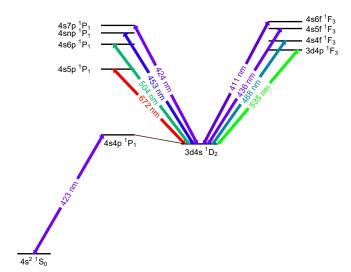


FIG. 2. Simplified calcium electronic level structure showing the eight repumping transitions considered here. All transitions except the 504 nm and 535 nm have been studied experimentally. The overall best Ca MOT performance is found when using the 453 nm 4snp $^1P_1 \leftarrow 3d4s$ 1D_2 transition.

cated multi-laser repumping scheme out of the $^3\mathrm{P}$ states like that used in Sr [6], especially since the longer lifetime of the 3d4s 1D_2 and 4s4p 3P_1 in Ca make this scheme less efficient.

Therefore, for this work we chose to only explore single-laser repump transitions from the 3d4s 1D_2 state with high branching ratios back into the laser cooling cycle. With this metric, we find that within the first 75 electronic states, there are seven reasonable alternative repumping transitions from the 3d4s 1D_2 state, shown in Fig. 2, which go to states in the 1P_1 and 1F_3 manifolds. Using the rate equation model with our standard MOT parameters, we calculate the expected MOT lifetimes for these transitions, which are limited by optical pumping into the $^3P_{0,2}$ states, and present the results in Table II.

Of these seven transitions, five are accessible by lasers available to us and we explore them using a standard six beam Ca MOT described in Ref. [4]. Briefly, in this system, laser cooling is provided by driving the 4s4p $^1P_1 \leftarrow 4s^2$ 1S_0 cooling transition with a total laser intensity of 63 mW/cm² detuned 34.4 MHz below resonance. The Ca MOT is loaded from an oven source placed ~ 3.5 cm away from the MOT. Atoms from the oven are decelerated by two 'deceleration beams' with intensities 110 mW/cm² and 53 mW/cm² and detunings below resonance of 109 MHz and 318 MHz, respectively. The 672 nm traditional Ca MOT repump laser has an intensity of 11 mW/cm².

For each single-beam repumping scheme, we characterize the MOT performance by measuring the MOT density, lifetime, and temperature. The density is measured using absorption imaging on the 4s4p $^1P_1 \leftarrow 4s^2$ 1S_0 transition. The MOT lifetime, τ , is extracted by using fluorescence imaging to observe the number of trapped

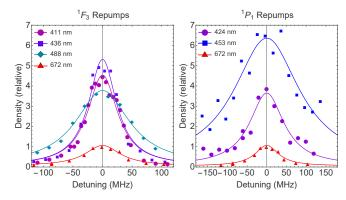


FIG. 3. Measured calcium MOT density as a function of repumping laser detuning. Experimental data are shown by points, while Lorentzian fits are shown as lines. All measured densities are scaled to the peak MOT density achievable with the standard 672 nm repumping scheme.

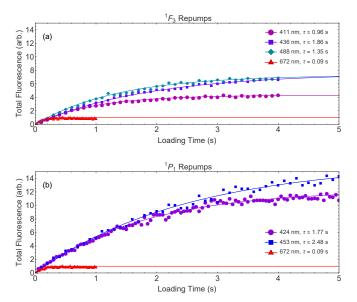
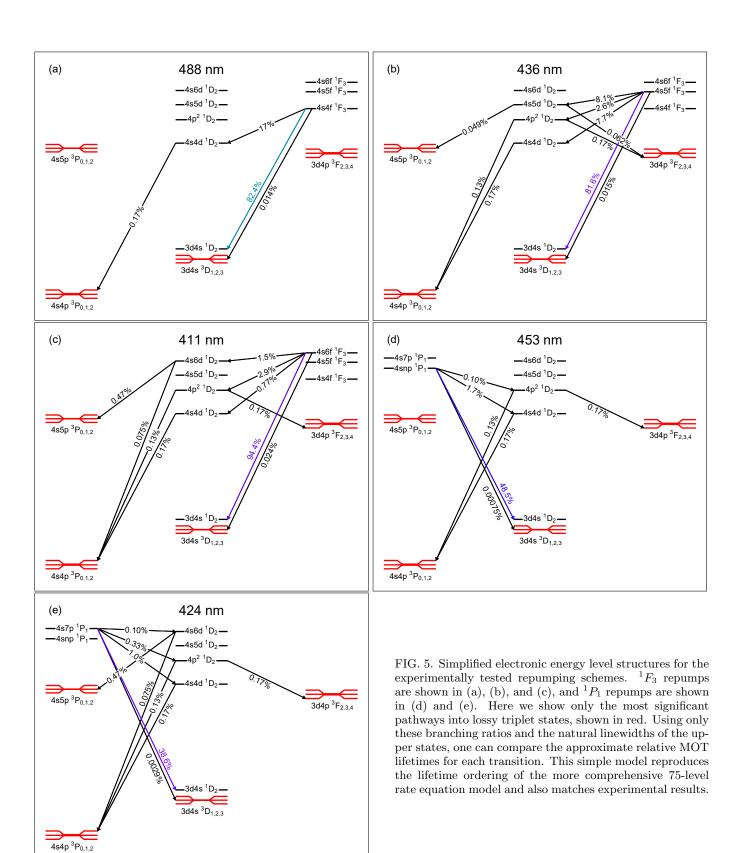


FIG. 4. Measured Ca MOT loading curves for the (a) 1P_3 and (b) 1P_1 repump transitions, MOT fluorescence is plotted as a function of time elapsed after the cooling lasers are turned on; curves fitted to $N(t) = R\tau \left(1 - e^{-t/\tau}\right)$ are shown alongside the data.

atoms, N, as the MOT is loaded from the oven at rate R and fitting the data to the form $N(t) = R\tau \left(1 - e^{-t/\tau}\right)$. The temperature, T, is found from the ballistic expansion of the Ca atoms after the MOT trapping beams are extinguished. For this measurement, the e^{-1} waist of the cloud is extracted from absorption images taken after a variable time of expansion, and T is extracted by fitting this data to the form $w(t>0) = \sqrt{w(t=0)^2 + \frac{2k_BTt^2}{m}}$, where k_B and m are the Boltzmann constant and the mass of the Ca atom, respectively. The results of these measurements are shown in Fig. 3-4 and Table II. All of the experimentally explored alternative repumping schemes produce significantly denser MOTs at roughly the same temperature with longer optical pumping lifetimes.



Somewhat surprisingly, repumping to 1F_3 states leads to similar or sometimes better MOT performance than repumping to 1P_1 states. Population promoted to the 1F_3 states quickly decays to states with term 1D_2 , which in turn primarily decay to the $4s4p\,{}^1P_1$ state. During this cascade, there is less decay into states of triplet character as compared to decays from some of the 1P_1 repumping states. Thus, despite the more complicated repumping pathway, repumping to the 1F_3 states can be very effective.

The relative performance of the 1F_3 repumping schemes can be explained by their branching pathways into lossy triplet states. The total MOT loss rate due to loss from an upper repump state is given by $\frac{d}{dt}N = -\Gamma_i f_{Loss} N_i$, where N is the total number of atoms in the MOT, N_i is the number of atoms in the upper repump state, Γ_i is the natural linewidth of the upper repump state, and f_{Loss} is the fraction of decays which lead to decay into the triplet states directly or indirectly. Of the three 1F_3 repump transitions experimentally tested, we approximate the relative values of N_i by comparing the average number of repump transition cycles required before decay into another state. We use the calculated linewidths Γ_i along with the most significant loss pathways to estimate f_{Loss} .

Summarizing from Fig. 5, the 4s4f $^{1}F_{3}$ state decays with $\sim 17\%$ branching into the 4s4d 1D_2 state, which has a branching of $\sim 0.2\%$ into the $4s4p~^3P_2$ state. The 4s5f $^{1}F_{3}$ state decays to the 4s4d $^{1}D_{2}$, $4p^{2}$ $^{1}D_{2}$, and $4s5d~^1D_2$ states with $\sim 8\%, \sim 3\%$, and $\sim 8\%$ branching, respectively. The $4p^2~^1D_2$ state decays to triplet states with $\sim 0.3\%$ branching, and the $4s5d~^1D_2$ state decays to triplet states with $\sim 0.1\%$ branching. The 4s6f ${}^{1}F_{3}$ state decays with branching ratio $\sim 0.8\%$, $\sim 3\%$, and $\sim 1.5\%$ into the 4s4d $^{1}D_{2}$, $^{4}p^{2}$ $^{1}D_{2}$, and 4s6d $^{1}D_{2}$ states respectively, the last of which decays with $\sim 0.5\%$ branching into the 4s5p 3P_1 state. Using this method with only the branching ratios shown in Fig. 5 and the natural linewidths of the upper repump states, we predict that the lifetime of the MOT τ_{488} , τ_{436} , τ_{411} , using a 488 nm, 436 nm, or 411 nm repump should obey the relaton: $\tau_{436} > \tau_{488} > \tau_{411}$. This agrees with the observed MOT lifetimes. For the same reason, we expect repumping to the 3d4p 1F_3 state with a 535 nm laser will exhibit poor performance. One can use this method to quickly estimate relative performances of potential repump transitions without developing a comprehensive rate model.

Similarly, the MOT performance when repumping to the 4s6p 1P_1 and 4s7p 1P_1 states relative to the traditional 4s5p 1P_1 state is understood by their primary branching ratios into triplet states. The 4s6p 1P_1 state decays with $\sim 0.006\%$ branching into the 3d4s 3D_2 state, and the 4s7p 1P_1 state decays with $\sim 0.003\%$ branching into the 3d4s 3D_2 state, while the 4s5p 1P_1 state decays with $\sim 0.9\%$ branching into the 3d4s 3D_1 , 3d4s 3D_2 , and 4s5s 3S_1 states.

Interestingly, the best MOT performance, in terms of number, density, and lifetime, is achieved by repump-

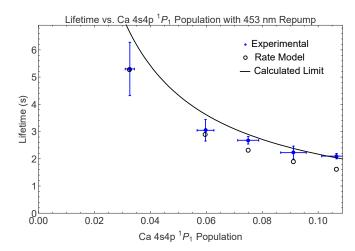


FIG. 6. Measured Ca MOT lifetime as a function of 4s4p $^{1}P_{1}$ state population with a 453 nm repump. The measured lifetimes are shown alongside the rate model predictions and a curve representing the fundamental limit for any single repump laser scheme in a Ca MOT. This limit is the result of decay from the 4s4p $^{1}P_{1}$ state indirectly to the 4s4p $^{3}P_{0}$ and $^{3}P_{2}$ states and is found as $0.24/\rho_{pp}$ s⁻¹.

ing to a highly configuration-mixed state, which we label as 4snp 1P_1 . Our calculations find this state is primarily composed of the mixture 4s7p (43%), 4p3d (28%), and 4s8p (13%). The high performance of this repumping transition arises from two facts. First, its primary branching ratio to triplet states is $\sim 0.001\%$ and the lowest of all repumping transitions explored here. Second, it exhibits a very high branching ratio of $\sim 43\%$ directly back to ground $4s^2$ 1S_0 state.

Because the lifetime of the MOT when operating with the 453 nm repump (~ 2.5 s) is close to the idealized limit set by intercombination transitions from the 4s4p ${}^{1}P_{1}$ state (3 s), we vary the intensity of the 423 nm cooling laser to measure the lifetime of the MOT as a function of the 4s4p $^{1}P_{1}$ state population. Fig. 6 shows our results alongside the predicted lifetime from the rate model and the calculated limit of $0.24/\rho_{pp}$ s⁻¹ set by the decay from the 4s4p $^{1}P_{1}$ state indirectly to the lossy $4s4p^3P_0$ and 3P_2 states – here ρ_{pp} is the population in state 4s4p $^{1}P_{1}$. Our results show that the lifetime of the MOT in this scheme approaches this fundamental limit for any Ca MOT with a single repump out of the 3d4s $^{1}D_{2}$ state. Therefore, repumping at 453 nm provides nearly the optimum performance for any imaginable single-repump scheme in Ca.

VI. Ca⁺ PRODUCTION

Due to its relatively light mass and high ionization potential Ca is especially useful in hybrid atom-ion traps as a sympathetic coolant [4]. However, as was recently identified [21, 22], Ca MOT operation can produce Ca^+ and Ca^+_2 through multi-photon and photo-associateve ionizations.

State	λ (nm)	f (THz)	$\rho_0 \; ({\rm cm}^{-3})$	N	$\tau(s)$, model	τ (s), exp.	T (mK)	Ca ⁺ Production (relative)
4 5 1 7	670	446 150560(10)	75109	9.7106	0.000	0.000(c)	4	1.0
$4s5p^{-1}P_1$	672	446.150768(10)	7.5×10^9	3.7×10^{6}	0.098	0.093(6)	4	1.0
$3d4p^{-1}F_3$	535	_	_	_	0.24	_	_	_
$4s6p\ ^{1}P_{1}$	504	_	_	_	2.0	_	_	_
$4s4f^{-1}F_{3}$	488	614.393358(20)	2.1×10^{10}	2.7×10^{7}	0.76	1.35(6)	5	0.9
$4snp^{-1}P_1$	453	662.057094(20)	$\boldsymbol{5.0{\times}10^{10}}$	7.8×10^7	2.3	2.48(8)	5	0.8
$4s5f^{-1}F_3$	436	688.180792(20)	2.8×10^{10}	2.8×10^{7}	0.94	1.86(7)	4	1.4
$4s7p^{-1}P_{1}$	424	706.782952(4)	2.9×10^{10}	5.9×10^{7}	2.3	1.77(6)	5	1.7
$4s6f^{-1}F_{3}$	411	729.478276(20)	2.5×10^{10}	1.6×10^{7}	0.48	0.96(3)	4	3.1
Ideal	_	=	-	-	3.0	-	-	=

TABLE II. Summary of the results of this work. Each row of this table lists the calculated and measured properties of an individual repumping scheme, with the most efficient repump transition to the 4snp 1P_1 state bolded. We attribute deviations between the rate model prediction for the MOT lifetime and the measured lifetime to inaccuracies in the calculated transition amplitudes. These inaccuracies are expected to be higher for the high-lying F-states, in agreement with the larger deviations seen between model and data for these states.

tion, respectively. These ions then produce an unwanted heat load during the sympathetic cooling process. While techniques exist to cope with these nuisance ions [22], it is advantageous to keep their production rate as low as possible. Therefore, we use time of flight mass spectrometry [23, 24] to measure the density normalized Ca⁺ production rate for each of the tested repump lasers and compare to the Ca⁺ production rate with a 672 nm repump. As shown in Table II, we find that the largest Ca⁺ production rate occurs with the 411 nm repump, a factor of $3.1\times$ compared to the Ca⁺ production rate with the 672 nm repump. The 453 nm repump, which resulted in the MOT with the longest lifetime, highest density, and largest number of atoms also yields the lowest Ca⁺ production rate.

VII. SUMMARY

In summary, we propose seven alternatives to the traditional 672 nm repumping scheme for a Ca MOT and experimentally explore five of them. We find that all five produce significant improvements in MOT density and lifetime. Three of these repumping transitions appear particularly convenient from a technological perspective since they occur at wavelengths that are accessible by laser diodes, i.e. 453 nm, 424 nm, and 411 nm – with the middle transition of this list occurring at nearly the same wavelength as the cooling transition in Ca. The overall best MOT performance occurs for repumping at 453 nm on the $4snp \, ^1P_1 \leftarrow 3d4s \, ^1D_2$ transition and results in a $\sim 6 \times$ and $\sim 25 \times$ improvement in density and lifetime, respectively, over the standard scheme. According to our rate model, this lifetime is near the maximum theoretical lifetime that can be achieved in a Ca MOT with a single repump laser from the 3d4s $^{1}D_{2}$ state.

In all cases, the relative performance of the different repumping schemes can be understood by their branching into triplet states. Electronic population in these states typically ends up in either the 4s4p 3P_0 or 3P_2 state, which due to their long spontaneous emission lifetimes are lost from the MOT. For this reason, if a Ca MOT lifetime beyond that of ~ 5 s is desired it would be necessary to add additional lasers to repump from the 4s4p 3P_0 and 4s4p 3P_2 states as is done in Sr [6]. However, even if these lasers are added, given the longer lifetime of the 4s4p 3P_1 and 3d4s 3D_1 states as compared to their analogues in Sr, it will likely be necessary to retain the 453 nm repump for optimal MOT operation.

Finally, due to their similar atomic structure it may be possible to apply this repumping scheme in other Group 2(-like) atoms. For example, in Sr MOTs we speculate that repumping on the $5s8p~^1P_1 \leftarrow 4d5s~^1D_2$ transition at 448 nm may be beneficial since it would return population from the $4d5s~^1D_2$ more quickly than in the typically employed scheme and thereby increase the achievable optical force. A likely less efficient, but perhaps technologically simpler repumping pathway would be to drive the $5s6p~^1P_1 \leftarrow 4d5s~^1D_2$ transition at 717 nm. In both of these cases, however, it may be necessary to retain the lasers used to repump population from the $5s5p~^3P_0$ and 3P_2 states as the larger spin-orbit mixing in Sr increases the parasitic intercombination transitions from e.g. the $5s5p~^1P_1$ state.

ACKNOWLEDGMENTS

We would like to thank M. Kozlov for help with the CI-MBPT package [17]. This work was supported by the National Science Foundation (PHY-1205311 and PHY-1607396) and Army Research Office (W911NF-15-1-0121 and W911NF-14-1-0378) grants. YMY thanks support of the National Natural Science Foundation of China, Grant No. 91536106.

- [1] E. Raab et al., Phys. Rev. Lett. **59**, 2631 (1987).
- [2] P. Hamilton et al., Science **349**, 849 (2015).
- [3] A. Kaufman et al., Science 353, 794 (2016).
- [4] W. Rellergert et al., Nature 495, 490 (2013).
- [5] J. Barry et al, Nature **512**, 286 (2014).
- [6] A. D. Ludlow, M. M. Boyd, J. Ye, E. Peik, and P. O. Schmidt, Rev. Mod. Phys. 87, 637 (2015).
- [7] U. Sterr, C. Degenhardt, H. Stoehr, C. Lisdat, H. Schnatz, J. Helmcke, F. Riehle, G. Wilpers, C. Oates, and L. Hollberg, Comptes Rendus Physique 5, 845 (2004).
- [8] C. Degenhardt, H. Stoehr, C. Lisdat, G. Wilpers, H. Schnatz, B. Lipphardt, T. Nazarova, P.-E. Pottie, U. Sterr, J. Helmcke, and F. Riehle, Phys. Rev. A 72, 062111 (2005).
- [9] G. Wilpers, C. Oates, and L. Hollberg, Applied Physics B 85, 31 (2006).
- [10] A. Vutha, New Journal of Physics 17, 063030 (2015).
- [11] A. Derevianko and H. Katori, Rev. Mod. Phys. 83, 331 (2011).
- [12] J. Grünert and A. Hemmerich, Applied Physics B 73, 815 (2001).

- [13] Y. Ralchenko, A. E. Kramida, J. Reader, and NIST ASD Team, "NIST Atomic Spectra Database (version 5.4)," (2016).
- [14] V. A. Dzuba, V. V. Flambaum, and M. G. Kozlov, Phys. Rev. A 54, 3948 (1996).
- [15] A. Derevianko and S. G. Porsev, in Advances in Atomic, Molecular, and Optical Physics, Vol. 60, edited by E. Arimondo, P. R. Berman, and C. C. Lin (Academic Press, 2011) pp. 415–459.
- [16] A. Derevianko, Phys. Rev. Lett. 87, 023002 (2001).
- [17] M. G. Kozlov, S. G. Porsev, M. S. Safronova, and I. I. Tupitsyn, Comput. Phys. Commun. 195, 199 (2015).
- [18] D. Husain and G. Roberts, J. Chem. Soc., Faraday Trans. 2 82, 1921 (1986).
- [19] T. Kurosu and F. Shimizu, Jpn. J. Appl. Phys. 31, 908 (1992).
- [20] C. Oates, F. Bondu, R. Fox, and L. Hollberg, The European Physical Journal D Atomic, Molecular, Optical and Plasma Physics 7, 449 (1999).
- [21] S. Sullivan et al, Phys. Chem. Chem. Phys. 13, 18859 (2011).
- [22] S. Schowalter et al., Nature Comm. 7, 124448 (2016).
- [23] S. Schowalter et al., Rev. Sci. Inst. 83, 043103 (2012).
- [24] C. Schneider et al., Phys. Rev. App. 2, 034103 (2014).