Observation of Low-Energy Einstein Phonon and Superconductivity in Single-Crystalline LaBe₁₃

Hiroyuki Hidaka^{1*}, Yusei Shimizu^{1†}, Seigo Yamazaki¹, Naoyuki Miura¹, Ryoma Nagata¹, Chihiro Tabata^{1‡}, Shota Mombetsu¹, Tatsuya Yanagisawa¹, and Hiroshi Amitsuka¹

¹Graduate School of Science, Hokkaido University, Sapporo, Hokkaido 060-0810, Japan

The thermal and electrical transport properties of single-crystalline LaBe₁₃ have been investigated by specific-heat (*C*) and electrical-resistivity (ρ) measurements. The specific-heat measurements in a wide temperature range revealed the presence of a hump anomaly near 40 K in the C(T)/T curve, indicating that LaBe₁₃ has a low-energy Einstein-like-phonon mode with a characteristic temperature of ~ 177 K. In addition, a superconducting transition was observed in the ρ measurements at the transition temperature of 0.53 K, which is higher than the value of 0.27 K reported previously by Bonville *et al.* Furthermore, an unusual T^3 dependence was found in $\rho(T)$ below ~ 50 K, in contrast to the behavior expected from the electron–electron scattering or the electron–Debye phonon scattering.

The beryllides MBe_{13} (M = rare earths and actinides) show several novel physical properties depending on the M atom, such as unconventional superconductivity (SC) in UBe_{13} ,¹⁾ an intermediate valence state in $CeBe_{13}$,²⁾ and helical-magnetic ordering in HoBe₁₃.³⁾ The MBe₁₃ compounds crystallize in an isostructural NaZn₁₃-type cubic structure with the space group $Fm\bar{3}c$ (No. 226, O_h^6). The unit cell contains eight formula units, where the M atoms occupy eight equivalent positions in the 8*a* site with the cubic site symmetry *O*, while the Be atoms occupy two different crystallographic sites: Be^I (8*b*) and Be^{II} (96*i*).^{4,5)} A significant feature of this structure is that the M ions are surrounded by 24 Be^{II} atoms, nearly forming a snub cube, whereas the Be^I atoms are surrounded by 12 Be^{II} atoms, forming an icosahedron, namely, the unit cell consists of two cagelike structures.

Recently, such cage-structured systems, as represented by filled skutterudites and β pyrochlores, have been attracting much attention because of the presence of a low-energy

^{*}hidaka@phys.sci.hokudai.ac.jp

[†]Present address: Institute for Materials Research, Tohoku University, Oarai, Ibaraki 311-1313, Japan

[‡]Present address: Condensed Matter Research Center and Photon Factory, Institute of Materials Structure Science, High Energy Accelerator Research Organization, Tsukuba, Ibaraki 305-0801, Japan

phonon mode associated with local vibration of a guest atom with a large amplitude in an oversized host cage, called rattling.^{6–9)} The presence of rattling is considered to be related to some novel phenomena, such as the magnetic-field-robust heavy-fermion state in SmOs₄Sb₁₂^{10,11)} and the strong-coupling *s*-wave SC in KOs₂O₆.⁹⁾ In the MBe₁₃ systems, previous inelastic-neutron-scattering (INS) measurements revealed that UBe₁₃ and ThBe₁₃ have a low-energy Einstein-like-phonon mode with an Einstein temperature θ_E of ~ 151 and 157 K, respectively.¹²⁾ A systematic study of the low-energy Einstein-like-phonon mode in the MBe₁₃ series would be useful for understanding the anomalous physical properties in UBe₁₃,¹⁾ such as unconventional SC and non-Fermi-liquid behavior. However, it is unclear whether other MBe₁₃ compounds also have a low-energy Einstein-like-phonon mode.

In the present study, we focus our attention on LaBe₁₃, since the study on a La-based compound without 4f electrons should be essential to understand physical properties in other MBe_{13} systems with f electrons. Specific-heat (C) measurements of LaBe₁₃ were performed and reported by three groups more than thirty years ago, where the authors estimated the electronic specific-heat coefficient γ and the Debye temperature θ_D to be as follows: $\gamma = 0.58$ mJmol⁻¹K⁻² and $\theta_D = 820$ K by Bucher *et al.*;¹³⁾ $\gamma = 11$ mJmol⁻¹K⁻² and $\theta_D = 554$ K by Van Der Linden *et al.*;¹⁴⁾ $\gamma = 7.8 \text{ mJmol}^{-1}\text{K}^{-2}$ and $\theta_{\text{D}} = 865 \text{ K}$ by Besnus *et al.*¹⁵⁾ However, these temperature ranges in the previous studies were limited to below 40 K, and no comments about the Einstein mode were given. From electrical-resistivity (ρ) measurements, Bucher et al. mentioned that a superconducting transition is absent above 0.45 K.¹³⁾ After that, Bonville et al. found SC with $T_{SC} \sim 0.27$ K by the Mössbauer, ρ and dc magnetic-susceptibility measurements.¹⁶⁾ However, no experimental details and data concerning the SC are described in their paper. It should be noted that all the previous studies were performed by using polycrystalline samples. The present paper is the first report on the thermal and electrical transport properties of single-crystalline LaBe₁₃, and we found evidence of the presence of the lowenergy Einstein-like phonon as well as SC with $T_{SC} \sim 0.53$ K, higher than that obtained for the polycrystalline sample.

Single crystals of LaBe₁₃ were grown by the Al-flux method. The constituent materials (La with 99.9% purity and Be with 99.9% purity) and Al with 99.99% purity were placed in an Al₂O₃ crucible at an atomic ratio of 1:13:35 and sealed in a quartz tube filled with ultrahigh-purity Ar gas of 150 mmHg. The sealed tube was kept at 1050 °C for 72 h and then cooled at a rate of 2 °C/h. The Al-flux was spun off in a centrifuge and then removed by NaOH solution. The prepared samples were annealed for 2 weeks at 700 °C. After sample annealing, some impurity appeared to have been educed on the surface.

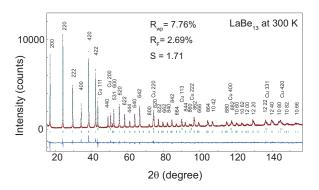


Fig. 1. (Color online) Powder XRD pattern of $LaBe_{13}$ observed at 300 K (cross symbols), and calculated profile (solid line). The green vertical bars below the XRD pattern indicate the calculated peak positions. The difference between the observed and calculated intensities is indicated by the blue line at the bottom of the figure.

The grown samples were characterized by powder X-ray diffraction (XRD) using Cu-K α_1 and K α_2 radiation as shown in Fig. 1. The obtained XRD pattern of the annealed LaBe₁₃ does not show any impurity phases within the experimental accuracy except for reflections come from a copper holder. The lattice parameter was determined as a = 10.506(3) Å from the high-angle data ($2\theta > 110^\circ$), which is slightly larger than the reported value of 10.451 Å.¹³ In addition, we performed Rietveld analysis based on the NaZn₁₃-type cubic structure, where the lattice parameter was fixed to 10.506 Å. The typical reliability factors are $R_{wp} = 7.76\%$, $R_F = 2.69\%$, and S = 1.71. From the present analysis, fractional (0, *y*, *z*) coordinates of the Be^{II} site were obtained as y = 0.17607(147) and z = 0.11373(147). These values are close to previously reported values for UBe₁₃ (y = 0.1763(1), z = 0.1150(1))¹⁷⁾ and for an ideal snub cube (y = 0.17610, z = 0.11408).¹⁸⁾

The specific-heat measurements were performed by a thermal-relaxation method in the temperature range of 2 – 300 K with a commercial Physical Property Measurement System (PPMS, Quantum Design, Inc.). Electrical-resistivity measurements were performed by a conventional four-probe method in the temperature range of 0.3 K $\leq T \leq$ 300 K. In the present ρ measurements, the current J was applied along the [100] direction.

Figure 2 shows the temperature dependence of the specific heat divided by the temperature C(T)/T of LaBe₁₃ measured on an unannealed sample. In the low-temperature region below ~ 10 K (see the inset of Fig. 2), the C(T)/T curve obeys the Debye T^3 law: $C/T = \gamma + \beta T^2$. The Debye temperature θ_D can be determined from the following expression:

$$\theta_{\rm D} = (12\pi^4 Rn/5\beta)^{1/3},\tag{1}$$

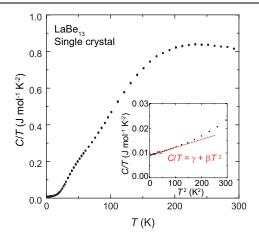


Fig. 2. (Color online) Temperature dependence of specific heat divided by temperature C/T for singlecrystalline LaBe₁₃ (unannealed). The inset shows the low-temperature part of C(T)/T as a function of T^2 . The red line represents the Debye T^3 law.

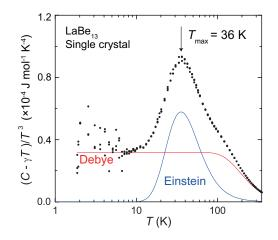


Fig. 3. (Color online) Temperature dependence of $(C - \gamma T)/T^3$ for LaBe₁₃. The red and blue lines represent the Debye and Einstein specific-heat contributions calculated using the obtained γ , θ_D , and θ_E .

where *R* is the gas constant and n (= 14) is the number of atoms in the formula unit. From the experimental results, we determined γ and θ_D as 9.1 mJmol⁻¹K⁻² and ~ 950 K, respectively.¹⁹⁾ The obtained γ is in good agreement with the value determined from the two previous experiments^{14,15)} and a band calculation,⁵⁾ whereas the obtained θ_D is somewhat higher than that reported in all the previous experimental studies.^{13–15)}

The C(T)/T curve of LaBe₁₃ shows a broad hump anomaly near 40 K, which cannot be described only by the Debye phonon contribution. In Fig. 3, we plotted the temperature dependence of $(C - \gamma T)/T^3$ for LaBe₁₃, since such analysis is useful in investigating the Einstein phonon contribution of the specific heat. In the intermediate temperature range between ~ 10

and ~ 200 K, the $(C - \gamma T)/T^3$ curve considerably deviates from the Debye specific heat (the red solid line) and shows a broad peak at $T_{\text{max}} \sim 36$ K. T_{max} is known to be linked to θ_E by the relationship $\theta_E \sim 4.92 T_{\text{max}}$.⁸⁾ From this relationship, we estimated the value of θ_E for LaBe₁₃ to be ~ 177 K,¹⁹⁾ which is higher than that reported for La-based filled skutterudite compounds and β -pyrochlore oxides, for example, $\theta_E = 138$ K for LaFe₄P₁₂⁸⁾ and $\theta_E = 70$ K for CsOs₂O₆.²⁰⁾ The Einstein contribution to the specific heat calculated from the obtained θ_E (the blue solid line in Fig. 3) well reproduces the hump structure in the specific heat.

Note that such a hump structure in C(T)/T has been found near 40 K even for ThBe₁₃,²¹⁾ suggesting that θ_E for ThBe₁₃ is close to that for LaBe₁₃. In addition, θ_E of UBe₁₃ and ThBe₁₃ were estimated from the previous INS measurements to be ~ 151 and 157 K, respectively.¹²⁾ These findings suggest that the MBe₁₃ systems commonly possess a low-energy Einstein-like-phonon mode. If the low-energy phonon mode is attributed to the local oscillation of the guest atom in the cagelike structure, the difference in θ_E between LaBe₁₃ and UBe₁₃/ThBe₁₃ might be explained by the difference in the mass between the M ions.

Figure 4 displays the temperature dependence of the electrical resistivity $\rho(T)$ of LaBe₁₃, where the measured sample was polished after annealing to remove the impurity on the surface. The present $\rho(T)$ measurements revealed that the annealing hardly affected both the temperature dependence and residual resistivity ratio (RRR); RRR = 3.5 and 3.3 for the unannealed and annealed samples, respectively. The $\rho(T)$ curve of LaBe₁₃ exhibits *T*-linear dependence above ~ 150 K, showing simple metallic behavior. Dahm and Ueda have calculated $\rho(T)$ for an anharmonic rattling system, taking into account the coupling between conduction electrons and a local anharmonic phonon mode, and they predicted that $\rho(T)$ has \sqrt{T} behavior at high temperatures.²²⁾ Such \sqrt{T} behavior has been observed in actual cage-structured systems with an anharmonic phonon mode, such as LaOs₄Sb₁₂²³⁾ and KOs₂O₆,²⁰⁾ whereas it is not observed in LaBe₁₃. This suggests that the low-energy phonon mode of LaBe₁₃ may not be anharmonic.

Instead, $\rho(T)$ for LaBe₁₃ shows T^3 behavior below 50 K, as shown in the inset of Fig. 4. This temperature dependence at low temperatures deviates from the expected behavior of simple metals: the electron-phonon scattering yields a T^5 dependence at low temperatures within the well-known Bloch–Grüneisen theory, assuming the Debye phonon and a spherical Fermi surface, whereas the electron-electron scattering gives a T^2 dependence in $\rho(T)$. In the case of LaBe₁₃ without 4f electrons, one can exclude a contribution of the crystalline electric field or the magnetic correlations. One possible origin of the observed T^3 dependence is phonon-induced interband scattering between *s* and *d* bands, usually called *s*–*d* interband

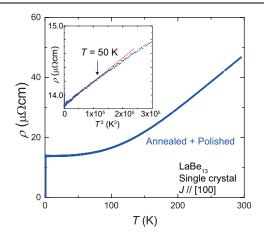


Fig. 4. (Color online) Temperature dependence of the electrical resistivity of LaBe₁₃ measured on the polished sample after annealing. The inset shows the $\rho(T)$ data at low temperatures as a function of T^3 .

scattering.^{24,25)} It is known that the T^3 dependence due to the *s*–*d* interband scattering can be seen in nonmagnetic transition metals with an incomplete *d* shell. On the other hand, LaBe₁₃ does not contain any transition metals, making it doubtful that the *s*–*d* interband scattering dominates the scattering mechanism of the present system. Note that in the band calculation for LaBe₁₃, the partial density of states of the La *d* band accounts for only about 15% of the total density of states.⁵⁾ Another possibility is that the low-energy Einstein-like phonon mode plays some role in the electron–phonon scattering, since the T^3 behavior in $\rho(T)$ is observed in the temperature range where the C(T)/T curve shows the hump anomaly. At the present stage, some questions about the low-energy Einstein-like-phonon mode in the MBe₁₃ systems still remain; which atom behaves as an Einstein oscillator and how large is its amplitude? To obtain further information, further studies, such as precise XRD and Raman scattering, will be needed.

Figure 5 shows the low-temperature electrical resistivity of LaBe₁₃ below 5 K. For the unpolished sample after annealing (red data), the $\rho(T)$ curve shows a broad kink anomaly at ~ 2.5 K. However, by polishing the sample surface, the kink anomaly disappears (see blue data), indicating that some impurity was educed on the surface by the annealing. The impurity is considered to be LaAl₂, since the temperature where the kink anomaly appears is close to $T_{\rm SC}$ for LaAl₂ (= 3.23 K).²⁶⁾ For the polished sample, one can find a clear superconducting transition at $T_{\rm SC} = 0.53$ K, which is different from those of Al (= 1.2 K), LaAl₂ (= 3.23 K), and LaAl₃ (= 5.57 K),²⁶⁾ as indicated by dashed lines in Fig. 5. Here, $T_{\rm SC}$ is defined as the temperature where zero resistivity is achieved. Note that the SC of the present compound was observed even in the unannealed sample at the same $T_{\rm SC}$ (not shown). The $T_{\rm SC}$ observed in

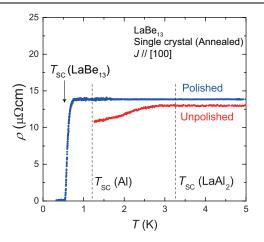


Fig. 5. (Color online) Electrical resistivity of LaBe₁₃ at low temperatures for the unpolished (red) and polished (blue) samples after annealing. T_{SC} for LaAl₂ and Al are also displayed in this figure for comparison.

the present study is slightly higher than that reported previously by Bonville *et al.* ($T_{SC} = 0.27$ K)¹⁶⁾ and is inconsistent with the previous result of Bucher *et al.*, where the SC was absent above 0.45 K.¹³⁾ This discrepancy might be due to a difference between the single crystal and the polycrystal and/or a difference in the purity of the constituent materials. Alternatively, T_{SC} for the polycrystal in Ref. 13) may have been lower than 0.45 K. To our knowledge, LaBe₁₃ is the second case of a superconductor after UBe₁₃ among the known MBe₁₃ systems. The superconducting properties of LaBe₁₃ are not yet well known except for T_{SC} at zero field. Very recently, specific-heat measurements have been performed down to ~ 0.1 K, and thermodynamic evidence for the SC of the bulk has been found.²⁷⁾

In summary, we have succeeded in growing single-crystalline LaBe₁₃ by the Al-flux method, and we performed C(T) and $\rho(T)$ measurements. The C(T)/T curve shows a hump structure near 40 K, which can be interpreted as the contribution of the Einstein phonon with $\theta_{\rm E} \sim 177$ K. The obtained $\theta_{\rm E}$ is close to that of ThBe₁₃ and UBe₁₃ reported previously, suggesting that the low-energy Einstein-like phonon is commonly present in the MBe₁₃ systems. In the $\rho(T)$ measurements, we found an unusual T^3 dependence below ~ 50 K, where the low-energy Einstein-like phonon might play some role in the electron-phonon scattering. In addition, a superconducting transition occurs at $T_{\rm SC}$ of ~ 0.53 K, which is higher than the value in the previous report using a polycrystalline sample ($T_{\rm SC} = 0.27$ K). Further studies will be required in order to reveal the detailed superconducting properties of LaBe₁₃.

Acknowledgment

The present research was supported by JSPS Grants-in-Aid for Scientific Research (KAK-ENHI) Grant Nos. 20224015 (S), 25400346 (C), 26400342 (C), 15H05882, and 15H05885 (J-Physics).

References

- 1) H. R. Ott, H. Rudigier, Z. Fisk, and J. L. Smith, Phys. Rev. Lett. 50, 1595 (1983).
- 2) J. R. Cooper, C. Rizzuto, and G. Olcese, J. Phys. Colloq. 32, C1-1136 (1971).
- 3) F. Bourée-Vigneron, Phys. Scr. 44, 27 (1991).
- 4) M. W. McElfresh, J. H. Hall, R. R. Ryan, J. L. Smith, and Z. Fisk, Acta Crystallogr. C 46, 1579 (1990).
- 5) K. Takegahara, H. Harima, and T. Kasuya, J. Phys. F: Met. Phys. 16, 1691 (1986).
- N. Ogita, T. Kondo, T. Hasegawa, Y. Takasu, M. Udagawa, N. Takeda, K. Ishikawa, H. Sugawara, D. Kikuchi, H. Sato, C. Sekine, and I. Shirotani, Physica B 383, 128 (2006).
- K. Iwasa, Y. Mori, L. Hao, Y. Murakami, M. Kohgi, H. Sugawara, and H. Sato, J. Phys.: Conf. Ser. 92, 012122 (2007).
- K. Matsuhira, C. Sekine, M. Wakeshima, Y. Hinatsu, T. Namiki, K. Takeda, I. Shirotani, H. Sugawara, D. Kikuchi, and H. Sato, J. Phys. Soc. Jpn. 78, 124601 (2009).
- 9) Z. Hiroi, S. Yonezawa, Y. Nagao, and J. Yamaura, Phys. Rev. B 76, 014523 (2007).
- T. Yanagisawa, Y. Ikeda, H. Saito, H. Hidaka, H. Amitsuka, K. Araki, M. Akatsu, Y. Nemoto, T. Goto, P.-C. Ho, R. E. Baumbach, and M. B. Maple, J. Phys. Soc. Jpn. 80, 043601 (2011).
- 11) K. Hattori, Y. Hirayama, and K. Miyake, J. Phys. Soc. Jpn. 74, 3306 (2005).
- B. Renker, F. Gompf, W. Reichardt, H. Rietschel, J. B. Suck, and J. Beuers, Phys. Rev. B 32, 1859 (1985).
- E. Bucher, J. P. Maita, G. W. Hull, R. C. Fulton, and A. S. Cooper, Phys. Rev. B 11, 440 (1975).
- H. W. M. Van Der Linden, G. J. Nieuwenhuys, H. D. Dokter, D. Davidov, and I. Felner, J. Magn. Magn. Mat. 15–18, 42 (1980).
- 15) M. J. Besnus, J. P. Kappler, and A. Mayer, Solid State Commun. 48, 835 (1983).
- P. Bonville, P. Imbert, G. Jéhanno, and F. Gonzalez-Jimenez, J. Phys. Colloq. 49, C8-729 (1988).
- 17) A. I. Goldman, S. M. Shapiro, D. E. Cox, J. L. Smith, and Z. Fisk, Phys. Rev. B 32, 6042 (1985).
- 18) T. S. Hudson, J. Phys. Chem. C 114, 14013 (2010).

- 19) Y. Shimizu, Dr. Thesis, Graduate School of Science, Hokkaido University, Sapporo (2012).
- Z. Hiroi, S. Yonezawa, T. Muramatsu, J.-I. Yamaura, and Y. Muraoka, J. Phys. Soc. Jpn. 74, 1255 (2005).
- 21) R. Felten, F. Steglich, G. Weber, H. Rietschel, F. Gompf, B. Renker, and J. Beuers, Europhys. Lett. **2**, 323 (1986).
- 22) T. Dahm and K. Ueda, Phys. Rev. Lett. 99, 187003 (2007).
- 23) H. Sugawara, M. Kobayashi, S. Osaki, S. R. Saha, T. Namiki, Y. Aoki, and H. Sato, Phys. Rev. B **72**, 014519 (2005).
- 24) G. W. Webb, Phys. Rev. 181, 1127 (1969).
- 25) L. Colquitt, Jr., J. Appl. Phys. 36, 2454 (1965).
- 26) T. F. Smith, and H. L. Luo, J. Phys. Chem. Solids 28, 569 (1967).
- 27) Y. Shimizu et al., private communication.