arXiv:1701.01669v1 [physics.soc-ph] 6 Jan 2017

# Diffusion of new products with recovering consumers

Gadi Fibich[1,*]

[1] *Department of Applied Mathematics, Tel Aviv University, Tel Aviv 6997801, Israel*

(Dated: January 9, 2017)

We analyze the effect of the social network structure on diffusion of new products in the discrete Bass-SIR model, in which consumers who adopt the product can later "recover" and stop influencing their peers to adopt the product. In the "most-connected" configuration where all consumers are inter-connected (complete network), averaging over all consumers leads to an aggregate model, which combines the Bass model for diffusion of new products with the SIR model for epidemics. In the "least-connected" configuration where consumers are arranged on a circle and each consumer can only be influenced by his left neighbor (one-sided 1D network), averaging over all consumers leads to a different aggregate model which is linear, and can be solved explicitly. We conjecture that for any other network, the diffusion is bounded from below and from above by that on a one-sided 1D network and on a complete network, respectively. When consumers are arranged on a circle and each consumer can be influenced by his left and right neighbors (two-sided 1D network), the diffusion is strictly faster than on a one-sided 1D network. This is different from the case of non-recovering adopters, where the diffusion curves on one-sided and two-sided 1D networks are identical. The dependence of the diffusion dynamics on the network structure decreases as the recovery rate $r$ increases. Nevertheless, the dependence of the time for half of the population to adopt the product on the network structure increases with $r$, for mild values of $r$. We also propose a nonlinear model for recoveries, and show that on vertex-transitive networks, allowing consumers to be heterogeneous has a negligible effect on the diffusion.

PACS numbers: 89.65.Gh, 87.23.Ge, 02.50.Ey, 89.75.Hc, 64.60.Q-

## I. INTRODUCTION

Diffusion of new products is a fundamental problem in marketing research. The diffusion begins when the product is first introduced into the market, and progresses as consumers adopt the product. Here, to *adopt* the product means to buy it (e.g., Ipad), download it (e.g., Skype), try it (e.g., Google search), use it (e.g., Facebook), etc. Consumers may adopt a new product due to *external influences* by mass media or commercials, and/or due to *internal influences* by individuals who already adopted the product (peer effects/word of mouth).

The first quantitative model of diffusion of new products was proposed in 1969 by Bass [3]. In this model, the diffusion depends on two parameters, $p$ and $q$, which correspond to the likelihood of a non-adopter to adopt the product due to external and internal influences, respectively. The Bass model inspired a huge body of theoretical and empirical research [15, 17]. Most of its extensions, however, were aggregate (macroscopic) models. More recently, diffusion of new products has been studied using discrete, agent-based models (ABM) [7–12]. This approach has the advantage that it reveals the relation between the (microscopic) behavior of individual consumers and the aggregate market diffusion, and allows individual-level heterogeneity within both adoption decisions and social networks [16].

In [5] we introduced the discrete Bass-SIR model for the diffusion of new products. Unlike previous models, it allows for the possibility that adopters stop influencing their peers after some time. This can occur because they bought the product but stopped using it, because they stopped discussing it with their friends, because their friends became indifferent to their influence, etc. The motivation for this model came from a recent study in which Graziano and Gillingham empirically examined the adoption of solar photovoltaic systems in Connecticut [13]. They observed a strong relationship between adoption and the number of nearby previously installed systems. In particular, they noted that this effect of nearby systems *diminished with time*. This temporal decay of internal influence can be attributed to any of the above reasons. In addition, most people who install solar panels put a small sign in their front yard announcing the installation. Over time, some of these signs probably do not survive. Another empirical evidence for the temporal decay of internal influence follows from Banerjee et al. [1, 2] who studied a diffusion model in which information is only passed for a finite number of iterations. They found that when using the model, the finite duration of passing information makes a big difference, and that by including the limits on passing information, the model much more closely matches the data.

*Electronic address: fibich@tau.ac.il

The possibility that adopters become non-contagious was previously considered in studies that used SIR-type models. As pointed out in [5], however, the SIR model is inappropriate for diffusion of new products, and its diffusion dynamics is very different from that of the Bass-SIR model. In particular, in the SIR model, there is a threshold quantity which determines whether an epidemic occurs or the disease simply dies out. In contrast, in the Bass-SIR model everyone ultimately adopt the product, since even in the absence of internal influences, all consumers eventually adopt due to external effects. This does not mean that the entire population will end up adopting the product, but rather that the Bass-SIR model only takes into account the people in the population that ultimately adopt the product (the "market potential"). Thus, the Bass-SIR model is concerned with the rate at which the aggregate diffusion takes place. For example, a typical application of the Bass-SIR model is to compute the market half-life time $T_{1/2}$ at which the product would be adopted by 50% of its market potential, and to determine how $T_{1/2}$ depends on the network structure and on the recovery rate $r$.

The focus of this paper is on analyzing the effect of the social network structure on the aggregate diffusion dynamics in the discrete Bass-SIR model. The paper is organized as follows. In Section II we review the discrete Bass-SIR model for diffusion of new products with recovering adopters. In Section III we obtain explicit solutions for the case of purely-external adoptions ($q = 0$), and show that the effect of recovery on the diffusion depends on the dimensionless variable $r/q$, where $r$ is the probability of recovery. Thus, when $r \ll q$, recovery only leads to a slightly slower diffusion, whereas when $r \gg q$, diffusion is much slower, and is similar to that in the case of purely-external adoptions.

In Section IV we consider periodic 1D networks where consumers are located on a circle. In the one-sided 1D model, where each consumer can only be influenced by his left neighbor, averaging over all consumers leads to the *one-sided 1D Bass-SIR model*. This novel model consists of four linear ODEs, which can be solved explicitly for the aggregate adoption curve. When each consumer can be influenced by his left and right neighbors, diffusion is governed by a different aggregate model, the two-sided 1D Bass-SIR model. We show analytically and numerically that diffusion in the two-sided case is slightly faster than in the one-sided case. This result is surprising, since in the absence of recovery, the diffusion is identical in both cases.

In the case of a nonspatial (complete) network where all consumers are inter-connected, averaging over all consumers leads to the *nonspatial Bass-SIR model*, which combines the Bass model for diffusion of new products with the SIR model for diffusion of epidemics. Since the one-sided 1D network and the nonspatial network are the least- and most-connected networks, respectively, we conjecture that for "any" other network, diffusion is faster than in the one-sided 1D model, and slower than in the nonspatial model (Section V). As the probability for recovery $r$ increases, internal (word-of-mouth) effects become weaker. As a result, the half-life time $T_{1/2}$ increases, and the dependence of the diffusion dynamics on the network structure decreases. Nevertheless, the dependence of $T_{1/2}$ on the network structure *increases* with $r$ for mild values of $r$.

The assumption that consumers are homogeneous is convenient for the analysis. A more realistic assumption, however, is that each consumer has different parameters $p_i$, $q_i$, and $r_i$. Nevertheless, we show that in the case of vertex-transitive networks, the difference between diffusion in the heterogeneous and homogeneous cases is quadratically small in the level of heterogeneity (Section VI). Indeed, our simulations reveal that even with 50% heterogeneity, diffusion in the heterogeneous case is only slightly lower than the homogeneous one.

In Section VII we relax the assumption that adopters recover independently of other adopters. In analogy with the Bass model, we introduce a nonlinear recovery model, in which consumers can recover both externally (i.e., independently of other consumers) and internally (i.e., because of interactions with recovered/dissatisfied consumers). This situation arises e.g., in online social networks, where most people leave the social network once their friends are no longer there.

## II. DISCRETE BASS-SIR MODEL

Our starting point is the discrete Bass-SIR model for diffusion of new products with recovering consumers, which was recently introduced in [5]. A new product is introduced to a market with $M$ consumers at time $t = 0$. Initially all consumers are non-adopters. If a consumer adopts the product, he becomes a contagious adopter. A contagious adopter can later "recover" and become a non-contagious adopter. The consumers belong to a social network which is described by an undirected or directed graph. Let $k_j$ denote the number of consumers connected to consumer $j$ (the "degree" or "indegree" of node $j$, respectively), and assume that there are no "isolated" consumers (i.e., $k_j \geq 1$ for all $j$). If $j$ did not adopt the product by time $t$, his probability to adopt (and thus become contagious) in $(t, t + \Delta t)$ is

$$\text{Prob}\begin{pmatrix} j \text{ adopts in} \\ (t, t+\Delta t) \end{pmatrix} = \left(p + q\frac{i_j(t)}{k_j}\right)\Delta t + o(\Delta t) \qquad \text{as } \Delta t \to 0, \tag{1a}$$

where $i_j(t)$ is the number of contagious adopters connected to $j$ at time $t$. The parameters $p$ and $q$ describe the likelihood of an individual to adopt the product due to *external influences* such as mass media or commercials, and due to *internal influences* by contagious consumers who have already adopted the product (*word of mouth*, *peer effects*), respectively.

The magnitude of internal influences experienced by $j$ increases linearly with the number $i_j$ of contagious adopters connected to $j$, and is normalized by $k_j$, see (1a), so that regardless of the network structure, the maximal internal influence that $j$ can experience (when all his social connections are contagious adopters) is $q$. The normalization by $k_j$ allows for a meaningful comparison of the effect of the network structure. Indeed, in the absence of normalization [i.e., if we set $k_j = 1$ in (1a)], it is trivial that adding more connections to a network leads to a faster diffusion. With the normalization by $k_j$, however, it is not clear e.g., whether diffusion in the one-sided 1D case is slower than in the two-sided 1D case (see Section IV C).

As in the SIR model, we assume that if $j$ was a contagious adopter at time $t$, his probability to recover and become non-contagious in $(t, t+\Delta t)$ is

$$\text{Prob}\begin{pmatrix} j \text{ recovers in} \\ (t, t+\Delta t) \end{pmatrix} = r\Delta t + o(\Delta t) \qquad \text{as } \Delta t \to 0. \tag{1b}$$

In Section VII we consider a more general model for recovery.

We denote the fraction of non-adopters ("Susceptible"), contagious adopters ("Infected"), and non-contagious adopters ("Recovered") at time $t$ by $S(t)$, $I(t)$, and $R(t)$, respectively. The fraction of adopters (contagious and recovered) is

$$f(t) = I(t) + R(t) = 1 - S(t).$$

Since the product is new, initially all consumers are non-adopters, and so

$$S(0) = 1, \qquad I(0) = R(0) = f(0) = 0.$$

## III. PRELIMINARY ANALYSIS

In general, the effect of internal influences on the adoption curve $f(t)$ depends on the structure of the social network. In this section we derive some results that hold for any network.

### A. Purely-external adoptions

In the absence of internal effects ($q = 0$), relation (1a) reduces to

$$\text{Prob}\begin{pmatrix} j \text{ adopts in} \\ (t, t+\Delta t) \end{pmatrix} = p\Delta t + o(\Delta t), \qquad \text{as } \Delta t \to 0. \tag{2}$$

Therefore, the equations for $S$, $I$, and $R$ read

$$S'(t) = -pS, \qquad I'(t) = pS - rI, \qquad R'(t) = rI, \tag{3a}$$

where $' = \frac{d}{dt}$, subject to

$$S(0) = 1, \qquad I(0) = 0, \qquad R(0) = 0. \tag{3b}$$

The solution of (3) is

$$S = S^{\text{ext}}(t) := e^{-pt}, \quad I = I^{\text{ext}} := p\frac{e^{-rt} - e^{-pt}}{p - r}, \quad R = R^{\text{ext}} := 1 - \frac{pe^{-rt} - re^{-pt}}{p - r}. \tag{4a}$$

In particular,

$$f = f^{\text{ext}}(t; p) := 1 - e^{-pt}. \tag{4b}$$

Thus, in the absence of internal effects, recovery does not affect the adoption curve. Recovery does affect, however, the partition of adopters into contagious and recovered ones. For example,

$$I^{\text{ext}} \sim e^{-rt} - e^{-pt}, \quad R^{\text{ext}} \sim 1 - e^{-rt}, \qquad r \ll p,$$

and

$$I^{\text{ext}} \sim \frac{p}{r}\left(e^{-pt} - e^{-rt}\right), \quad R^{\text{ext}} \sim 1 - e^{-pt}, \qquad r \gg p.$$

Once internal effects are added, recovery affects the adoption curve, since the rate of new internal adoptions depends on $I$. Indeed, by (1a), internal effects accelerate the adoption process, i.e.,

$$f(t; p, q, r) > f^{\text{ext}}(t; p), \qquad t > 0, \quad q > 0. \tag{5}$$

In particular, in the Bass-SIR model (1), everyone eventually adopt the product. This does not mean that all the population will eventually adopt the product, but rather that the discrete Bass-SIR model (1) only considers the people who ultimately adopt the product (the "market potential").

### B. Dimensionless parameter $r/q$

Since the case of most interest is when the new product spreads predominantly through word-of-mouth (i.e., $p \ll q$), we rescale time as $t^* := qt$. Hence,

$$f(t; p, q, r) = f(t^*; p^*, r^*), \qquad p^* := \frac{p}{q}, \quad r^* := \frac{r}{q}.$$

This shows that the aggregate effect of recovery depends on the dimensionless parameter $r^* = \frac{r}{q}$. There are two limiting cases:

- When $r \ll q$, adopters have sufficient time to influence their neighbors before they become non-contagious. Hence, the effect of recovery is small, and diffusion is similar to that in the absence of recovery, i.e., $f(t; p, q, r) \approx f(t; p, q, r = 0)$.
- When $r \gg q$, adopters have little time to influence their neighbors before they become non-contagious. Hence, internal effects effectively disappear, and diffusion is driven by purely-external adoptions. Therefore, $f(t; p, q, r) \approx f^{\text{ext}}(t; p)$, see (4). In particular, diffusion is considerably slower than in the absence of recovery.

Intuitively, as $r$ increases, internal influences last for shorter times, and therefore:

1. Diffusion becomes slower, i.e.,

$$f(t; p, p, r) \text{ is monotonically decreasing in } r. \tag{6a}$$

2. Its dependence on the network structure decreases, i.e., if $f_{\text{I}}$ and $f_{\text{II}}$ denote the expected fractional adoption is networks I and II, then

$$|f_{\text{I}}(t; p, p, r) - f_{\text{II}}(t; p, p, r)| \text{ is monotonically decreasing in } r. \tag{6b}$$

In particular, as $r$ increases from 0 to $\infty$, $f$ decreases monotonically from $f(t; p, q, r = 0)$ to $f(t; p, q, r = \infty) = f(t; p, q = 0, r) = f^{\text{ext}}(t; p)$.

## IV. 1D NETWORKS

We now consider the "least-connected" network, namely, when consumers are located on a circle such that each consumer is only connected to one or two consumers.

### A. One-sided 1D networks

In the one-sided 1D network, $M$ consumers are located on a circle, and each consumer is only influenced by his left neighbor. Since $k_j = 1$, relation (1a) reads

$$\text{Prob}\begin{pmatrix} j \text{ adopts in} \\ (t, t + \Delta t) \end{pmatrix} = (p + q\, i_j(t))\, \Delta t + o(\Delta t) \qquad \text{as } \Delta t \to 0, \tag{7}$$

where $i_j(t) = 1$ if $j - 1$ is a contagious adopter at time $t$, and $i_j(t) = 0$ otherwise.

A priori, finding the aggregate diffusion dynamics requires writing an ordinary differential equation for the dynamics of each of the $3^M$ possible configurations.[18] As $M \to \infty$, however, this infinite system can be reduced to a system of 4 linear ordinary differential equations:

**Lemma 1.** *Consider the discrete Bass-SIR model* (1) *on a one-sided 1D network. As $M \to \infty$, the diffusion dynamics is governed by the* **one-sided 1D Bass-SIR model**

$$S'(t) = -pS - q\underline{IS}, \qquad \underline{IS}'(t) = pe^{-pt}S + (qe^{-pt} - p - q - r)\underline{IS}, \tag{8a}$$

*and*

$$I'(t) = pS + q\underline{IS} - rI, \qquad R'(t) = rI, \tag{8b}$$

*subject to*

$$S(0) = 1, \qquad \underline{IS}(0) = I(0) = R(0) = 0. \tag{8c}$$

Here, $\underline{\text{IS}}$ denotes the fraction of pairs where the left consumer is infected and the right consumer is susceptible.[19] Thus, $\underline{\text{IS}} \neq I \cdot S$. The dynamics is determined by eqs. (8a) for $S$ and $\underline{\text{IS}}$. Once these 2 equations are solved, $R$ and $I$ can be recovered from eqs. (8b).

*Proof.* We modify the analysis in [7, Section 2], as follows. Let $(S_k)$ denote a sequence of $k$ adjacent non-adopters, let $(IS_k)$ denote a sequence of a single contagious adopter and $k$ non-adopters, and let $(RS_k)$ denote a sequence of a single recovered adopter and $k$ non-adopters, i.e.,

$$(S_k) = (\underbrace{S \dots S}_{k \text{ times}}), \qquad (IS_k) = (I\underbrace{S \dots S}_{k \text{ times}}), \qquad (RS_k) = (R\underbrace{S \dots S}_{k \text{ times}}),$$

and let $S_k$, $IS_k$, and $RS_k$ denote the probabilities of these configurations at time $t$.

A configuration $(S_k)$ cannot be created, as the only possible transformation is $(S) \to (I)$. A configuration $(S_k)$ is destroyed if:

1. Any of the rightmost $k-1$ '$S$'s turns into an '$I$', which happens at a rate of $p$.
2. A configuration $(SS_k)$ transforms into the configuration $(SIS_{k-1})$, which happens at a rate of $p$.
3. A configuration $(IS_k)$ transforms into the configuration $(IIS_{k-1})$, which happens at a rate of $(p+q)$.
4. A configuration $(RS_k)$ transforms into the configuration $(RIS_{k-1})$, which happens at a rate of $p$.

Therefore, the equation for $S_k$ is

$$S_k'(t) = -(k-1)pS_k - pS_{k+1} - (p+q)IS_k - pRS_k, \qquad k = 1, 2, \dots$$

Since

$$SS_k + IS_k + RS_k = S_k, \tag{9}$$

the last equation reads

$$S_k'(t) = -kpS_k - qIS_k, \qquad k = 1, 2, \dots \tag{10a}$$

The motivation for (10a) is as follows. Any $S$ can change to $I$ at the rate $p$. Therefore, the overall rate of change due to external effects is $kpS_k$. In addition, the leftmost $S$ can change to $I$ due to internal effects, if his left neighbor is an I. Therefore, the overall rate of change due to external effects is $qIS_k$.

A configuration $(IS_k)$ is created from $(SSS_k)$ at a rate $p$, from $(ISS_k)$ at a rate $p+q$ and from $(RSS_k)$ at a rate $p$. A configuration $(IS_k)$ is destroyed:

1. When any of the rightmost $k-1$ '$S$'s turns into an '$I$', which happens at a rate of $p$.
2. When the left $S$ changes to $I$ at a rate of $p+q$.
3. When the $I$ changes to an $R$ at a rate of $r$.

Therefore, the equation for $IS_k$ is

$$(IS_k)'(t) = pS_{k+2} + (p+q)IS_{k+1} + pRS_{k+1} - \big((k-1)p + (p+q) + r\big)IS_k, \qquad k = 1, 2, \dots$$

Therefore, by (9),

$$(IS_k)'(t) = pS_{k+1} + qIS_{k+1} - (kp + q + r)IS_k, \qquad k = 1, 2, \dots \tag{10b}$$

The motivation for (10b) is as follows. $IS_k$ is created from $SS_k$ at a rate of $pSS_k$ due to external effects and $qISS_k$ due to internal effects. Any $S$ can change to $I$ at the rate $p$. Therefore, the overall rate of change due to external effects is $kpIS_k$. The leftmost $S$ can change to $I$ due to internal effects at the rate of $qIS_k$. The $I$ can change to $R$ at the rate of $rIS_k$.

Since there are no adopters at $t = 0$, the initial conditions are

$$S_k(t = 0) = 1, \quad IS_k(t = 0) = 0, \qquad k = 1, 2, \ldots \tag{10c}$$

Therefore, the dynamics is governed by (10). This infinite system can be reduced to two coupled ODEs via the substitution

$$S_k = e^{-kpt}x(t), \qquad IS_k = e^{-kpt}y(t), \qquad k = 1, 2, \ldots \tag{11}$$

Indeed, the equations for $x$ and $y$ read

$$x' = -qy, \qquad y' = pe^{-pt}x + (qe^{-pt} - q - r)y, \tag{12a}$$

subject to

$$x(0) = 1, \qquad y(0) = 0. \tag{12b}$$

The equation for $S'$ follows from (10a) with $k = 1$. By (10b) with $k = 1$ and (11),

$$(\underline{\mathrm{IS}})'(t) = pSS + q\underline{\mathrm{ISS}} - (p + q + r)\underline{\mathrm{IS}} = pe^{-pt}S + qe^{-pt}\underline{\mathrm{IS}} - (p + q + r)\underline{\mathrm{IS}}.$$

The equation for $I'$ is *not* given by (10b) with $k = 0$.[20] Rather, a derivation similar to that of shows that $I' = pS + q\underline{\mathrm{IS}} - rI$. Finally, since $S + I + R = 1$, then $R' = -S' - I'$.

**Remark.** One cannot find $I$ by substituting $k = 0$ in (11). Indeed, the equation for $I'$ is *not* given by (10b) with $k = 0$, but rather by (8). □

The one-sided 1D Bass-SIR model (8) "identifies" with the nonspatial Bass-SIR model (18) if one makes the approximation $\underline{\mathrm{IS}} \approx I \cdot S$. This mean-field approximation, however, is very inaccurate, especially when $q \gg p$ [7]. Indeed, the diffusion dynamics in these models can be quite different (see, e.g., Figs. 2 and 3B).

Unlike the nonspatial Bass-SIR model (18), the one-sided 1D Bass-SIR model (8) is *linear*. In fact, we can solve it explicitly:

**Lemma 2.** *Consider the discrete Bass-SIR model* (1) *on a one-sided 1D network. Then* $\lim_{M\to\infty} f(t) = f_{1\mathrm{D}}^{\mathrm{one-sided}}(t)$, *where*

$$f_{1\mathrm{D}}^{\mathrm{one-sided}}(t) = 1 - e^{-(r+q+p)t+\frac{q}{p}(1-e^{-pt})}\left(1 + r\int_0^t e^{(r+q)\tau-\frac{q}{p}(1-e^{-p\tau})}\,d\tau\right) \tag{13a}$$

$$= 1 - e^{-pt} + e^{-pt-g(t)}q\int_0^t e^{-r(t-\tau)}e^{g(\tau)}(1 - e^{-p\tau})\,d\tau, \tag{13b}$$

*and* $g(t) = qt - \frac{q}{p}(1 - e^{-pt})$.

*Proof.* See Section A. □

As expected,

1. When $r = 0$, $f_{1\mathrm{D}}^{\mathrm{one-sided}} = 1 - e^{-(q+p)t+\frac{q}{p}(1-e^{-pt})}$, which is the expression derived in [7].
2. When $q = 0$, $f_{1\mathrm{D}}^{\mathrm{one-sided}} = f^{\mathrm{ext}}$, in agreement with (4b).
3. $f_{1\mathrm{D}}^{\mathrm{one-sided}}(t)$ is monotonically-decreasing in $r$,[21] in agreement with (6a).

### B. Two-sided 1D network

In the two-sided 1D network, $M$ consumers are located on a circle, and each consumer is influenced by his left and right neighbors. Since $k_j = 2$, relation (1a) reads

$$\text{Prob}\begin{pmatrix} j \text{ adopts in} \\ (t, t+\Delta t) \end{pmatrix} = \left(p + q\frac{i_j(t)}{2}\right)\Delta t + o(\Delta t) \qquad \text{as } \Delta t \to 0, \tag{14}$$

where $i_j(t) = 2$ if both $j-1$ and $j+1$ are contagious adopters at time $t$, $i_j(t) = 1$ if only one of them is contagious at time $t$, and $i_j(t) = 0$ otherwise. A priori, capturing the diffusion dynamics requires writing an ordinary differential equation for the dynamics of each of the $3^M$ possible configurations. As $M \to \infty$, however, this infinite system can be reduced to a system of 5 linear ordinary differential equations:

**Lemma 3.** *Consider the discrete Bass-SIR model* (1) *on a two-sided 1D network. As $M \to \infty$, the diffusion dynamics is governed by the* **two-sided 1D Bass-SIR model**

$$\begin{aligned} S'(t) &= -pS - q\underline{IS}, \\ \underline{IS}'(t) &= pe^{-pt}S + \left(\frac{q}{2}e^{-pt} - p - \frac{q}{2} - r\right)\underline{IS} - \frac{q}{2}\underline{ISI}, \\ \underline{ISI}'(t) &= 2pe^{-pt}\underline{IS} + \left(qe^{-pt} - p - q - 2r\right)\underline{ISI}, \end{aligned} \tag{15a}$$

*and*

$$I'(t) = pS + q\underline{IS} - rI, \qquad R'(t) = rI, \tag{15b}$$

*subject to*

$$S(0) = 1, \qquad \underline{IS}(0) = \underline{ISI}(0) = I(0) = R(0) = 0. \tag{15c}$$

Here, $\underline{\text{ISI}}$ denotes the fraction of triplets where the right and left consumers are infected and the center consumer is susceptible. Thus, $\underline{\text{ISI}} \neq I \cdot S \cdot I$. The dynamics is determined by eqs. (15a) for $S$, $\underline{\text{IS}}$, and $\underline{\text{ISI}}$. Once these three equations are solved, $R$ and $I$ can be recovered from equations (15b).

*Proof.* The dynamics of $S_k$ is governed by

$$S_k'(t) = -kpS_k - \frac{q}{2}IS_k - \frac{q}{2}S_kI, \qquad k = 1, 2, \ldots \tag{16a}$$

Indeed, any of the $S$ can change to $I$ at the rate $p$. Therefore, the overall rate of change due to external effects is $kpS_k$. In addition, the leftmost $S$ can change to $I$ due to internal effects at the rate of $\frac{q}{2}IS_k$, and the rightmost $S$ can change to $I$ due to internal effects at the rate of $\frac{q}{2}S_kI$. Since by symmetry $IS_k = S_kI$, equation (16a) is equivalent to (10a).

The equation for $IS_k$ is

$$(IS_k)'(t) = pS_{k+1} + \frac{q}{2}ISS_k - \left(kp + \frac{q}{2} + r\right)IS_k - \frac{q}{2}IS_kI, \qquad k = 1, 2, \ldots \tag{16b}$$

Indeed, $IS_k$ is created from $SS_k$ at a rate of $pSS_k$ due to external effects and of $\frac{q}{2}ISS_k$ due to internal effects. Any of the $S$ can change to $I$ at the rate $p$. Therefore, the overall rate of change due to external effects is $kpIS_k$. The leftmost $S$ can also change to $I$ due to internal effects at the rate of $\frac{q}{2}IS_k$. The $I$ can change to $R$ at the rate of $rIS_k$. Finally, the rightmost $S$ changes to $I$ due to internal effects at the rate of $\frac{q}{2}IS_kI$. Similar arguments show that

$$(IS_kI)'(t) = p(IS_{k+1} + S_{k+1}I) + \frac{q}{2}(IS_{k+1}I + IS_{k+1}I) - (kp + q + 2r)IS_kI, \qquad k = 1, 2, \ldots \tag{16c}$$

Under the substitution

$$S_k = e^{-p(k-1)t}S, \quad IS_k = e^{-p(k-1)t}\underline{\text{IS}}, \quad IS_kI = e^{-p(k-1)t}\underline{\text{ISI}}, \qquad k = 1, 2, \ldots$$

and using the symmetry $IS_k = S_kI$, the infinite system (16) reduces to the equations for $S'$, $(\underline{\text{IS}})'$ and $(\underline{\text{ISI}})'$ in (15). Similar arguments show that the equation for $I'$ reads

$$I' = pS + \frac{q}{2}\underline{\text{IS}} + \frac{q}{2}\underline{\text{SI}} - rI.$$

Since $\underline{\text{IS}} = \underline{\text{SI}}$, then

$$I' = pS + q\underline{\text{IS}} - rI.$$

□

### C. $f_{1D}^{\text{one-sided}}(t) < f_{1D}^{\text{two-sided}}(t)$

In [7], Fibich and Gibori showed that when $r = 0$, the diffusion curves in the one-sided and two-sided 1D models are identical, i.e.,

$$f_{1D}^{\text{one-sided}}(t; p, q) \equiv f_{1D}^{\text{two-sided}}(t; p, q).$$

Intuitively, this is because external adoptions are independent of the network structure, and internal adoptions occur through the expansion of 1D clusters (chains) of adopters. Since the internal effect of such a chain in $(t, t+\Delta t)$ is $q\Delta t$ in the one-sided model and $\frac{q}{2}\Delta t + \frac{q}{2}\Delta t$ in the two-sided model, the rates of internal adoptions are identical in both cases. Hence, the diffusion curves are also identical.

The above argument suggests that the diffusion curves in the one-sided and two-sided 1D models should remain identical when adopters are allowed to recover. Surprisingly, however,

**Lemma 4.** *When $r > 0$, diffusion in the one-sided model is strictly slower than in the two-sided model, i.e.,*

$$f_{1D}^{\text{one-sided}}(t; p, q, r) < f_{1D}^{\text{two-sided}}(t; p, q, r), \qquad t > 0.$$

*Proof.* See Section B. □

We have no intuitive explanation for this result. We note, however, that the difference between these two models is quite small (Figures 1A and 3).

### D. Simulations

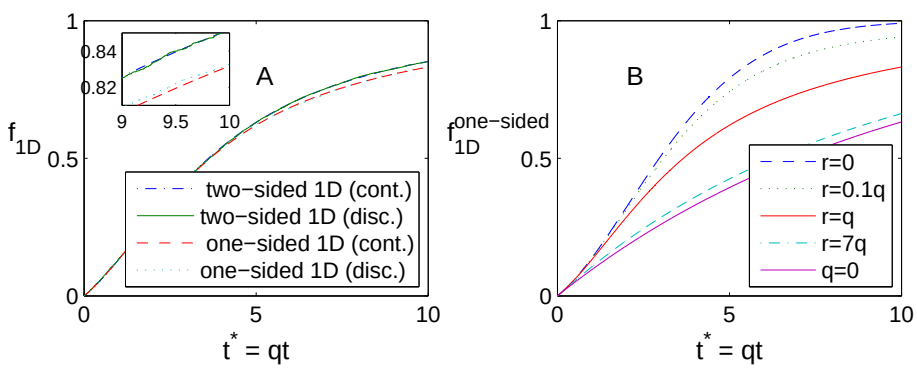


FIG. 1: Fraction of adopters on 1D networks with $p = 0.01$ and $q = 0.1$. A) Agreement between [a single simulation of] the discrete Bass-SIR model in a one-sided 1D network (dots) and the continuous one-sided 1D Bass-SIR model (8) [dashes], and between [a single simulation of] the discrete Bass-SIR model on a two-sided 1D network (solid) and the continuous two-sided 1D Bass-SIR model (15) [dash-dots]. Here $r = 0.05$ and $M = 10,000$. B) The one-sided 1D Bass-SIR model (8) with various various of $r$. Here $q = 0$ is $f^{\text{ext}}$, see (4b).

Figure 1A confirms the agreement as $M \to \infty$ between the one-sided 1D ABM and the one-sided 1D Bass-SIR model, see Lemma 1, and between the two-sided 1D ABM and the two-sided 1D Bass-SIR model, see Lemma 3 (the agreement is clearest in the inset). The diffusion in the one-sided case is (slightly) slower than in the two-sided case, in agreement with Lemma 4. Additional numerical support that $f_{1D}^{\text{one-sided}} < f_{1D}^{\text{two-sided}}$ is given in Figure 3.

Figure 1B shows the dependence of $f_{1D}^{\text{one-sided}}(t)$ on $r$. As predicted in Sections III B and IV A,

- If $r \ll q$, diffusion is similar to that for $r = 0$.
- $f_{1D}^{\text{one-sided}}(t; r)$ is monotonically decreasing in $r$.
- If $r \gg q$, diffusion is similar to that in the absence of internal effects.

## V. LOWER AND UPPER BOUNDS

In the case of a nonspatial (complete) network where all $M$ consumers are connected to each other, then $k_j = M-1$ and $i_j(t) = M \cdot I(t)$, and so relation (1a) reads

$$\text{Prob}\begin{pmatrix} j \text{ adopts in} \\ (t, t+\Delta t) \end{pmatrix} = \left(p + q\frac{M}{M-1}I(t)\right)\Delta t + o(\Delta t) \qquad \text{as } \Delta t \to 0. \tag{17}$$

As $M \to \infty$, the aggregate diffusion is governed by the **nonspatial Bass-SIR model** [5]

$$S'(t) = -S(p+qI), \qquad I'(t) = S(p+qI) - rI, \qquad R'(t) = rI, \tag{18a}$$

$$S(0) = 1, \quad I(0) = 0, \quad R(0) = 0. \tag{18b}$$

If $r = 0$, then $R = 0$ and $f = 1 - S$, and so eqs. (18) reduce to the Bass model [3]

$$f'(t) = (1-f)(p+qf), \qquad f(0) = 0. \tag{19}$$

The solution of (19) is given by the well-known Bass formula $f_{\text{Bass}}(t) = \frac{1-e^{-(p+q)t}}{1+(q/p)e^{-(p+q)t}}$. There is no explicit solution of (18) for $r > 0$.

The 1D and nonspatial cases are the least- and most-connected networks, respectively. Therefore, it was conjectured in [7] that in the absence of recoveries, for "any" network, the fraction of adopters is bounded by $f_{1\text{D}}(t;p,q) < f(t;p,q) < f_{\text{Bass}}(t;p,q)$. Since, however, in the case of recovering consumers $f_{1\text{D}}^{\text{one-sided}}(t) < f_{1\text{D}}^{\text{two-sided}}(t)$, see Lemma 4, we modify this conjecture as follows:

**Conjecture 1.** *Consider the discrete Bass-SIR model* (1)*. For "any" network, the fraction of adopters is bounded by*

$$f_{1\text{D}}^{\text{one-sided}}(t;p,q,r) < f(t;p,q,r) < f_{\text{non-spatial}}(t;p,q,r),$$

*where* $f_{\text{non-spatial}} = 1 - S$ *and* $S$ *is the solution of* (18)*.*

The lower bound was proved in Lemma 4 for the case of the two-sided 1D network. In Figure 2 we compute the diffusion numerically for periodic $D$-dimensional Cartesian networks, where each node is connected to its $2D$ nearest nodes and $\text{Prob}\left(\begin{smallmatrix} j \text{ adopts in} \\ (t,t+\Delta t) \end{smallmatrix}\right) = \left(p + q\frac{i_j(t)}{2D}\right)\Delta t$, see (1a). The diffusion in the 2D and 3D cases is indeed faster than in the one-sided 1D model but slower than in the nonspatial model, in agreement with Conjecture 1. The differences among the four networks decrease with $r$, in agreement with (6b). In [5] it was observed numerically that diffusion in scale-free networks in similar, if not identical, to that on Cartesian grids, and that a small-worlds structure has a negligible effect on the diffusion. This suggests, therefore, that Conjecture 1 holds for scale-free and small-worlds networks.

A useful measure for comparing the diffusion in different networks is the *market half-life time* $T_{1/2} := f^{-1}(1/2)$, i.e., the time for half of the population to adopt. In the absence of internal effects we have that $f = f^{\text{ext}}$, see (4b), and so $T_{1/2}^{\text{ext}} = \frac{\ln 2}{p}$. By Conjecture 1, for any network with $p$, $q$, and $r$,

$$T_{1/2}^{\text{one-sided 1D}} > T_{1/2} > T_{1/2}^{\text{nonspatial}}. \tag{20}$$

Figure 3A shows that (20) indeed holds for the two-sided 1D, 2D, and 3D Cartesian networks. In addition, for all networks:

1. $T_{1/2}$ is monotonically increasing in $r$, in agreement with (6a).
2. $T_{1/2} \to T_{1/2}^{\text{ext}}$ as $r/q \to \infty$, since internal effects disappear in the limit (see Section III B).

In Figure 3B we plot the ratio of the upper and lower bounds in (20). Surprisingly, this ratio initially increases with $r$, and only later decreases monotonically to zero as $r/q \to \infty$. In particular,

**Observation 1.** *When $r$ is of a comparable magnitude to $q$, recovery increases the dependence of $T_{1/2}$ on the network structure.*

This observation also follows from Figure 3C, where we plot the ratio of the half-life times for the one-sided and two-sided 1D models. In that case, however, the maximal difference between the two models is 1.5%. [22]

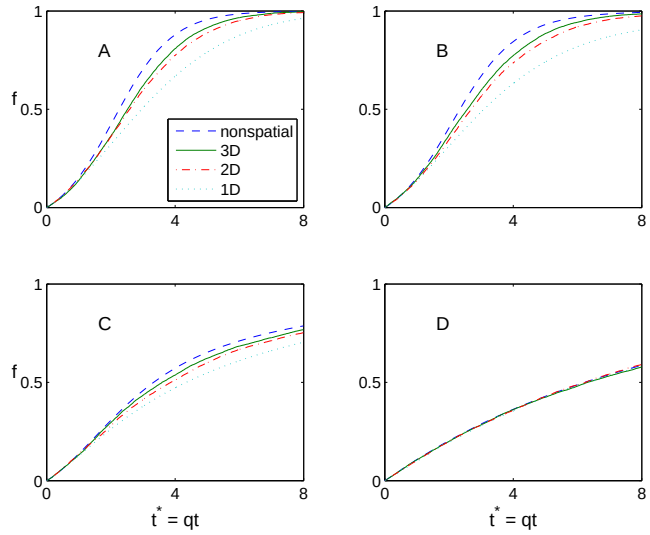


FIG. 2: Fractional adoption in one-sided 1D (dots) ,2D (dash-dot), 3D (solid), and nonspatial (dashes) networks. Here $p = 0.01$, $q = 0.1$, and $M = 10,000$. A) $r = 0$. B) $r = 0.01$. C) $r = 0.1$. D) $r = 0.7$. Figure taken from [5].

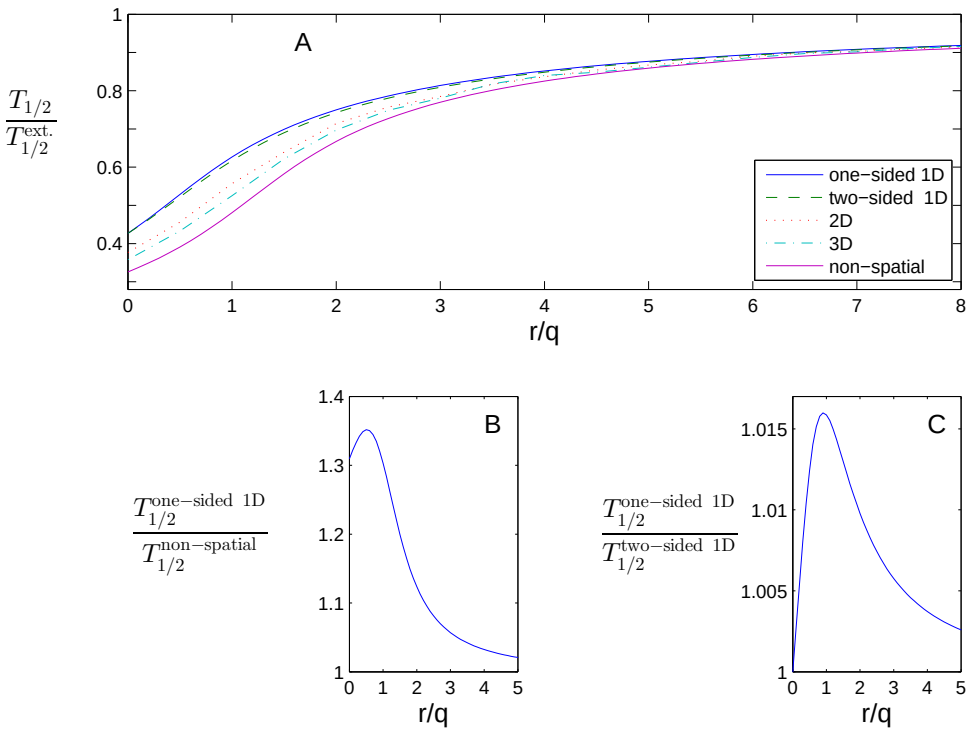


FIG. 3: A) The market lalf-time $T_{1/2}$, normalized by $T_{1/2}^{\text{ext}}$, as a function of $r/q$, in the one-sided 1D model (solid), two-sided 1D model (dashes), 2D model (dots), 3D model (dash-dots), and the nonspatial model (solid). Here $p = 0.01$ and $q = 0.1$. B) The ratio $\frac{T_{1/2}^{\text{one-sided 1D}}}{T_{1/2}^{\text{nonspatial}}}$. C) The ratio $\frac{T_{1/2}^{\text{one-sided 1D}}}{T_{1/2}^{\text{two-sided 1D}}}$.

## VI. HETEROGENEOUS CONSUMERS

So far we assumed that consumers are homogeneous, namely, they have the same $p$, $q$, and $r$. While this assumption is convenient for the analysis, a more realistic assumption is that consumer $j$ has its own $p_j$, $q_j$, and $r_j$, i.e.,

$$\text{Prob}\begin{pmatrix} j \text{ adopts in} \\ (t, t+\Delta t) \end{pmatrix} = \left(p_j + q_j \frac{i_j(t)}{k_j}\right) \Delta t + o(\Delta t) \qquad \text{as } \Delta t \to 0, \tag{21a}$$

and

$$\text{Prob}\{j \text{ recovers in } (t, t+\Delta t)\} = r_j \Delta t + o(\Delta t) \qquad \text{as } \Delta t \to 0. \tag{21b}$$

Simulations with heterogeneous non-recovering consumers on nonspatial networks and on periodic 1D and 2D Cartesian networks showed that heterogeneity has a minor effect [7, 11]. By this, we mean that the diffusion in the heterogeneous case was close to that in the homogeneous case with $\bar{p} = \frac{1}{M}\sum_{j=1}^{n} p_j$ and $\bar{q} = \frac{1}{M}\sum_{j=1}^{n} q_j$, even when the level of heterogeneity was significant. This small effect of heterogeneity was explained in [6] to be a consequence of the *averaging principle for heterogeneous models*. Exactly the same arguments imply that heterogeneity has a small effect when consumers are allowed to recover:

**Lemma 5.** *Consider the heterogeneous Bass-SIR model* (21) *on a vertex-transitive network [23]. Then the adoption curve satisfies*

$$f(t; p_1, \ldots, p_M, q_1, \ldots, q_M, r_1, \ldots, r_M) = f(t; \bar{p}, \bar{q}, \bar{r})\Big(1 + O(\sigma_p^2, \sigma_q^2, \sigma_r^2)\Big),$$

*where* $\{\bar{p}, \bar{q}, \bar{r}\}$ *and* $\{\sigma_p, \sigma_q, \sigma_r\}$ *are the mean and standard deviation ("level of heterogeneity") of* $\{p_j\}_{j=1}^{M}$, $\{q_j\}_{j=1}^{M}$, *and* $\{r_j\}_{j=1}^{M}$, *respectively.*

*Proof.* Following [6], the adoption curve $f(t; p_1, \ldots, p_M, q_1, \ldots, q_M, r_1, \ldots, r_M)$ satisfies the following two conditions:

1. $f$ is twice continuously-differentiable in $\{p_i, q_i, r_i\}_{i=1}^{M}$.
2. $f$ is weakly-symmetric in $p$, i.e., for any $\{p, \tilde{p}, q, r\}$ and $j \in \{1, \ldots, M\}$, if $p_i = p$ for $i \neq j$, $p_j = \tilde{p}$, $q_i = q$ for all $i$, and $r_i = r$ for all $i$, then $f$ is independent of $j$. Similarly, $f$ is weakly-symmetric in $q$ and in $r$.

Indeed, condition 1 can be proved as in [6]. Condition 2 follows from the vertex-transitive property. Hence, the result follows from the averaging principle. □

In Figures 4 and 5 we present ABM simulations of the heterogeneous discrete Bass-SIR model on a periodic one-sided 1D network and on a periodic 2D network, respectively, with $p_i = p(1 + \eta U(i))$ where $U$ is uniformly distributed in $[-1, 1]$, and similarly for $q_i$ and $r_i$. At the heterogeneity level $\eta = 25\%$, the fractional adoption is nearly identical to the homogeneous one. Even at the heterogeneity level $\eta = 50\%$, the aggregate adoption level is only slightly lower than in the homogeneous case [24].

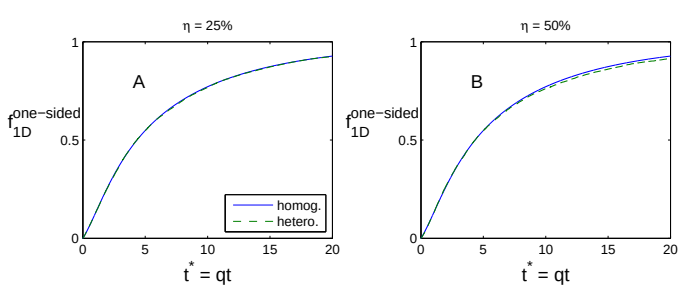


FIG. 4: Fraction of adopters in [a single simulation of] the heterogeneous discrete Bass-SIR model (21) on a one-sided 1D network (dashes). Dotted line is the homogeneous case. Here $p = 0.01$, $q = 0.1$, $r = 0.1$, and $M = 10,000$. A) $\eta = 25\%$. B) $\eta = 50\%$.

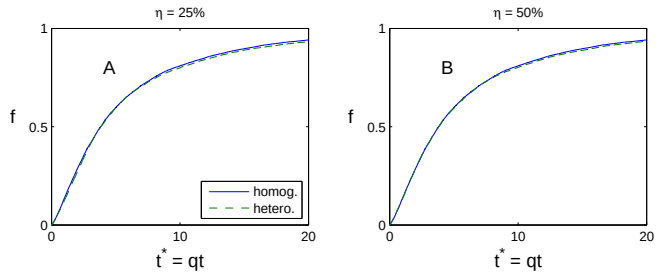


FIG. 5: Same as Figure 4 on a 2D network.

## VII. INTERNAL (NONLINEAR) RECOVERIES

In [4], Cannarella and Spechler analyzed diffusion of online social networks, such as MySpace and Facebook. They argued that recoveries (i.e., people leaving the social network) result from interactions between infected (current) members and recovered (past) members. Therefore, they introduced a modified SIR model on a complete network in which the relation $R' = rI$ was replaced with [25]

$$R' = r_{\rm nl} IR. \tag{22}$$

Since $R(0) = 0$, however, under relation (22) there will be no recoveries. Hence, they artificially set $R(0) = R_0$, where $0 < R_0 \ll 1$ was a fitted parameter. To avoid this artificial fix and yet allow for nonlinear recoveries, we set

$$R'(t) = (r + r_{\rm nl} R)I.$$

Thus, in the spirit of the Bass model, adopters can recover independently of others ("external recoveries"), as well as through interactions with recovered people ("internal recoveries"). This leads to the **modified Bass-SIR model**

$$S'(t) = -S(p + qI), \quad I'(t) = S(p + qI) - (r + r_{\rm nl} R)I, \quad R'(t) = (r + r_{\rm nl} R)I, \tag{23a}$$

$$S(0) = 1, \quad I(0) = 0, \quad R(0) = 0. \tag{23b}$$

Since $R(t) \leq 1$, nonlinear internal recoveries can have a dominant effect over linear external ones (i.e., $r_{\rm nl} R \gg r$), only if $r_{\rm nl} \gg r$. To see the dynamics in this case, we set $r = 0.001$, so that external recoveries would have a negligible effect, and $r_{\rm nl} = 0.04$, so that $r_{\rm nl} \gg r$. Since $r_{\rm nl} \ll 1$, nonlinear recoveries become important only once most of the population adopts. Hence, the overall adoption $f = I + R$ is unaffected by the nonlinear recoveries, see Figure 6A. Nonlinear recoveries, however, accelerate the transition from infected to recovered, changing it from a linear rate to an exponential one, see Figure 6B and 6C. Therefore, nonlinear recoveries are important if the firm only cares about the number of infected consumers (for example, if being recovered means to stop using the product). If, however, recovered adopters bought the product or still use it, but simply stopped promoting it, the effect of nonlinear recoveries is of much less importance to the firm.

*Acknowledgment*

We thank O. Raz and G. Ariel for useful discussions. This research was conducted while the author was visiting the Center for Scientific Computation and Mathematical Modeling (CSCAMM) at the University of Maryland, and was partially supported by the Kinetic Research Network (KI-Net) under NSF Grant No. RNMS #1107444.

[1] A. Banerjee, A.G. Chandrasekhar, E. Duflo, and M.O. Jackson. Gossip: Identifying central individuals in a social network. *Science*, 341:1236498, 2013.

[2] A. Banerjee, A.G. Chandrasekhar, E. Duflo, and M.O. Jackson. Gossip: Identifying central individuals in a social network. *arxiv. org/ abs/ 1406. 22935*, 2014.

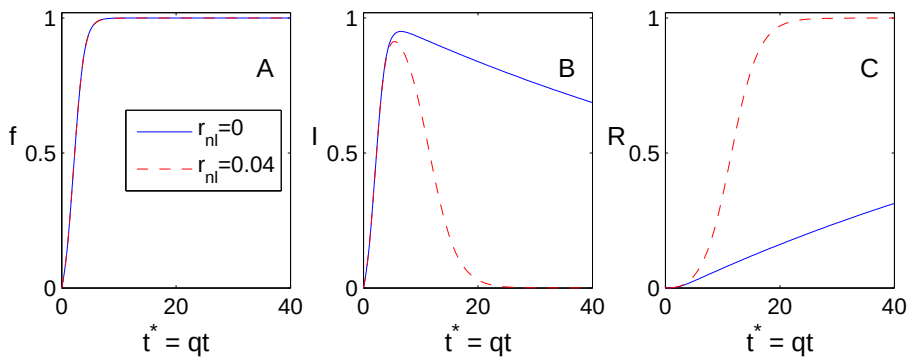


FIG. 6: The modified Bass-SIR model (23) with $p = 0.01$, $q = 0.1$, $r = 0.001$, and $r_{\rm nl} = 0$ (solid) or $r_{\rm nl} = 0.04$ (dashes). A) $f(qt)$. The two curves are indistinguishable. B) $I(qt)$. C) $R(qt)$.


[3] F.M. Bass. A new product growth model for consumer durables. *Management Sci.*, 15:215–1227, 1969.
[4] J. Cannarella and J. A. Spechler. Epidemiological modeling of online social network dynamics. *ArXiv*, 1401.4208, 2014.
[5] G. Fibich. Bass-SIR model for diffusion of new products in social networks. *Phys. Rev. E*, 94:032305, 2016.
[6] G. Fibich, A. Gavious, and E. Solan. Averaging principle for second-order approximation of heterogeneous models with homogeneous models. *Proc. Natl. Acad. Sci. USA*, 109:19545–19550, 2012.
[7] G. Fibich and R. Gibori. Aggregate diffusion dynamics in agent-based models with a spatial structure. *Oper. Res.*, 58:1450–1468, 2010.
[8] R. Garcia. Uses of agent-based modeling in innovation/new product development research. *Journal of Product Innovation Management*, 22:380–398, 2005.
[9] J. Goldenberg, S. Han, D.R. Lehmann, and J.W. Hong. The role of hubs in the adoption process. *Journal of Marketing*, 73:1–13, 2009.
[10] J. Goldenberg, B. Libai, S. Moldovan, and E. Muller. The NPV of bad news. *International Journal of Research in Marketing*, 24:186–200, 2007.
[11] J. Goldenberg, B. Libai, and E. Muller. Using complex systems analysis to advance marketing theory development. (special issue on emergent and co-evolutionary processes in marketing.). *Acad. Market. Sci. Rev.*, 9:1–19, 2001.
[12] J. Goldenberg, B. Libai, and E. Muller. The chilling effect of network externalities. *International Journal of Research in Marketing*, 27:4–15, 2010.
[13] M. Graziano and K. Gillingham. Spatial patterns of solar photovoltaic system adoption: The influence of neighbors and the built environment. *J. Econ. Geogr.*, 15:815–839, 2015.
[14] W.O. Kermack and A.G. McKendrick. A contribution to the mathematical theory of epidemics. *Proc. Roy. Soc. Lond. A*, 115:700–721, 1927.
[15] V. Mahajan, E. Muller, and F.M. Bass. New-product diffusion models. In J. Eliashberg and G.L. Lilien, editors, *Handbooks in Operations Research and Management Science*, volume 5, pages 349–408. North-Holland, Amsterdam, 1993.
[16] W. Rand and R.T. Rust. Agent-based modeling in marketing: Guidelines for rigor. *Intern. J. of Research in Marketing*, 28:181–193, 2011.
[17] ed. W.J. Hopp. Ten most influential papers of management science's first fifty years. *Management Sci.*, 50:1763–1893, 2004.
[18] Each of the $M$ consumers can be susceptible, infected, or recovered.
[19] Or equivalently, for any $j$, the probability that $j$ is infected and $j+1$ is susceptible.
[20] This because when $k = 0$, there is no "left $S$ that changes to $I$ at a rate of $p + q$".
[21] This follows from (13b), since $g(t)$ is independent of $r$.
[22] Observation 1 may seem to contradict with Figure 2 that shows that the differences among the four models decrease with $r$. A closer inspection of Figure 2 shows that the vertical distances between the four curves (i.e., the differences in $f$ for a given $t$) indeed decrease monotonically in $r$. The horizontal distances between the four curves (i.e., the differences in $t$ for a given $f$), however, initially increase with $r$, because the curves become less steep.
[23] A graph $G$ is called *vertex-transitive* if the "view" from any vertex is identical, i.e., if for given any two vertices $v_1$ and $v_2$ of $G$, there is some automorphism $f : V(G) \to V(G)$ such that $f(v_1) = v_2$. For example, a nonspatial network and periodic $d$-dimensional Cartesian networks are vertex-transitive.
[24] The fact that heterogeneity *slows down* the diffusion can be easily proved when $q = 0$. Indeed, by (4b), $f^{\rm ext}(t; p_1, \ldots, p_M, r_1, \ldots, r_M) = \frac{1}{M}\sum_{j=1}^{M}(1 - e^{-p_j t}) < 1 - e^{-\bar{p}t} = f^{\rm ext}(t; \bar{p}, \bar{r})$, where the inequality follows form the fact that for $g(x) = 1 - e^{-x}$, $g'' < 0$, and so $\frac{1}{M}\sum_{j=1}^{M} g(p_j) < g(\sum_{j=1}^{M} p_j)$.
[25] See [5] for why SIR models are inappropriate for diffusion of new products.

## Appendix A: Proof of Lemma 2

By (12),

$$\begin{aligned}\ddot{x} &= -qy' = -q\left(-(r+q)y + pe^{-pt}x + qe^{-pt}y\right) = -(r+q)x' - qpe^{-pt}x + qe^{-pt}x' \\ &= -(r+q)x' + q(e^{-pt}x)',\end{aligned}$$

and $x'(0) = -qy(0) = 0$. Integrating, one obtains $x' = -(r+q)x + qe^{-pt}x + r$. We can rewrite this as $x' - h(t)x = r$, where $h(t) = -(r+q)+qe^{-pt}$. The solution of this first-order linear ODE is $x(t) = e^{\int_0^t h(s)\,ds}\left(1 + r\int_0^t e^{-\int_0^\tau h(s)\,ds}\,d\tau\right)$, where $e^{\int_0^t h(s)\,ds} = e^{\int_0^t[-(r+q)+qe^{-ps}]\,ds} = e^{-(r+q)t+\frac{q}{p}(1-e^{-pt})}$. And so, by (11),

$$f_{1\mathrm{D}}^{\mathrm{one-sided}}(t) = 1 - S(t) = 1 - e^{-pt}x(t), \tag{A1}$$

which proves (13a).

We can rewrite

$$f_{1\mathrm{D}}^{\mathrm{one-sided}}(t) = 1 - e^{-rt-pt-g(t)}\left(1 + r\int_0^t e^{r\tau+g(\tau)}\,d\tau\right).$$

Now,

$$\begin{aligned}1 + r\int_0^t e^{r\tau+g(\tau)}\,d\tau &= 1 + \int_0^t (e^{r\tau})' e^{g(\tau)}\,d\tau = \\ &= 1 + [e^{r\tau}e^{g(\tau)}]_0^t - \int_0^t e^{r\tau}e^{g(\tau)}g'(\tau)\,d\tau = e^{rt}e^{g(t)} - \int_0^t e^{r\tau}e^{g(\tau)}g'(\tau)\,d\tau.\end{aligned}$$

Hence,

$$\begin{aligned}f_{1\mathrm{D}}^{\mathrm{one-sided}}(t) &= 1 - e^{-rt-pt-g(t)}\left(e^{rt}e^{g(t)} - \int_0^t e^{r\tau}e^{g(\tau)}g'(\tau)\,d\tau\right) \\ &= 1 - e^{-pt} + e^{-rt-pt-g(t)}\int_0^t e^{r\tau}e^{g(\tau)}g'(\tau)\,d\tau, \qquad g' = q(1-e^{-pt}),\end{aligned}$$

which proves (13b).

## Appendix B: Proof of Lemma 4

Under the substitutions (11) and $IS_kI = e^{-kpt}z(t)$, the infinite system (16) reduces to

$$x' = -qy, \quad y' = pe^{-pt}x + (\frac{q}{2}e^{-pt} - \frac{q}{2} - r)y - \frac{q}{2}z, \quad z' = 2pe^{-pt}y + qe^{-pt}z - (q+2r)z, \tag{B1a}$$

subject to

$$x(0) = 1, \qquad y(0) = 0, \qquad z(0) = 0. \tag{B1b}$$

Since $\underline{\mathrm{IS}} = \underline{\mathrm{ISS}} + \underline{\mathrm{ISI}} + \underline{\mathrm{ISR}}$ and $\underline{\mathrm{ISR}} > 0$ for $t > 0$, then $\underline{\mathrm{ISI}} < \underline{\mathrm{IS}} - \underline{\mathrm{ISS}}$, or equivalently $e^{-pt}z < e^{-pt}y - e^{-2pt}y$. Therefore, the solution of (B1) satisfies

$$x' = -qy, \quad y' > pe^{-pt}x + (qe^{-pt} - q - r)y, \qquad t > 0, \tag{B2}$$

subject to (12b). We now follow the derivation of (A1) from (12), but replace the equality sign with an inequality wherever needed. Thus, we get that the solution (B1) satisfies $\ddot{x} = -qy' < -(r+q)x' + q(e^{-pt}x)'$. Integrating, one obtains $x' < -(r+q)x + qe^{-pt}x + r$. We can rewrite this as $x' - h(t)x < r$. Integrating again, one obtains

$$x(t) < e^{\int_0^t h(s)\,ds}\left(1 + r\int_0^t e^{-\int_0^\tau h(s)\,ds}\,d\tau\right).$$

Hence,

$$f_{1\mathrm{D}}^{\mathrm{two-sided}}(t) = 1 - S(t) = 1 - e^{-pt}x(t) > 1 - e^{-pt}e^{\int_0^t h(s)\,ds}\left(1 + r\int_0^t e^{-\int_0^\tau h(s)\,ds}\,d\tau\right) = f_{1\mathrm{D}}^{\mathrm{one-sided}}(t).$$