MSQ-Index: A Succinct Index for Fast Graph Similarity Search

Xiaoyang Chen Xidian University Xi'an 710071, China chenxyu1991@gmail.com hwhuo@mail.xidian.edu.cn

Hongwei Huo Xidian University Xi'an 710071, China

Jun Huan The University of Kansas Lawrence, KS 66045, USA

jhuan@ku.edu

Jeffrey Scott Vitter The University of Mississippi Oxford, MS 38677-1848, USA JSV@OleMiss.edu

ABSTRACT

Graph similarity search has received considerable attention in many applications, such as bioinformatics, data mining, pattern recognition, and social networks. Existing methods for this problem have limited scalability because of the huge amount of memory they consume when handling very large graph databases with millions or billions of graphs.

In this paper, we study the problem of graph similarity search under the graph edit distance constraint. We present a space-efficient index structure based upon the q-gram tree that incorporates succinct data structures and hybrid encoding to achieve improved query time performance with minimal space usage. Specifically, the space usage of our index requires only 5%–15% of the previous state-of-the-art indexing size on the tested data while at the same time achieving 2–3 times acceleration in query time with small data sets. We also boost the query performance by augmenting the global filter with range search, which allows us to perform a query in a reduced region. In addition, we propose two effective filters that combine degree structures and label structures. Extensive experiments demonstrate that our proposed approach is superior in space and competitive in filtering to the state-of-the-art approaches. To the best of our knowledge, our index is the first in-memory index for this problem that successfully scales to cope with the large dataset of 25 million chemical structure graphs from the PubChem dataset.

INTRODUCTION 1.

Graphs are widely used to model complicated data objects in many disciplines, such as bioinformatics, social networks, software and data engineering. Effective analysis and management of graph data become increasingly important. Many queries have been investigated and they can be

roughly divided into two broad categories: graph exact search [19] and graph similarity search [6]. Compared with exact search, similarity search can provide a robust solution that permits error-tolerant and supports to search patterns that are not precisely defined.

Similarity computation between two attributed graphs is a core operation of graph similarity search and it has been used in various applications such as pattern recognition, graph classification and chemistry analysis [15]. There are at least four metrics being well investigated: graph edit distance [9, 16, 22, 23, 26], maximal common subgraph distance [2], graph alignment [3] and graph kernel functions [11, 18]. In this paper, we focus on the graph edit distance since it is applicable to virtually all types of data graphs and can also capture precisely structural differences. The graph edit distance ged(q, h) between two graphs q and h is defined as the minimum number of edit operations needed to transform one graph to another.

Given a graph database G, a query graph h and an edit distance threshold τ , the graph similarity search problem aims to find all graphs g in G satisfying $ged(g,h) \leq \tau$. Unfortunately, computing the graph edit distance is known to be an NP-hard problem [22]. Therefore, for a large transaction database, such as PubChem, which stores information about roughly 50 million chemical compounds, similarity search is very challenging.

Most of the existing methods adopt the filter-and-verify schema to speed up the search. With such a schema, we first filter data graphs that are not possible results to generate a candidate set, and then validate the candidate graphs with the expensive graph edit distance computations. In general, the existing filters can be divided into four categories: global filter, *q-gram* counting filter, mapping distance-based filter and disjoint partition-based filter. Specifically, number count filter [22] and label count filter [24] are two global filters. The former is derived based upon the differences of the number of vertices and edges of comparing graphs. The later takes labels as well as structures into account, further improving the former. κ -AT [16] and GSimJoin [24] are two major *q-gram* counting filters. They considered a κ -adjacent subtree and a simple path of length p as a q-gram, respectively. C-Star [22] and Mixed [25, 26] are two major mapping distance-based filters. The lower bounds are derived based on the minimum weighted bipartite graphs between the star and branch structures of comparing graphs, respectively. Pars [23] is a disjoint partition-based filter. It divides each data graph g into several disjoint substructures and prunes g by the subgraph isomorphism.

Even though promising preliminary results have been achieved by existing methods GSimJoin [24], C-Star [22] and Mixed [26], our empirical evaluation of all the methods aforementioned showed that they are not scalable to large graph databases. The critical limitation of existing methods are: (1) existing filters having a weak filter ability produce large candidate sets, resulting in an unacceptable computational cost for verification, (2) the index storage cost of the existing methods is too expensive to run properly. For example, for a database of 10 million graphs, C-Star on average produces 5×10^5 number of candidates for verification when $\tau = 5$. Both GSimJoin and Mixed produce an index that is too large to fit into the main memory for large input data. The details of the empirical study are presented in Section 7.

To solve the above issues, we propose a space-efficient index structure for graph similarity search which significantly reduces the storage space. Our contributions in this paper are summarized below.

- We propose two effective filters, i.e. degree-based *q-gram* counting filter and degree-sequence filter, by using the degree structures and label structures.
- We create a *q-gram* tree to speed up filtering process. More importantly, we propose the succinct representation of the *q-gram* tree which combines with hybrid coding, significantly reducing the space required for the representation of the *q-gram* tree.
- We convert the number count filter to a two-dimensional orthogonal range searching, which helps us perform a query at a reduced region and hence further improves the filtering performance.
- We have conducted extensive experiments over both real and synthetic datasets to evaluate the index storage space, construction time, filtering capability, and response time. The result is graph similarity search index that we refer to as "MSQ-Index". It confirms the effectiveness and efficiency of our proposed approaches and show that our method can scale well to cope with the large dataset of 25 million chemical compounds from the PubChem dataset.

The rest of this paper is organized as follows: In Section 2, we introduce the problem definition. In Section 3, we present the degree-based *q-gram* counting filter and the degree-sequence filter. In Section 4, we give a method to reduce the query region. In Section 5, we introduce the index structure. In Section 6, we give the query algorithm. In Section 7, we report the experimental results. We investigate the research work related to this paper in Section 8. Finally, we make concluding remarks in Section 9.

2. PRELIMINARIES

In this section, we introduce the basic notations and definitions of graph edit distance and graph similarity search.

DEFINITION 1 (ATTRIBUTED GRAPH). A labeled graph is defined as a six-tuple $g = (V_g, E_g, \mu, \zeta, \Sigma_{V_g}, \Sigma_{E_g})$, where V_g is the set of vertices, $E_g \subseteq V_g \times V_g$ is the set of edges, $\mu : V_g \to \Sigma_{V_g}$ is the vertex labeling function which assigns a label $\mu(v)$ to the vertex $v, \zeta : E_g \to \Sigma_{E_g}$ is the edge labeling function which assigns a label $\zeta(e)$ to the edge e, Σ_{V_g} and Σ_{E_g} are the label multisets of V_g and E_g , respectively.

In this paper, we only focus on simple undirected graphs without multi-edge or self-loop. We use $|V_g|$ and $|E_g|$ to denote the number of vertices and edges in g, respectively. The graph size refers to $|V_g|$ in this paper. Although in the following discussion we only focus on undirected graphs, our methods can be extended to handle directed graphs.

DEFINITION 2 (GRAPH ISOMORPHISM [19]). Given two graphs g and h, an isomorphism of graphs g and h is a bijection $f : V_g \to V_h$, such that (1) for all $v \in V_g$, $f(v) \in V_h$ and $\mu(v) = \mu(f(v))$. (2) for all $e(u,v) \in E_g$, $e(f(u), f(v)) \in E_h$ and $\zeta(e(u, v)) = \zeta(e(f(u), f(v)))$. If g is isomorphic to h, we denote $g \cong h$.

There are six primitive edit operations that can transform one graph to another [1]. These edit operations are inserting/deleting an isolated vertex, inserting/deleting an edge between two vertices and substituting the label of a vertex or an edge. We denote the substitution of two vertices u and v by $(u \rightarrow v)$, the deletion of vertex u by $(u \to \epsilon)$, and the insertion of vertex v by $(\epsilon \to v)$. For edges, we use a similar notation. Given two graphs gand h, an edit path $P = \langle p_1, p_2, \ldots, p_k \rangle$ is a sequence of edit operations that transforms h to g, such as $h = h^0 \xrightarrow{p_1}$ $h^1 \xrightarrow{p_2} \dots \xrightarrow{p_k} h^k \cong q$. In Figure 1, we give an example of an edit path P between g and h, where the vertex labels are represented by different symbols. The length of P is 6, which consists of two edge deletions, one vertex deletion, one vertex insertion and two edge insertions. In the following sections, we use |P| to denote the length of P.

DEFINITION 3 (OPTIMAL EDIT PATH). Given two graphs g and h, an edit path P between g and h is an optimal edit path if and only if there does not exist another edit path P' such that |P'| < |P|. The graph edit distance between them, denoted by ged(g,h), is the length of the optimal edit path.

Problem statement: Given a graph database $G = \{g_1, g_2, \ldots, g_{|G|}\}$, a query graph h, and an edit distance threshold τ , the problem is to find all the graphs g in G such that $ged(g,h) \leq \tau$, where ged(g,h) is the graph edit distance of graphs g and h defined in Definition 3.

Figure 2 shows a query graph h and three data graphs g_1, g_2 , and g_3 . We can obtain that $ged(g_1, h) = 3$, $ged(g_2, h) = 4$, and $ged(g_3, h) = 3$. If the edit distance threshold $\tau = 3$, g_1 and g_3 are the required graphs.



Figure 2: Query graph h and data graphs g_1 , g_2 , and g_3 .

The computation of graph edit distance is an NP-hard problem [22]. The state-of-the-art approaches like [16, 22,

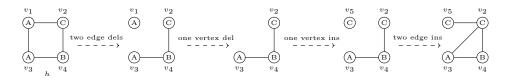


Figure 1: An edit path P between graphs g and h.

23, 24, 25] for graph similarity search use a filter-and-verify schema to speed up query process. In the filtering phase, it computes the candidate set $Cand = \{g : \xi(g,h) \leq \tau \text{ and } g \in G\}$, where $\xi(g,h)$ is the lower bound on ged(g,h). In the verification phase, for each graph g in Cand, it needs to compute ged(g,h). Obviously, it is good for the size |Cand| as small as possible.

In this paper, we propose two filters, i.e., degree-based q-gram counting filter and degree-sequence filter using the degree structures and label structures in a graph. Besides, we also use the following two simple but effective global filters, i.e., number count filter [22] and label count filter [24]. Number count filter is derived based upon the differences of the number of vertices and edges of comparing graphs and given by $dist_N(g,h) = ||V_g| - |V_h|| + ||E_g| - |E_h||$. Label count filter improves the number count filter by taking labels as well as structures into account and is given by $dist_L(g,h) = \max\{|V_g|, |V_h|\} - |\Sigma_{V_g} \cap \Sigma_{V_h}| + \max\{|E_g|, |E_h|\} - |\Sigma_{E_g} \cap \Sigma_{E_h}|$. By using all of them, we can obtain a candidate set as small as possible.

3. MULTIPLE FILTERS

3.1 Optimal Edit Path

Given two graphs g and h, and an optimal edit path Pbetween them, we group the operations on P into five sets of edit operations: vertex deletion group $P_{VD} = \{p_i : p_i = (u \rightarrow \epsilon) \in P\}$, vertex insertion group $P_{VI} = \{p_i : p_i = (\epsilon \rightarrow v) \in P\}$, vertex substitution group $P_{VS} = \{p_i : p_i = (u \rightarrow v) \in P\}$, edge deletion group $P_{ED} = \{p_i : p_i = (e(u, v) \rightarrow \epsilon) \text{ and } ((u \rightarrow \epsilon) \in P_{VD} \text{ or } (v \rightarrow \epsilon) \in P_{VD})\}$ consists of the edge deletions performed on the deleted vertices, and edge operation group P_O consists of the edit operations performed on edges except for those in P_{ED} .

For an optimal edit path P between g and h, the insertion/deletion/substitution edit operation on a vertex v or an edge e must happen only once, thus the edit operations in P_{VD} are independent of each other. Therefore, we can obtain an edit path by arbitrarily arranging the edit operations in P_{VD} . In the rest of this paper, we use P_{VD} to denote the edit operation set and the edit operation sequence interchangeably when there is no ambiguity. Similarly, P_{VI} , P_{VS} , P_{ED} and P_O could be also considered as the edit operation sets or paths. For an optimal edit path P, we can always obtain an optimal edit operations in P. In the following section, we consider $P = P_{ED} \cdot P_{VD} \cdot P_{VI} \cdot P_{VS} \cdot P_O$ as the default optimal edit path for two given graphs.

LEMMA 1. Given graphs g and h, and an optimal edit path P that transforms h to g, then we have $|P_{VD}| = \max\{|V_h| - |V_g|, 0\}$ and $|P_{VI}| = \max\{|V_g| - |V_h|, 0\}$. PROOF. Let $P = P_{ED} \cdot P_{VD} \cdot P_{VI} \cdot P_{VS} \cdot P_O$ be an edit optimal path that transforms h to g. Then we discuss the following three cases.

Case I. When $|V_h| = |V_g|$. To transform h to g, the number of vertex deletions must be equal to that of vertex insertions, i.e., $|P_{VD}| = |P_{VI}|$. We prove $|P_{VD}| = |P_{VI}| = 0$ by contradiction. Assuming that $|P_{VD}| = |P_{VI}| = l \ge 1$, thus there must exist at least one vertex insertion and one deletion. Let u be a deleted vertex and v be a inserted vertex. We construct another edit path P' by P as follows. First, we substitute the label of u with $\mu(v)$, and then perform these edit operations on u, which were performed on v before in P_O . Finally, we maintain the rest edit operations in P. In other words, we replace $(u \to \epsilon)$ and $(\epsilon \to v)$ by $(u \to v)$. The length of P' is |P'| = |P| - 1 < |P|, which contradicts the hypothesis that P is an optimal edit path. Therefore, there exists no vertex deletions and insertions in P, i.e., $|P_{VD}| = |P_{VI}| = 0$.

Case II. When $|V_h| < |V_g|$. There exists at least $|V_g| - |V_h|$ vertex insertions in P. Let h_1 be the graph obtained by inserting $|V_g| - |V_h|$ vertices into h. According to the analysis in case I, no vertex deletions and insertions are needed in an optimal edit path that transforms h_1 to g. Thus, only $|V_g| - |V_h|$ vertex insertions are needed in P, i.e., $|P_{VI}| = |V_g| - |V_h|$ and $|P_{VD}| = 0$.

Case III. When $|V_h| > |V_g|$. The proof is similar to the proof of case II. We omit it here. \Box

3.2 Q-gram Counting Filters

DEFINITION 4 (DEGREE-BASED q-gram). Let $D_v = (\mu(v), adj(v), d_v)$ be the degree structure of vertex v in graph g, where $\mu(v)$ is the label of v, adj(v) is the multiset of labels for edges adjacent to v in g, and d_v is the degree of v. The degree-based q-gram set of graph g is defined as $D(g) = \{D_v : v \in V_g\}.$

LEMMA 2. Given two graphs g and h, if $ged(g,h) \leq \tau$, then we have $|D(g) \cap D(h)| \geq 2\max\{|V_g|, |V_h|\} - |\Sigma_{V_g} \cap \Sigma_{V_h}| - 2\tau$.

PROOF. First, we enumerate the effect of various edit operations on D(g): (1) vertex insertion/deletion/substitution will affect one degree-based *q-gram*. (2) edge insertion/deletion/ substitution will affect two degree-based *q-grams*. Then, without loss of generality we assume that $|V_h| \leq |V_g|$ and prove Lemma 2 as follows.

Let $P = P_{ED} \cdot P_{VD} \cdot P_{VI} \cdot P_{VS} \cdot P_O$ be an optimal edit path that transforms h to g, such that: $h \to h_1 \to g$, where h_1 is obtained by performing $P_{ED} \cdot P_{VD} \cdot P_{VI} \cdot P_{VS}$ on h, and g is obtained by performing P_O on h_1 . By Lemma 1, we know that $|P_{VD}| = 0$ and $|P_{VI}| = |V_g| - |V_h|$. Since P_{ED} consists of the edge deletions performed on the deleted vertices, we have $|P_{ED}| = 0$. To transform h to g, $|P_{VS}|$ vertex substitutions are needed, thus $|P_{VS}| \geq |V_g| - (|\Sigma_{V_g} \cap \Sigma_{V_h}| + |P_{VI}|) =$
$$\begin{split} |V_h| - |\Sigma_{V_g} \cap \Sigma_{V_h}|. \text{ Since vertex insertion/substitution only} \\ \text{affects one degree-based } q\text{-}gram, \text{ we have } |D(g) \cap D(h)| \geq |D(g) \cap D(h_1)| - (|P_{VI}| + |P_{VS}|). \text{ Since } P_O \text{ only consists of} \\ \text{the edit operations performed on edges and each of them} \\ \text{affects two degree-based } q\text{-}grams, \text{ we have } |D(g) \cap D(h_1)| \geq |V_g| - 2|P_O|. \text{ Thus we have } |D(g) \cap D(h)| \geq |V_g| - 2|P_O| - (|P_{VI}| + |P_{VS}|) \geq 2|V_g| - |\Sigma_{V_g} \cap \Sigma_{V_h}| - 2\tau. \quad \Box \end{split}$$

DEFINITION 5 (LABEL-BASED q-gram). The label-based q-gram set of graph g is defined as $L(g) = \Sigma_{V_g} \cup \Sigma_{E_g}$, where Σ_{V_g} and Σ_{E_g} are the label multisets of V_g and E_g , respectively.

For the label-based q-gram, each edit operation affects one q-gram, thus we can obtain the label-based q-gram counting filter as follows. If $ged(g,h) \leq \tau$, then we have $|L(g) \cap L(h)| \geq \max\{|V_g|, |V_h|\} + \max\{|E_g|, |E_h|\} - \tau$. It is a rewritten form of the label count filter [24].

Figure 3 shows the degree-based q-gram and label-based q-gram sets of graphs shown in Figure 2. Note that the number on the left of each subgraph is the times of the q-gram occurring in the graph and we omit the degree value of each degree-based q-gram.

Figure 3: Degree-based q-gram (left) and label-based q-gram (right) sets.

We use an example to illustrate the degree-based q-gram and label-based q-gram counting filters. For the graphs g_2 and h shown in Figure 2, if $\tau = 2$, by Lemma 2 we have $|D(g_2) \cap D(h)| = 0 < 2 \times \max\{4, 4\} - |\{A, A, B, C\} \cap \{A, A, A, C\}| - 2 \times 2 = 1$. Thus, g_2 will be filtered out. However, for the graph g_1 , we have $|D(g_1) \cap D(h)| = 1 \ge 2 \times \max\{4, 3\} - |\{A, A, B, C\} \cap \{A, A, C\}| - 2 \times 2 = 1$ and hence g_1 will pass the filter. Similarly, only g_1 will be filtered out by the label-based q-gram counting filter Therefore, we can filter g_1 and g_2 out using the degree-based q-gram and label-based q-gram counting filters. However, for the graph g_3 shown in Figure 2, none of the above filters can filter it out. So, we propose another filter, called degree-sequence filter, which utilizes the degrees of vertices.

3.3 Degree-Sequence Filter

Let $\pi_g = [d_1, d_2, \ldots, d_{|V_g|}]$ be the degree vector of graph g, where d_i is the degree of vertex v_i in g. The degree sequence σ_g of g is a permutation of $d_1, d_2, \ldots, d_{|V_g|}$ satisfying $\sigma_g[i] \geq \sigma_g[j]$ for i < j. If g is isomorphic to h, then we have $\sigma_g = \sigma_h$. Therefore, we can compute the lower bound on ged(g, h) using σ_g and σ_h .

DEFINITION 6 (DEGREE VECTOR DISTANCE). Given two degree vectors π_g and π_h such that $|\pi_g| = |\pi_h|$. The distance between them is defined as $\Delta(\pi_g, \pi_h) =$ $\left[\sum_{\pi_h[i] < \pi_g[i]} (\pi_g[i] - \pi_h[i])/2\right] + \left[\sum_{\pi_h[i] > \pi_g[i]} (\pi_h[i] - \pi_g[i])/2\right].$

LEMMA 3. Let x and y be two degree vectors such that |x| = |y| = n in non-increasing order. For any bijection function $f : \{1, \ldots, n\} \to \{1, \ldots, n\}$, we have $\Delta(x, z) \ge \Delta(x, y)$, where z[i] = y[f(i)] for $1 \le i \le n$.

PROOF. For degree vectors x and y, let $s_1(x,y) = \sum_{x[i] \le y[i]} (y[i] - x[i])$ and $s_2(x,y) = \sum_{x[i] > y[i]} (x[i] - y[i])$. We have $\Delta(x,y) = \lceil s_1(x,y)/2 \rceil + \lceil s_2(x,y)/2 \rceil$. We want to prove $s_1(x,z) \ge s_1(x,y)$ and $s_2(x,z) \ge s_2(x,y)$, where z[i] = y[f(i)] for $1 \le i \le n$. We prove this claim for x and z by induction on the vector length n. And similar claim holds for y and z.

For the base case n = 1, it is trivial that $s_1(x, z) \ge s_1(x, y)$ and $s_2(x, z) \ge s_2(x, y)$. For the inductive step, we assume that $s_1(x^k, z^k) \ge s_1(x^k, y^k)$ and $s_2(x^k, z^k) \ge s_2(x^k, y^k)$ for $n \le k$ where $x^k = [x[1], \ldots, x[k]]$.

We then prove the claim holds for n = k+1. First, without loss of generality, we assume that f(k+1) = i (i < k+1), and $x[i] \ge y[i]$, thus we have $s_1(x^k, z^k) = s_1(x^{k-1}, z^{k-1})$ and $s_2(x^k, z^k) = s_2(x^{k-1}, z^{k-1}) + x[i] - y[i]$. Then we consider the following three cases.

Case I. When $x[i] \ge x[k+1] \ge y[i] \ge y[k+1]$.

$$s_{1}(x^{k+1}, z^{k+1}) = s_{1}(x^{k}, z^{k})$$

$$\geq s_{1}(x^{k}, y^{k}) = s_{1}(x^{k+1}, y^{k+1})$$

$$s_{2}(x^{k+1}, z^{k+1}) = s_{2}(x^{k-1}, z^{k-1}) + x[i] - y[i] + x[k+1] - y[k+1]$$

$$= s_{2}(x^{k}, z^{k}) + x[k+1] - y[k+1]$$

$$\geq s_{2}(x^{k}, y^{k}) + x[k+1] - y[k+1]$$

$$= s_{2}(x^{k+1}, y^{k+1}).$$
Case II. When $x[i] \geq x[i] \geq x[i+1] \geq x[k+1] \geq x[k+1]$

Case II. When
$$x[i] \ge y[i] \ge x[k+1] \ge y[k+1]$$
.
 $s_1(x^{k+1}, z^{k+1}) = s_1(x^{k-1}, z^{k-1}) + y[i] - x[k+1]$
 $= s_1(x^k, z^k) + y[i] - x[k+1]$
 $\ge s_1(x^k, y^k) = s_1(x^{k+1}, y^{k+1})$.
 $s_2(x^{k+1}, z^{k+1}) = s_2(x^{k-1}, z^{k-1}) + x[i] - y[k+1]$
 $= s_2(x^k, z^k) - (x[i] - y[i]) + x[i] - y[k+1]$
 $= s_2(x^k, z^k) + y[i] - y[k+1]$
 $\ge s_2(x^k, y^k) + x[k+1] - y[k+1]$
 $= s_2(x^{k+1}, y^{k+1})$.

Case III. When $x[i] \ge y[i] \ge y[k+1] \ge x[k+1]$. $s_1(x^{k+1}, z^{k+1}) = s_1(x^{k-1}, z^{k-1}) + y[i] - x[k+1]$ $= s_1(x^k, z^k) + y[i] - x[k+1]$ $\ge s_1(x^k, y^k) + y[k+1] - x[k+1]$ $= s_1(x^{k+1}, y^{k+1})$. $s_2(x^{k+1}, z^{k+1}) = s_2(x^{k-1}, z^{k-1}) + x[i] - y[k+1]$ $= s_2(x^k, z^k) - (x[i] - y[i]) + x[i] - y[k+1]$ $= s_2(x^k, z^k) + y[i] - y[k+1]$ $\ge s_2(x^k, y^k) = s_2(x^{k+1}, y^{k+1})$.

Finally, we note that $s_1(x,z) \ge s_1(x,y)$ and $s_2(x,z) \ge s_2(x,y)$, and hence we have $\Delta(x,z) \ge \Delta(x,y)$. \Box

LEMMA 4. Given two graphs g and h with $|V_g| = |V_h|$, then we have $ged(g,h) \ge \Delta(\sigma_g, \sigma_h)$.

PROOF. Let f be the bijection from the vertices in h to that in g to ensure that the induced edit path is an optimal edit path. Assuming that $\sigma_h[i]$ and $\sigma_g[f(i)]$ be the respective degrees of a vertex v in h and the corresponding

vertex u in g. If $\sigma_h[i] \leq \sigma_g[f(i)]$, we must insert at least $(\sigma_g[f(i)] - \sigma_h[i])$ edges on v; otherwise, we must delete at least $(\sigma_h[i] - \sigma_g[f(i)])$ edges. Since one edge insertion/deletion affects degrees of two vertices, we must insert at least $[\sum_{\sigma_h[i] \leq \sigma_g[f(i)]} (\sigma_g[f(i)] - \sigma_h[i])/2]$ edges. Similarly, we also need to delete at least $[\sum_{\sigma_h[i] > \sigma_g[f(i)]} (\sigma_h[i] - \sigma_g[f(i)])/2]$ edges. Thus, we have $ged(g,h) \geq \Delta(\sigma_h, \pi'_g)$, where $\pi'_g[i] = \sigma_g[f(i)]$ for $1 \leq i \leq |V_h|$. By Lemma 3, we have $ged(g,h) \geq \Delta(\sigma_h, \pi'_g) \geq \Delta(\sigma_g, \sigma_h)$.

LEMMA 5 (DEGREE-SEQUENCE FILTER). Given two graphs g and h, and an edit distance threshold τ , if $ged(g,h) \leq \tau$, then we have $\tau \geq \max\{|V_g|, |V_h|\} - |\Sigma_{V_g} \cap \Sigma_{V_h}| + \lambda_e$, where

$$\lambda_e = \begin{cases} \Delta(\sigma_g, \sigma_1) & \text{if } |V_h| \le |V_g|;\\ \min_{h_1}\{|E_h| - \sum_j \sigma_{h_1}[j] + \Delta(\sigma_g, \sigma_{h_1})\} & \text{otherwise.} \end{cases}$$

 $\begin{aligned} \sigma_1 &= [\sigma_h[1],\ldots,\sigma_h[|V_h|],0_1,\ldots,0_{|V_g|-|V_h|}] & \text{and} \ h_1 \ \text{is} \ a \\ subgraph \ of \ h \ obtained \ by \ deleting \ |V_h| - |V_g| \ vertices. \end{aligned}$

PROOF. Let $P = P_{ED} \cdot P_{VD} \cdot P_{VI} \cdot P_{VS} \cdot P_O$ be an optimal edit path that converts h to g, satisfying $h \to h_1 \to h_2 \to g$, where h_1 is obtained by performing $P_{ED} \cdot P_{VD}$ on h, h_2 is obtained by performing $P_{VI} \cdot P_{VS}$ on h_1 and g is obtained by performing P_O on h_2 . Then we discuss the following two cases.

Case I. When $|V_h| \leq |V_g|$. We have $|P_{VD}| = 0$ and $|P_{VI}| = |V_g| - |V_h|$ and $|P_{ED}| = 0$ by Lemma 1. To transform h_1 to h_2 , $|P_{VS}|$ vertex substitutions are needed in P, thus we have $|P_{VS}| \geq |V_g| - (|P_{VI}| + |\Sigma_{V_g} \cap \Sigma_{V_h}|) = |V_h| - |\Sigma_{V_g} \cap \Sigma_{V_h}|$. Since h_2 is obtained by performing $P_{ED} \cdot P_{VD} \cdot P_{VI} \cdot P_{VS}$ on h, we have $\sigma_{h_2} = [\sigma_h[1], \ldots, \sigma_h[|V_h|], 0_1, \ldots, 0_{|V_g| - |V_h|}]$. By Lemma 4, we have $|P_O| = ged(g, h_2) \geq \Delta(\sigma_g, \sigma_{h_2})$. Therefore $ged(g, h) = |P| = |P_{VI}| + |P_{VS}| + |P_O| \geq |V_g| - |\Sigma_{V_g} \cap \Sigma_{V_h}| + \Delta(\sigma_1, \sigma_g)$. Case II. When $|V_h| > |V_g|$. We have $|P_{VI}| = 0$ and $|P_{VD}| = |V_h| - |V_g|$ by Lemma 1. To transform h to h_1 , the number of edge deletions in P_{ED} is $|P_{ED}| = |E_h| - |E_{h_1}| = |E_h| - \sum_j \sigma_{h_1}[j]/2$. Since only $|P_{VS}|$ vertex substitutions are needed to transform h_1 to h_2 , we have $|P_{VS}| \geq |V_h| - (|P_{VD}| + |\Sigma_{V_g} \cap \Sigma_{V_h}|) = |V_g| - |\Sigma_{V_g} \cap \Sigma_{V_h}|$ and $\sigma_{h_1} = \sigma_{h_2}$. By Lemma 4, we also have $|P_O| \geq \Delta(\sigma_g, \sigma_{h_2}) = \Delta(\sigma_g, \sigma_{h_1})$. Therefore $|P| = |P_{ED}| + |P_{VD}| + |P_{VS}| + |P_O| \geq \min_{h_1}\{|V_h| - |\Sigma_{V_g} \cap \Sigma_{V_h}| + |E_h| - \sum_j \sigma_{h_1}[j]/2 + \Delta(\sigma_g, \sigma_{h_1})\} = |V_h| - |\Sigma_{V_g} \cap \Sigma_{V_h}| + \min_{h_1}\{|E_h| - \sum_j \sigma_{h_1}[j]/2 + \Delta(\sigma_g, \sigma_{h_1})\}$.

We use an example to illustrate the degree-sequence filter. For the graphs h and g_3 shown in Figure 2, we can compute $\sigma_h = [2, 2, 2, 2]$ and $\sigma_{g_3} = [3, 2, 2, 1]$. By Lemma 5, if $\tau = 2$, then we have $\max\{4, 4\} - |\{A, A, B, C\} \cap \{A, B, C, C\}| + \Delta(\sigma_h, \sigma_{g_3}) = 4 - 3 + \lceil (3-2)/2 \rceil + \lceil (2-1)/2 \rceil = 3 > 2$, then we can filter g_3 out.

4. REDUCED QUERY REGION

 $|G|.\;$ By partitioning A into subregions, we can perform a query at a reduced query region.

Given an initial division point (x_0, y_0) and a length l, we partition A into disjoint subregions as follows. First, we construct the initial square subregion $A_{0,0}$ formed by the point set $\{(x, y) : |x - x_0| + |y - y_0| \le l\}$. Then, we extend along the surrounding of $A_{0,0}$ to obtain subregions $A_{i,j}$ of the same size with $A_{0,0}$, where i and j denote the relative offsets with respect to $A_{0,0}$ in lines y = x and y = -x, respectively. Finally, we repeat this process until all points in A are exhausted. Then A is partitioned into some disjoint subregions such that $A = \bigcup_{i,j} A_{i,j}$ and $A_{i,j} \cap A_{i',j'} = \emptyset$ for all $i \neq i'$ and $j \neq j'$. Note that i and j can be negative.

DEFINITION 7 (QUERY RECTANGLE AND REGION). Given a query graph h and an edit distance threshold τ , query rectangle A_h of h is the rectangle formed by the point set of $\{(x,y) : |x - |V_h|| + |y - |E_h|| \leq \tau\}$. The query region Q_h of h is the union of all subregions intersecting with A_h , i.e., $Q_h = \bigcup_{i,j} A_{i,j}$ such that $A_{i,j} \cap A_h \neq \emptyset$.

For graphs g and h, if $ged(g,h) \leq \tau$, then we have $||V_g| - |V_h|| + ||E_g| - |E_h|| \leq \tau$. According to the definition of A_h , we know that $(|V_g|, |E_g|) \in A_h$. Since $Q_h = \bigcup_{i,j} A_{i,j}$ and $A_{i,j} \cap A_h \neq \emptyset$, we have $A_h \subseteq Q_h$. Therefore we have $(|V_g|, |E_g|) \in Q_h$ and hence can reduce the query region from A to Q_h . In the example of Figure 4, we have $Q_h = \{A_{0,0}, A_{1,0}, A_{0,-1}, A_{1,-1}\}$ and then only need to perform the query at Q_h .

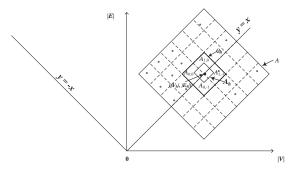


Figure 4: Illustration of A_h , Q_h and A

For a two-dimensional point (x, y), its coordinates in lines y = x and y = -x are $\frac{1}{\sqrt{2}}(x+y, y-x)$, thus its relative offsets with respect to (x_0, y_0) are $d_x = \frac{1}{\sqrt{2}}((x+y) - (x_0+y_0))$ and $d_y = \frac{1}{\sqrt{2}}((y-x) - (y_0 - x_0))$ in y = x and y = -x, respectively. Since the side length of a subregion is $\frac{1}{\sqrt{2}}$, the respective relative offsets with respect to $A_{0,0}$ are $\lfloor \frac{d_x}{l/\sqrt{2}} \rfloor$ and $\lfloor \frac{d_y}{l/\sqrt{2}} \rfloor$ in y = x and y = -x. Since the subregions in Q_h are adjacent, we just need to find the boundaries of subregions intersecting with A_h using the following formula.

$$Q_h = \bigcup_{i,j} A_{i,j} \text{ for all } i_1 \le i \le i_2 \text{ and } j_1 \le j \le j_2.$$
(1)

where $i_1 = \lfloor (|E_h| - \tau + |V_h| - (x_0 + y_0))/l \rfloor$ and $j_1 = \lfloor (|E_h| - \tau - |V_h| - (y_0 - x_0))/l \rfloor$ are the relative positions of the subregion in the lower left corner of Q_h with respect to $A_{0,0}$ in y = x and y = -x, respectively, $i_2 = \lfloor (|E_h| + \tau + |V_h| - (x_0 + y_0))/l \rfloor$ and $j_2 = \lfloor (|E_h| + \tau - |V_h| - (y_0 - x_0))/l \rfloor$ are the respective relative positions of the subregion in the top right corner of Q_h with respect to $A_{0,0}$ in y = x and y = -x.

5. SUCCINCT Q-GRAM TREE INDEX

Recall that we partitioned the region A into some subregions and then obtained a reduced query region Q_h . In order to efficiently filter the graphs mapped into Q_h , we introduce a space-efficient index structure via succinct representation of the *q*-gram tree as follows.

5.1 Tree Structure

Let \mathcal{U}_D and \mathcal{U}_L be the sets of all distinct degree-based *q-grams* and label-based *q-grams* occurring in *G*, respectively, where $\mathcal{U}_D(i)$ and $\mathcal{U}_L(i)$ are the *i*th most frequently occurring degree-based *q-gram* and label-based *q-gram* in *G*, respectively. We use a four-tuple $LD = (F_D, F_L, n_v, n_e)$ to represent a graph *g*, where n_v and n_e are the number of vertices and edges in *g*, respectively, F_D and F_L are two arrays to store the degree-based *q-gram* and label-based *q-gram* sets D(g) and L(g), respectively, where $F_D[i]$ and $F_L[i]$ are the respective number of occurrences of the degree-based *q-gram* $\mathcal{U}_D(i)$ in D(g) and the label-based *q-gram* $\mathcal{U}_L(i)$ in L(g).

DEFINITION 8. Given two four-tuples LD and LD', the union operator " \sqcup " of LD and LD' is defined as: LD \sqcup $LD' = (F_D \oplus F'_D, F_L \oplus F'_L, \min\{n_v, n'_v\}, \min\{n_e, n'_e\})$, where

$$(F_D \oplus F'_D)[i] = \begin{cases} \max\{F_D[i], F'_D[i]\} & \text{if } i < \min\{|F_D|, |F'_D|\};\\ F_D[i] & \text{if } |F'_D| \le i < |F_D|;\\ F'_D[i] & \text{if } |F_D| \le i < |F'_D|. \end{cases}$$

and similar definition for $F_L \oplus F'_L$.

Similarly, the union of multiple four-tuples can be defined recursively.

DEFINITION 9. A q-gram tree is a balanced tree such that each leaf node stores the four-tuple LD of the data graph g and each internal node is the union of its child nodes.

Figure 5 gives an example of a q-gram tree built on g_1 , g_2 , and g_3 shown in Figure 2.

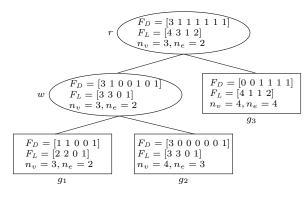


Figure 5: Example of a q-gram tree

5.2 Succinct Representation

The arrays F_D and F_L may contain lots of zeros, thus a succinct representation of them is a space-efficient way to store them. For a *q-gram* tree, we obtain its succinct representation by performing the following three steps. In the following sections, we refer X to be D or L.

(1) We use a bit vector I_X and an array V_X to represent F_X as follows: if $F_X[j] = 0$ then we have $I_X[j] = 0$;

otherwise $I_X[j] = 1$. $V_X[j]$ represents the *j*th nonzero entry in F_X . For example, the array F_D in the node *w* shown in Figure 5 is $F_D = [3 \ 1 \ 0 \ 0 \ 1 \ 0 \ 1]$, then we use $(I_D, V_D) = ([1 \ 1 \ 0 \ 0 \ 1 \ 0 \ 1], [3 \ 1 \ 1])$ to represent F_D .

(3) We divide Ψ_X into fixed-length blocks of size b and encode each block by choosing one from two different compression methods so that the encoded bit vector S_X has the minimum space. One compression method uses the fixed-length encoding of $\lfloor \log b_{max} \rfloor + 1$ bits to encode each entry in a fixed-length encoding block, where b_{max} is the maximum value in this block. The other method uses Elias γ encoding to encode each entry in a γ -encoding block. Logarithms in this paper are in base 2 unless otherwise stated.

To support random access to $\Psi_X[j]$, we also need to store three auxiliary structures SB_X , $word_{S_X}$, and $flag_X$, where SB_X stores the starting position of the encoding of each block in S_X ; the bit vector $flag_X$ stores the encoding method used in each block such that $flag_X[k] = 1$ for the fixed-length encoding and $flag_X[k] = 0$ for the Elias γ encoding for the kth block; $word_S_X$ stores the number of bits required for each entry in a fixed-length encoding block. We also build rank dictionaries over the bit vectors B_X and $flag_X$ to obtain $rank_1(B_X, j)$ and $rank_1(flag_X, j)$ in constant time [7], where $rank_1(B_X, j)$ and $rank_1(flag_X, j)$ are the respective number of 1's up to j in B_X and $flag_X$.

Let B_D and B_L be the respective degree-based and label-based *q-grams* bit vectors, and Ψ_D and Ψ_L be the respective degree-based and label-based *q-gram* frequency arrays. We use four structures S_D , SB_D , $flag_D$, and $words_D$ to represent Ψ_D . Similarly, we use four structures S_L , SB_L , $flag_L$, and $words_L$ to represent Ψ_L . Figure 6 shows the succinct representation of the *q-gram* tree shown in Figure 5.

5.3 Access to Ψ_X

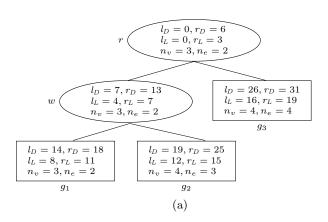
To access $\Psi_X[j]$, we first query $flag_X$ and SB_X to determine the encoding method used and decoding position, respectively, and then decode S_X from the decoding position. The last decoded value is $\Psi_X[j]$.

$$\Psi_X[j] = decompress(S_X, flag_X[\lfloor j/b \rfloor], SB_X[\lfloor j/b \rfloor],$$

$$(j \mod b) + 1) \quad (2)$$

where b is the block size. The operation decompress performs a decoding on S_X . The encoding method and decoding position are determined by the second parameter $flag_X[\lfloor j/b \rfloor]$ and third parameter $SB_X[\lfloor j/b \rfloor]$ of decompress, respectively. $(j \mod b) + 1$ is the number of times needed to be decoded.

For example, if we want to retrieve $\Psi_D[14]$ (suppose that the subscript starts from 0 and b = 4) shown in Figure 6, we find that $flag_D[[14/b]] = flag_D[3] = 0$ and $SB_D[[14/b]] =$ $SB_D[3] = 16$. Thus starting from the 16th bit of S_D , we sequentially decode Elias γ encoding three times and the last decoded value is $\Psi_D[14] = 3$.



1111111 1100101 11001 1000001 001111 B_D

ſ	j	0	1	2	3	4	5	6	7	8	9	10	11	12	13	14	15	16	17	18	19
[Ψ_D	3	1	1	1	1	1	1	3	1	1	1	1	1	1	3	1	1	1	1	1
[S_D	C)11 :	11	1	1 1 1 011			1	1111			1 1 011 1			1111					
	SB_D		()		6			12			16			22						
	$flag_D$	0			0			1			0			1							
[$words_D$	- o		-			1			-			1								

(b)

1111 1101 1101 1101 1111 B_L

	-		-	-			-	_	-	-							
j	0	1	2	3	4	5	6	7	8	9	10	11	12	13	14	15	16
Ψ_L	4	3	1	2	3	3	1	2	2	1	3	3	1	4	1	1	2
S_L	100	011	001	010	11 11 01 10			10 01 11 11			1 00100 1 1				10		
SB_L	0				12			20			28			36			
$flag_L$	1				1			1			0			1			
$words_L$	3				2			2			-			2			
(c)																	

Figure 6: Succinct representation of the q-gram tree

We use the following formula (3) to compute the original entry $F_X[i]$ in the node w.

$$F_X[i] = \begin{cases} 0 & \text{if } B_X[l_X + i] = 0; \\ \Psi_X[rank_1(B_X, l_X + i)] & \text{otherwise.} \end{cases}$$
(3)

where $0 \leq i \leq r_X - l_X$, and l_X and r_X are the left and right boundaries of I_X for w, respectively. If $B_X[l_X + i] = 0$, then we have $F_X[i] = 0$ since $I_X[i] = B_X[l_X + i] = 0$; otherwise, we first compute the position of $F_X[i]$ in Ψ_X , i.e., $rank_1(B_X, l_X + i)$, and then use formula (2) to compute $\Psi_X[rank_1(B_X, l_X + i)]$, where $rank_1(B_X, l_X + i)$ is the number of 1's up to $l_X + i$ in B_X , which can be computed in constant time using a dictionary of $o(|B_X|)$ bits [7].

For example, to retrieve $F_D[0]$ in the node g_2 shown in Figure 5, we first obtain $B_D[l_D + 0] = B_D[19] = 1$, and then compute its position in Ψ_D is $rank_1(B_D, 19) = 14$, thus we have $F_D[0] = \Psi_D[14] = 3$ by formula (2).

As discussed above, the core operation in a succinct q-gram tree is to calculate $\Psi_X[j]$ by formula (2), i.e., the decompress operation. In order to accelerate the decompress process, we use the look up table technique proposed in [5] to ensure that the decompress operation takes a constant time.

5.4 Space Analysis

In this section we analyze the space occupied by the succinct q-gram tree T_{SQ} built on G. T_{SQ} consists of three parts: the respective index structures for Ψ_D and Ψ_L , and left and right boundaries, #vertices and #edges in each node of the tree. The former contains encoded sequence S_X and corresponding auxiliary structures B_X , SB_X , $flag_X$ and $words_X$; The latter consists of l_X , r_X , n_v and n_e stored in each node of T_{SQ} , where X denotes D or L. An illustration of these structures is shown in Figure 6.

Let $v_m = \max_j \{ |V_{g_j}| \}$, $e_m = \max_j \{ |E_{g_j}| \}$ for $1 \le j \le |G|$, $n_D = |B_D|$, $n_L = |B_L|$, b_D^m and b_L^m be the maximum value in Ψ_D and Ψ_L , respectively. For a degree-based *q*-gram, its maximum number of occurrence in a graph *g* is $|V_g|$, thus we have $b_D^m \le v_m$. Similarly, $b_L^m \le \max\{v_m, e_m\}$. We first consider the space required by l_X , r_X , n_v and n_e .

For any node of T_{SQ} , we use $\lfloor \log n_D \rfloor + 1$ bits to store l_D and r_D , respectively, and $\lfloor \log n_L \rfloor + 1$ bits to store l_L and r_L , respectively, since $l_D \leq r_D \leq n_D$ and $l_L \leq r_L \leq n_L$. We also use respective $\lfloor \log v_m \rfloor + 1$ and $\lfloor \log e_m \rfloor + 1$ bits to store n_v and n_e , since $n_v \leq v_m$ and $n_e \leq e_m$. For an average fan-out of d for each node in T_{SQ} with |G| leaf nodes, the total number of nodes in T_{SQ} is bounded by $\sum_{h=0}^{\log_d} \frac{|G|}{d^h} \leq \frac{d|G|}{d-1}$. Thus, we can use $\lfloor \log \frac{d|G|}{d-1} \rfloor + 1$ bits to store each child pointer of a node in T_{SQ} . Thus, the total number of bits required by l_D , r_D , l_L , r_L , n_v , n_e and pointers for all nodes in T_{SQ} is bounded by

$$\frac{d|G|}{d-1}(2(\lfloor \log n_D \rfloor + 1) + 2(\lfloor \log n_L \rfloor + 1) + \lfloor \log v_m \rfloor + 1 + \lfloor \log e_m \rfloor + 1 + \lfloor \log \frac{d|G|}{d-1} \rfloor + 1)$$
$$\leq \frac{d|G|}{d-1}(2\log(n_D n_L) + \log(v_m e_m) + \log \frac{d|G|}{d-1} + 7).$$

We then consider the space required by S_X , B_X , SB_X , $flag_X$ and $words_X$.

First we analyze the space needed by the encoded sequence S_X . Let N^g and N^f be the respective collection of blocks with γ encoding and fixed-length encoding, and $|\gamma(b_i)|$ and $|f(b_i)|$ be the respective number of bits needed to encode the *i*th block b_i using γ encoding and fixed-length encoding. By our hybrid encoding scheme, the number of bits required by S_X is bounded by

$$\begin{split} &\sum_{i=1}^{|\Psi_X|/b} \min\{|\gamma(b_i)|, |f(b_i)|\} \\ &= \sum_{i\in N^g} |\gamma(b_i)| + \sum_{i\in N^f} |f(b_i)| \le \sum_{i\in N^g} |f(b_i)| + \sum_{i\in N^f} |f(b_i)| \\ &\le \sum_{i\in N^g\cup N^f} b(\lfloor \log b_X^m \rfloor + 1) \le \frac{|\Psi_X|}{b} b(\lfloor \log b_X^m \rfloor + 1) \\ &\le |\Psi_X| \log b_X^m + |\Psi_X|. \end{split}$$

where the first inequality is due to the fact that $|\gamma(b_i)| \leq |f(b_i)|$ when $i \in N^g$. The number of bits required to encode block b_i of Ψ_X using fixed-length encoding is bounded by $b(\lfloor \log b_X^m \rfloor + 1)$. The third inequality is due to the fact that $|N^g| + |N^f| = |\Psi_X|/b$, where b is the block size.

Second, we analyze the space required by auxiliary structures B_X , SB_X , $flag_X$ and $words_X$.

For bit vector B_X , the total number of bits required to store it and its rank dictionary is $|B_X| + o(|B_X|)$ bits, where $o(|B_X|)$ is the space in bits required by the rank dictionary built on B_X [7].

For SB_X , the space needed is $\frac{|\Psi_X|}{b} (\log(|\Psi_X| \log b_X^m + |\Psi_X|) + 1)$ in bits in the worst case since each entry needs $|\log(|\Psi_X| \log b_X^m + |\Psi_X|)| + 1$ bits and there are $|\Psi_X|/b$ blocks.

For $flag_X$, it is trivial that the total number of bits required is $|\Psi_X|/b+o(|\Psi_X|/b)$ bits, since each block takes one bit and there are total $|\Psi_X|/b$ blocks. The rank dictionary built on $flag_X$ needs $o(|\Psi_X|/b)$ bits.

For $words_X$, the space used is bounded by $\frac{|\Psi_X|}{b}(\lfloor \log b_X^m \rfloor + 1)$, since each entry requires $\lfloor \log b_X^m \rfloor + 1$ bits to store and there are $|\Psi_X|/b$ entries in the worst case.

Putting all space needed for auxiliary structures B_X , SB_X , $flag_X$ and $words_X$ together, we then obtain

$$|B_X| + o(|B_X|) + \frac{|\Psi_X|}{b} \log(|\Psi_X| \log b_X^m + |\Psi_X|) + \frac{|\Psi_X|}{b} \log b_X^m + 3\frac{|\Psi_X|}{b} + o(\frac{|\Psi_X|}{b})$$
$$= |B_X| + o(|B_X|) + o(|\Psi_X|), \text{ for } b = \log^2 |\Psi_X|.$$

By adding $|\Psi_X| \log b_X^m + |\Psi_X|$ bits required by S_X to the space required by auxiliary structures, we obtain that the space is $|B_X| + o(|B_X|) + |\Psi_X| \log b_X^m + |\Psi_X| + o(|\Psi_X|)$ bits.

By summing up all space for T_{SQ} and replacing X with D or L, we obtain that the succinct q-gram tree T_{SQ} takes $\frac{d|G|}{d-1}(2\log(n_Dn_L) + \log(v_m e_m) + \log\frac{d|G|}{d-1} + 7) + n_D + o(n_D) + n_L + o(n_L) + |\Psi_D|(\log v_m + 1) + |\Psi_L|(\log \max\{v_m, e_m\} + 1) + o(|\Psi_D|) + o(|\Psi_L|)$ bits of space.

6. QUERY PROCESSING

Our query process consists of two phrases. We first compute the reduced query region Q_h by formula (1), and then perform the query on the succinct *q*-gram trees built on the graphs mapped into Q_h .

6.1 Query on Succinct q-gram Tree

We introduce the query method on the succinct q-gram tree T in this section.

LEMMA 6. Let C_D and C_L be the respective number of common degree-based and label-based q-grams between any internal node w of T and the query graph h, if $C_D < \max\{n_v, |V_h|\} - 2\tau$ or $C_L < \max\{n_v, |V_h|\} + \max\{n_e, |E_h|\} - \tau$, then we can safely prune all child nodes of w, where n_v and n_e are the number of vertices and edges in w, respectively.

PROOF. Let $x.LD = (x.F_D, x.F_L, x.n_v, x.n_e)$ denote the four-tuple of x, where x is a node in T. For any internal node w and a query graph h, we have $C_D =$ $\sum_i \min\{w.F_D[i], h.F_D[i]\}$. According to Definition 8, for a child node w_j of w we have $w_j.F_D[i] \leq w.F_D[i]$. Therefore, for a descendent leaf node (i.e., graph) g of w, we have $|D(g) \cap D(h)| = \sum_i \min\{g.F_D[i], h.F_D[i]\} \leq \cdots \leq$ $\sum_i \min\{w_j.F_D[i], h.F_D[i]\} \leq \sum_i \min\{w.F_D[i], h.F_D[i]\} = C_D$. Similarly, we also have $w.n_v \leq w_j.n_v \leq \cdots \leq g.n_v = |V_g|$ and $w.n_e \leq w_j.n_e \leq \cdots \leq g.n_e = |E_g|$. If $C_D <$ $\max\{w.n_v, |V_h|\} - 2\tau$, then we have $|D(g) \cap D(h)| \leq$ $C_D < \max\{w.n_v, |V_h|\} - 2\tau \leq \max\{|V_g|, |V_h|\} - 2\tau \leq$ $2\max\{|V_g|, |V_h|\} - |\Sigma_{V_g} \cap \Sigma_{V_h}| - 2\tau$ and can safely prune graph g by Lemma 3. Similarly, if $C_L < \max\{w.n_v, |V_h|\} +$ $\max\{w.n_e, |E_h|\}-\tau$, then we have $|L(g)\cap L(h)| < \max\{|V_g|, |V_h|\} + \max\{|E_g|, |E_h|\} - \tau$ and then can safely prune g by the label-based q-gram counting filter. So, we can safely prune all child nodes of w. \Box

Algorithm 1 gives the query algorithm on T, where r is the root node, (F_D, F_L, n_v, n_e) is the four-tuple of w, l_D and r_D are the left and right boundaries of I_D for w in T, respectively.

Algorithm 1: $searchQTree(T, h, \tau)$
Input: T, h, τ
Output: Cand
1 $Cand \leftarrow \emptyset$
2 Compute the four-tuple $LD' = (F'_D, F'_L, n'_v, n'_e)$ and
degree sequence σ_h of h
$s \ searchTree(r, LD', \sigma_h, h, \tau)$
4 return Cand
5 Procedure $searchTree(w, LD', \sigma_h, h, \tau)$
6 $C_L \leftarrow \sum_i \min\{F_L[i], F'_L[i]\}$
7 if $C_L \ge \max\{n_v, V_h \} + \max\{n_e, E_h \} - \tau$ then
$\mathbf{s} \mid C_D \leftarrow \sum_i \min\{F_D[i], F'_D[i]\}$
9 if $C_D \geq \max\{n_v, V_h \} - 2\tau$ then
10 if w is an internal node then
11 for each child w_i of w do
12 $\ \ \ \ \ \ \ \ \ \ \ \ \ $
13 $\overline{\mathbf{if}} C_D \geq 2\max\{ V_h , V_w \} - \Sigma_{V_w} \cap \Sigma_{V_h} - 2\tau$
then
14 for $i \leftarrow l_D$ to r_D do
$15 \qquad \qquad$
16 Obtain the degree sequence σ_w of w
17 Compute the lower bound ξ
18 if $\xi \leq \tau$ then
$19 \qquad \qquad \ \ \ \ \ \ \ \ \ \ \ \ $

In Algorithm 1, we first compute the four-tuple LD' and degree sequence σ_h of h in line 2, respectively, and then perform the search processing searchTree starting from a node w initialized to r, the root node of T as follows. First, we determine whether a node w needs to be pruned based upon Lemma 6 in lines 6-12. In lines 6 and 8, we compute the number of common label-based q-grams C_L and degree-based q-grams C_D between w and h, respectively. Note that, each entry $F_D[i]$ and $F_L[i]$ are compressed in Ψ_D and Ψ_L , respectively, thus we need to use formula (3) to compute them. If $C_L < \max\{n_v, |V_h|\} + \max\{n_e, |E_h|\} - \tau$ or $C_D < \max\{n_v, |V_h|\} - 2\tau$, we prune w; otherwise each subtree of w will be accessed in lines 11–12. Then, we determine whether a node w needs to be pruned based upon Lemma 2 in line 13, i.e., the degree-based q-gram counting filter. If $C_D < 2\max\{n_v, |V_h|\} - |\Sigma_{V_w} \cap \Sigma_{V_h}| - 2\tau$, we prune w, where $|\Sigma_{V_w} \cap \Sigma_{V_h}|$ is the number of common vertex labels between w and h obtained while computing C_L . Finally, we first obtain the degree sequence σ_w and then determine whether w needs to be pruned based upon Lemma 5, i.e., the degree-sequence filter. In lines 14–15, we first compute the array F_w storing the degree-based q-gram set of w and then obtain σ_w using F_w and T_D in line 16, where T_D is a table storing the mapping between a degree-based q-gram and its identifier. If $\xi > \tau$, then

we prune w; otherwise, it passes all filters to become a candidate.

6.2 Query Algorithm

Algorithm 2 gives the whole query algorithm, where (x_0, y_0) is the initial division point, l is the subregion length and $T_{i,j}$ is the succinct *q-gram* tree built on the graphs mapped into the subregion $A_{i,j}$.

Algorithm 2: $search(h, \tau, x_0, y_0, l)$ Input: h, τ, x_0, y_0, l Output: Cand1 Cand $\leftarrow \varnothing$ 2 $Q_h \leftarrow \cup_{i,j} A_{i,j}$ for all $i_1 \leq i \leq i_2$ and $j_1 \leq j \leq j_2$ 3 foreach $A_{i,j} \subseteq Q_h$ do4 $C_{i,j} \leftarrow searchQTree(T_{i,j}, h, \tau)$ 5 Cand $\leftarrow Cand \cup C_{i,j}$ 6 return Cand

In Algorithm 2, we first compute the query region Q_h by formula (1) in line 2, where $i_1 = \lfloor (|E_h| - \tau + |V_h| - (x_0 + y_0))/l \rfloor$, $i_2 = \lfloor (|E_h| + \tau + |V_h| - (x_0 + y_0))/l \rfloor$, $j_1 = \lfloor (|E_h| - \tau - |V_h| - (y_0 - x_0))/l \rfloor$ and $j_2 = \lfloor (|E_h| + \tau - |V_h| - (y_0 - x_0))/l \rfloor$. Then we only need to perform the query on the *q*-gram trees $T_{i,j}$ built on these subregions $A_{i,j}$ satisfying $A_{i,j} \subseteq Q_h$ in lines 3–5. For each candidate graph g in Cand, we can use the methods in [10, 14, 24] to compute the edit distance between g and h to seek for the required graphs.

7. EXPERIMENTAL RESULTS

In this section, we evaluate the performance of our proposed method and compare it with C-Star [22], GSimJoin [24] and Mixed [26] on the real and synthetic datasets.

7.1 Datasets and Settings

We choose several real and synthetic datasets to test the performance of the above approaches in our experiment, described as follows:

(1) AIDS¹. It is a DTP AIDS antivirus screen compound dataset from the Development and Therapeutics Program in NCI/NIH to discover compounds capable of inhibiting the HIV virus. It contains 42687 chemical compounds. We generate the labeled graphs from these chemical compounds and omit Hydrogen atoms as did in [18].

(2) PubChem². It is a NIH funded project to record experimental data of chemical interactions with biological systems. It contains more than 50 million chemical compounds until today. We randomly select 25 million chemical compounds to make up the large dataset PubChem-25M used in this experiment.

(3) Synthetic. The synthetic datasets are generated by the synthetic graph data generator GraphGen³. The synthetic generator can create a labeled and undirected graph dataset. It allows us to specify various parameters, including the dataset size, the average graph density $\rho = \frac{2|E|}{|V|(|V|-1)}$, the number of edges in a graph, and the number of distinct vertex and edge labels in the dataset, respectively. In order

Table 1: Statistics of the three data sets

DataSet	G	V	E	$ \Sigma_V $	$ \Sigma_E $
AIDS	42687	25.6	27.5	62	3
S100K.E30.D50.L5	100,000	11.02	30	5	2
PubChem-25M	25,000,000	23.4	25.2	101	3

to evaluate the performance of the above approaches on the density graphs, we generate the dataset S100K.E30.D50.L5, which means that this dataset contains 100000 graphs; the average density of each graph is 50%; the number of edges in each graph is 30; and the number of distinct vertex and edge labels are 5 and 2, respectively.

For each dataset, we randomly select 50 graphs from it as its query graphs. Table 1 summarizes some general characteristics of the three datasets described above.

We have conducted all experiments on a HP Z800 PC with a 2.67 GHz CPU and 24GB memory, running Ubuntu 12.04 operating system. We implemented our algorithm in C++, with -O3 to compile and run. For GSimJoin, we set p = 4 for the sparse graphs in datasets AIDS and PubChem-25M, and p = 3 for the density graphs in dataset S100K.E30.D50.L5, which are the recommended values [24]. In the following sections, we refer MSQ-Index to our index structure and set the subregion length l = 4 and block size b = 16, respectively.

7.2 Index Construction and Space Usage

In this section, we introduce extensive experiments to evaluate index construction performance of C-Star, GSimJoin, Mixed and MSQ-Index.

7.2.1 Evaluating Our Index

In order to evaluate the effectiveness of our hybrid encoding, we compare it with fixed-length encoding, Elias δ encoding, Golomb encoding, and Elias γ encoding.

For each dataset described in Table 1, we show the number of bits on the average required by each entry in Ψ_D and Ψ_L in Table 2 when applying fixed-length encoding (f), Elias δ encoding (δ) , Golomb encoding (g), Elias γ encoding (γ) and hybrid encoding (h) to Ψ_D and Ψ_L , where S100K and Pub-25M stand for S100K.E30.D50.L5 and PubChem-25M, respectively. Each entry in Ψ_D and Ψ_L uses about between 4 and 6 bits on the tested data, which is much smaller than that used to represent an entry in the previous state-of-the-art indexing methods compared in this paper.

Table 2: Average number of bits

Datasets			Ψ_D			Ψ_L					
Duiuseis	f	g	δ	γ	h	f	g	δ	γ	h	
AIDS	4.51	4.25	3.68	3.57	3.51	5.97	6.23	6.17	6.13	5.93	
S100K	3.33	4.04	3.31	3.18	3.08	4.01	4.75	4.5	4.27	3.88	
Pub-25M	4.57	4.19	3.62	3.61	3.36	5.73	6.07	5.85	5.79	5.31	

Among all the encoding methods shown in Table 2, hybrid encoding gives the minimum space. Compared with fixed-length encoding, the average number of bits required for hybrid encoding decreases by about 10%.

In Table 3, we report the storage space of the *q-gram* tree T_Q and its succinct representation T_{SQ} built on the above three datasets. For T_Q , we decompose its storage space into three parts S_a , S_b and S_c , where S_a is the storage

¹http://dtp.nci.nih.gov/docs/aids/aidsdata.html

²http://pubchem.ncbi.nlm.nih.gov/

³http://www.cse.ust.hk/graphgen/

Table 3: Storage space (MByte)

Datasets		T_Q		T_{SQ}				
Dutusets	S_a	S_b	S_c	S'_a	S_b'	S'_c		
AIDS	0.29	6.09	2.11	0.51	0.39	0.27		
S100K	0.53	5.45	7.78	1.13	0.29	0.44		
Pub-25M	343.58	3669.91	2014.12	598.1	303.83	237.21		

space of n_v , n_e and pointers of all nodes, and S_b and S_c are the storage space of F_D and F_L of all nodes, respectively. Correspondingly, S'_a is the storage space of n_v , n_e , l_D , r_D , l_L , r_L and pointers of all nodes, shown in Figure 6(a). S'_b is total storage space of B_D , S_D , SB_D , words_D and flag_D, shown in Figure 6(b), and S'_c is total storage space of B_L , S_L , SB_L , words_L and flag_L, shown in Figure 6(c).

From Table 3, we know that S_b and S_c take up most amount of storage space of T_Q , thus a succinct representation of F_D and F_L of all nodes is an efficient way to reduce the storage space of T_Q . Compared with S_b and S_c , both S'_b and S'_c can be reduced by more than 90%. This is because that (1) only nonzero entries are needed to encode in the succinct representation; (2) our hybrid encoding will greatly reduce the number of bits required for each nonzero entry. Compared with the storage space of T_Q (the sum of S_a , S_b and S_c), the storage space of T_{SQ} (the sum of S'_a , S'_b and S'_c) can be reduced by more than 80%. Thus, the succinct representation of q-gram tree can greatly reduce the storage space.

7.2.2 Comparing with Existing Indexes

We vary the size of datasets to evaluate the index storage space and construction time, and show the results in Figure 7. Regarding the index size, Mixed consumes the most amount of space in AIDS and PubChem-25M since it has to store all branch and disjoint structures. However, GSimJoin does not perform well in S100K.E30.D50.L5 since the number of paths increases exponentially in the dense graphs. MSQ-Index performs the best and its index size is only 5% of that of Mixed and 15% of that of C-Star. This is because that (1) the total number of degree structures and label structures is less than the number of tree structures and paths; (2) the entries in the succinct q-gram tree are compressed for efficient storage. For the large dataset PubChem-25M, Mixed, GSimJoin and C-Star cannot properly run for the memory error when the dataset size is more than 15M, while the index size of MSQ-Index is about 1.2GB, which achieves an excellent performance.

By Figure 7, we know that C-Star has the shortest index construction time. This is because that it only needs to enumerate all star structures in each data graph without any complex index. Although MSQ-Index is stored in a succinct form, its construction time is shorter than GSimJoin and Mixed. For the large dataset PubChem-25M, it can be built done in 1 hour.

7.3 Filter Performance

In this section, we evaluate the query performance of all tested methods on the datasets AIDS and S100K.E30.D50.L5 and PubChem-25M on two metrics: # of candidates passed the filtering and overall processing time. For overall processing, we further divide it into two parts: indexing processing time and candidate verification time.

We fix the datasets and vary the edit distance threshold τ

from 1 to 5 to evaluate the filter capability and response time. Figure 8 shows the the average candidate size and total response time (i.e., the filtering time plus the verification time) of different methods for the fifty query graphs. Note that, we combine the heuristic estimate function h(x) in [24] into the software provided by Riesen et al. [14] to compute the exact graph edit distance in the verification phase for C-Star, Mixed and MSQ-Index, except for GSimJoin has implemented it in their executable binary file.

Regarding the candidate size, we can know that our method has the smallest candidate size in most case. GSimJoin and C-Star do not perform well because that both tree structures and paths have much more overlapping. In S100K.E30.D50.L5, Mixed performs the best when $\tau \leq 3$ and our method has a close candidate size with it. For the large dataset PubChem-25M, only our method can properly run since only it can be built done in our environment.

For the response time of C-Star (denoted by "C"). GSimJoin (denoted by "G"), Mixed (denoted by "M") and MSQ-Index (denoted by "S"), we know that C-Star consumes the longest filtering time because it needs to construct a minimum weighted bipartite graph between each data graph and the query graph. Even though GSimJoin shows a better filtering time in AIDS, it produces a large candidate set than MSQ-Index, making the total response time large than MSQ-Index. Compared with Mixed, MSQ-Index can achieve 1.6x speedup on AIDS and 3.8x speedup on S100K.E30.D50.L5 on the average. In addition, although MSQ-Index are compressed for efficient storage, it can provide good filtering efficiency especially when τ is small, such as the total filtering time of MSQ-Index is less than 5s in PubChem-25M when $\tau = 1$.

7.4 Scalability

In this section, we evaluate the scalability performance of C-Star, GSimJoin, Mixed and MSQ-Index on the real and synthetic datasets.

7.4.1 Varying $|V_h|$

We vary the query graph size from 10 to 60, and fix the size of PubChem-25M be 5M and $\tau = 3$, respectively, to evaluate the effect of the query graph size on the query performance. Figure 9 shows the distribution of graphs in G, where x-axis is the graph size, i.e., the number of vertices and y-axis is the number of graphs of the same size in the dataset. Figure 10 shows the average candidate size and total filtering time for the fifty query graphs, respectively.

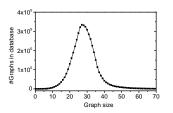


Figure 9: Graph distribution.

By Figure 9, we know that the distribution of data graphs in G is close to a normal distribution and the number of graphs whose size near 30 is relatively large. Thus, the average candidate size of all tested (excepting GSimJoin for

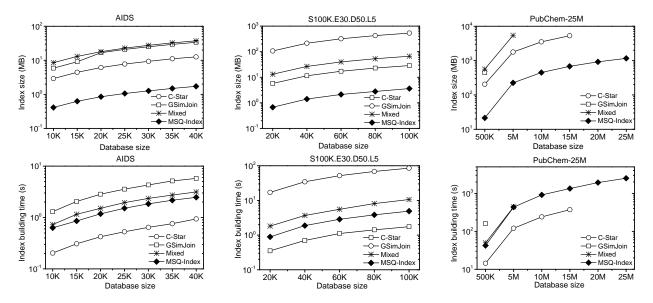


Figure 7: Index size and building time on the three datasets.

the memory error) methods first increase and then decrease, and achieves the maximum when the query graph size is 30.

By Figure 10(b), we know that MSQ-Index has the shortest filtering time. Compared with Mixed, MSQ-Index can achieve 8–40x speedup when the query graph size is less than 20 or more than 50. The reason is that the number of data graphs whose size near 20 or 50 in the dataset is relatively small by Figure 9, resulting in the query region Q_h containing few data graphs.

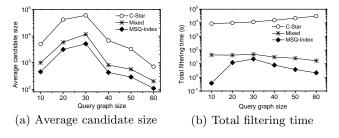


Figure 10: Scalability vs. $|V_h|$.

7.4.2 Varying |G|

We fix $\tau = 5$ and vary the size of PubChem-25M from 500K (kilo) to 25M (million) to evaluate the effect of the dataset size. Figure 11 shows the average candidate size and the total response time for the fifty graphs. Among all tested methods, MSQ-Index has the smallest candidate size and the shortest response time. When the dataset size is 10M, GSimJoin and Mixed cannot properly run for the memory error, and the verification time of C-Star is longer than 48 hours, making all of them not be suitable for such large dataset. Only MSQ-Index can easily scale to cope with it.

7.4.3 Varying $|\Sigma_V|$

We fix $\tau = 5$, the dataset size be 100K, the average graph density $\rho = 50\%$, the number of edges in each data graph be 30, respectively, and then produce a group of synthetic

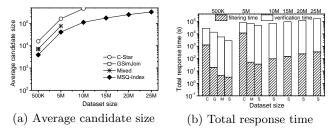


Figure 11: Scalability vs. |G|.

datasets to evaluate the effect of the number of labels. Figure 12 shows the average candidate size of all tested methods. By Figure 12, we know that the average candidate size decreases as the number of vertex labels increases. This is because that more information can be used to filter.

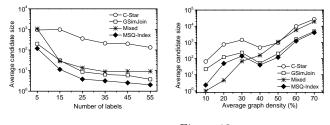


Figure 12: Scalability vs. $|\Sigma_V|$

Figure 13: Scalability $vs. \rho$.

7.4.4 Varying ρ

We fix $\tau = 5$, the dataset size be 100K, the number of edges and vertex labels in each data graph be 30 and 5, respectively, and then produce a group of synthetic datasets to evaluate the effect of the average density. Figure 13 shows the average candidate size of all tested methods. It shows that the candidate size of all tested methods increases as ρ increases when $\rho \geq 40\%$. This is because that all tested methods only using the local structures have a weak filter ability for the the density graphs.

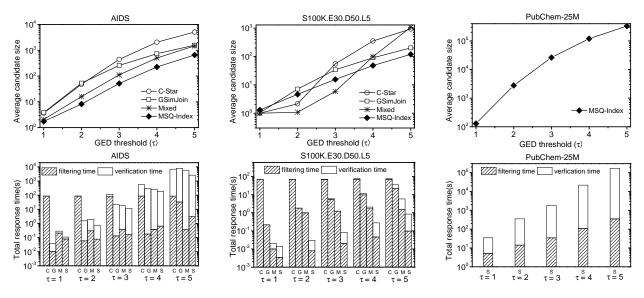


Figure 8: Average candidate size and total response time on the three datasets.

8. RELATED WORKS

Recently, graph similarity search has received considerable attention. κ -AT [16] and GSimJoin [24] are two major q-qram counting filters. In κ -AT, a q-qram is defined as a tree consisting of a vertex v and the paths whose length no longer than κ starting from v. However, GSimJoin considered the simple path whose length is p as a q-gram. The principle of the q-gram counting filter is stated as follows: if $ged(g,h) \leq \tau$, graphs g and h must share at least $\max\{|Q(g)| - \gamma_g \cdot \tau, |Q(h)| - \gamma_h \cdot \tau\}$ common q-grams, where Q(g) and Q(h) denote the multisets of *q*-grams in g and h, respectively, γ_g and γ_h are the maximum number of *q-grams* that can be affected by an edit operation, respectively. C-Star [22] and Mixed [25, 26] are two mapping distance-based filters. The lower bounds are $L_S(g,h) = \frac{s_m(g,h)}{max\{4,max\{dg,d_h\}+1\}}$ and $L_B(g,h) = \frac{b_m(g,h)}{2}$, respectively, where $s_m(g,h)$ and $b_m(g,h)$ are the mapping distances derived based on the minimum weighted bipartite graphs between the star and branch structures of g and h, respectively, and d_g and d_h are the respective maximum degrees in g and h. SEGOS [17] introduced a two-level index structure to speed up the filtering process, which has the same filter ability with C-star. Pars [23] divided each data graph g into $\tau + 1$ non-overlapping substructures, and pruned the graph g if there exists no substructure that is subgraph isomorphic to h. The above methods show different performance on different databases and we can hardly prove the merits of them theoretically [4].

In the verification phase, A^* algorithm [12] is widely used to compute the exact graph edit distance. Zhao et.al [24] and Gouda et.al [9] designed different heuristic estimate functions to improve A^* . Note that, we only focus on the filtering phase in this paper.

When the database contains millions of graphs, many existing approaches cannot properly run. gWT [21] utilized the Weisfeiler-Lehman (WL) kernel [11] function to compute the similarity between two graphs and constructed a wavelet tree [13] to speed up the query processing. Chen et.al [20] built the index structure on a hadoop [8] cluster to search on the large database. Unlike previous methods, we propose the first succinct index structure for this problem for efficient storage. Our index can scale to cope with the large dataset of millions of graphs.

9. CONCLUSIONS AND FUTURE WORK

We present an space-efficient index structure for the graph similarity search problem, whose encoded sequence S_X requires $|\Psi_X| \log b_X^m + |\Psi_X|$ bits, where X denotes D or L. Our index structure incorporates succinct data structures and hybrid encoding to significantly reduce the index space usage while at the same time keeping fast query performance. Each entry in Ψ_X requires about between 4 and 6 bits on our data, which is much smaller than that used to represent an entry in the compared indexing methods in this paper. However, there is still room for improvement on this space bound of S_X . The design of a representation of the q-gram tree that achieves the entropy-compressed space bound while still preserving query efficiency is left as a future work.

10. ACKNOWLEDGMENTS

The authors would like to thank Weiguo Zheng and Lei Zhou for providing their source files, and thank Xiang Zhao and Xuemin Lin for providing their executable files. This work is supported in part by China NSF grants 61173025 and 61373044, and US NSF grant CCF-1017623. Hongwei Huo is the corresponding author.

11. ADDITIONAL AUTHORS

12. REFERENCES

- D.Justice and A.Hero. A binary linear programming formulation of the graph edit distance. *IEEE Trans. Pattern Anal Mach Intell.*, 28(8):1200–1214, 2006.
- [2] M. L. Fernández and G. Valiente. A graph distance metric combining maximum common subgraph and minimum common supergraph. *Pattern Recognit Lett.*, 22(6):753–758, 2001.

- [3] H. Fröhlich, J. K. Wegner, and F. Sieker. Optimal assignment kernels for attributed molecular graphs. In *ICML*, pages 225–232, 2005.
- [4] K. Gouda and M. Arafa. An improved global lower bound for graph edit similarity search. *Pattern Recognit Lett.*, 58:8–14, 2015.
- [5] H.Huo, L.Chen, J.S.Vitter, and Y.Nekrich. A practical implementation of compressed suffix arrays with applications to self-indexing. In *DCC*, pages 292–301, 2014.
- [6] H.Shang, K.Zhu, X.Lin, Y.Zhang, and R.Ichise. Similarity search on supergraph containment. In *ICDE*, pages 903–914, 2010.
- [7] G. Jacobson. Succinct data structures. Carnegie Mellon University, 1989.
- [8] J.Dean and S.Ghemawat. Mapreduce: simplified data processing on large clusters. *Commun. ACM.*, 51(1):107–113, 2008.
- [9] K.Gouda and M.Hassaan. CSI-GED: An efficient approach for graph edit similarity computation. In *ICDE*, pages 256–275, 2016.
- [10] K.Riesen, S.Fankhauser, and H.Bunke. Speeding up graph edit distance computation with a bipartite heuristic. In *MLG*, pages 21–24, 2007.
- [11] N.Shervashidze and K.M.Borgwardt. Fast subtree kernels on graphs. In NIPS, pages 1660–1668, 2009.
- [12] P.E.Hart, N.J.Nilsson, and B.Raphael. A formal basis for the heuristic determination of minimum cost paths. *IEEE Trans.SSC.*, 4(2):100–107, 1968.
- [13] R.Grossi, A.Gupta, and J. S.Vitter. High-order entropy-compressed text indexes. In SODA, pages 841–850, 2003.
- [14] K. Riesen, S. Emmenegger, and H. Bunke. A novel software toolkit for graph edit distance computation. In *GbRPR*, pages 142–151, 2013.
- [15] A. Robles-Kelly and R. H. Edwin. Graph edit distance

from spectral seriation. *IEEE Trans. Pattern Anal Mach Intell.*, 27(3):365–378, 2005.

- [16] G. Wang, B. Wang, X. Yang, and G. Yu. Efficiently indexing large sparse graphs for similarity search. *IEEE Trans. Knowl Data Eng.*, 24(3):440–451, 2012.
- [17] X. Wang, X. Ding, A. K. H. Tung, S. Ying, and H. Jin. An efficient graph indexing method. In *ICDE*, pages 210–221, 2012.
- [18] X. Wang, A. Smalter, J. Huan, and H. Gerald. G-hash: towards fast kernel-based similarity search in large graph databases. In *EDBT*, pages 472–480, 2009.
- [19] X. Yan, P. S. Yu, and J. Han. Graph indexing: a frequent structure-based approach. In *SIGMOD*, pages 335–346, 2004.
- [20] Y.Chen, X.Zhao, G.Bin, C.Xiao, and C.H.Cui. Practising scalable graph similarity joins in mapreduce. In *BigData*, pages 112–119, 2014.
- [21] Y.Tabei and K.Tsuda. Kernel-based similarity search in massive graph databases with wavelet trees. In SDM, pages 154–163, 2011.
- [22] Z. Zeng, A. K. H. Tung, J. Wang, J. Feng, and L. Zhou. Comparing stars: On approximating graph edit distance. *PVLDB*, 2(1):25–36, 2009.
- [23] X. Zhao, C. Xiao, X. Lin, Q. Liu, and W. Zhang. A partition-based approach to structure similarity search. *PVLDB*, 7(3):169–180, 2013.
- [24] X. Zhao, C. Xiao, X. Lin, and W. Wang. Efficient graph similarity joins with edit distance constraints. In *ICDE*, pages 834–845, 2012.
- [25] W. Zheng, L. Zou, X. Lian, D. Wang, and D. Zhao. Graph similarity search with edit distance constraint in large graph databases. In *CIKM*, pages 1595–1600, 2013.
- [26] W. Zheng, L. Zou, X. Lian, D. Wang, and D. Zhao. Efficient graph similarity search over large graph databases. *IEEE Trans. Knowl Data Eng.*, 27(4):964–978, 2015.