# Errors-in-variables models with dependent measurements \*\*

Mark Rudelson<sup>\*</sup> and Shuheng Zhou<sup>†</sup> \*Department of Mathematics, <sup>†</sup>Department of Statistics, University of Michigan, Ann Arbor, MI 48109

March 13, 2025

#### Abstract

Suppose that we observe  $y \in \mathbb{R}^n$  and  $X \in \mathbb{R}^{n \times m}$  in the following errors-in-variables model:

 $y = X_0\beta^* + \epsilon$  $X = X_0 + W$ 

where  $X_0$  is a  $n \times m$  design matrix with independent subgaussian row vectors,  $\epsilon \in \mathbb{R}^n$  is a noise vector and W is a mean zero  $n \times m$  random noise matrix with independent subgaussian column vectors, independent of  $X_0$  and  $\epsilon$ . This model is significantly different from those analyzed in the literature in the sense that we allow the measurement error for each covariate to be a dependent vector across its n observations. Such error structures appear in the science literature when modeling the trial-to-trial fluctuations in response strength shared across a set of neurons.

Under sparsity and restrictive eigenvalue type of conditions, we show that one is able to recover a sparse vector  $\beta^* \in \mathbb{R}^m$  from the model given a single observation matrix X and the response vector y. We establish consistency in estimating  $\beta^*$  and obtain the rates of convergence in the  $\ell_q$  norm, where q = 1, 2 for the Lasso-type estimator, and for  $q \in [1, 2]$  for a Dantzig-type conic programming estimator. We show error bounds which approach that of the regular Lasso and the Dantzig selector in case the errors in W are tending to 0. We analyze the convergence rates of the gradient descent methods for solving the nonconvex programs and show that the composite gradient descent algorithm is guaranteed to converge at a geometric rate to a neighborhood of the global minimizers: the size of the neighborhood is bounded by the statistical error in the  $\ell_2$  norm. Our analysis reveals interesting connections between computational and statistical efficiency and the concentration of measure phenomenon in random matrix theory. We provide simulation evidence illuminating the theoretical predictions.

## **1** Introduction

The matrix variate normal model has a long history in psychology and social sciences, and is becoming increasingly popular in biology and genomics, neuroscience, econometric theory, image and signal processing,

<sup>\*</sup>Mark Rudelson is partially supported by NSF grant DMS 1161372 and USAF Grant FA9550-14-1-0009. Shuheng Zhou was supported in part by NSF under Grant DMS-1316731 and Elizabeth Caroline Crosby Funding from the Advance Program at the University of Michigan.

<sup>&</sup>lt;sup>†</sup>**Keywords.** Errors-in-variable models, measurement error data, subgaussian concentration, matrix variate distributions.

wireless communication, and machine learning in recent years, see for example Dawid (1981); Gupta and Varga (1992); Dutilleul (1999); Werner et al. (2008); Bonilla et al. (2008); Yu et al. (2009); Efron (2009); Allen and Tibshirani (2010); Kalaitzis et al. (2013), and the references therein. We call the random matrix X which contains n rows and m columns a single data matrix, or one instance from the matrix variate normal distribution. We say that an  $n \times m$  random matrix X follows a matrix normal distribution with a separable covariance matrix  $\Sigma_X = A \otimes B$  and mean  $M \in \mathbb{R}^{n \times m}$ , which we write  $X_{n \times m} \sim \mathcal{N}_{n,m}(M, A_{m \times m} \otimes B_{n \times n})$ . This is equivalent to say vec  $\{X\}$  follows a multivariate normal distribution with mean vec  $\{M\}$  and covariance  $\Sigma_X = A \otimes B$ . Here, vec  $\{X\}$  is formed by stacking the columns of X into a vector in  $\mathbb{R}^{mn}$ . Intuitively, A describes the covariance between columns of X while B describes the covariance between rows of X. See Dawid (1981); Gupta and Varga (1992) for more characterization and examples.

In this paper, we introduce the related Kronecker Sum models to encode the covariance structure of a matrix variate distribution. The proposed models and methods incorporate ideas from recent advances in graphical models, high-dimensional regression model with observation errors, and matrix decomposition. Let  $A_{m \times m}, B_{n \times n}$  be symmetric positive definite covariance matrices. Denote the Kronecker sum of  $A = (a_{ij})$  and  $B = (b_{ij})$  by

$$\Sigma = A \oplus B := A \otimes I_n + I_m \otimes B$$

$$= \begin{bmatrix} a_{11}I_n + B & a_{12}I_n & \dots & a_{1m}I_n \\ a_{21}I_n & a_{22}I_n + B & \dots & a_{2m}I_n \\ \dots & & & \\ a_{m1}I_n & a_{m2}I_n & \dots & a_{mm}I_n + B \end{bmatrix}_{(mn) \times (mn)}$$

where  $I_n$  is an  $n \times n$  identity matrix. This covariance model arises naturally from the context of errors-invariables regression model defined as follows.

Suppose that we observe  $y \in \mathbb{R}^n$  and  $X \in \mathbb{R}^{n \times m}$  in the following model:

$$y = X_0 \beta^* + \epsilon \tag{1a}$$

$$X = X_0 + W \tag{1b}$$

where  $X_0$  is a  $n \times m$  design matrix with independent row vectors,  $\epsilon \in \mathbb{R}^n$  is a noise vector and W is a mean zero  $n \times m$  random noise matrix, independent of  $X_0$  and  $\epsilon$ , with independent column vectors  $\omega^1, \ldots, \omega^m$ .

In particular, we are interested in the additive model of  $X = X_0 + W$  such that

vec { X } ~ 
$$\mathcal{N}(0,\Sigma)$$
 where  $\Sigma = A \oplus B := A \otimes I_n + I_m \otimes B$  (2)

where we use one covariance component  $A \otimes I_n$  to describe the covariance of matrix  $X_0 \in \mathbb{R}^{n \times m}$ , which is considered as the *signal* matrix, and the other component  $I_m \otimes B$  to describe that of the *noise matrix*  $W \in \mathbb{R}^{n \times m}$ , where  $\mathbb{E}\omega^j \otimes \omega^j = B$  for all j, where  $\omega^j$  denotes the  $j^{th}$  column vector of W. Our focus is on deriving the statistical properties of two estimators for estimating  $\beta^*$  in (1a) and (1b) despite the presence of the additive error W in the observation matrix X. We will show that our theory and analysis works with a model much more general than that in (2), which we will define in Section 1.1.

Before we go on to define our estimators, we now use an example to motiviate (2) and its subgaussian generalization in (4). Suppose that there are n patients in a particular study, for which we use  $X_0$  to model the "systolic blood pressure" and W to model the seasonal effects. In this case, X models the fact that among the n patients we measure, each patient has its own row vector of observed set of blood pressures across

time, and each column vector in W models the seasonal variation on top of the true signal at a particular day/time. Thus we consider X as measurement of  $X_0$  with W being the observation error. That is, we model the seasonal effects on blood pressures across a set of patients in a particular study with a vector of dependent entries. Thus W is a matrix which consists of repeated independent sampling of spatially dependent vectors, if we regard the individuals as having spatial coordinates, for example, through their geographic locations. We will come back to discuss this example in Section 1.4.

### **1.1** The model and the method

We first need to define an independent isotropic vector with *subgaussian* marginals as in Definition 1.1. For a vector  $y = (y_1, \ldots, y_p)$  in  $\mathbb{R}^p$ , denote by  $||y||_2 = \sqrt{\sum_j y_j^2}$  the length of y. **Definition 1.1.** Let Y be a random vector in  $\mathbb{R}^p$ 

- 1. *Y* is called isotropic if for every  $y \in \mathbb{R}^p$ ,  $\mathbb{E}\left( |\langle Y, y \rangle|^2 \right) = ||y||_2^2$ .
- 2. *Y* is  $\psi_2$  with a constant  $\alpha$  if for every  $y \in \mathbb{R}^p$ ,

$$\|\langle Y, y \rangle\|_{\psi_2} := \inf\{t : \mathbb{E}\left(\exp(\langle Y, y \rangle^2/t^2)\right) \le 2\} \le \alpha \|y\|_2.$$
(3)

The  $\psi_2$  condition on a scalar random variable V is equivalent to the subgaussian tail decay of V, which means  $\mathbb{P}(|V| > t) \leq 2 \exp(-t^2/c^2)$ , for all t > 0.

Throughout this paper, we use  $\psi_2$  vector, a vector with subgaussian marginals and subgaussian vector interchangeably.

**The model.** Let Z be an  $n \times m$  random matrix with independent entries  $Z_{ij}$  satisfying  $\mathbb{E}Z_{ij} = 0, 1 = \mathbb{E}Z_{ij}^2 \leq ||Z_{ij}||_{\psi_2} \leq K$ . Let  $Z_1, Z_2$  be independent copies of Z. Let

$$X = X_0 + W \tag{4}$$

such that  $X_0 = Z_1 A^{1/2}$  is the design matrix with independent subgaussian row vectors, and  $W = B^{1/2} Z_2$  is a random noise matrix with independent subgaussian column vectors.

Assumption (A1) allows the covariance model in (2) and its subgaussian variant in (4) to be identifiable.

(A1) We assume tr(A) = m is a known parameter, where tr(A) denotes the trace of matrix A.

In the kronecker sum model, we could assume we know tr(B), in order not to assume knowing tr(A). Assuming one or the other is known is unavoidable as the covariance model is not identifiable otherwise. Moreover, by knowing tr(A), we can construct an estimator for tr(B):

$$\widehat{\mathrm{tr}}(B) = \frac{1}{m} \left( \|X\|_F^2 - n\mathrm{tr}(A) \right)_+ \quad \text{and define} \quad \widehat{\tau}_B := \frac{1}{n} \widehat{\mathrm{tr}}(B) \ge 0 \tag{5}$$

where  $(a)_{+} = a \vee 0$  and  $||X||_{F}^{2} := \sum_{i} \sum_{j} X_{ij}^{2}$ . We first introduce the Lasso-type estimator, adapted from those as considered in Loh and Wainwright (2012).

Suppose that  $\widehat{tr}(B)$  is an estimator for tr(B); for example, as constructed in (5). Let

$$\widehat{\Gamma} = \frac{1}{n} X^T X - \frac{1}{n} \widehat{\operatorname{tr}}(B) I_m \quad \text{and} \quad \widehat{\gamma} = \frac{1}{n} X^T y.$$
 (6)

For a chosen penalization parameter  $\lambda \ge 0$ , and parameters  $b_0$  and d, we consider the following regularized estimation with the  $\ell_1$ -norm penalty,

$$\widehat{\beta} = \underset{\beta:\|\beta\|_1 \le b_0 \sqrt{d}}{\arg\min} \frac{1}{2} \beta^T \widehat{\Gamma} \beta - \langle \widehat{\gamma}, \beta \rangle + \lambda \|\beta\|_1,$$
(7)

which is a variation of the Lasso (Tibshirani, 1996) or the Basis Pursuit (Chen et al., 1998) estimator. Although in our analysis, we set  $b_0 \ge ||\beta^*||_2$  and  $d = |\operatorname{supp}(\beta^*)| := |\{j : \beta_j^* \neq 0\}|$  for simplicity. In practice, both  $b_0$  and d are understood to be parameters chosen to provide an upper bound on the  $\ell_2$  norm and the sparsity of the true  $\beta^*$ .

For a vector  $\beta \in \mathbb{R}^m$ , denote by  $\|\beta\|_{\infty} := \max_j |\beta_j|$ . Recently, Belloni et al. (2014) discussed the following conic programming compensated matrix uncertainly (MU) selector, which is a variant of the Dantzig selector (Candès and Tao, 2007; Rosenbaum and Tsybakov, 2010, 2013). Adapted to our setting, it is defined as follows. Let  $\lambda, \mu, \tau > 0$ ,

$$\widehat{\beta} = \arg\min\left\{ \|\beta\|_{1} + \lambda t : (\beta, t) \in \Upsilon \right\} \text{ where}$$

$$\Upsilon = \left\{ (\beta, t) : \beta \in \mathbb{R}^{m}, \left\|\widehat{\gamma} - \widehat{\Gamma}\beta\right\|_{\infty} \le \mu t + \omega, \|\beta\|_{2} \le t \right\}$$
(8)

where  $\widehat{\gamma}$  and  $\widehat{\Gamma}$  are as defined in (6) with  $\mu \sim \sqrt{\frac{\log m}{n}}$ ,  $\omega \sim \sqrt{\frac{\log m}{n}}$ . We refer to this estimator as the Conic programming estimator from now on.

### **1.2 Gradient descent algorithms**

In order to obtain fast, approximate solutions to the optimization goal as in (10), we adopt the computational framework of Agarwal et al. (2012); Loh and Wainwright (2012), namely, the composite gradient descent method due to Nesterov to analyze our computational and statistical errors in an integrated manner.

First we denote the population and empirical loss functions by

$$\mathcal{L}(\beta) = \frac{1}{2}\beta^T \Sigma_x \beta - \beta^{*T} \Sigma_x \beta \quad \text{and} \quad \mathcal{L}_n(\beta) = \frac{1}{2}\beta^T \widehat{\Gamma} \beta - \widehat{\gamma}^T \beta$$
(9)

respectively. We consider regularizers that are separable across all coordinates and write

$$\rho_{\lambda}(\beta) = \sum_{i=1}^{m} \rho_{\lambda}(\beta_i).$$

Throughout this paper, we denote by  $\phi(\beta) = \frac{1}{2}\beta^T \widehat{\Gamma}\beta - \widehat{\gamma}^T\beta + \rho_\lambda(\beta)$ . From the formulation (7), the corrected linear regression estimator is given by minimizing the penalized loss function  $\phi(\beta)$ 

$$\widehat{\beta} \in \operatorname*{arg\,min}_{\beta \in \mathbb{R}^m, g(\beta) \le R} \left\{ \frac{1}{2} \beta^T \widehat{\Gamma} \beta - \widehat{\gamma}^T \beta + \rho_\lambda(\beta) \right\}$$
(10)

subject to the constraint that  $g(\beta) \leq R$ , where  $g(\beta)$  is a convex function, which is allowed to be identical to  $\|\beta\|_1$  and R is a second tuning parameter that is chosen to confine the solution  $\hat{\beta}$  within the  $\ell_1$  ball of radius R, while at the same time ensuring that  $\beta^*$  is a feasible solution.

The gradient descent method generates a sequence  $\{\beta^t\}_{t=0}^{\infty}$  of iterates by first initializing to some parameter  $\beta^0 \in \mathbb{R}^m$ , and then for t = 0, 1, 2, ..., applying the recursive updates:

$$\beta^{t+1} = \arg\min_{\beta \in \mathbb{R}^m, g(\beta) \le R} \left\{ \mathcal{L}_n(\beta^t) + \langle \nabla \mathcal{L}_n(\beta^t), \beta - \beta^t \rangle + \frac{\zeta}{2} \left\| \beta - \beta^t \right\|_2^2 + \rho_\lambda(\beta) \right\}$$
(11)

where  $\zeta$  is the step size parameter. More generally, we consider loss function  $\mathcal{L}_n : \mathbb{R}^m \to \mathbb{R}$  and  $\rho_{\lambda}$  which are possibly nonconvex and consider the regularized M-estimator of the form

$$\widehat{\beta} \in \underset{\beta \in \mathbb{R}^{m}, g(\beta) \le R}{\operatorname{arg\,min}} \left\{ \mathcal{L}_{n}(\beta; X) + \rho_{\lambda}(\beta) \right\}$$
(12)

where  $\rho_{\lambda} : \mathbb{R}^m \to \mathbb{R}$  is a regularizer depending on a tuning parameter  $\lambda > 0$ . Because of this potential nonconvexity, we also include a side constraint in the form of  $g(\beta) \leq R$ , where

$$g(\beta) := \frac{1}{\lambda} \left\{ \rho_{\lambda}(\beta) + \frac{\mu}{2} \|\beta\|_2^2 \right\}$$
(13)

so that this choice of g is convex for properly chosen parameter  $\mu \ge 0$  for a class of weakly convex penalty functions  $\rho$ ; see Vial (1982); See Assumption 1 in Loh and Wainwright (2015) where properties of g and  $\rho_{\lambda}$ are stated in terms of univariate function  $\rho_{\lambda} : \mathbb{R} \to \mathbb{R}$  and the parameter  $\mu \ge 0$ . We confine our discussion to the choice of  $\rho_{\lambda}(\beta) = \lambda \|\beta\|_1$  and  $\mu = 0$  while mention in passing that our results hold for the general nonconvex penalty  $\rho_{\lambda}$  which is weakly convex in the sense that (13) holds for some parameter  $\mu > 0$ .

### **1.3** Our contributions

We provide a unified analysis of the rates of convergence for both the Lasso-type estimator (7) as well as the Conic Programming estimator (8), which is a Dantzig selector-type, although under slightly different conditions. We will show the rates of convergence in the  $\ell_q$  norm for q = 1, 2 for estimating a sparse vector  $\beta^* \in \mathbb{R}^m$  in the model (1a) and (1b) using the Lasso-type estimator (7) in Theorems 3 and 6, and the Conic Programming estimator (8) in Theorems 4 and 7 for  $1 \le q \le 2$ . For the Conic Programming estimator, we also show bounds on the predictive errors. The bounds we derive in both Theorems 3 and 4 focus on cases where the errors in W are not too small in their magnitudes in the sense that  $\tau_B := \text{tr}(B)/n$  is bounded from below. For the extreme case when  $\tau_B$  approaches 0, one hopes to recover bounds close to those for the regular Lasso or the Dantzig selector as the effect of the noise in matrix W on the procedure becomes negligible. We show in Theorems 6 and 7 that this is indeed the case. These results are new to the best of our knowledge.

In Theorems 3 to 7, we consider the regression model in (1a) and (1b) with subgaussian random design, where  $X_0 = Z_1 A^{1/2}$  is a subgaussian random matrix with independent row vectors, and  $W = B^{1/2}Z_2$  is a  $n \times m$  random noise matrix with independent column vectors where  $Z_1, Z_2$  are independent subgaussian random matrices with independent entries (cf. (4)). This model is significantly different from those analyzed in the literature. For example, unlike the present work, the authors in Loh and Wainwright (2012) apply Theorem 15 which states a general result on statistical convergence properties of the estimator (7) to cases where W is composed of independent subgaussian row vectors, when the row vectors of  $X_0$  are either independent or follow a Gaussian vector auto-regressive model. See also Rosenbaum and Tsybakov (2010, 2013); Chen and Caramanis (2013); Belloni et al. (2014) for the corresponding results on the compensated MU selectors, variant on the Orthogonal Matching Pursuit algorithm and the Conic Programming estimator (8).

The second key difference between our framework and the existing work is that we assume that only one observation matrix X with the single measurement error matrix W is available. Assuming (A1) allows us to estimate  $\mathbb{E}W^TW$  as required in the estimation procedure (6) directly, given the knowledge that W is composed of independent column vectors. In contrast, existing work needs to assume that the covariance matrix  $\Sigma_W := \frac{1}{n} \mathbb{E}W^TW$  of the independent row vectors of W or its functionals are either known a priori, or can be estimated from an dataset independent of X, or from replicated X measuring the same  $X_0$ ; see for example Rosenbaum and Tsybakov (2010, 2013); Belloni et al. (2014); Loh and Wainwright (2012); Carroll et al. (2006). Although the model we consider is different from those in the literature, the identifiability issue, which arises from the fact that we observe the data under an additive error model, is common. Such repeated measurements are not always available or are costly to obtain in practice Carroll et al. (2006). We will explore such tradeoffs in future work.

A noticeable exception is the work of Chen and Caramanis (2013), which deals with the scenario when the noise covariance is not assumed to be known. We now elaborate on their result, which is a variant of the orthogonal matching pursuit (OMP) algorithm (Tropp, 2004; Tropp and Gilbert, 2007). Their support recovery result, that is, recovering the support set of  $\beta^*$ , applies only to the case when both signal matrix and the measurement error matrix have isotropic subgaussian row vectors; that is, they assume independence among both rows and columns in X ( $X_0$  and W); moreover, their algorithm requires the knowledge of the sparsity parameter d, which is the number of non-zero entries in  $\beta^*$ , as well as a  $\beta_{\min}$  condition:  $\min_{j \in \text{supp } \beta^*} \left| \beta_j^* \right| = \Omega \left( \sqrt{\frac{\log m}{n}} (\|\beta^*\|_2 + 1) \right)$ . They recover essentially the same  $\ell_2$ -error bounds as in Loh and Wainwright (2012) and the current work when the covariance  $\Sigma_W$  is known.

Finally, we also present in Theorems 2 and 9 the optimization error for the gradient descent algorithms in solving (12) and more specifically (7). Let  $\hat{\beta}$  be a global optimizer of (12). Let  $\lambda_{\max}(A)$  and  $\lambda_{\min}(A)$  be the largest and smallest eigenvalues, and  $\kappa(A)$  be the condition number for matrix A. Let  $0 < \kappa < 1$  be a contraction factor to be defined in (25). Similar to the work of Agarwal et al. (2012); Loh and Wainwright (2012), the geometric convergence is not guaranteed to an arbitrary precision, but only to an accuracy related to statistical precision of the problem, which is measured by  $\ell_2 \operatorname{error}: \|\hat{\beta} - \beta^*\|_2^2 =: \varepsilon_{\text{stat}}^2$  between the global optimizer  $\hat{\beta}$  and the true parameter  $\beta^*$ . Our analysis guarantees geometric convergence of the sequence  $\{\beta^t\}_{t=0}^{\infty}$  to a parameter  $\beta^*$  up to a neighborhood of radius defined through the statistical error bound  $\varepsilon_{\text{stat}}^2$ 

$$\delta^2 \asymp \frac{\varepsilon_{\text{stat}}^2}{1-\kappa} \frac{d\log m}{n},$$

where  $\kappa$  is a contraction coefficient to be defined (25), so that for all  $t \ge T^*(\delta)$  as in (29) and  $\alpha_{\ell} \asymp \lambda_{\min}(A)$ and  $\alpha_u \asymp \lambda_{\max}(A)$ ,

$$\left\|\beta^t - \widehat{\beta}\right\|_2^2 \le \frac{4\delta^2}{\alpha_\ell} + \frac{\alpha_\ell \varepsilon_{\text{stat}}^2}{4} + \frac{4\delta^4}{b_0^2 \alpha_\ell \lambda_{\max}(A)} = O(\varepsilon_{\text{stat}}^2)$$

for  $\lambda, \zeta \geq \alpha_u$  appropriately chosen,  $R = \widetilde{O}(\sqrt{\frac{n}{\log m}})$  and  $n = \widetilde{\Omega}(d \log m)$ , where the  $\widetilde{O}(\cdot)$  and  $\widetilde{\Omega}(\cdot)$  symbols hide spectral parameters regarding A and B. To quantify such results, we first need to introduce some conditions in Section 2. See Theorem 2 and Corollary 10 for the precise conditions and statements.

### 1.4 Discussion

The theory on matrix variate normal data show that having replicates will allow one to estimate more complicated graphical structures and achieve faster rates of convergence under less restrictive assumptions; see Zhou (2014). Our consistency results in the present work deal with only a single random matrix following the model (4), assuming that tr(A) is know. With replicates, this assumption can be lifted off immediately. Assume there exists a replicate

$$\widetilde{X} = X_0 + \widetilde{W},\tag{14}$$

then we can use  $\widetilde{X} - X = \widetilde{W} - W$  to estimate *B* using existing methods. The rationale for considering such an option is one may have a repeated measurement of  $X_0$  for which the errors *W* and  $\widetilde{W}$  follow the same error distribution. Such external data or knowledge of the noise distribution is needed in order to do inference under such additive measurement error model; see for example Carroll et al. (2006).

The second key modeling question is: would each row vector in W for a particular patient across all time points be a correlated normal or subgaussian vector as well? It is our conjecture that combining the newly developed techniques, namely, the concentration of measure inequalities we have derived in the current framework with techniques from existing work, we can handle the case when W follows a matrix normal distribution with a separable covariance matrix  $\Sigma_W = C \otimes B$ , where C is an  $m \times m$  positive semi-definite covariance matrix. Moreover, for this type of "seasonal effects" as the measurement errors, the time varying covariance model would make more sense to model W, which we elaborate in the second example.

As a second example, in neuroscience applications, population encoding refers to the information contained in the combined activity of multiple neurons; see Kass et al. (2005). The relationship between population encoding and correlations is complicated and is an area of active investigation, see for example Ruff and Cohen (2014); Cohen and Kohn (2011) It becomes more often that repeated measurements (trials) simultaneously recorded across a set of neurons and over an ensemble of stimuli are available. In this context, one can imagine using a random matrix  $X_0 \sim \mathcal{N}_{n,m}(\mu, A \otimes B)$  which follows a matrix-variate normal distribution, or its subgaussian correspondent, to model the ensemble of mean response variables, e.g., the membrane potential, corresponding to the cross-trial average over a set of experiments. Here we use A to model the task correlations and B to model the baseline correlation structure among all pairs of neurons at the signal level. It has been observed that the onset of stimulus and task events not only change the crosstrial mean response in  $\mu$ , but also alter the structure and correlation of the *noise* for a set of neurons, which correspond to the trial-to-trial fluctuations of the neuron responses. We use W to model such task-specific trial-to-trial fluctuations of a set of neurons recorded over the time-course of a variety of tasks. Models as in (1a) and (1b) are useful in predicting the response of set of neurons based on the current and past mean responses of all neurons. Moreover, we could incorporate non-i.i.d. non-Gaussian  $W = [w_1, \ldots, w_m]$ where  $w_t = B^{1/2}(t)z(t)$ , where  $z(1), \ldots, z(m)$  are independent isotropic subgaussian random vectors and  $B(t) \succ 0$  for all t, to model the time-varying correlated noise as observed in the trial-to-trial fluctuations. It is possible to combine the techniques developed in the present paper with those in Zhou et al. (2010); Zhou (2014) to develop estimators for A, B and the time varying B(t) which is itself an interesting topic, however, beyond the scope of the current work.

In summary, oblivion in  $\Sigma_W$  and a general dependency condition in the data matrix X are not simultaneously allowed in existing work. In contrast, while we assume that  $X_0$  is composed of independent subgaussian row vectors, we allow rows of W to be dependent, which brings dependency to the row vectors of the observation matrix X. In the current paper, we focus on the proof-of-the-concept on using the kronecker sum covariance and additive model to model two way dependency in data matrix X, and derive bounds in statistical and computational convergence for (7) and (8). In some sense, we are considering a parsimonious model for fitting observation data with two-way dependencies; that is, we use the signal matrix to encode column-wise dependency among covariates in X, and error matrix W to explain its row-wise dependency. When replicates of X or W are available, we are able to study more sophisticated models and inference problems, some of which are described earlier in this section.

We leave the investigation of this more general modeling framework and relevant statistical questions to future work. We refer to Carroll et al. (2006) for an excellent survey of the classical as well as modern developments in measurement error models. In future work, we will also extend the estimation methods to the settings where the covariates are measured with multiplicative errors which are shown to be reducible to the additive error problem as studied in the present work; see Rosenbaum and Tsybakov (2013); Loh and Wainwright (2012). Moreover, we are interested in applying the analysis and concentration of measure results developed in the current paper and in our ongoing work to the more general contexts and settings where measurement error models are introduced and investigated; see for example Dempster et al. (1977); Carroll et al. (1985); Stefanski (1985); Hwang (1986); Fuller (1987); Stefanski (1990); Carroll and Wand (1991); Carroll et al. (1993); Cook and Stefanski (1994); Stefanski and Cook (1995); Iturria et al. (1999); Liang et al. (1999); Strimmer (2003); Xu and You (2007); Hall and Ma (2007); Liang and Li (2009); Ma and Li (2010); Allen and Tibshirani (2010); Städler et al. (2014); Søresen et al. (2014b,a) and the references therein.

**Notation.** Let  $e_1, \ldots, e_p$  be the canonical basis of  $\mathbb{R}^p$ . For a set  $J \subset \{1, \ldots, p\}$ , denote  $E_J = \operatorname{span}\{e_j : j \in J\}$ . For a matrix A, we use  $||A||_2$  to denote its operator norm. For a set  $V \subset \mathbb{R}^p$ , we let conv V denote the convex hull of V. For a finite set Y, the cardinality is denoted by |Y|. Let  $B_1^p$ ,  $B_2^p$  and  $S^{p-1}$  be the unit  $\ell_1$  ball, the unit Euclidean ball and the unit sphere respectively. For a matrix  $A = (a_{ij})_{1 \le i,j \le m}$ , let  $||A||_{\max} = \max_{i,j} |a_{ij}|$  denote the entry-wise max norm. Let  $||A||_1 = \max_j \sum_{i=1}^m |a_{ij}|$  denote the matrix  $\ell_1$  norm. The Frobenius norm is given by  $||A||_F^2 = \sum_i \sum_j a_{ij}^2$ . Let |A| denote the determinant and tr(A) be the trace of A. The operator or  $\ell_2$  norm  $||A||_2^2$  is given by  $\lambda_{\max}(AA^T)$ . For a matrix A, denote by r(A) the effective rank  $\operatorname{tr}(A)/||A||_2$ . Let  $||A||_F^2/||A||_2^2$  denote the stable rank for matrix A. We write diag(A) for a diagonal matrix with the same diagonal as A. For a symmetric matrix A, let  $\Upsilon(A) = (v_{ij})$  where  $v_{ij} = \mathbb{I}(a_{ij} \neq 0)$ , where  $\mathbb{I}(\cdot)$  is the indicator function. Let I be the identity matrix. For two numbers  $a, b, a \land b := \min(a, b)$  and  $a \lor b := \max(a, b)$ . For a function  $g : \mathbb{R}^m \to \mathbb{R}$ , we write  $\nabla g$  to denote a gradient or subgradient, if it exists. We write  $a \asymp b$  if  $ca \le b \le Ca$  for some positive absolute constants c, C which are independent of n, m or sparsity parameters. Let  $(a)_+ := a \lor 0$ . We write a = O(b) if  $a \le Cb$  for some positive absolute constants C which are independent of n, m or sparsity parameters. Let  $(a)_+ := a \lor 0$ . We write a = O(b) if  $a \le Cb$  for some positive absolute constants C which are independent of n, m or sparsity parameters. Let  $(a)_+ := a \lor 0$ . We write a = O(b) if  $a \le Cb$  for some positive absolute constants C which are independent of n, m or sparsity parameters. The absolute constants  $C, C_1, \ldots$  may change line by line.

## **2** Assumptions and preliminary results

We will now define some parameters related to the restricted and sparse eigenvalue conditions that are needed to state our main results. We also state a preliminary result in Lemma 1 regarding the relationships between the two conditions in Definitions 2.1 and 2.2.

**Definition 2.1.** (Restricted eigenvalue condition  $\mathsf{RE}(s_0, k_0, A)$ ). Let  $1 \le s_0 \le p$ , and let  $k_0$  be a positive number. We say that a  $q \times p$  matrix A satisfies  $\mathsf{RE}(s_0, k_0, A)$  condition with parameter  $K(s_0, k_0, A)$  if for

any  $v \neq 0$ ,

$$\frac{1}{K(s_0, k_0, A)} := \min_{\substack{J \subseteq \{1, \dots, p\}, \ \|v_{J^c}\|_1 \le k_0 \|v_J\|_1 \\ |J| \le s_0}} \min_{\|v_{J^c}\|_1 \le k_0 \|v_J\|_1} \frac{\|Av\|_2}{\|v_J\|_2} > 0.$$
(15)

where  $v_J$  represents the subvector of  $v \in \mathbb{R}^p$  confined to a subset J of  $\{1, \ldots, p\}$ .

It is clear that when  $s_0$  and  $k_0$  become smaller, this condition is easier to satisfy. We also consider the following variation of the baseline RE condition.

**Definition 2.2.** (Lower-RE condition) Loh and Wainwright (2012) *The matrix*  $\Gamma$  *satisfies a Lower*-RE *condition with curvature*  $\alpha > 0$  *and tolerance*  $\tau > 0$  *if* 

$$\theta^T \Gamma \theta \ge \alpha \|\theta\|_2^2 - \tau \|\theta\|_1^2 \quad \forall \theta \in \mathbb{R}^m.$$

where  $\|\theta\|_1 := \sum_j |\theta_j|$ . As  $\alpha$  becomes smaller, or as  $\tau$  becomes larger, the Lower-RE condition is easier to be satisfied.

**Lemma 1.** Suppose that the Lower-RE condition holds for  $\Gamma := A^T A$  with  $\alpha, \tau > 0$  such that  $\tau(1 + k_0)^2 s_0 \leq \alpha/2$ . Then the RE $(s_0, k_0, A)$  condition holds for A with

$$\frac{1}{K(s_0, k_0, A)} \ge \sqrt{\frac{\alpha}{2}} > 0.$$

Assume that  $\mathsf{RE}((k_0+1)^2, k_0, A)$  holds. Then the Lower-RE condition holds for  $\Gamma = A^T A$  with

$$\alpha = \frac{1}{(k_0 + 1)K^2(s_0, k_0, A)} > 0$$

where  $s_0 = (k_0 + 1)^2$ , and  $\tau > 0$  which satisfies

$$\lambda_{\min}(\Gamma) \ge \alpha - \tau s_0/4. \tag{16}$$

The condition above holds for any  $\tau \geq \frac{4}{(k_0+1)^3 K^2(s_0,k_0,A)} - \frac{4\lambda_{\min}(\Gamma)}{(k_0+1)^2}$ .

The first part of Lemma 1 means that, if  $k_0$  is fixed, then smaller values of  $\tau$  guarantee  $\mathsf{RE}(s_0, k_0, A)$  holds with larger  $s_0$ , that is, a stronger RE condition. The second part of the Lemma implies that a weak RE condition implies that the Lower-RE (LRE) holds with a large  $\tau$ . On the other hand, if one assumes  $\mathsf{RE}((k_0 + 1)^2, k_0, A)$  holds with a large value of  $k_0$  (in other words, a strong RE condition), this would imply LRE with a small  $\tau$ . In short, the two conditions are similar but require tweaking the parameters. Weaker RE condition implies LRE condition holds with a large  $\tau$ , and Lower-RE condition with a smaller  $\tau$ , that is, stronger LRE implies stronger RE. We prove Lemma 1 in Section 9.

**Definition 2.3.** (Upper-RE condition) Loh and Wainwright (2012) The matrix  $\Gamma$  satisfies an upper-RE condition with smoothness  $\tilde{\alpha} > 0$  and tolerance  $\tau > 0$  if

$$\theta^T \Gamma \theta \le \widetilde{\alpha} \, \|\theta\|_2^2 + \tau \, \|\theta\|_1^2 \quad \forall \theta \in \mathbb{R}^m$$

**Definition 2.4.** Define the largest and smallest d-sparse eigenvalue of a  $p \times q$  matrix A to be

$$\rho_{\max}(d, A) := \max_{t \neq 0; d-sparse} \|At\|_2^2 / \|t\|_2^2, \text{ where } d < p, \tag{17}$$

and 
$$\rho_{\min}(d, A) := \min_{t \neq 0; d-sparse} \|At\|_2^2 / \|t\|_2^2.$$
 (18)

Before stating some general result for the optimization program (12) and its implications for the Lasso-type estimator (7) in terms of statistical and optimization errors, we need to introduce some more notation and the following assumptions. Let  $a_{\max} = \max_i a_{ii}$  and  $b_{\max} = \max_i b_{ii}$  be the maximum diagonal entries of A and B respectively. In general, under (A1), one can think of  $\lambda_{\min}(A) \leq 1$  and for  $s \geq 1$ ,

$$1 \le a_{\max} \le \rho_{\max}(s, A) \le \lambda_{\max}(A),\tag{19}$$

where  $\lambda_{\max}(A)$  denotes the maximum eigenvalue of A.

- (A2) The minimal eigenvalue  $\lambda_{\min}(A)$  of the covariance matrix A is bounded:  $1 \ge \lambda_{\min}(A) > 0$ .
- (A3) Moreover, we assume that the condition number  $\kappa(A)$  is upper bounded by  $O\left(\sqrt{\frac{n}{\log m}}\right)$  and  $\tau_B = O(\lambda_{\max}(A))$ .

Throughout the rest of the paper,  $s_0 \ge 32$  is understood to be the largest integer chosen such that the following inequality still holds:

$$\sqrt{s_0}\varpi(s_0) \le \frac{\lambda_{\min}(A)}{32C}\sqrt{\frac{n}{\log m}} \quad \text{where} \quad \varpi(s_0) := \rho_{\max}(s_0, A) + \tau_B \tag{20}$$

where we denote by  $\tau_B = \operatorname{tr}(B)/n$  and C is to be defined. Denote by

$$M_A = \frac{64C\varpi(s_0)}{\lambda_{\min}(A)} \ge 64C.$$
<sup>(21)</sup>

Throughout this paper, we denote by  $A_0$  the event that the modified gram matrix  $\widehat{\Gamma}$  as defined in (6) satisfies the Lower as well as Upper RE conditions with

curvature 
$$\alpha = \frac{5}{8}\lambda_{\min}(A)$$
, smoothness  $\tilde{\alpha} = \frac{11}{8}\lambda_{\max}(A)$   
and tolerance  $\frac{384C^2\varpi(s_0)^2}{\lambda_{\min}(A)}\frac{\log m}{n} \le \tau := \frac{\lambda_{\min}(A) - \alpha}{s_0} \le \frac{396C^2\varpi^2(s_0 + 1)}{\lambda_{\min}(A)}\frac{\log m}{n}$ 

for  $\alpha, \widetilde{\alpha}$  and  $\tau$  as defined in Definitions 2.2 and 2.3, and  $C, s_0, \varpi(s_0)$  in (20).

To bound the optimization errors, we show that the corrected linear regression loss function (9) satisfies the following *Restricted Strong Convexity (RSC)* and *Restricted Smoothness (RSM)* conditions when the sample size and effective rank of matrix *B* satisfy certain lower bounds (cf. Theorem 3); namely for

$$\mathcal{T}(\beta_1,\beta_0) = \mathcal{L}_n(\beta_1) - \mathcal{L}_n(\beta_0) - \langle \nabla \mathcal{L}_n(\beta_0), \beta_1 - \beta_0 \rangle$$

and for all vectors  $\beta_0, \beta_1 \in \mathbb{R}^m$ , we show that for some parameters  $(\alpha_\ell, \tau_\ell(\mathcal{L}_n))$  and  $(\alpha_u, \tau_u(\mathcal{L}_n))$ ,

$$\mathcal{T}(\beta_1, \beta_0) \geq \frac{\alpha_\ell}{2} \|\beta_1 - \beta_0\|_2^2 - \tau_\ell(\mathcal{L}_n) \|\beta_1 - \beta_0\|_1^2 \quad \text{and}$$

$$(22)$$

$$\mathcal{T}(\beta_{1},\beta_{0}) \leq \frac{\alpha_{u}}{2} \|\beta_{1}-\beta_{0}\|_{2}^{2} + \tau_{u}(\mathcal{L}_{n}) \|\beta_{1}-\beta_{0}\|_{1}^{2}.$$
(23)

Applied to (12), the composite gradient descent procedure of Nesterov (2007, 2013) produces a sequence of iterates  $\{\beta^t\}_{t=0}^{\infty}$  via the updates

$$\beta^{t+1} = \arg\min_{\beta \in \mathbb{R}^m, g(\beta) \le R} \left\{ \frac{1}{2} \left\| \beta - \left( \beta^t - \frac{\nabla \mathcal{L}_n(\beta^t)}{\zeta} \right) \right\|_2^2 + \frac{\rho_\lambda(\beta)}{\zeta} \right\}$$
(24)

where  $\frac{1}{\zeta}$  is the step size. Let  $\nu_{\ell} = 64d\tau_{\ell}(\mathcal{L}_n)$  and  $\bar{\alpha}_{\ell} := \alpha_{\ell} - \nu_{\ell}$ . We show that the composite gradient updates exhibit a type of globally geometric convergence in terms of the compound contraction coefficient

$$\kappa = \frac{1 - \frac{\bar{\alpha}_{\ell}}{4\zeta} + \varrho}{1 - \varrho}, \quad \text{where} \quad \varrho := \frac{2\nu(d, m, n)}{\alpha_{\ell} - \nu_{\ell}} := \frac{128d\tau_u(\mathcal{L}_n)}{\bar{\alpha}_{\ell}}$$
(25)

where  $\nu_{\ell} < \alpha_{\ell}/C$  for some C > 1 to be specified. Let  $\tau(\mathcal{L}_n) = \tau_{\ell}(\mathcal{L}_n) \vee \tau_u(\mathcal{L}_n)$ . Define

$$\xi := \frac{2\tau(\mathcal{L}_n)}{1-\varrho} \left( \frac{\bar{\alpha}_{\ell}}{4\zeta} + 2\varrho + 5 \right) > 10\tau(\mathcal{L}_n).$$
(26)

For simplicity, we present in Theorem 2 the case for  $\rho_{\lambda}(\beta) = \lambda \|\beta\|_1$  only.

**Theorem 2.** Consider the optimization program (12) for a radius R such that  $\beta^*$  is feasible. Let  $g(\beta) = \frac{1}{\lambda}\rho_{\lambda}(\beta)$  where  $\rho_{\lambda}(\beta) = \lambda \|\beta\|_{1}$ . Suppose that the loss function  $\mathcal{L}_{n}$  satisfies the RSC/RSM conditions (22) and (23) with parameters  $(\alpha_{\ell}, \tau_{\ell}(\mathcal{L}_{n}))$  and  $(\alpha_{u}, \tau_{u}(\mathcal{L}_{n}))$  respectively. Let  $\varrho$ ,  $\kappa$  and  $\xi$  be defined as in (25) and (26) respectively. Suppose that the regularization parameter is chosen such that for  $\zeta \geq \alpha_{u}$ 

$$\lambda \geq \max\left\{12 \left\|\nabla \mathcal{L}_n(\beta^*)\right\|_{\max}, \frac{16R\xi}{(1-\kappa)}\right\}.$$
(27)

Suppose that  $\kappa < 1$ . Suppose that  $\hat{\beta}$  is a global minimizer of (12). Then for any step size parameter  $\zeta \ge \alpha_u$  and tolerance

$$\delta^2 \geq \frac{c\varepsilon_{\text{stat}}^2}{1-\kappa} \frac{d\log m}{n} =: \bar{\delta}^2, \quad \text{where} \quad \varepsilon_{\text{stat}}^2 = \left\| \widehat{\beta} - \beta^* \right\|_2^2, \quad \text{and}$$
(28)

$$\forall t \geq \frac{2\log(\frac{\phi(\beta^0) - \phi(\hat{\beta})}{\delta^2})}{\log(1/\kappa)} + \log\log\left(\frac{\lambda R}{\delta^2}\right) \left(1 + \frac{\log 2}{\log(1/\kappa)}\right) =: T^*(\delta),$$
(29)

the following hold for  $\nu = 64d\tau(\mathcal{L}_n)$ , where  $\tau(\mathcal{L}_n) \asymp \frac{\log m}{n}$ ,

$$\phi(\beta^t) - \phi(\widehat{\beta}) \leq \delta^2$$
, and for  $\epsilon^2 = \frac{16\delta^4}{\lambda^2} \wedge 4R^2$ , (30)

$$\left\|\beta^{t} - \widehat{\beta}\right\|_{2}^{2} \leq \frac{2}{\bar{\alpha}_{\ell}} \left(\delta^{2} + 4\nu\varepsilon_{\text{stat}}^{2} + 4\tau(\mathcal{L}_{n})\epsilon^{2}\right).$$
(31)

We prove Theorem 2 in Section B. Theorem 2 is similar in spirit to the main result Theorem 2 in Agarwal et al. (2012) that deals with a convex loss function, and Theorem 3 in Loh and Wainwright (2015) on a similar setting to the present work. Compared to Loh and Wainwright (2015), we simplified the condition on  $\lambda$  by not imposing an upper bound. Moreover, we present refined analysis on the sample requirement and illuminate its dependence upon the condition number  $\kappa(A)$  and the tolerance parameter  $\tau$  when applied to the corrected linear regression problem (10). It is understood throughout the paper that for the same C as in (21),

$$\tau \simeq \tau_0 \frac{\log m}{n} \quad \text{where} \quad \tau_0 \simeq \frac{400 C^2 \varpi (s_0 + 1)^2}{\lambda_{\min}(A)} \approx M_A^2 \lambda_{\min}(A)/10$$
(32)

where it is helpful to think of  $M_A$  as being upper bounded by  $O(\kappa(A))$  in view of (19) and (A3). Toward this end, we proved in Section 5 that under event  $\mathcal{A}_0 \cap \mathcal{B}_0$ , the RSC and RSM conditions as stated in Theorem 2 hold with  $\alpha_{\ell} \simeq \lambda_{\min}(A)$  and  $\alpha_{u} \simeq \lambda_{\max}(A)$  and  $\tau_{\ell}(\mathcal{L}_{n}) = \tau_{u}(\mathcal{L}_{n}) \simeq \tau$ ; then we have for all  $t \ge T^{*}(\delta)$  as in (29) and for  $\delta^{2} \simeq \frac{\varepsilon_{\max}^{2}}{1-\kappa} \frac{d\log m}{n}$  and

$$\left\|\beta^{t} - \widehat{\beta}\right\|_{2}^{2} \leq \frac{4}{\alpha_{\ell}}\delta^{2} + \frac{\alpha_{\ell}}{4}\varepsilon_{\text{stat}}^{2} + O\left(\frac{\delta^{2}\varepsilon_{\text{stat}}^{2}}{b_{0}^{2}}\right)$$
(33)

where  $0 < \kappa < 1$  so long as  $\zeta \simeq \lambda_{\max}(A)$  and  $n = \Omega(\kappa(A)M_A^2 d \log m)$ . We now check the conditions on  $\lambda$  in Theorem 2.

First we note that both type of conditions on  $\lambda$  are also required in the present paper in Theorems 3 and 6 where we derive the statistical error bounds. We state in Theorem 15 a deterministic result from Loh and Wainwright (2012) on the statistical error for the corrected linear model that requires that

$$\lambda \ge 2 \|\nabla \mathcal{L}_n(\beta^*)\|_{\max}$$
 and  $\lambda \ge 4b_0 \sqrt{d\tau} \asymp 4R\tau$  for  $\tau := \tau_0 \frac{\log m}{n}$  (34)

as defined in (32) and  $d\tau \leq \frac{\alpha_{\ell}}{32}$  in order to prove the statistical convergence bound at the order of

$$\varepsilon_{\text{stat}}^2 = \left\| \widehat{\beta} - \beta^* \right\|_2^2 \asymp \frac{400}{\alpha_\ell^2} \lambda^2 d,\tag{35}$$

albeit only for the global optimizer of  $\hat{\beta}$  (7) for the corrected linear model. Under suitable conditions on the sample size *n* and the effective rank of matrix *B* to be stated in Theorem 3, we show that for the loss function (9), the RSC and RSM conditions hold under event  $A_0$  (cf. Lemma 14) following the Lower and Upper-RE conditions as derived in Lemma 14,

$$\bar{\alpha}_{\ell} \approx \alpha_{\ell} \asymp \frac{\lambda_{\min}(A)}{2} \quad \alpha_u \asymp \frac{3\lambda_{\max}(A)}{2}, \quad \text{and} \quad \tau(\mathcal{L}_n) \asymp \tau.$$

Compared with the lower bound imposed on  $\lambda$  as in (34) that we use to derive statistical error bounds, the penalty now involves a term  $\frac{\xi}{1-\kappa}$  that crucially depends on the condition number  $\kappa(A)$  in (27); Assuming that  $\zeta \ge \alpha_u$ , then the second condition in (27) on  $\lambda$  implies that

$$\lambda = \Omega(R\tau(\mathcal{L}_n)\kappa(A)) \quad \text{given} \quad \frac{\xi}{1-\kappa} \geq 40\tau(\mathcal{L}_n)\frac{\zeta}{\bar{\alpha}_{\ell}} + 2\tau(\mathcal{L}_n) \asymp \tau\kappa(A), \tag{36}$$

which now depends explicitly on the condition number  $\kappa(A)$  in addition to the radius  $R \simeq b_0 \sqrt{d}$  and the tolerance parameter  $\tau$ . This is expected given that both RSC and RSM conditions are both needed in order to derive the computational convergence bounds, while for the statistical error  $\varepsilon_{\text{stat}}^2$ , we only require the RSC (Lower RE) condition to hold.

**Remarks.** Consider the regression model in (1a) and (1b) with independent random matrices  $X_0, W$  as in (4), and an error vector  $\epsilon \in \mathbb{R}^n$  independent of  $X_0, W$ , with independent entries  $\epsilon_j$  satisfying  $\mathbb{E}\epsilon_j = 0$ and  $\|\epsilon_j\|_{\psi_2} \leq M_{\epsilon}$ . Theorem 11 and its corollaries provide an upper bound on the  $\ell_{\infty}$  norm of the gradient  $\nabla \mathcal{L}_n(\beta^*) = \widehat{\Gamma}\beta^* - \widehat{\gamma}$  of the loss function in the corrected linear model, where  $\widehat{\Gamma}$  and  $\widehat{\gamma}$  are as defined in (6). Let

$$D'_0 = \|B\|_2^{1/2} + a_{\max}^{1/2}, \quad \text{and} \quad D_{\text{oracle}} = 2(\|A\|_2^{1/2} + \|B\|_2^{1/2}).$$
 (37)

Specializing to the case of corrected linear models, we have by Corollary 13, on event  $\mathcal{B}_0$  as defined therein,

$$\|\nabla \mathcal{L}_n(\beta^*)\|_{\infty} = \left\|\widehat{\Gamma}\beta^* - \widehat{\gamma}\right\|_{\infty} \le \psi \sqrt{\frac{\log m}{n}}$$

where  $\psi := C_0 D'_0 K \left( M_{\epsilon} + \tau_B^{+/2} K \|\beta^*\|_2 \right)$  and  $\tau_B^{+/2} = \tau_B^{1/2} + \frac{D_{\text{oracle}}}{\sqrt{m}}$  for  $D'_0, D_{\text{oracle}}$  as defined in (37).

The bound (30) characterizes the excess loss  $\phi(\beta^t) - \phi(\hat{\beta})$  for solving (7) using the composite gradient algorithm; moreover, for any iterate  $\beta^t$  such that (30) holds, the following bound on the optimization error  $\beta^t - \hat{\beta}$  follows immediately:

$$\left\|\beta^{t} - \widehat{\beta}\right\|_{2}^{2} \leq \frac{2}{\bar{\alpha}_{\ell}} \left(\delta^{2} + 4\nu\varepsilon_{\mathsf{stat}}^{2} + \frac{64\tau_{\ell}(\mathcal{L}_{n})\delta^{4}}{\lambda^{2}}\right)$$

where  $\nu = 64d\tau(\mathcal{L}_n)$  and  $4\tau(\mathcal{L}_n)\epsilon^2 = 64\tau(\mathcal{L}_n)\frac{\delta^4}{\lambda^2}$  by definition of  $\epsilon^2$  in view of (35). Finally, we note that Theorem 2 holds for a class of weakly convex penalties as considered in Loh and Wainwright (2015) with suitable adaptation of RSC and parameters and conditions to involve  $\mu$ , following exactly the same sequence of arguments. Notable examples of such weakly convex penalty functions are SCAD (Fan and Li, 2001) and MCP (Zhang, 2010).

The rest of the paper is organized as follows. In Section 3, we present two main results Theorems 3 and 4. In Section 4, we state more precise results which improve upon Theorems 3 and 4; these results are more precise in the sense that our bounds and penalty parameters now take tr(B) the parameter that measures the magnitudes of errors in W into consideration. In Section 5, we show that the RSC and RSM conditions hold for the corrected linear loss function and present our computational convergence bounds with regard to (7) in Theorem 9 and Collary 10. In Section 6, we outline the proof of the main theorems. In particular, In Section 6, we outline the proof for Theorems 3, 4, 6 and 7 in Section 6, 6.3 and 6.5 respectively. In Section 7, we show a deterministic result as well as its application to the random matrix  $\hat{\Gamma} - A$  for  $\hat{\Gamma}$  as in (6) with regards to the upper and Lower RE conditions. The technical details of the proof are collected at the end of the paper. We prove Theorem 3 in Section 10. We prove Theorem 4 in Section 11. We prove Theorem 6 and 7 in Section 12 and Section 13 respectively. We defer the proof of Theorem 2 to Section B. The paper concludes with a discussion of the results in Section 16. We list a set of symbols we use throughout the paper in Table 1. Additional proofs and theoretical results are collected in the Appendix.

### **3** Main results on the statistical error

In this section, we will state our main results in Theorems 3 and 4 where we consider the regression model in (1a) and (1b) with random matrices  $X_0, W \in \mathbb{R}^{n \times m}$  as defined in (4). For the Lasso-type estimator, we are interested in the case where the smallest eigenvalue of the column-wise covariance matrix A does not approach 0 too quickly and the effective rank of the row-wise covariance matrix B is bounded from below (cf. (39)). More precisely, (A2) thus ensures that the Lower-RE condition as in Definition 2.2 is not vacuous. (A3) ensures that (20) holds for some  $s_0 \ge 1$ . Throughout this paper, for the Lasso-type estimator, we will use the expression

$$\tau := \frac{\lambda_{\min}(A) - \alpha}{s_0}, \text{ where } \alpha = \frac{5}{8}\lambda_{\min}(A) \text{ and } s_0 \asymp \frac{4n}{M_A^2 \log m}$$

where  $M_A$  is as defined in (21). Let

$$D_2 = 2(\|A\|_2 + \|B\|_2). \tag{38}$$

**Theorem 3.** (Estimation for the Lasso-type estimator) Consider the regression model in (1a) and (1b) with independent random matrices  $X_0, W$  as in (4), and an error vector  $\epsilon \in \mathbb{R}^n$  independent of  $X_0, W$ , with independent entries  $\epsilon_j$  satisfying  $\mathbb{E}\epsilon_j = 0$  and  $\|\epsilon_j\|_{\psi_2} \leq M_{\epsilon}$ . Set  $n = \Omega(\log m)$ . Suppose  $n \leq (\mathcal{V}/e)m \log m$ , where  $\mathcal{V}$  is a constant which depends on  $\lambda_{\min}(A)$ ,  $\rho_{\max}(s_0, A)$  and  $\operatorname{tr}(B)/n$ . Suppose mis sufficiently large. Suppose (A1), (A2) and (A3) hold. Let  $C_0, c', c_2, c_3 > 0$  be some absolute constants. Suppose that  $\|B\|_F^2 / \|B\|_2^2 \geq \log m$ . Suppose that  $c'K^4 \leq 1$  and

$$r(B) := \frac{\operatorname{tr}(B)}{\|B\|_2} \ge 16c' K^4 \frac{n}{\log m} \log \frac{\mathcal{V}m \log m}{n}$$
(39)

Let  $b_0$ ,  $\phi$  be numbers which satisfy

$$\frac{M_{\epsilon}^2}{K^2 b_0^2} \le \phi \le 1. \tag{40}$$

Assume that the sparsity of  $\beta^*$  satisfies for some  $0 < \phi \leq 1$ 

$$d := |\operatorname{supp}(\beta^*)| \le \frac{c'\phi K^4}{40M_+^2} \frac{n}{\log m} < n/2, \quad \text{where} \quad M_+ = \frac{32C\varpi(s_0+1)}{\lambda_{\min}(A)}$$
(41)

where  $\varpi(s_0 + 1) = \rho_{\max}(s_0 + 1, A) + \tau_B$ .

Let  $\widehat{\beta}$  be an optimal solution to the Lasso-type estimator as in (7) with

$$\lambda \ge 4\psi \sqrt{\frac{\log m}{n}} \quad \text{where} \quad \psi := C_0 D_2 K \left( K \|\beta^*\|_2 + M_\epsilon \right) \tag{42}$$

Then for any d-sparse vectors  $\beta^* \in \mathbb{R}^m$ , such that

$$\phi b_0^2 \le \|\beta^*\|_2^2 \le b_0^2,\tag{43}$$

we have with probability at least  $1 - 4 \exp\left(-\frac{c_3 n}{M_A^2 \log m} \log\left(\frac{\nu m \log m}{n}\right)\right) - 2 \exp\left(-\frac{4c_2 n}{M_A^2 K^4}\right) - 22/m^3$ ,  $\left\|\widehat{\beta} - \beta^*\right\|_2 \leq \frac{20}{\alpha} \lambda \sqrt{d} \text{ and } \left\|\widehat{\beta} - \beta^*\right\|_1 \leq \frac{80}{\alpha} \lambda d.$ 

We give an outline of the proof of Theorem 3 in Section 6.2. We prove Theorem 3 in Section 10. We defer the discussions on conditions appearing Theorem 3 in Section 3.2.

For the Conic Programming estimator, we impose a restricted eigenvalue condition as formulated in Bickel et al. (2009); Rudelson and Zhou (2013) on A and assume that the sparsity of  $\beta^*$  is bounded by  $o(\sqrt{n/\log m})$ . These conditions will be relaxed in Section 4 where we allow  $\tau_B$  to approach 0.

**Theorem 4.** Suppose (A1) holds. Set  $0 < \delta < 1$ . Suppose that  $n < m \ll \exp(n)$  and  $1 \le d_0 < n$ . Let  $\lambda > 0$  be the same parameter as in (8). Suppose that  $||B||_F^2 / ||B||_2^2 \ge \log m$ . Suppose that the sparsity of  $\beta^*$  is bounded by

$$d_0 := |\operatorname{supp}(\beta^*)| \le c_0 \sqrt{n/\log m} \tag{44}$$

for some constant  $c_0 > 0$ . Suppose

$$n \geq \frac{2000dK^4}{\delta^2} \log\left(\frac{60em}{d\delta}\right) \quad where \tag{45}$$

$$d = 2d_0 + 2d_0 a_{\max} \frac{16K^2(2d_0, 3k_0, A^{1/2})(3k_0)^2(3k_0 + 1)}{\delta^2}.$$
 (46)

Consider the regression model in (1a) and (1b) with  $X_0$ , W as in (4) and an error vector  $\epsilon \in \mathbb{R}^n$ , independent of  $X_0$ , W, with independent entries  $\epsilon_j$  satisfying  $\mathbb{E}\epsilon_j = 0$  and  $\|\epsilon_j\|_{\psi_2} \leq M_{\epsilon}$ . Let  $\hat{\beta}$  be an optimal solution to the Conic Programming estimator as in (8) with input  $(\hat{\gamma}, \hat{\Gamma})$  as defined in (6), where  $\hat{tr}(B)$  is as defined in (5). Recall  $\tau_B := tr(B)/n$ . Choose for  $D_2 = 2(\|A\|_2 + \|B\|_2)$  as in (38) and  $D_0 = \sqrt{\tau_B} + a_{\max}^{1/2}$ ,

$$\mu \asymp D_2 K^2 \sqrt{\frac{\log m}{n}} \quad and \quad \omega \asymp D_0 K M_{\epsilon} \sqrt{\frac{\log m}{n}}$$

Then with probability at least  $1 - \frac{c'}{m^2} - 2\exp(-\delta^2 n/2000K^4)$ ,

$$\left\|\widehat{\beta} - \beta^*\right\|_q \le CD_2 K^2 d_0^{1/q} \sqrt{\frac{\log m}{n}} \left(\|\beta^*\|_2 + \frac{M_\epsilon}{K}\right) \tag{47}$$

for  $2 \ge q \ge 1$ . Under the same assumptions, the predictive risk admits the following bounds with the same probability as above,

$$\frac{1}{n} \left\| X(\widehat{\beta} - \beta^*) \right\|_2^2 \le C' D_2^2 K^4 d_0 \frac{\log m}{n} \left( \|\beta^*\|_2 + \frac{M_{\epsilon}}{K} \right)^2$$

where  $c', C_0, C, C' > 0$  are some absolute constants.

We give an outline of the proof of Theorem 4 in Section 6 while leaving the detailed proof in Section 11.

### **3.1** Regarding the $M_A$ constant

Denote by

$$M_A = \frac{64C\varpi(s_0)}{\lambda_{\min}(A)} \asymp \frac{\rho_{\max}(s_0, A) + \tau_B}{\lambda_{\min}(A)}$$

- (A3) ensures that  $M_A$  and  $M_+$  are upper bounded by the condition number of A:  $\kappa(A) := \frac{\lambda_{\max}(A)}{\lambda_{\min}(A)} = O\left(\sqrt{\frac{n}{\log m}}\right)$  given that  $\tau_B := \operatorname{tr}(B)/n = O(\lambda_{\max}(A)).$
- So the condition (41) in Theorem 3 allows d ≍ n/log m in the optimal setting when κ(A) is understood to be a constant as illustrated in our numerical examples in Section 8. As κ(A) increases, then the conservative worst case upper bound on d needs to be adjusted correspondingly. This adjustment is also crucial in order to ensure the composite gradient algorithm to converge in the sense of Theorem 2.
- The condition  $\tau_B = O(\lambda_{\max}(A))$  puts an upper bound on how large the errors in W can be. We do not allow it to overwhelm the signal entirely. When  $\tau_B \to 0$ , we recover the ordinary Lasso-type bound in Bickel et al. (2009), which we elaborate in the next two sections.

Throughout this paper, we assume that  $M_A \simeq M_+$  where recall  $M_+ = \frac{32C\varpi(s_0+1)}{\lambda_{\min}(A)}$ .

### 3.2 Discussions

Throughout our analysis, we set the parameter  $b_0 \ge \|\beta^*\|_2$  and  $d = |\operatorname{supp}(\beta^*)| := |\{j : \beta_j^* \neq 0\}|$  for the Lasso-type estimator. In practice, both  $b_0$  and d are understood to be parameters chosen to provide an upper bound on the  $\ell_2$  norm and the sparsity of the true  $\beta^*$ . The parameter  $0 < \phi < 1$  is a parameter that we use to describe the gap between  $\|\beta^*\|_2^2$  and its upper bound  $b_0^2$ . Denote the Signal-to-noise ratio by

$$S/N := K^2 \|\beta^*\|_2^2/M_{\epsilon}^2$$
 where  $N := M_{\epsilon}^2$  and  $\phi K^2 b_0^2 \le S := K^2 \|\beta^*\|_2^2 \le K^2 b_0^2$ 

The two conditions (40) and (43) on  $b_0$ ,  $\phi$  imply that  $N \le K^2 \phi b_0^2 \le S$ . Notice that this could be restrictive if  $\phi$  is small. We will show in Section 6.2 that condition (40) is not needed in order for the error bounds in terms of the  $\ell_p$ , p = 1, 2 norm of  $\hat{\beta} - \beta^*$ , as stated in the Theorem 3 to hold. It was indeed introduced so as to further simplify the expression for the condition on d as shown in (41). Therefore we provide slightly more general conditions on d in (82) in Lemma 16, where (40) is not required. We introduce the parameter  $\phi$  so that the conditions on d depend on  $\phi$  and  $b_0^2$  rather than the true signal  $\|\beta^*\|_2$  (cf. Proof of Lemmas 16 and 17). It will also become clear in the sequel from the proof of Lemma 16 (cf. (151)) that we could use  $\|\beta^*\|_2$  rather than its the lower bound  $b_0^2\phi$  in the expression for d. However, we choose to state the condition on d as in Theorem 3 for clarity of our exposition. See also Theorem 6 and Lemma 17.

In particular, we prove that Theorem 3 holds with  $N = M_{\epsilon}^2$  and  $\underline{S} = \phi K^2 b_0^2$  in arbitrary orders, so long as condition (39) and (41) or (82) hold. For both cases, we require that  $\lambda \simeq (||A||_2 + ||B||_2)K\sqrt{S + N}\sqrt{\frac{\log m}{n}}$  as expressed in (42). That is, when either the noise level  $M_{\epsilon}$  or the signal strength  $K ||\beta^*||$  increases, we need to increase  $\lambda$  correspondingly; moreover, when N dominates the signal  $K^2 ||\beta^*||_2^2$ , we have for  $d \simeq \frac{1}{M_A^2} \frac{n}{\log m}$  as in (41),

$$\left\|\widehat{\beta} - \beta^*\right\|_2 / \left\|\beta^*\right\|_2 = O_P\left(D_2 K^2 \sqrt{\frac{\mathsf{N}}{\mathsf{S}}} \frac{1}{\varpi(s_0 + 1)}\right)$$

which eventually becomes a vacuous bound when  $N \gg S$ . This bound appears a bit crude as it does not entirely discriminate between the noise, measurement error and the signal strength; We further elaborate on the relationships among these three elements in Section 4. We will present an improved bound in Theorem 6.

1. The choice of  $\lambda$  for the Lasso estimator and parameters  $\mu, \omega$  for the DS-type estimator satisfy

$$\lambda \asymp \mu \|\beta^*\|_2 + \omega.$$

This relationship is made clear through Theorem 15 regarding the Lasso-type estimator, which follows from Theorem 1 by Loh and Wainwright (2012), and Lemmas 18 and 21 for the Conic programming estimator. The penalty parameter  $\lambda$  is chosen to bound  $\|\hat{\gamma} - \hat{\Gamma}\beta^*\|_{\infty}$  from above, which is in turn bounded in Theorem 11. See Corollaries 12 and 13, which are the key results in proving Theorems 3, 4, 6, and 7.

2. Throughout our analysis of Theorems 3 and 4, our error bounds are stated in a way assuming the errors in W are sufficiently large in the sense that these bounds are optimal only when  $\tau_B$  is bounded from below by some absolute constant. For example, when  $||B||_2$  is bounded away from 0, the lower bound on the effective rank  $r(B) = \operatorname{tr}(B)/||B||_2$  implies that  $\tau_B$  must also be bounded away from 0. More precisely, by the condition on the effective rank as in (39), we have

$$\tau_B = \frac{\operatorname{tr}(B)}{n} \geq 16c' K^4 \frac{\|B\|_2}{\log m} \log \frac{\mathcal{V}m \log m}{n} \quad \text{where} \quad \mathcal{V} = 3e M_A^3/2.$$

Later, we will state our results with  $\tau_B = \operatorname{tr}(B)/n > 0$  being explicitly included in our error bounds as well as the penalization parameters and sparsity constraints.

- 3. In view of the main Theorems 3 and 4, at this point, we do not really think one estimator is preferable to the other. While the rates we obtain for both estimators are at the same order for q = 1, 2, the conditions under which these rates are obtained are somewhat different. In Theorem 4, we only require that RE(2d<sub>0</sub>, 3k<sub>0</sub>, A<sup>1/2</sup>) holds for k<sub>0</sub> = 1+λ where λ ≈ 1, while in Theorem 3 we needed the minimal eigenvalue of A to be bounded from below, namely, we need to assume that (A2) λ<sub>min</sub>(A) > 0. As mentioned earlier, (A2) ensures that the Lower-RE condition as in Definition 2.2 is not vacuous while (A3) ensures that (20) holds for some s<sub>0</sub> ≥ 1. Th condition (39) on the effective rank of the row-wise covariance matrix B is also needed to establish the Lower and Upper RE conditions in Lemma 14 for the Lasso-type estimator. Moreover, for the sparsity parameter d<sub>0</sub> in (44), we show in Lemma 34 that (A2) is a sufficient condition for a type of RE(2d<sub>0</sub>, 3k<sub>0</sub>) condition to hold on non positive definite Γ as defined in (6). See also Theorem 25.
- 4. In some sense, the assumptions in Theorem 3 appear to be slightly stronger, while at the same time yielding correspondingly stronger results in the following sense: Lasso estimator allows large values of sparsity, while Conic-programming estimator conceptually is more adaptive by not fixing an upper bound on ||β<sup>\*</sup>||<sub>2</sub> a priori, the cost of which seems to be a more stringent upper bound on the sparsity level. The lasso-type procedure can recover a sparse model using O(log m) number of measurements per nonzero component despite the measurement error in X and the stochastic noise ε while the Dantzig selector-type allows only d ≍ √n/log m to achieve the error rate at the same order as the Lasso-type estimator.
- 5. We note that following Theorem 2 as in Belloni et al. (2014), one can show that without the relatively restrictive sparsity condition (44), a bound similar to that in (47) holds, however with  $\|\beta^*\|_2$  being replaced by  $\|\beta^*\|_1$ , so long as the sample size satisfies the condition as in (55). However, we show in Theorem 7 in Section 6.5 that this restriction on the sparsity can be relaxed for the Conic programming estimator (8), when we make a different choice for the parameter  $\mu$  based on a more refined analysis.

Results similar to Theorems 3 and 4 have been derived in Loh and Wainwright (2012); Belloni et al. (2014), however, under different assumptions on the distribution of the noise matrix W. When W is a random matrix with i.i.d. subgaussian noise, our results in Theorems 3 and 4 will essentially recover the results in Loh and Wainwright (2012) and Belloni et al. (2014). We compare with their results in Section 4 in case  $B = \tau_B I$  after we present our improved bounds in Theorems 6 and 7. We refer to the paper of Belloni et al. (2014) for a concise summary of these and some earlier results.

Finally, one reviewer asked about the dependence of the tuning parameter on properties of A and B, namely parameters  $D_0 = \sqrt{\tau_B} + a_{\text{max}}^{1/2}$ ,  $D'_0 = ||B||_2^{1/2} + a_{\text{max}}^{1/2}$  and  $D_2 = ||A||_2 + ||B||_2$ . Before we leave this section, we first state Lemma 5 which provides a sharp bound on estimating  $\hat{\tau}_B$  using (5), which provides a natural plug-in estimate for parameters such as  $D_0$  that involve  $\tau_B$ .

**Lemma 5.** Let  $m \ge 2$ . Let X be defined as in (4) and  $\hat{\tau}_B$  be as defined in (5). Denote by  $\tau_B = \operatorname{tr}(B)/n$ and  $\tau_A = \operatorname{tr}(A)/m$ . Suppose that  $n \lor (r(A)r(B)) > \log m$ . Denote by  $\mathcal{B}_6$  the event such that

$$|\hat{\tau}_B - \tau_B| \le 2C_0 K^2 \sqrt{\frac{\log m}{mn}} \left(\frac{\|A\|_F}{\sqrt{m}} + \frac{\|B\|_F}{\sqrt{n}}\right) =: D_1 r_{m,m}$$

where  $D_1 = \frac{\|A\|_F}{\sqrt{m}} + \frac{\|B\|_F}{\sqrt{n}}$  and  $r_{m,m} = 2C_0K^2\sqrt{\frac{\log m}{mn}}$ . Then  $\mathbb{P}(\mathcal{B}_6) \ge 1 - \frac{3}{m^3}$ . If we replace  $\sqrt{\log m}$ 

with log *m* in the definition of event  $\mathcal{B}_6$ , then we can drop the condition on *n* or  $r(A)r(B) = \frac{\operatorname{tr}(A)}{\|A\|_2} \frac{\operatorname{tr}(B)}{\|B\|_2}$  to achieve the same bound on event  $\mathcal{B}_6$ .

We prove Lemma 5 in Section C.1. Lemma 5 provides the powerful technical insight and one of the key ingredients leading to the tight analysis in Theorems 6 and 7 for the Lasso-type estimator (7) as well as the Conic programming estimator (8).

In an earlier version of the present work by the same authors Rudelson and Zhou (2015), we presented the rate of convergence for using the corrected gram matrix  $\hat{B} := \frac{1}{m}XX^T - \frac{\operatorname{tr}(A)}{m}I_m$  to estimate B and proved isometry properties in the operator norm once the effective rank of A is sufficiently large compared to n; one can then use such estimated  $\hat{B}$  and its operator norm in  $D_2$  and  $D'_0$ , See Theorem 21 and Corollary 22 therein. As mentioned, we use the estimated  $\hat{\tau}_B$  (cf. Lemma 5) in  $D_0$ . The dependency on A,  $\|\beta^*\|_2$  and  $\epsilon$  are known problems in the lasso and corrected lasso literature; see Bickel et al. (2009); Loh and Wainwright (2012). For example, the RE condition as stated in Definition 2.1 and its subgaussian concentration properties as shown Rudelson and Zhou (2013), which have been widely used in the literature, clearly depend on unknown parameter  $a_{\text{max}}$  related to covariance matrix A. See Theorem 26 in the present paper. In Section 4, we present theory where the dependency on  $\|A\|_2$  becomes externely mild.

# **4** Improved bounds when the measurement errors are small

Although the conclusion of Theorems 3 and 4 apply to cases when  $||B||_2 \rightarrow 0$ , the error bounds are not as tight as the bounds we are about to derive in this section. Indeed, we used more crude approximations on the error bounds in terms of estimating  $\|\hat{\gamma} - \hat{\Gamma}\beta^*\|_{\infty}$  for the sake of reducing the amount of unknown parameters we need to consider. The bounds we derive in this section take the magnitudes of the measurement errors in W into consideration. As such, we allow the error bounds to depend on the parameter  $\tau_B$ explicitly, which become tighter as  $\tau_B$  becomes smaller. For the extreme case when  $\tau_B$  approaches 0, one hopes to recover a bound close to the regular Lasso or the Dantzig selector as the effect of the noise on the procedure should become negligible. We show in Theorems 6 and 7 that this is indeed the case. Denote by

$$\tau_B^{+/2} := \sqrt{\tau_B} + \frac{D_{\text{oracle}}}{\sqrt{m}}$$
 where  $D_{\text{oracle}} = 2(||A||_2^{1/2} + ||B||_2^{1/2})$ , and  $D_0 = \sqrt{\tau_B} + a_{\max}^{1/2}$ .(48)

We first state a more refined result for the Lasso-type estimator, for which we now only require that

$$\lambda \asymp (a_{\max}^{1/2} + \|B\|_2^{1/2}) K \sqrt{\mathsf{N} + \tau_B \mathsf{S}} \sqrt{\frac{\log m}{n}}.$$

That is, we replace  $\sqrt{N + S}$  in  $\lambda$  (42) now with  $\sqrt{N + \tau_B S}$  which leads to significant improvement on the rates of convergence for estimating  $\beta^*$  when  $\tau_B \to 0$ . More precisely,

Theorem 6. Suppose all conditions in Theorem 3 hold, except that we drop (40) and replace (42) with

$$\lambda \ge 4\psi \sqrt{\frac{\log m}{n}} \quad \text{where} \quad \psi := C_0 D_0' K \left( M_\epsilon + \tau_B^{+/2} K \|\beta^*\|_2 \right) \tag{49}$$

where  $D'_0$  and  $\tau_B^{+/2}$  are defined in (37) and (48) respectively and  $\tau_B^+ := (\tau_B^{+/2})^2$ . Let  $c', \phi, b_0, M_{\epsilon}$ , K and

 $M_+$  be as defined in Theorem 3. Suppose that for  $0 < \phi \le 1$  and  $C_A := \frac{1}{160M_+^2}$ ,

$$d := |\operatorname{supp}(\beta^*)| \le C_A \frac{n}{\log m} \left\{ c' c'' D_{\phi} \wedge 8 \right\} =: \bar{d}_0 \quad where$$

$$\tag{50}$$

$$c'' = \frac{\|B\|_2 + a_{\max}}{\varpi(s_0 + 1)^2} \quad and \quad D_{\phi} = \frac{K^2 M_{\epsilon}^2}{b_0^2} + \tau_B^+ K^4 \phi.$$
(51)

Then for any d-sparse vectors  $\beta^* \in \mathbb{R}^m$ , such that  $\phi b_0^2 \leq \|\beta^*\|_2^2 \leq b_0^2$ , we have with probability at least  $1 - 4 \exp\left(-\frac{c_3 n}{M_A^2 \log m} \log\left(\frac{\mathcal{V}m \log m}{n}\right)\right) - 2 \exp\left(-\frac{4c_2 n}{M_A^2 K^4}\right) - 22/m^3$ ,

$$\left\|\widehat{\beta} - \beta^*\right\|_2 \le \frac{20}{\alpha} \lambda \sqrt{d} \quad and \quad \left\|\widehat{\beta} - \beta^*\right\|_1 \le \frac{80}{\alpha} \lambda d.$$
(52)

We give an outline for the proof of Theorem 6 in Section 6.3, and show the actual proof in Section 12.

We next state in Theorem 7 an improved bound for the Conic programming estimator (8), which dramatically improves upon Theorem 4 when  $\tau_B$  is small, where an "oracle" rate for estimating  $\beta^*$  with the Conic programming estimator  $\hat{\beta}$  (8) is defined and the predictive error  $||Xv||_2^2$  when  $\tau_B = o(1)$  is derived.

Let  $C_0$  satisfy (152) for c as defined in Theorem 31. Throughout the rest of the paper, we denote by:

$$\rho_n = C_0 K \sqrt{\frac{\log m}{n}} \quad \text{and} \quad r_{m,m} = 2C_0 K^2 \sqrt{\frac{\log m}{mn}}.$$
(53)

**Theorem 7.** Let  $D_0 = \sqrt{\tau_B} + a_{\max}^{1/2}$ , and  $D'_0$ ,  $D_{\text{oracle}}$  be as defined in (37). Let  $C_6 \ge D_{\text{oracle}}$ . Let  $\rho_n$  and  $r_{m,m}$  as defined in (53). Suppose all conditions in Theorem 4 hold, except that we replace the condition on d as in (44) with the following.

Suppose that the sample size n and the size of the support of  $\beta^*$  satisfy the following requirements:

$$d_0 = O\left(\tau_B^- \sqrt{\frac{n}{\log m}}\right) \quad where \ \ \tau_B^- \le \frac{1}{\tau_B^{1/2} + 2C_6 r_{m,m}^{1/2}} \tag{54}$$

and 
$$n \geq \frac{2000dK^4}{\delta^2} \log\left(\frac{60em}{d\delta}\right)$$
 where (55)

$$d = 2d_0 + 2d_0 a_{\max} \frac{16K^2(2d_0, 3k_0, A^{1/2})(3k_0)^2(3k_0 + 1)}{\delta^2}.$$
 (56)

Let  $\hat{\beta}$  be an optimal solution to the Conic Programming estimator as in (8) with input  $(\hat{\gamma}, \hat{\Gamma})$  as defined in (6), where  $\hat{tr}(B)$  is as defined in (5). Suppose for  $D_0 = \sqrt{\tau_B} + \sqrt{a_{\max}}$ ,

$$\omega \simeq D_0 M_{\epsilon} \rho_n \quad and \quad \mu \simeq D'_0 \tilde{\tau}_B^{1/2} K \rho_n, \quad where \quad \tilde{\tau}_B^{1/2} := \tilde{\tau}_B^{1/2} + C_6 r_{m,m}^{1/2}.$$
(57)

Then with probability at least  $1 - \frac{c''}{m^2} - 2\exp(-\delta^2 n/2000K^4)$ , for  $\tau_B^{\dagger/2} = (\tau_B^{1/2} + \frac{3}{2}C_6r_{m,m}^{1/2})$ 

$$\left\|\widehat{\beta} - \beta^*\right\|_q \le C' D_0' K^2 d_0^{1/q} \sqrt{\frac{\log m}{n}} \left(\tau_B^{\dagger/2} \left\|\beta^*\right\|_2 + \frac{M_\epsilon}{K}\right)$$
(58)

where  $2 \ge q \ge 1$ ; Under the same assumptions, the predictive risk admits the following bound

$$\frac{1}{n} \left\| X(\widehat{\beta} - \beta^*) \right\|_2^2 \le C''(\|B\|_2 + a_{\max}) K^2 d_0 \frac{\log m}{n} \left( \tau_B^{\ddagger} K^2 \|\beta^*\|_2^2 + M_{\epsilon}^2 \right)$$

with the same probability as above, where c'', C', C'' > 0 are some absolute constants, and  $\tau_B^{\ddagger} \simeq 2\tau_B + 3C_6^2 r_{m,m}$ .

We give an outline for the proof of Theorem 7 in Section 6.5, and show the actual proof in Section 13.

### 4.1 Oracle results on the Lasso-type estimator

We now discuss the improvement being made in Theorem 6 and Theorem 7.

The Signal-to-noise ratio. Let us redefine the Signal-to-noise ratio by

$$\begin{aligned} \mathsf{S/M} &:= \quad \frac{K^2 \, \|\beta^*\|_2^2}{\tau_B^+ K^2 \, \|\beta^*\|_2^2 + M_\epsilon^2} \quad \text{where} \\ \mathsf{S} &:= \quad K^2 \, \|\beta^*\|_2^2 \quad \text{and} \quad \mathsf{M} := M_\epsilon^2 + \tau_B^+ K^2 \, \|\beta^*\|_2^2 \end{aligned}$$

When either the noise level  $M_{\epsilon}$  or the measurement error strength in terms of  $\tau_B^{+/2} K \|\beta^*\|_2$  increases, we need to increase the penalty parameter  $\lambda$  correspondingly; moreover, when  $d \approx \frac{1}{M_A^2} \frac{n}{\log m}$ , we have

$$\frac{\left\|\widehat{\beta} - \beta^*\right\|_2}{\left\|\beta^*\right\|_2} = O_P\left(D_0'K^2\sqrt{\frac{\mathsf{M}}{\mathsf{S}}}\frac{1}{\varpi(s_0+1)}\right),$$

which eventually becomes a vacuous bound when  $M \gg S$ . Finally, suppose  $B = \sigma_w^2 I$ , we have  $||B||_2^{1/2} = \sigma_w$  and  $\tau_B = \sigma_w^2$ . In this setting, we recover essentially the same  $\ell_2$  error bound as that in Corollary 1 of Loh and Wainwright (2012) in case  $||\beta^*||_2 \approx 1$ , as we have on event  $\mathcal{A}_0 \cap \mathcal{B}_0$ ,

$$\left\|\widehat{\beta} - \beta^*\right\|_2 \le \frac{C(\sigma_w + a_{\max}^{1/2})}{\lambda_{\min}(A)} \sqrt{\sigma_\epsilon^2 + \sigma_w^2 \left\|\beta^*\right\|_2^2} \sqrt{\frac{d\log m}{n}}$$
(59)

where  $\sigma_{\epsilon}^2 \simeq M_{\epsilon}^2$  and  $K^2 \simeq 1$ . However, when  $\|\beta^*\|_2 = \Omega(1)$ , our statistical precision appears to be sharper as we allow the term  $\|\beta^*\|_2$  to be entirely gone from the RHS when  $\sigma_w \to 0$  and hence recover the regular lasso rate of convergence.

The penalization parameter. We focus now on the penalization parameter  $\lambda$  in (7). The effective rank condition in (39) implies that for  $n = O(m \log m)$ 

$$||B||_2 \le \frac{\tau_B}{16c'K^4} \frac{\log m}{\log(3eM_A^3/2) + \log(m\log m) - \log n} \le C_B \tau_B \log m$$
(60)

where  $C_B = \frac{1}{16c'K^4 \log(3eM_A^3/2)}$  given that  $\log(m \log m) - \log n > 0$ . This bound is very crude given that in practice, we focus on cases where  $n \ll m \log m$ . Note that under (A1) (A2) and (A3), we have for  $n = O(m \log m)$ ,

$$\tau_B^+ \asymp \tau_B + \frac{\|A\|_2 + \|B\|_2}{m} \le \tau_B + \frac{1}{m} (\kappa(A)\lambda_{\min}(A) + C_B\tau_B\log m) \asymp \tau_B + O\left(\frac{\lambda_{\min}(A)}{\sqrt{m}}\right)$$

Without knowing  $\tau_B$ , we will use  $\hat{\tau}_B = \hat{tr}(B)/n$  for  $\hat{tr}(B)$  as defined in (5). Notice that we know neither  $D'_0$  nor  $D_{\text{oracle}}$  in the definition of  $\lambda$ , where  $D^2_{\text{oracle}} \asymp D_2$ ; Indeed,

$$2D_2 \le D_{\text{oracle}}^2 \le 4D_2.$$

However, assuming that we normalize the column norms of design matrix X to be roughly at the same scale, we have for  $\tau_B = O(1)$  and m sufficiently large,

$$D_0' \asymp 1 \quad \text{while} \quad D_{\text{oracle}}/\sqrt{m} = o(1) \quad \text{in case} \quad \|A\|_2 \,, \|B\|_2 \leq M$$

for some large enough constant M. In summary, compared to Theorem 3, in  $\psi$ , we replace  $D_2 = 2(||A||_2 + ||B||_2)$  with  $D'_0 := ||B||_2^{1/2} + a_{\max}^{1/2}$  so that the dependency on  $||A||_2$  becomes much weaker. As mentioned in Section 3.2, we may use the plug-in estimate  $||\hat{B}||_2$  in  $D'_0$ , where  $\hat{B}$  is the corrected gram matrix  $\frac{1}{m}XX^T - \frac{\operatorname{tr}(A)}{m}I_m$ . Finally, the concentration of measure bound for the estimator  $\hat{\tau}_B$  as in (5) is stated in Lemma 5, which assures that  $\hat{\tau}_B$  is indeed a good proxy for  $\tau_B$  (cf. Lemma 22).

The sparsity parameter. The condition on d (and  $D_{\phi}$ ) for the Lasso estimator as defined in (50) suggests that as  $\tau_B \to 0$ , and thus  $\tau_B^+ \to 0$ , the constraint on the sparsity parameter d becomes slightly more stringent when  $K^2 M_{\epsilon}^2/b_0^2 \approx 1$  and much more restrictive when  $K^2 M_{\epsilon}^2/b_0^2 = o(1)$ . Moreover, suppose we require

$$M_{\epsilon}^{2} = \Omega(\tau_{B}^{+}K^{2} \|\beta^{*}\|_{2}^{2})$$

that is, the stochastic error  $\epsilon$  in the response variable y as in (1a) does not converge to 0 as quickly as the measurement error W in (1b) does, then the sparsity constraint becomes essentially unchanged as  $\tau_B^+ \to 0$ .

Case 1. Analogous to (41), when  $M_{\epsilon}^2 \leq \tau_B^+ \phi K^2 b_0^2$ , we could represent the condition on d as follows:

$$d \leq C_A c' c'' \tau_B^+ K^4 \phi \frac{n}{\log m} \leq C_A c' c'' D_\phi \frac{n}{\log m}$$

where which is sufficient for (50) to hold for  $\tau_B \to 0$ ; Indeed, by assumption that  $c'K^4 \leq 1$  and  $M_{\epsilon}^2 \leq \tau_B^+ \phi K^2 b_0^2$ , we have

$$8 > 2c'K^4\tau_B^+\phi \ge c'D_\phi \asymp c'\tau_B^+K^4\phi.$$

Hence, for  $c'\tau_B^+K^4 \leq 1$ , we have

$$d \leq C_A(c'c''\tau_B^+ K^4 \phi \wedge 8) \frac{n}{\log m} \approx C_A c''(c'\tau_B^+ K^4 \phi \wedge 8) \frac{n}{\log m} \leq C_A c''c' D_\phi \frac{n}{\log m}$$

This condition, however, seems to be unnecessarily strong, when  $\tau_B \to 0$  (and  $M_{\epsilon} \to 0$  simultaneously). We focus on the following case in the present work.

Case 2. Suppose  $\tau_B \to 0$  and  $M_{\epsilon} = \Omega(\tau_B^{+/2} K \|\beta^*\|_2)$ . In this case, essentially, we require that

$$d \leq \frac{c_0 \lambda_{\min}^2(A)}{\varpi^2(s_0 + 1)} \frac{n}{\log m} \left\{ \frac{c' c'' K^2 M_{\epsilon}^2}{b_0^2} \wedge 1 \right\} \quad \text{where} \quad D_{\phi} \asymp \frac{K^2 M_{\epsilon}^2}{b_0^2} \tag{61}$$
  
given that  $\tau_B^+ K^4 \phi \leq \frac{\tau_B^+ K^4 \|\beta^*\|_2^2}{b_0^2} \ll \frac{K^2 M_{\epsilon}^2}{b_0^2}$ 

where  $c_0, c'$  are absolute constants and  $c'' := \frac{\|B\|_2 + a_{\max}}{\varpi^2(s_0+1)} \approx 1$  where  $\varpi(s_0+1) = \rho_{\max}(s_0+1, A) + \tau_B$ . Hence, when the stochastic error  $\epsilon$  in the response variable y as in (1a) does not converge to 0 as quickly as the measurement error W in (1b) does, then the sparsity constraint becomes essentially unchanged as  $\tau_B^+ \to 0$ . For both cases, it is clear that sample size needs to satisfy

$$n = \widetilde{\Omega} \left( d \log m \frac{(\rho_{\max}(s_0 + 1, A) + \tau_B)^4}{\lambda_{\min}(A)^2 (\|B\|_2 + a_{\max})} \right)$$
(62)

where  $\widetilde{\Omega}(\cdot)$  notation hides parameters  $K, M_{\epsilon}, \phi$  and  $b_0$ , which we treat as absolute constants that do not change as  $\tau_B \to 0$ . These tradeoffs are somehow different from the behavior of the Conic programming estimator (cf (63)). We will provide a more detailed analysis in Sections 6.1 and 6.3.

### 4.2 Oracle results on the Conic programming estimator

In order to exploit the oracle bound as stated in Theorem 11 regarding  $\|\widehat{\gamma} - \widehat{\Gamma}\beta^*\|_{\infty}$ , we need to know the noise level  $\tau_B := \operatorname{tr}(B)/n$  in W and then we can set for  $D_0 = \sqrt{\tau_B} + \sqrt{a_{\max}}$ ,

$$\mu \simeq D_0'(\tau_B^{1/2} + \frac{D_{\text{oracle}}}{\sqrt{m}})K\rho_n$$
 while retaining  $\omega \simeq D_0 M_\epsilon \rho_n$ , where recall  $\rho_n = C_0 K \sqrt{\frac{\log m}{n}}$ .

This will in turn lead to improved bounds in Theorems 6 and 7.

The penalization parameter. Without knowing the parameter  $\tau_B$ , we rely on the estimate from  $\hat{\tau}_B$  as in (5), as discussed in Section 3. For a chosen parameter  $C_6 \simeq D_{\text{oracle}}$ , we use  $\hat{\tau}_B^{1/2} + C_6 r_{m,m}^{1/2}$  to replace  $\tau_B^{+/2} := \tau_B^{1/2} + D_{\text{oracle}}/\sqrt{m}$  and set

$$\mu \simeq C_0 D'_0 K^2 (\hat{\tau}_B^{1/2} + D_{\text{oracle}} r_{m,m}^{1/2}) \sqrt{\frac{\log m}{n}}$$

in view of Corollary 13 where an improved error bound over  $\|\hat{\gamma} - \hat{\Gamma}\beta^*\|_{\infty}$  is stated. Without knowing  $D_{\text{oracle}}$ , we could replace it with an upper bound; for example, assuming that  $D_{\text{oracle}}^2 \asymp \|A\|_2 + \|B\|_2 = O\left(\sqrt{\frac{n}{\log m}}\right)$ , we could set

$$\mu \asymp C_0 D'_0 K^2 (\hat{\tau}_B^{1/2} + O(m^{-1/4})) \sqrt{\frac{\log m}{n}}.$$

The sparsity parameter. Roughly speaking, one can think of  $d_0$  being bounded as follows for the Conic programming estimator (8):

$$d_0 = O\left(\tau_B^- \sqrt{\frac{n}{\log m}} \bigwedge \frac{n}{\log(m/d_0)}\right) \quad \text{where } \tau_B^- \asymp \tau_B^{-1/2} \tag{63}$$

That is, when  $\tau_B$  decreases, we allow larger values of  $d_0$ ; however, when  $\tau_B \to 0$ , the sparsity level of  $d = O(n/\log(m/d))$  starts to dominate, which enables the Conic Programming estimator to achieve results similar to the Dantzig Selector when the design matrix  $X_0$  is a subgaussian random matrix satisfying the Restricted Eigenvalue conditions; See for example Candès and Tao (2007); Bickel et al. (2009); Rudelson and Zhou (2013). In particular, when  $\tau_B \to 0$ , Theorem 7 allows us to recover a rate close that of the Dantzig selector with an exact recovery if  $\tau_B = 0$  is known a priori; see Section 16. Moreover the constraint (44) on the sparsity parameter  $d_0$  appearing in Theorem 4 can now be relaxed as in (54). In summary, our results in Theorem 7 are stronger than those in Belloni et al. (2014) (cf. Corollary 1) as their rates as stated therein are at the same order as ours in Theorem 4. We illustrate this dependency on  $\tau_B$  in Section 8 with numerical examples, where we clearly show an advantage by taking the noise level into consideration when choosing the penalty parameters for both the Lasso and the Conic programming estimators.

# 5 Optimization error on the gradient descent algorithm

We now present our computational convergence bounds. First we present Lemma 8 regarding the RSC and RSM conditions on the loss function (7). Lemma 8 follows from Lemma 14 immediately.

**Lemma 8.** Suppose all conditions as stated in Theorem 3 hold. Suppose event  $A_0$  holds. Then (22) and (23) holds with  $\alpha_{\ell} = \frac{5}{8} \lambda_{\min}(A)$ ,  $\alpha_u = \frac{11}{8} \lambda_{\max}(A)$ ,

$$\tau_{\ell}(\mathcal{L}_n) := \tau_0 \frac{\log m}{n} \quad and \quad \tau_u(\mathcal{L}_n) := \tau_0 \frac{\log m}{n} \quad and \quad \tau_0 \asymp \frac{400C^2 \varpi (s_0 + 1)^2}{\lambda_{\min}(A)}.$$
(64)

**Theorem 9.** Suppose all conditions in Theorem 6 hold and let  $\psi$  be defined therein. Let  $g(\beta) = \frac{1}{\lambda}\rho_{\lambda}(\beta)$ where  $\rho_{\lambda}(\beta) = \lambda \|\beta\|_{1}$ . Consider the optimization program (10) for a radius R such that  $\beta^{*}$  is feasible and a regularization parameter chosen such that

$$\lambda \geq \left(\frac{16R\xi}{1-\kappa}\right) \bigvee \left(12\psi\sqrt{\frac{\log m}{n}}\right)$$
(65)

Suppose that the step size parameter  $\zeta \ge \alpha_u \asymp \frac{3}{2}\lambda_{\max}(A)$ . Suppose that the sparsity parameter and sample size further satisfy the following relationship:

$$d < \frac{n}{512\tau_0 \log m} \left( \frac{\lambda_{\min}(A)^2}{12\lambda_{\max}(A)} \bigwedge \frac{(\alpha_\ell)^2}{5\zeta} \right) =: \bar{d}$$
(66)

Then on event  $A_0 \cap B_0$ , the conclusion in Theorem 2 hold, where

$$\mathbb{P}\left(\mathcal{A}_0 \cap \mathcal{B}_0\right) \ge 1 - 4\exp\left(-\frac{c_3n}{M_A^2\log m}\log\left(\frac{\mathcal{V}m\log m}{n}\right)\right) - 2\exp\left(-\frac{4c_2n}{M_A^2K^4}\right) - 22/m^3.$$

**Corollary 10.** Suppose all conditions as stated in Theorem 9 hold and event  $A_0 \cap B_0$  defined therein holds. Consider for some constant  $M \leq 400\tau_0$  and  $\bar{\delta}^2$  as defined in Theorem 2,

$$\delta^2 \simeq \frac{c\varepsilon_{\text{stat}}^2}{1-\kappa} \frac{d\log m}{n} =: \bar{\delta}^2 \quad and \quad \delta^2 \le M\bar{\delta}^2 \le 400\tau_0\bar{\delta}^2$$

Then for all  $t \ge T^*(\delta)$  as in (29), and  $R = \Omega(b_0\sqrt{d})$ ,

$$\left\|\beta^{t} - \widehat{\beta}\right\|_{2}^{2} \leq \frac{3}{\alpha_{\ell}}\delta^{2} + \frac{\alpha_{\ell}}{4}\varepsilon_{\text{stat}}^{2} + O\left(\frac{\delta^{2}\varepsilon_{\text{stat}}^{2}}{b_{0}^{2}}\right);$$
(67)

Finally, suppose we fix for  $M_{+} = \frac{32C\varpi(s_{0}+1)}{\lambda_{\min}(A)}$ 

$$R \asymp \sqrt{\bar{d}}b_0 \asymp \frac{b_0}{20M_+\sqrt{6\kappa(A)}}\sqrt{\frac{n}{\log m}}$$

in view of the upper bound  $\overline{d}$  (66); Then for all  $t \ge T^*(\delta)$  as in (29),

$$\left\|\beta^{t} - \widehat{\beta}\right\|_{2}^{2} \leq \frac{3}{\alpha_{\ell}}\delta^{2} + \frac{\alpha_{\ell}}{4}\varepsilon_{\text{stat}}^{2} + \frac{2}{\alpha_{\ell}}\frac{\delta^{4}}{b_{0}^{2}\|A\|_{2}}$$
(68)

We prove Theorem 9 and Corollary 10 in Section 14.

### 5.1 Discussions

Assume that  $\zeta \ge \alpha_u \ge \bar{\alpha}_\ell$ . In addition, suppose that the radius  $R \asymp b_0 \sqrt{d}$  as we set in (7). Let  $\bar{d}_0 \le \frac{n}{160M_+^2 \log m}$  be as defined in (50) where recall that we require the following condition on d:

$$d \leq C_A \{ c'C_{\phi} \land 8 \} \frac{n}{\log m} =: \bar{d}_0 \text{ where } C_{\phi} = \frac{\|B\|_2 + a_{\max}}{\varpi (s_0 + 1)^2} D_{\phi}$$
  
where  $C_A = \frac{1}{160M_+^2}$  and  $b_0^2 \geq \|\beta^*\|_2^2 \geq \phi b_0^2$ .

Then by the proof of Lemma 17, we have for  $\psi$  (49) as defined in Theorem 6,

$$b_0\sqrt{\overline{d_0}} \le \frac{5s_0}{3\alpha}\sqrt{\frac{\log m}{n}}\psi =: \frac{\psi}{\tau}\sqrt{\frac{\log m}{n}} \quad \text{where} \quad \tau = \frac{3\alpha}{5s_0}.$$
 (69)

In contrast, under (66), the following upper bound holds on d, is slightly more restrictive in the sense that the maximum level of sparsity allowed on  $\beta^*$  has decreased by a factor proportional to  $\kappa(A)$  compared to the upper bound  $\bar{d}_0$  (50) in Theorem 6:  $|\operatorname{supp}(\beta^*)| \leq \bar{d}$  where for  $C_A = \frac{1}{160M_{\perp}^2}$ ,

$$\bar{d} \approx \frac{n\lambda_{\min}(A)^2}{1024C^2\varpi(s_0+1)^2\log m} \frac{1}{2400\kappa(A)} \approx C_A \frac{n}{\log m} \left(\frac{\lambda_{\min}(A)}{15\lambda_{\max}(A)}\right) \approx \bar{d}_0 \frac{1}{\kappa(A)}.$$
 (70)

To consider the general cases as stated in Theorem 6, we consider the ideal case when set  $\zeta = \alpha_u = \frac{11}{8}\lambda_{\max}(A)$  such that  $\frac{\zeta}{\bar{\alpha}_{\ell}} \approx \alpha_u/(\frac{59}{60}\alpha_{\ell}) \asymp \kappa(A)$  where  $\alpha_{\ell} = \frac{5}{8}\lambda_{\min}(A)$ ; following the derivation in Remark 14.1,

$$\frac{\xi}{1-\kappa} \le 6\tau(\mathcal{L}_n) + \frac{80\zeta}{\bar{\alpha}_\ell}\tau(\mathcal{L}_n) \approx 200\kappa(A)\tau(\mathcal{L}_n).$$
(71)

Combining (69) and (71), it is clear that one can set

$$\lambda = \Omega\left(\kappa(A)\psi\sqrt{\frac{\log m}{n}}\right) \tag{72}$$

in order to satisfy the condition (65) on  $\lambda$  in Theorem 2 when we set

$$R \asymp b_0 \sqrt{\bar{d}_0} = O\left(\frac{\psi}{\tau} \sqrt{\frac{\log m}{n}}\right)$$
 and hence  $R\tau\kappa(A) = O\left(\kappa(A)\psi\sqrt{\frac{\log m}{n}}\right)$ 

in view of (69).

This choice is potentially too conservative as we are setting R with respect to the upper sparsity level  $\bar{d}_0$  chosen to guarantee statistical convergence alone, leading to a larger than necessary penalty parameter as in (72). Similarly, when we choose step size parameter  $\zeta$  to be too large, we need to increase the penalty parameter  $\lambda$  correspondingly given the following lower bound:  $\lambda = \Omega\left(\frac{R\xi}{1-\kappa}\right)$  where

$$\frac{R\xi}{1-\kappa} = R\left(2\tau(\mathcal{L}_n)\left(\frac{\frac{\bar{\alpha}_{\ell}}{4\zeta}+2\varrho}{\frac{\bar{\alpha}_{\ell}}{4\zeta}-2\varrho}+\frac{5}{\frac{\bar{\alpha}_{\ell}}{4\zeta}-2\varrho}\right)\right) \\
\geq 40R\tau(\mathcal{L}_n)\frac{\zeta}{\bar{\alpha}_{\ell}}+2R\tau(\mathcal{L}_n) \asymp R\tau(\mathcal{L}_n)\kappa(A)$$

It turns out that the less conservative choices of  $\lambda$  as in (73) is sufficient, for example when  $\tau_B = \Omega(1)$ , for which we now set

$$R \asymp b_0 \sqrt{d} \asymp b_0 \frac{1}{20M_+} \sqrt{\frac{n}{\log m}} \frac{1}{\sqrt{6\kappa(A)}}$$

as in Corollary 10. This will allow us to use the penalty as in (73):

$$\lambda \simeq \left( b_0 \sqrt{\kappa(A)} \varpi(s_0) \bigvee \psi \right) \sqrt{\frac{\log m}{n}}$$
(73)

where we set  $\zeta = \frac{3}{2}\lambda_{\max}(A)$  and  $\frac{\zeta}{\bar{\alpha}_{\ell}} \approx 3\kappa(A)$  as in Theorem 9. We will illustrate with the two scenarios as considered in Section 4. See the detailed discussions in Section 14.

## **6 Proof of theorems**

In this section, we first develop stochastic error bounds in Lemmas 27 and 5, which lead to the crucial large deviation bound on  $\|\hat{\gamma} - \hat{\Gamma}\beta^*\|$  in Theorem 11. This entity appears in the constraint set in the conic programming estimator (8), and is directly related to the choice of  $\lambda$  for the lasso-type estimator in view of Theorem 15. Its corollaries are stated in Corollary 12 and Corollary 13.

In section 6.2, we provide an outline and additional Lemmas 14 and 16 to prove Theorem 3. The full proof of Theorem 3 appears in Section 10. In Section 6.4, we provide an outline as well as technical results for Theorem 4. In Section 6.3, we give an outline illustrating the improvement for the lasso error bounds as stated in Theorem 6. We emphasize the impact of this improvement over sparsity parameter d which we restate in Lemma 17. In Section 6.5, we give an outline illuminating the improvement in error bounds for the Conic programming estimator as stated in Theorem 7.

#### 6.1 Stochastic error terms

We also define some events  $\mathcal{B}_4$ ,  $\mathcal{B}_5$ ,  $\mathcal{B}_6$ ,  $\mathcal{B}_{10}$  in Lemma 27 in Section M.2. Putting the bounds in Lemma 27 together with that in Lemma 5 yields Theorem 11.

**Theorem 11.** Suppose (A1) holds. Let  $\rho_n = C_0 K \sqrt{\frac{\log m}{n}}$ . Suppose that

$$||B||_{F}^{2} / ||B||_{2}^{2} \ge \log m \text{ where } m \ge 16.$$

Let  $\widehat{\Gamma}$  and  $\widehat{\gamma}$  be as in (6). Let  $D_0 = \sqrt{\tau_B} + \sqrt{a_{\max}}$  and  $D'_0$  be as defined in (37). Let  $D_1 = \frac{\|A\|_F}{\sqrt{m}} + \frac{\|B\|_F}{\sqrt{n}}$ . On event  $\mathcal{B}_0$ , for which  $\mathbb{P}(\mathcal{B}_0) \ge 1 - 16/m^3$ ,

$$\left\|\widehat{\gamma} - \widehat{\Gamma}\beta^*\right\|_{\infty} \leq \left(D_0'K\tau_B^{1/2} \|\beta^*\|_2 + \frac{2D_1K}{\sqrt{m}} \|\beta^*\|_{\infty} + D_0M_\epsilon\right)\rho_n \tag{74}$$

Denote by  $\mathcal{B}_0 := B_4 \cap \mathcal{B}_5 \cap \mathcal{B}_6$ , which we use throughout this paper. We next state the first Corollary 12 of Theorem 11 which we use in proving Theorems 3 and 4. Here we state a somewhat simplified bound on

 $\|\widehat{\gamma} - \widehat{\Gamma}\beta^*\|_{\infty}$  for the sake of reducing the number of unknown parameters involved without increasing the cost in terms of statistical rates of convergence when  $\tau_B \simeq 1$ . On the other hand, the bound in (74) provides a significant improvement over the error bound in Corollary 12 in case  $\tau_B = o(1)$ .

**Corollary 12.** Suppose all conditions in Theorem 11 hold. Let  $\Gamma$  and  $\hat{\gamma}$  be as in (6). On event  $\mathcal{B}_0$ , we have for  $D_2 = 2(||A||_2 + ||B||_2)$  and some absolute constant  $C_0$ 

$$\left\|\widehat{\gamma} - \widehat{\Gamma}\beta^*\right\|_{\infty} \leq \psi \sqrt{\frac{\log m}{n}} \quad \text{where} \quad \psi = C_0 D_2 K \left(K \|\beta^*\|_2 + M_\epsilon\right)$$

is as defined in Theorem 3.

In particular, Corollary 12 ensures that for the Lasso estimator, (80) holds with high probability for  $\lambda$  chosen as in (42). Events  $\mathcal{B}_0$  and  $\mathcal{B}_{10}$  are defined in Section 6.1. We prove Corollary 12 in Section D.

What happens when  $\tau_B \to 0$ ? Recall  $D_0 = \sqrt{\tau_B} + a_{\max}^{1/2}$  and  $D'_0 := \sqrt{\|B\|_2} + a_{\max}^{1/2}$ . When  $\tau_B \to 0$ , we have by Theorem 11

$$\left\|\widehat{\gamma} - \widehat{\Gamma}\beta^*\right\|_{\infty} = O\left(D_1 K \frac{1}{\sqrt{m}} \left\|\beta^*\right\|_{\infty} + D_0 K M_{\epsilon}\right) K \sqrt{\frac{\log m}{n}}$$

where  $D_0 \to a_{\max}^{1/2}$  and  $D_1 = \frac{\|A\|_F}{\sqrt{m}} + \frac{\|B\|_F}{\sqrt{n}} \to \|A\|_2^{1/2}$  under (A1), given that  $\|B\|_F / \sqrt{n} \le \tau_B^{1/2} \|B\|_2^{1/2} \to 0$ ; In this case, the error term involving  $\|\beta^*\|_2$  in (49) vanishes, and we only need to set (cf. Theorem 15)

$$\lambda \ge 2\psi \sqrt{\frac{\log m}{n}} \quad \text{for} \quad \psi \asymp a_{\max}^{1/2} K M_{\epsilon} + \|A\|_{2}^{1/2} K^{2} \|\beta^{*}\|_{\infty} / m^{1/2}$$
(75)

where the second term in  $\psi$  defined immediately above comes from the estimation error in Lemma 5; this term vanishes if we were to assume that (1) tr(B) is also known or (2)  $\|\beta^*\|_{\infty} = o(M_{\epsilon}m^{1/2}/K)$ ; For both cases, we can then recover the lasso rate of

$$\left\|\widehat{\beta} - \beta^*\right\|_q = O_p(\lambda d^{1/q}), \quad q = 1, 2, \text{ by setting } \lambda \asymp 4a_{\max}^{1/2} K M_\epsilon \sqrt{\frac{\log m}{n}}$$

when the design matrix X is almost free of measurement errors.

Finally, we state a second Corollary 13 of Theorem 11. Corollary 13 is essentially a restatement of the bound in (74).

**Corollary 13.** Suppose all conditions in Theorem 11 hold. Let  $D_0, D'_0, D_{\text{oracle}}$ , and  $\tau_B^{+/2} := \tau_B^{1/2} + \frac{D_{\text{oracle}}}{\sqrt{m}}$  be as defined in (37) and (48). On event  $\mathcal{B}_0$ ,

$$\left\|\widehat{\gamma} - \widehat{\Gamma}\beta^*\right\|_{\infty} \leq \psi \sqrt{\frac{\log m}{n}} \quad \text{where} \quad \psi := C_0 K \left( D'_0 \tau_B^{+/2} K \|\beta^*\|_2 + D_0 M_\epsilon \right)$$
(76)

*Then*  $\mathbb{P}(\mathcal{B}_0) \ge 1 - 16/m^3$ .

We mention in passing that Corollaries 12 and 13 are crucial in proving Theorems 3 4, 6 and 7.

### 6.2 Outline for proof of Theorem 3

In this section, we state Theorem 15, and two Lemmas 14 and 16. Theorem 3 follows from Theorem 15 in view of Corollary 12, Lemmas 14 and 16. In more details, Lemma 14 checks the Lower and the Upper RE conditions on the modified gram matrix,

$$\widehat{\Gamma}_A := \frac{1}{n} (X^T X - \widehat{\operatorname{tr}}(B) I_m).$$
(77)

while Lemma 16 checks condition (79) as stated in Theorem 15 for curvature  $\alpha$  and tolerance  $\tau$  regarding the lower RE condition as derived in Lemma 14.

First, we replace (A3) with (A3') which reveals some additional information regarding the constant hidden inside the  $O(\cdot)$  notation.

(A3') Suppose (A3) holds; moreover, for  $D_2 = 2(||A||_2 + ||B||_2)$ ,  $mn \ge 4096C_0^2 D_2^2 K^4 \log m / \lambda_{\min}^2(A)$  or equivalently,

$$\frac{\lambda_{\min}(A)}{\|A\|_2 + \|B\|_2} > C_K \sqrt{\frac{\log m}{mn}} \text{ for some large enough contant } C_K.$$

**Lemma 14.** (Lower and Upper-RE conditions) Suppose (A1), (A2) and (A3') hold. Denote by  $\mathcal{V} := 3eM_A^3/2$ , where  $M_A$  is as defined in (21). Let  $s_0 \ge 32$  be as defined in (20). Recall that we denote by  $\mathcal{A}_0$  the event that the modified gram matrix  $\widehat{\Gamma}$  as defined in (6) satisfies the Lower as well as Upper RE conditions with

$$\begin{array}{ll} \textit{curvature} & \alpha = \frac{5}{8}\lambda_{\min}(A), \textit{ smoothness } \quad \widetilde{\alpha} = \frac{11}{8}\lambda_{\max}(A) \\ \textit{and tolerance} & \frac{384C^2\varpi(s_0)^2}{\lambda_{\min}(A)}\frac{\log m}{n} \leq \tau := \frac{\lambda_{\min}(A) - \alpha}{s_0} \leq \frac{396C^2\varpi^2(s_0 + 1)}{\lambda_{\min}(A)}\frac{\log m}{n} \end{array}$$

for  $\alpha$ ,  $\tilde{\alpha}$  and  $\tau$  as defined in Definitions 2.2 and 2.3, and C,  $s_0$ ,  $\varpi(s_0)$  in (20). Suppose that for some c' > 0 and  $c'K^4 < 1$ ,

$$\frac{\operatorname{tr}(B)}{\|B\|_2} \geq c' K^4 \frac{s_0}{\varepsilon^2} \log\left(\frac{3em}{s_0\varepsilon}\right) \quad \text{where } \varepsilon = \frac{1}{2M_A}.$$
(78)

Then 
$$\mathbb{P}(\mathcal{A}_0) \ge 1 - 4 \exp\left(-\frac{c_3 n}{M_A^2 \log m} \log\left(\frac{\mathcal{V}m \log m}{n}\right)\right) - 2 \exp\left(-\frac{4c_2 n}{M_A^2 K^4}\right) - 6/m^3$$
.

The main focus of the current section is then to apply Theorem 15 to show Theorem 3, Theorem 15 follows from Theorem 1 by Loh and Wainwright (2012).

**Theorem 15.** Consider the regression model in (1a) and (1b). Let  $d \le n/2$ . Let  $\widehat{\gamma}, \widehat{\Gamma}$  be as constructed in (6). Suppose that the matrix  $\widehat{\Gamma}$  satisfies the Lower-RE condition with curvature  $\alpha > 0$  and tolerance  $\tau > 0$ ,

$$\sqrt{d\tau} \le \min\left\{\frac{\alpha}{32\sqrt{d}}, \frac{\lambda}{4b_0}\right\}$$
(79)

where  $d, b_0$  and  $\lambda$  are as defined in (7). Then for any d-sparse vectors  $\beta^* \in \mathbb{R}^m$ , such that  $\|\beta^*\|_2 \leq b_0$  and

$$\left\|\widehat{\gamma} - \widehat{\Gamma}\beta^*\right\|_{\infty} \le \frac{1}{2}\lambda,\tag{80}$$

the following bounds hold:

$$\left\|\widehat{\beta} - \beta^*\right\|_2 \le \frac{20}{\alpha} \lambda \sqrt{d}, \quad and \quad \left\|\widehat{\beta} - \beta^*\right\|_1 \le \frac{80}{\alpha} \lambda d \tag{81}$$

where  $\hat{\beta}$  is an optimal solution to the Lasso-type estimator as in (7).

We include the proof of Theorem 15 for the sake of self-containment and defer it to Section G for clarity of presentation.

**Lemma 16.** Suppose all conditions in Lemma 14 hold. Suppose that  $s_0 \ge 32$  and

$$d := |\operatorname{supp}(\beta^*)| \le C_A \frac{n}{\log m} \{c' D_{\phi} \land 2\} \quad \text{where } C_A := \frac{1}{40M_+^2}, \tag{82}$$
$$D_{\phi} = K^4 \left(\frac{M_{\epsilon}^2}{K^2 b_0^2} + \phi\right) \ge K^4 \phi \ge \phi$$

where  $c', \phi, b_0, M_{\epsilon}$ ,  $M_+$  and K are as defined in Theorem 3, where we assume that  $b_0^2 \geq \|\beta^*\|_2^2 \geq \phi b_0^2$  for some  $0 < \phi \leq 1$ . Then the following condition holds

$$d \le \frac{\alpha}{32\tau} \bigwedge \frac{1}{\tau^2} \frac{\log m}{n} \left(\frac{\psi}{b_0}\right)^2 \tag{83}$$

where  $\psi = C_0 D_2 K(K \|\beta^*\|_2 + M_{\epsilon})$  is as defined in (42),  $\alpha = 5\lambda_{\min}(A)/8$ , and  $\tau$  is as defined in Lemma 14.

We prove Lemmas 14 and 16 in Sections F and H.1 respectively. Lemma 14 follows immediately from Corollary 24. We prove Lemmas 14 and Corollary 24 in Sections F and L respectively.

**Remark 6.1.** Clearly for  $d, b_0, \phi$  as bounded in Theorem 3, we have by assumption (40) the following upper and lower bound on  $D_{\phi}$ :

$$2K^4\phi \ge D_\phi := \left(\frac{M_\epsilon^2 K^2}{b_0^2} + K^4\phi\right) \ge K^4\phi.$$

In this regime, the conditions on d as in (82) can be conveniently expressed as in (41).

### 6.3 Improved bounds for the Lasso-type estimator

The proof for Theorem 6 follows exactly the same line of arguments as in Theorem 3 except that we now use the improved bound on the error term  $\|\widehat{\gamma} - \widehat{\Gamma}\beta^*\|_{\infty}$  given in Corollary 13, instead of that in Corollary 12. Moreover, we replace Lemma 16 with Lemma 17, the proof of which follows from Lemma 16 with *d* now being bounded as in (50) and  $\psi$  being redefined as immediately above in (76). The proof of Lemma 17 appears in Section H.2. See Section 12 for the proof for Theorem 6.

Lemma 17. Suppose all conditions in Lemma 14 hold. Suppose that (50) holds: Thus

$$d := |\operatorname{supp}(\beta^*)| \le C_A \frac{n}{\log m} \{c'c'' D_{\phi} \land 8\} \quad \text{where } C_A := \frac{1}{160M_+^2}, \tag{84}$$
$$c'' := \frac{\|B\|_2 + a_{\max}}{\varpi(s_0 + 1)^2} \le \left(\frac{D'_0}{\varpi(s_0 + 1)}\right)^2 \quad \text{and} \quad D_{\phi} = \frac{K^2 M_{\epsilon}^2}{b_0^2} + \tau_B^+ K^4 \phi$$

where  $c', \phi, b_0, M_{\epsilon}$ ,  $M_+$  and K are as defined in Theorem 3.

Then (83) holds with  $\psi$  as defined in Theorem 6 and  $\alpha = \frac{5}{8}\lambda_{\min}(A)$ .

### 6.4 Outline for proof of Theorem 4

We provide an outline and state the technical lemmas needed for proving Theorem 4. For Theorem 4, our first goal is to show that the following holds with high probability

$$\left\|\widehat{\gamma} - \widehat{\Gamma}\beta^*\right\|_{\infty} = \left\|\frac{1}{n}X^T(y - X\beta^*) + \frac{1}{n}\widehat{\operatorname{tr}}(B)\beta^*\right\|_{\infty} \le \mu \left\|\beta^*\right\|_2 + \omega,$$

where  $\mu, \omega$  are as chosen in (85). This forms the basis for proving the  $\ell_q$  convergence, where  $q \in [1, 2]$ , for the Conic Programming estimator (8). This follows immediately from Theorem 11 and Corollary 12. More explicitly, we will state it in Lemma 18.

**Lemma 18.** Suppose all conditions in Theorem 11 hold. Then on event  $\mathcal{B}_0$  as defined therein, the pair  $(\beta, t) = (\beta^*, \|\beta^*\|_2)$  belongs to the feasible set of the minimization problem (8) with  $\rho_n := C_0 K \sqrt{\frac{\log m}{n}}$ ,

$$\mu \approx 2D_2 K \rho_n \quad and \quad \omega \approx D_0 M_\epsilon \rho_n$$
(85)

where  $D_0 = \sqrt{\tau_B} + \sqrt{a_{\text{max}}}$  and  $D_2 = 2(||A||_2 + ||B||_2)$  as in Theorem 4.

Before we proceed, we first need to introduce some notation and definitions. Let  $X_0 = Z_1 A^{1/2}$  be defined as in (4). Let  $k_0 = 1 + \lambda$ . First we need to define the  $\ell_q$ -sensitivity parameter for  $\Psi := \frac{1}{n} X_0^T X_0$  following Belloni et al. (2014):

$$\kappa_q(d_0, k_0) = \min_{J:|J| \le d_0} \min_{\Delta \in \operatorname{Cone}_J(k_0)} \frac{\|\Psi\Delta\|_{\infty}}{\|\Delta\|_q} \quad \text{where}$$
(86)

Cone<sub>J</sub>(k<sub>0</sub>) = {
$$x \in \mathbb{R}^m | \text{ s.t. } ||x_{J^c}||_1 \le k_0 ||x_J||_1$$
}. (87)

See also Gautier and Tsybakov (2011). Let  $(\hat{\beta}, \hat{t})$  be the optimal solution to (8) and denote by  $v = \hat{\beta} - \beta^*$ . We will state the following auxiliary lemmas, the first of which is deterministic in nature. The two lemmas reflect the two geometrical constraints on the optimal solution to (8). The optimal solution  $\hat{\beta}$  satisfies:

1. v obeys the following cone constraint:  $\|v_{S^c}\|_1 \leq k_0 \|v_S\|_1$  and  $\hat{t} \leq \frac{1}{\lambda} \|v\|_1 + \|\beta^*\|_2$ .

2.  $\|\Psi v\|_{\infty}$  is upper bounded by a quantity at the order of  $O(\mu(\|\beta^*\|_2 + \|v\|_1) + \omega)$ Lemma 19. Let  $\mu, \omega > 0$  be set. Suppose that the pair  $(\beta, t) = (\beta^*, \|\beta^*\|_2)$  belongs to the feasible set of

the minimization problem (8), for which 
$$(\hat{\beta}, \hat{t})$$
 is an optimal solution. Denote by  $v = \hat{\beta} - \beta^*$ . Then

$$\|v_{S^c}\|_1 \leq (1+\lambda) \|v_S\|_1 \text{ and } \hat{t} \leq \frac{1}{\lambda} \|v\|_1 + \|\beta^*\|_2$$

**Lemma 20.** On event  $\mathcal{B}_0 \cap \mathcal{B}_{10}$ ,

$$\|\Psi v\|_{\infty} \le \mu_1 \, \|\beta^*\|_2 + \mu_2 \, \|v\|_1 + \omega'$$

where  $\mu_1 = 2\mu$ ,  $\mu_2 = \mu(\frac{1}{\lambda} + 1)$  and  $\omega' = 2\omega$  for  $\mu, \omega$  as defined in (85).

Now combining Lemma 6 of Belloni et al. (2014) and an earlier result of the two authors (cf. Theorem 26 Rudelson and Zhou (2013)), we can show that the  $\mathsf{RE}(2d_0, 3(1+\lambda), A^{1/2})$  condition and the sample requirement as in (55) are enough to ensure that the  $\ell_q$ -sensitivity parameter satisfies the following lower bound for all  $1 \le q \le 2$ : for some contant c,

$$\kappa_{q}(d_{0},k_{0}) \geq cd_{0}^{-1/q} \text{ which ensures that for } v = \widehat{\beta} - \beta^{*}, \\ \|\Psi v\|_{\infty} \geq \kappa_{q}(d_{0},k_{0})\|v\|_{q} \geq cd_{0}^{-1/q}\|v\|_{q} \text{ where } \Psi = \frac{1}{n}X_{0}^{T}X_{0}.$$
(88)

Combining (88) with Lemmas 18, 19 and 20 gives us both the lower and upper bounds on  $\|\Psi v\|_{\infty}$ , with the lower bound being  $\kappa_q(d_0, k_0) \|v\|_q$  and the upper bound as specified in Lemma 20. Following some algebraic manipulation, this yields the bound on the  $\|v\|_q$  for all  $1 \le q \le 2$ . We prove Theorem 4 in Section 11 and Lemmas 18, 19 and 20 in Section I. The proof for Lemma 19 follows directly from that in Belloni et al. (2014) in view of Lemma 18.

### 6.5 Improved bounds for the DS-type estimator

Lemma 21 follows directly from Corollary 13.

**Lemma 21.** Suppose all conditions in Corollary 13 hold. Let  $D_0 = \sqrt{\tau_B} + \sqrt{a_{\text{max}}} \approx 1$  under (A1). Then on event  $\mathcal{B}_0$ , the pair  $(\beta, t) = (\beta^*, \|\beta^*\|_2)$  belongs to the feasible set  $\Upsilon$  of the minimization problem (8) with

$$\mu \ge D_0' \tau_B^{+/2} K \rho_n \quad and \quad \omega \ge D_0 M_\epsilon \rho_n. \tag{89}$$

where  $\tau_B^{+/2} := \tau_B^{1/2} + \frac{D_{\text{oracle}}}{\sqrt{m}}$  is as defined in (48).

**Lemma 22.** On event  $\mathcal{B}_6$  and (A1), the choice of  $\tilde{\tau}_B^{1/2} := \hat{\tau}_B^{1/2} + C_6 r_{m,m}^{1/2}$  as in (57) satisfies for  $m \ge 16$  and  $C_0 \ge 1$ ,

$$\tau_B^{+/2} \leq \tilde{\tau}_B^{1/2} \leq \tau_B^{1/2} + \frac{3}{2} C_6 r_{m,m}^{1/2} =: \tau_B^{\dagger/2}$$
(90)

$$\widetilde{\tau}_B \leq 2\tau_B + 3C_6^2 r_{m,m} \asymp \tau_B^{\ddagger} \text{ and moreover } \widetilde{\tau}_B^{1/2} \tau_B^- \leq 1$$
(91)

We next state an updated result in Lemma 23.

**Lemma 23.** On event  $\mathcal{B}_0 \cap \mathcal{B}_{10}$ , the solution  $\widehat{\beta}$  to (8) with  $\mu, \omega$  as in (57) satisfies for  $v := \widehat{\beta} - \beta^*$ 

$$\left\|\frac{1}{n}X_0^T X_0 v\right\|_{\infty} \le \mu_1 \left\|\beta^*\right\|_2 + \mu_2 \left\|v\right\|_1 + \omega'$$

where  $\mu_1 = 2\mu$ ,  $\mu_2 = 2\mu(1+\frac{1}{2\lambda})$  and  $\omega' = 2\omega$ .

## 7 Lower and Upper RE conditions

The goal of this section is to show that for  $\Delta$  defined in (95), the presumption in Lemmas 37 and 39 as restated in (92) holds with high probability (cf Theorem 25). We first state a deterministic result showing that the Lower and Upper RE conditions hold for  $\widehat{\Gamma}_A$  under condition (92) in Corollary 24. This allows us to prove Lemma 14 in Section F. See Sections K and L, where we show that Corollary 24 follows immediately from the geometric analysis result as stated in Lemma 39.

**Corollary 24.** Let  $1/8 > \delta > 0$ . Let  $1 \le k < m/2$ . Let  $A_{m \times m}$  be a symmetric positive semidefinite covariance matrice. Let  $\widehat{\Gamma}_A$  be an  $m \times m$  symmetric matrix and  $\Delta = \widehat{\Gamma}_A - A$ . Let  $E = \bigcup_{|J| \le k} E_J$ , where  $E_J = \text{span}\{e_j : j \in J\}$ . Suppose that  $\forall u, v \in E \cap S^{m-1}$ 

$$\left| u^T \Delta v \right| \le \delta \le \frac{3}{32} \lambda_{\min}(A).$$
(92)

Then the Lower and Upper RE conditions holds: for all  $v \in \mathbb{R}^m$ ,

$$v^T \widehat{\Gamma}_A v \geq \frac{5}{8} \lambda_{\min}(A) \|v\|_2^2 - \frac{3\lambda_{\min}(A)}{8k} \|v\|_1^2$$
(93)

$$v^{T}\widehat{\Gamma}_{A}v \leq \frac{11}{8}\lambda_{\max}(A) \|v\|_{2}^{2} + \frac{3\lambda_{\min}(A)}{8k} \|v\|_{1}^{2}.$$
(94)

**Theorem 25.** Let  $A_{m \times m}$ ,  $B_{n \times n}$  be symmetric positive definite covariance matrices. Let  $E = \bigcup_{|J| \le k} E_J$  for  $1 \le k < m/2$ . Let Z, X be  $n \times m$  random matrices defined as in Theorem 3. Let  $\hat{\tau}_B$  be defined as in (5). Let

$$\Delta := \widehat{\Gamma}_A - A := \frac{1}{n} X^T X - \widehat{\tau}_B I_m - A.$$
<sup>(95)</sup>

Suppose that for some absolute constant c' > 0 and  $0 < \varepsilon \leq \frac{1}{C}$ 

$$\frac{\operatorname{tr}(B)}{\|B\|_2} \geq \left(c'K^4 \frac{k}{\varepsilon^2} \log\left(\frac{3em}{k\varepsilon}\right)\right) \bigvee \log m \tag{96}$$

where  $C = C_0 / \sqrt{c'}$  for  $C_0$  as chosen to satisfy (152).

Then with probability at least  $1 - 4 \exp\left(-c_2 \varepsilon^2 \frac{\operatorname{tr}(B)}{K^4 ||B||_2}\right) - 2 \exp\left(-c_2 \varepsilon^2 \frac{n}{K^4}\right) - 6/m^3$ , where  $c_2 \ge 2$ , we have for all  $u, v \in E \cap S^{m-1}$  and  $\varpi(k) = \tau_B + \rho_{\max}(k, A)$ , and  $D_1 \le \frac{||A||_F}{\sqrt{m}} + \frac{||B||_F}{\sqrt{n}}$ ,

$$|u^T \Delta v| \le 8C\varpi(k)\varepsilon + 4C_0 D_1 K^2 \sqrt{\frac{\log m}{mn}}.$$

We prove Theorem 25 in Section M.

# 8 Numerical results

In this section, we present results from numerical simulations designed to validate the theoretical predictions as presented in previous sections. We implemented the composite gradient descent algorithm as described in Agarwal et al. (2012); Loh and Wainwright (2012, 2015) for solving the corrected lasso objective function (7) with  $(\widehat{\Gamma}, \widehat{\gamma})$  as defined in (6). For the Conic programming estimator, we use the implementation provided by the authors Belloni et al. (2014) with the same input  $(\widehat{\Gamma}, \widehat{\gamma})$  (6). Throughout our experiments, A is a correlation matrix with  $a_{\text{max}} = 1$ . We set the following as our default parameters:  $D'_0 = ||B||_2^{1/2} + 1$ ,  $D_0 = \sqrt{\tau_B} + 1$  and  $R = ||\beta^*||_2 \sqrt{d}$ . In one set of simulations, we also vary R.

In our simulations, we look at three different models from which A and B will be chosen. Let  $\Omega = A^{-1} = (\omega_{ij})$  and  $\Pi = B^{-1} = (\pi_{ij})$ . Let E denote edges in  $\Omega$ , and F denote edges in  $\Pi$ . We choose A from one of these two models:

• AR(1) model. In this model, the covariance matrix is of the form  $A = \{\rho^{|i-j|}\}_{i,j}$ . The graph corresponding to the precision matrix  $A^{-1}$  is a chain.

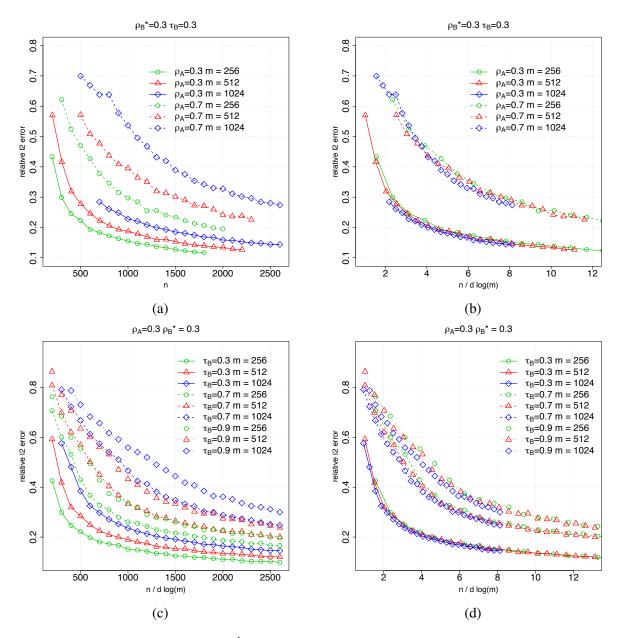


Figure 1: Plots of the relative  $\ell_2 \operatorname{error} \|\widehat{\beta} - \beta^*\|_2 / \|\beta^*\|_2$  after running composite gradient descent algorithm on recovering  $\beta^*$  using the corrected lasso objective function with sparsity parameter  $d = \lfloor \sqrt{m} \rfloor$ , where we vary  $m \in \{256, 512, 1024\}$ . We generate A and B using the AR(1) model with  $\rho_A, \rho_{B^*} \in \{0.3, 0.7\}$  and  $\tau_B = \{0.3, 0.7, 0.9\}$ . In the left and right column, we plot the relative  $\ell_2$  error with respect to sample size n as well as the rescaled sample size  $n/(d \log m)$ . As n increases, we see that the statistical error decreases. In the top row, we vary the AR(1) parameter  $\rho_A \in \{0.3, 0.7\}$  while holding  $(\tau_B, \rho_B^*)$  and  $\|\beta^*\|_2$  invariant. Plot (a) shows the relative  $\ell_2$  error versus n for m = 256, 512, 1024. In Plots (c) and (d), we vary the trace parameter  $\tau_B \in \{0.3, 0.7, 0.9\}$  while fixing the AR(1) parameters  $\rho_A, \rho_B^* = 0.3$ . Plot (b) and (d) show the relative  $\ell_2$  error versus the rescaled sample size  $n/(d \log m)$  where the curves now align for different values of m in the rescaled plots, consistent with the theoretical prediction in Theorem 6.

• Star-Block model. In this model the covariance matrix is block-diagonal with equal-sized blocks whose inverses correspond to star structured graphs, where  $A_{ii} = 1$ , for all *i*. We have 32 subgraphs, where in each subgraph, 16 nodes are connected to a central hub node with no other connections. The rest of the nodes in the graph are singletons. Covariance matrix for each block S in A is generated by setting  $S_{ij} = \rho_A$  if  $(i, j) \in E$ , and  $S_{ij} = \rho_A^2$  otherwise.

We choose B from one of the following models. Recall that  $\tau_B = \operatorname{tr}(B)/n$ .

- For B and B<sup>\*</sup> = B/τ<sub>B</sub> = ρ(B), we consider the AR(1) model with two parameters: First we choose the AR(1) parameter ρ<sub>B<sup>\*</sup></sub> ∈ {0.3, 0.7} for the correlation matrix B<sup>\*</sup>. We then set B = τ<sub>B</sub>B<sup>\*</sup>, where τ<sub>B</sub> ∈ {0.3, 0.7, 0.9} depending on the experimental setup.
- We also consider a second model based on Π = B<sup>-1</sup>, where we use the random concentration matrix model in Zhou et al. (2010). The graph is generated according to a type of Erdős–Rényi random graph model. Initially, we set Π = cI<sub>n×n</sub>, and c is a constant. Then we randomly select n log n edges and update Π as follows: for each new edge (i, j), a weight w > 0 is chosen uniformly at random from [w<sub>min</sub>, w<sub>max</sub>] where w<sub>max</sub> > w<sub>min</sub> > 0; we subtract w from π<sub>ij</sub> and π<sub>ji</sub>, and increase π<sub>ii</sub> and π<sub>jj</sub> by w. This keeps Π positive definite. We then rescale B to have a certain desired trace parameter τ<sub>B</sub>.

For a given  $\beta^*$ , we first generate matrices A and B, where A is  $m \times m$  and B is  $n \times n$ . For the given covariance matrices A and B, we repeat the following steps to estimate  $\beta^*$  in the errors-in-variables model as in (1a) and (1b),

- We first generate random matrices X<sub>0</sub> ~ N<sub>f,m</sub>(0, A ⊗ I) and W ~ N<sub>f,m</sub>(0, I ⊗ B) independently from the matrix variate normal distribution as follows. Let Z ∈ ℝ<sup>n×m</sup> be a Gaussian random ensemble with independent entries Z<sub>ij</sub> satisfying EZ<sub>ij</sub> = 0, EZ<sub>ij</sub><sup>2</sup> = 1. Let Z<sub>1</sub>, Z<sub>2</sub> be independent copies of Z. Let X<sub>0</sub> = Z<sub>1</sub>A<sup>1/2</sup> and W = B<sup>1/2</sup>Z<sub>2</sub>, where A<sup>1/2</sup> and B<sup>1/2</sup> are the unique square root of matrix A and B = τ<sub>B</sub>B<sup>\*</sup> respectively.
- 2. We then generate  $X = X_0 + W$  and  $y = X_0\beta^* + \epsilon$  where  $\epsilon_i$  i.i.d.  $\sim N(0,1)$ . We compute  $\hat{\tau}_B, \hat{\gamma}$  and  $\hat{\Gamma}$  according to (5) and (6) using X, y, where by (5),  $\hat{\tau}_B := \frac{1}{n}\hat{\mathrm{tr}}(B) = \frac{1}{mn}(\|X\|_F^2 n\mathrm{tr}(A))_+$ .
- 3. We then feed these to the Composite Gradient Descent algorithm as described in Agarwal et al. (2012); Loh and Wainwright (2012) to solve the Lasso program (7) to recover β\*, where we set the step size parameter to be ζ. The output of this step is denoted by β̂, the estimated β\*. We then compute the relative errors of β̂: ||β̂ β\*||/||β\*||, where ||·|| denotes either the ℓ₁ or the ℓ₂ norm.

The final relative errors are the average of 100 runs for each set of tuning and step-size parameters; for the Conic Programming estimator, we solve (8) instead of (7) to recover  $\beta^*$ . In the first experiment, Aand B are generated using the AR(1) model with parameters  $\rho_A, \rho_{B^*} \in \{0.3, 0.7\}$  and trace parameter  $\tau_B \in \{0.3, 0.7, 0.9\}$  respectively. We see in Figures 1 and 2 that more samples are required when  $\rho_A, \rho_{B^*}$ or  $\tau_B$  increases. To explain these results, we first recall the following definition of the Signal-to-noise ratio, where we take  $K = M_{\varepsilon} \approx 1$ 

$$S/M \approx \frac{\|\beta^*\|_2^2}{\tau_B \|\beta^*\|_2^2 + 1} = \frac{1}{\tau_B + (1/\|\beta^*\|_2^2)} \text{ where}$$
  

$$S := \|\beta^*\|_2^2 \text{ and } M := 1 + \tau_B \|\beta^*\|_2^2$$

which clearly increases as  $\|\beta^*\|_2^2$  increases or as the measurement error metric  $\tau_B$  decreases. We keep  $\|\beta^*\|_2 = 5$  throughout our simulations. The corrected lasso recovery problem thus becomes more difficult

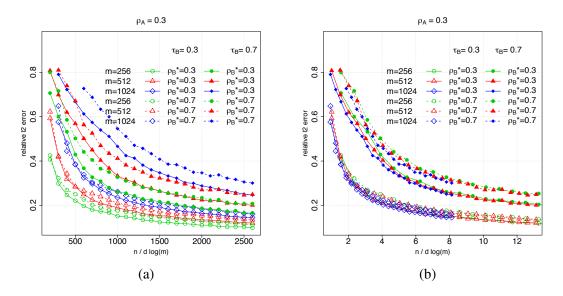


Figure 2: Plots of the relative  $\ell_2 \operatorname{error} \|\widehat{\beta} - \beta^*\|_2 / \|\beta^*\|_2$  after running composite gradient descent algorithm on recovering  $\beta^*$  using the corrected lasso objective function with sparsity parameter  $d = \lfloor \sqrt{m} \rfloor$ , where we vary  $m \in \{256, 512, 1024\}$ . We generate A and B using the AR(1) model with  $\rho_A = 0.3$  and  $\rho_B^* \in \{0.3, 0.7\}$ . We then set  $B = \tau_B B^*$ , where we vary the trace parameter  $\tau_B \in \{0.3, 0.7\}$  for each value of  $\rho_{B^*}$ . The parameters  $\tau_B$  and  $\rho_B^*$  affect the rate of convergence through  $D'_0 = \|B\|_2^{1/2} + a_{\max}^{1/2}$  and  $\tau_B^{1/2}$ . In Plots (a) and (b), we observe that as  $\tau_B$  increases from 0.3 to 0.7, the two set of curves corresponding to  $\rho_{B^*} = 0.3, 0.7$  become visibly more separated. As n increases, all curves converge to 0.

as  $\tau_B$  increases. Hence, a larger sample size *n* is needed when  $\tau_B$  increases from 0.3 to 0.9 in order to control the relative  $\ell_2$  errors to stay at the same level. Moreover, in view of Theorem 6, we can express the relative error as follows: for  $\alpha \simeq \lambda_{\min}(A)$  and  $K \simeq 1$ ,

$$\frac{\left\|\widehat{\beta} - \beta^*\right\|_2}{\left\|\beta^*\right\|_2} = O_P\left(\frac{\left(\|B\|_2^{1/2} + 1\right)}{\lambda_{\min}(A)}\sqrt{\frac{\mathsf{M}}{\mathsf{S}}}\sqrt{\frac{d\log m}{n}}\right)$$
(97)

Note that when  $\|\beta^*\|_2$  is large enough and  $\tau_B = \Omega(1)$ , the factor proceeding  $\sqrt{\frac{d\log m}{n}}$  on the RHS of (97) is proportional to  $\frac{(\|B\|_2^{1/2}+1)\sqrt{\tau_B}}{\lambda_{\min}(A)}$ . When we plot the relative  $\ell_2 \operatorname{error} \|\widehat{\beta} - \beta^*\|_2 / \|\beta^*\|_2$  versus the rescaled sample size  $\frac{n}{d\log m}$  under the same S/M ratio, the two sets of curves corresponding to  $\rho_A = 0.3$  and  $\rho_A = 0.7$  indeed line up in Plot (b) in Figure 1, as predicted by (97). As shown in Plot (b) in Figure 1, the rescaled curves overlap well for different values of (m, d) for each  $\rho_A$  when we keep  $(\rho_{B^*}, \tau_B)$  and the length  $\|\beta^*\|_2 = 5$  invariant. Moreover, the upper bound on the relative  $\ell_2 \operatorname{error}$  (97) characterizes the relative positions of these two set of curves in Plot (b) in that the ratio between the  $\ell_2 \operatorname{error}$  corresponding to  $\rho_A = 0.7$  and that for  $\rho_A = 0.3$  along the y-axis roughly falls within the interval (2, 3) for each n, while  $\lambda_{\min}(\operatorname{AR}(1), 0.3)/\lambda_{\min}(\operatorname{AR}(1), 0.7) = 3$ . These results are consistent with the theoretical predictions in Theorems 3 and 6.

In Figure 1, we also show in Plots (c) and (d) the effect of  $\tau_B$  when  $\tau_B$  is chosen from  $\{0.3, 0.7, 0.9\}$  while fixing the AR(1) parameters  $\rho_A = 0.3$  and  $\rho_{B^*} = 0.3$ . As predicted by our theory, as the measurement

error magnitude  $\tau_B$  increases, M increases, resulting in a larger relative  $\ell_2$  error for a fixed sample size n. While the effect of  $\rho_A$  as shown in (97) through the minimal eigenvalue of A is directly visible in Plot (b) in Figure 1, the effect of  $\rho_B^*$  is more subtle as it is modulated by  $\tau_B$  as illustrated in Plots (a) and (b) in Figure 2. When  $\tau_B$  is fixed, our theory predicts that  $||B||_2$  plays a role in determining the  $\ell_p$ , p = 1, 2 error through the penalty parameter  $\lambda$  in view of (97). The effect of  $\rho_{B^*}$ , which goes into the parameter  $D'_0 = ||B||_2^{1/2} + a_{\max}^{1/2} \approx 1$  is not changing the sample requirement or the rate of convergence as significantly as that of  $\rho_A$  when  $\tau_B = 0.3$ . This is shown in the bottom set of curves in Plots (a) and (b) in Figure 2. On the other hand, the trace parameter  $\tau_B$  plays a dominating role in determining the sample size as well as the  $\ell_p$  errors for p = 1, 2, especially when the length of the signal  $\beta^*$  is large:  $||\beta^*||_2 = \Omega(1)$ . In particular, the separation between the two set of curves in Plot (b), which correspond to the two choices of  $\rho_B^*$ , is clearly modulated by  $\tau_B$  and becomes more visible when  $\tau_B = 0.7$  in Figure 2.

These findings are also consistent with our theoretical prediction that in order to guarantee statistical and computational convergence, the sample size needs to grow according to the following relationship to be specified in (98). We will show in the proof of Theorem 9 that the condition on d as stated in (66) implies that as  $\rho_A$ , or  $\tau_B$ , or the step size parameter  $\zeta$  increases, we need more samples in order to guarantee computational convergence for the composite gradient descent algorithm given the following lower bound:

$$n = \Omega\left(d\tau_0 \log m\left\{\frac{\lambda_{\max}(A)}{\lambda_{\min}(A)^2}\right\} \bigvee\left\{\frac{\zeta}{(\bar{\alpha}_\ell)^2}\right\}\right) \quad \text{where} \quad \tau_0 \asymp \frac{(\rho_{\max}(s_0, A) + \tau_B)^2}{\lambda_{\min}(A)}.$$
(98)

We illustrate the effect to step size and penalty parameters in Section 8.1.

### 8.1 Corrected Lasso via GD versus Conic programming estimator

In the second experiment, both A and B are generated using the AR(1) model with parameters  $\rho_A = 0.3$ ,  $\rho_{B^*} = 0.3$ , and  $\tau_B \in \{0.3, 0.7\}$ . We set m = 1024, d = 10 and  $\|\beta^*\|_2 = 5$ . We then compare the performance of (7) using the composite gradient descent algorithmic with the Conic programming estimator, which is a convex program implemented by Belloni et al. (2014). As illustrated in our theory, one can think of the parameters  $\lambda$  in (7) and  $\mu, \omega$  in (8) satisfying

$$\lambda \asymp \mu \, \|\beta^*\|_2 + \omega,$$

where we set  $\omega = 0.1 D_0 \sqrt{\frac{\log m}{n}}$ , where the factor 0.1 is chosen without loss of generality, as we will sweep over  $f_1, f_2 \in (0, 0.8]$  so as to run through a sufficiently large range of values of the tuning parameters. These factors  $f_1, f_2 \in [0, 0.8]$  are chosen to reflect the fact that in practice, we do not know the exact value of  $\|\beta^*\|_2$ or  $\|\beta^*\|_1$ ,  $D_0$  or  $D'_0$ , or other parameters related to the spectrum properties of A, B; moreover, in practice, we wish to understand the whole path behavior. These plots show that both methods are able to achieve low relative errors in the  $\ell_1$  and the  $\ell_2$  norm when  $\lambda$  and  $\mu$  are chosen from a suitable range. We consider three choices for the step size parameter for the composite gradient descent algorithm:  $\zeta_1 = \lambda_{\max}(A) + \frac{1}{2}\lambda_{\min}(A)$ ,  $\zeta_2 = \frac{3}{2}\lambda_{\max}(A)$  and  $\zeta_3 = 2\lambda_{\max}(A)$ . We observe that the gradient descent algorithm consistently produces an output such that its statistical error in  $\ell_2$  norm is lower than the best solution produced by the Conic Programming estimator, when both methods are subject to optimal tuning after we fix upon the radius  $R = \sqrt{d} \|\beta^*\|_2$  for (10) and  $(\omega, \lambda)$  in (8) as follows. Fix  $\omega = 0.1 D_0 \sqrt{\frac{\log m}{n}}$ :

• For the corrected lasso estimator, we set  $\lambda = f_1 D'_0 \hat{\tau}_B^{1/2} \|\beta^*\|_2 \sqrt{\frac{\log m}{n}} + \omega;$ 

• For the Conic programming estimator, we use  $\mu = f_2 D'_0 \hat{\tau}_B^{1/2} \sqrt{\frac{\log m}{n}}$ . We set  $\lambda = 1$  in (8), which is independent of the lasso penalty.

In Figures 3 and 4, we set  $\omega = 0.1 D_0 \sqrt{\frac{\log m}{n}}$  and plot the relative  $\ell_1$  and  $\ell_2$  error as n changes from 100 to 2500 while sweeping over penalty factor  $f \in [0.05, 0.8]$ . For both estimators, the relative  $\ell_2$  and  $\ell_1$  error versus the scaled sample size  $n/(d \log m)$  are plotted in Figure 3 for  $\tau_B = 0.3$  and Figure 4 for  $\tau_B = 0.7$  respectively. These two figures allow us to observe the behaviors of the two estimators across a set of tuning parameters.

For the corrected lasso estimator, we display results where the step size parameter  $\zeta$  is set to be  $\zeta_2 = \frac{3}{2}\lambda_{\max}(A)$  and  $\zeta_3 = 2\lambda_{\max}(A)$  on the left and right column respectively. We mention in passing that the algorithm starts to converge even when we set  $\zeta = \zeta_1 = \lambda_{\max}(A) + \frac{1}{2}\lambda_{\min}(A)$ ; we observe quantitively similar behavior These results also confirm our theoretical prediction that the lasso and Conic programming penalty parameters  $\lambda$  and  $\mu$  need to be adaptively chosen based on the noise level  $\tau_B$  as a larger than necessary amount of penalty will cause larger relative errors in both the  $\ell_1$  and the  $\ell_2$  norm.

For both estimators, we observe that we need more samples in case  $\tau_B = 0.7$  in order to control the error at the same level compared to the case when  $\tau_B = 0.3$ . In Figure 5, we observe that the Conic programming estimator is relatively stable over the choices of  $\mu$  once  $f \ge 0.2$ . The composite gradient algorithm favors smaller penalties such as  $f \in [0.05, 0.2]$ , leading to smaller relative errors in the  $\ell_1$  and  $\ell_2$  norm, consistent with our theoretical predictions.

In Figure 5, we plot the  $\ell_2$  and  $\ell_1$  error versus the penalty factor  $f \in [0.05, 0.8]$  for sample size  $n \in \{300, 600, 1200\}$ . We plot results for  $\tau_B = 0.3$  and  $\tau_B = 0.7$  in the first and second panel respectively. For these plots, we focus on cases when  $n > d\kappa(A) \log m$ , by choosing n = 300, 600, 1200; Otherwise, the gradient descent algorithm are not yet reaching the sample requirement (98) that guarantees computational convergence. As n increases or as the measurement error metric  $\tau_B$  decreases, we see performance gains over the entire paths for both  $\ell_1$  and  $\ell_2$  error as expected. When we focus on the lowest  $\ell_2$  error along the paths as we vary the penalty factor  $f \in [0.05, 0.8]$ , the corrected lasso via the composite gradient descent algorithm performs slightly better than the Conic programming estimator as shown in Figure 5.

### 8.2 Sensitivity to the tuning parameters

In the third experiment, we change the  $\ell_1$ -ball radius  $R \in \{R^*, 5R^*, 9R^*\}$  in (10), where  $R^* = \|\beta^*\|_2 \sqrt{d}$ , while running through different penalties for the composite gradient descent algorithm. On the left panel, A and B are generated using the AR(1) model with  $\rho_A = 0.3$ ,  $\rho_{B^*} = 0.3$  and  $\tau_B = 0.3$ . In the right panel, we set  $\tau_B = 0.7$  while keeping other parameters invariant. As predicted by our theory, a larger radius demands correspondingly larger penalty to ensure consistent estimation using the composite gradient descent algorithm; this in turn will increase the relative error when R is set to be too large, for example, when  $R = \tilde{\Omega}(\sqrt{\frac{n}{\log m}})$ , where the  $\tilde{\Omega}(\cdot)$  notation hides parameters involving  $\tau_B$  and  $\kappa(A)$ .

Moreover, we need to increase the penalty when we increase the  $\ell_1$ -ball radius R in (10) in order to ensure algorithmic and statistical convergence as predicted in Theorem 9. This is well-aligned with the observation in Figure 6 in Plots (a) and (b). Our theory in Theorem 9 predicts the dependency of the computational and

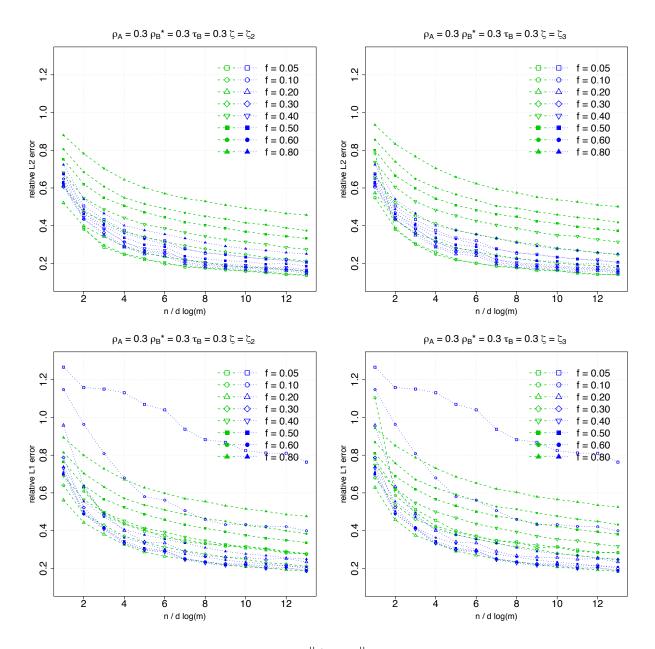


Figure 3: Plots of the relative  $\ell_1$  and  $\ell_2$  error  $\left\| \hat{\beta} - \beta^* \right\| / \left\| \beta^* \right\|$  for the Conic Programming estimator and the the corrected lasso estimator obtained via running the composite gradient descent algorithm on (approximately) recovering  $\beta^*$ . Set parameters d = 10 and m = 1024 while varying n. Generate A and B using the AR(1) model with parameters  $\rho_A = 0.3$ ,  $\rho_{B^*} = 0.3$  and  $\tau_B = 0.3$ . Set  $\zeta \in \{\zeta_1, \zeta_2, \zeta_3\}$ . We compare the performance of the corrected lasso and the Conic Programming (CP) estimators over choices of  $\lambda$  and  $\mu$  while sweeping through  $f \in (0, 0.8]$ . On the top panel, we plot the relative  $\ell_2$  error for the Conic Programming estimator and the corrected lasso via the composite gradient descent algorithm with step size parameter set to be  $\zeta_2 = \frac{3}{2}\lambda_{\max}(A)$  and  $\zeta_3 = 2\lambda_{\max}(A)$ ; in the bottom panel, we plot the relative  $\ell_1$  error under the same settings. We note that the composite gradient descent algorithm starts to converge even when we set the step size parameter to be  $\zeta_1 = \lambda_{\max}(A) + \frac{1}{2}\lambda_{\min}(A)$ .

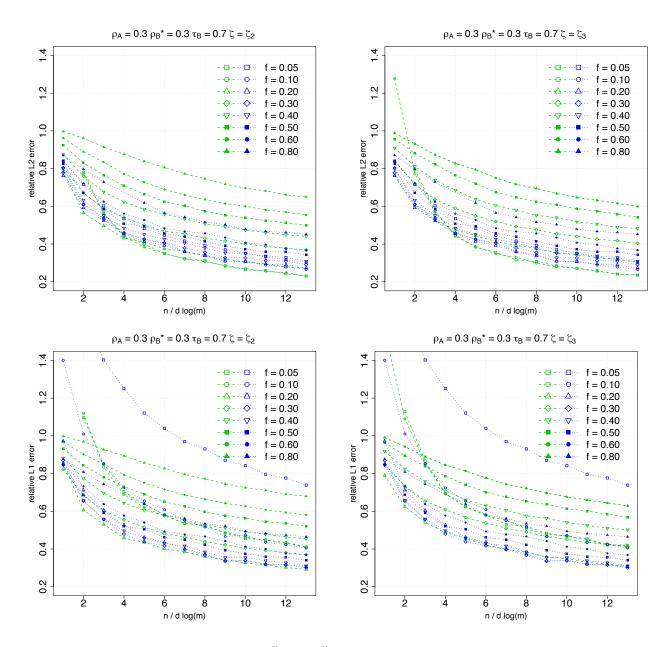


Figure 4: Plots of the relative  $\ell_1$  and  $\ell_2$  error  $\|\widehat{\beta} - \beta^*\| / \|\beta^*\|$  after running the Conic Programming estimator and composite gradient descent algorithm on recovering  $\beta^*$  using the corrected lasso objective function with sparsity parameter d = 10 and m = 1024 while varying n. Both A and B are generated using the AR(1) model with parameters  $\rho_A = 0.3$ ,  $\rho_{B^*} = 0.3$  and  $\tau_B = 0.7$ . We compare the performance of the corrected lasso and the Conic Programming (CP) estimators over choices of  $\lambda$  and  $\mu$  while sweeping through  $f \in (0, 0.8]$ . For the composite gradient descent algorithm, we choose  $\zeta$  from  $\{\zeta_1, \zeta_2, \zeta_3\}$ . On the top panel, we plot the  $\ell_2$  error for the CP and the corrected lasso with  $\zeta_2 = \frac{3}{2}\lambda_{\max}(A)$  and  $\zeta_3 = 2\lambda_{\max}(A)$ , while in the bottom panel, we plot the  $\ell_1$  error corresponding to the two step size parameters.

statistical rate of convergence on the condition number  $\kappa(A)$ , the noise parameter  $\tau_B$  and the radius R as

$$\lambda \asymp \frac{R\xi}{1-\kappa} \asymp \tau_0 \kappa(A) \frac{R\log m}{n} \quad \text{where} \quad \tau_0 \asymp \frac{(\rho_{\max}(s_0, A) + \tau_B)^2}{\lambda_{\min}(A)}$$

depends on  $\tau_B$ , sparse and minimal eigenvalues of A.

#### 8.3 Statistical and optimization error in Gradient Descent

In the last set of experiments, we study the statistical error and optimization error for each iteration within the composite gradient descent algorithm. We observe a geometric convergence of the optimization error  $\|\beta^t - \hat{\beta}\|_2$ . In all simulations, we plot the log error  $\log(\|\beta^t - \hat{\beta}\|_2)$  between the iterate  $\beta^t$  at time t versus the final solution  $\hat{\beta}$ ; Each curve plots the results averaged over ten random instances generated below. First, we generate a random instance. Then we repeat the following procedure 10 times: we start with a random initialization point  $\beta^0$  and apply the composite gradient descent algorithm to compute an estimate  $\hat{\beta}$ ; we compute the optimization error  $\log(\|\beta^t - \hat{\beta}\|_2)$  which records the difference between  $\beta^t$  and  $\hat{\beta}$ , where  $\hat{\beta}$  is the final solution, as well as the statistical error  $\log(\|\beta^t - \beta^*\|_2)$ , which is the difference between  $\beta^t$  and  $\beta^*$ at time t.

In our first experiment, both A and B are generated using the AR(1) model with parameters  $\rho_A = 0.3$ and  $\rho_{B^*} = 0.3$ . We set m = 1024, d = 10 and  $\tau_B \in \{0.3, 0.7\}$ . These results are shown in Figure 7. Within each panel, the red curves show the statistical error and the blue curves show the optimization error. We can see the optimization error  $\|\beta^t - \hat{\beta}\|_2$  decreases exponentially for each iteration, obeying a geometric convergence. To illuminate the dependence of convergence rate on the sample size n, we study the optimization error  $\log(\|\beta^t - \hat{\beta}\|_2)$  when  $n = \lceil \rho d \log m \rceil$ , where we vary  $\rho \in \{1, 2, 3, 6, 12, 25\}$ . When  $n = d \log m$ , the composite gradient algorithm fails to converge since the sample size is too small for the RSC/RSM conditions to hold, resulting in the oscillatory behavior of the algorithm for a constant step size. As the factor  $\rho$  increases, the lower and upper RE curvature  $\alpha$  and smoothness parameter  $\tilde{\alpha}$  become more concentrated around  $\lambda_{\min}(A)$  and  $\lambda_{\max}(A)$  respectively, and the tolerance parameter  $\tau$  decreases at the rate of  $\frac{\log m}{n}$ . Hence we observe the faster rate of convergence for  $\rho = 25, 12, 6$  compared to  $\rho = 2, 3$ . This is well aligned with our theoretical prediction that once  $n = \Omega(\kappa(A) \frac{\tau_0}{\lambda_{\min}(A)} d \log m)$  (cf. (98)), we expect to observe a geometric convergence of the computational error  $\|\beta^t - \hat{\beta}\|_2$ . For the statistical error, we first observe the geometric contraction, and then the curves flatten out after a certain number of iterations, confirming the claim that  $\beta^t$  converges to  $\beta^*$  only up to a neighborhood of radius defined through the statistical error bound  $\varepsilon_{\text{stat}}^2$ ; that is, the geometric convergence is not guaranteed to an arbitrary precision, but only to an accuracy related to statistical precision of the problem measured by  $\ell_2$  error:  $\|\widehat{\beta} - \beta^*\|_2^2 =: \varepsilon_{\text{stat}}^2$ between the global optimizer  $\widehat{\beta}$  and the true parameter  $\beta^*$ .

In our second experiment, A is generated from the Star-Block model, where we have 32 subgraphs and each subgraph has 16 edges; B is generated using the random graph model with  $n \log n$  edges and adjusted to have  $\tau_B = 0.3$ . We set m = 1024, n = 2500 and d = 10. We then choose  $\rho_A \in \{0.3, 0.5, 0.7, 0.9\}$ . As we increase  $\rho_A$ , we need larger sample size to control the statistical error. Hence for a fixed n, the statistical error is bigger for  $\rho_A = 0.7$ , compared to cases where  $\rho_A = 0.5$  or  $\rho_A = 0.3$ , for which we have  $\kappa(A) = 42.06$  for  $\rho_A = 0.5$  and  $\kappa(A) = 10.2$  for  $\rho_A = 0.3$  respectively; Moreover, the rate of convergence is faster for the latter two compared to  $\rho_A = 0.7$  where  $\kappa(A) = 169.4$ . When  $\rho_A = 0.9$ , the composite gradient descent algorithm fails to converge as  $\rho(A)$  is too large (hence not plotted here) with respect to

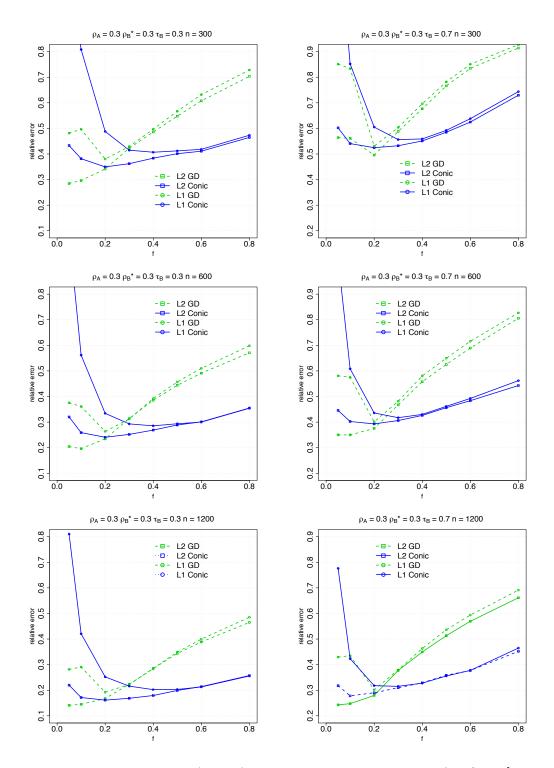


Figure 5: Plot of the relative error in  $\ell_2$  and  $\ell_1$  norm versus the penalty factor  $f \in (0, 0.8]$  as we change the sample size n. Set m = 1024 and d = 10. Both A and B are generated using the AR(1) model with parameters  $\rho_A = 0.3$  and  $\rho_{B^*} = 0.3$ . We plot the relative error in the  $\ell_1$  and  $\ell_2$  norm versus the penalty parameter factor  $f \in (0, 0.8]$  for n = 300, 600, 1200 when  $\zeta = \frac{3}{2}\lambda_{\max}(A)$ . On the left panel,  $\tau_B = 0.3$ . On the right panel, we set  $\tau_B = 0.7$ .

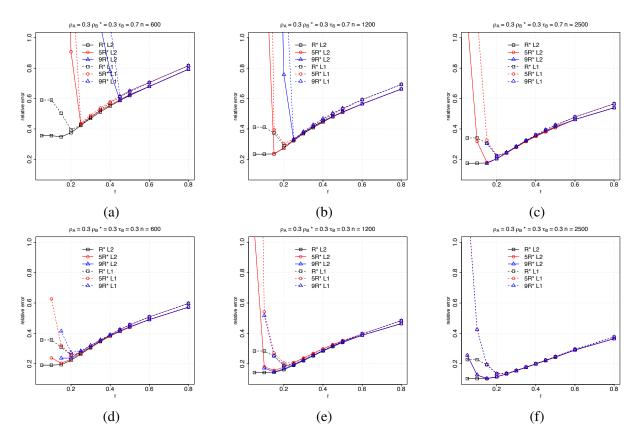


Figure 6: Plot of the relative error in  $\ell_2$  and  $\ell_1$  norm versus the penalty factor  $f \in (0, 0.8]$  as we change the radius R. Set m = 1024, d = 10 and  $n \in \{600, 1200, 2500\}$ . We change the  $\ell_1$ -ball radius  $R \in \{R^*, 5R^*, 9R^*\}$ , where  $R^* = \|\beta^*\|_2 \sqrt{d}$ , while running through different penalties for the composite gradient descent algorithm. On the top row, A and B are generated using the AR(1) model with  $\rho_A = 0.3$ ,  $\rho_{B^*} = 0.3$  and  $\tau_B = 0.7$ . In the bottom row, we set  $\tau_B = 0.3$  while keeping other parameters invariant. As predicted by our theory, a larger radius demands correspondingly larger penalty to ensure consistent estimation using the composite gradient descent algorithm; this in turn will increase the relative error when R is set to be too large relative to  $\sqrt{n/\log m}$ . This is shown in Plots (a) and (b). When n is sufficiently large relative to  $\tau_B$  and  $\kappa(A)$ , the optimal  $\ell_1$  and  $\ell_2$  errors become less sensitive with regards to the choice of R, so long as  $R = \widetilde{O}(\sqrt{\frac{n}{\log m}})$  where  $\widetilde{O}(\cdot)$  hides parameters involving  $\tau_B$  and  $\kappa(A)$ , as shown in Plots (c) and (f).

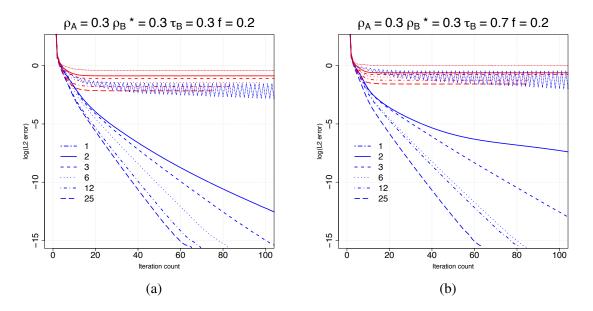


Figure 7: Plots of the statistical error  $\log(\|\beta^t - \beta^*\|_2)$ , and the optimization error  $\log(\|\beta^t - \hat{\beta}\|_2)$  versus iteration number t, generated by running the composite gradient descent algorithm on the corrected lasso objective function. Each curve represents an average over 10 random trials, each with a different initialization point of  $\beta^0$ . In Plots (a) and (b), B is generated using the AR(1) model with  $\rho_{B^*} = 0.3$  and A is generated using the AR(1) model with  $\rho_A = 0.3$ . We set  $\tau_B = 0.3, 0.7$  in Plot (a) and (b) respectively. We set  $n = \lceil \rho d \log m \rceil$ , where we vary  $\rho \in \{1, 2, 3, 6, 12, 25\}$ .

the sample size we fix upon. On the left Panel in Figure 8, we plot results for A being generated using the AR(1) model with four choices of  $\rho_A \in \{0.3, 0.5, 0.7, 0.9\}$  and B being generated using the AR(1) model with  $\rho_{B^*} = 0.7$  and  $\tau_B = 0.3$ .

### 9 Proof of Lemma 1

*Proof* of Lemma 1. Part I: Suppose that the Lower-RE condition holds for  $\Gamma := A^T A$ . Let  $x \in \text{Cone}(s_0, k_0)$ . Then

$$||x||_1 \le (1+k_0) ||x_{T_0}||_1 \le (1+k_0)\sqrt{s_0} ||x_{T_0}||_2.$$

Thus for  $x \in \operatorname{Cone}(s_0, k_0) \cap S^{p-1}$  and  $\tau(1+k_0)^2 s_0 \leq \alpha/2$ , we have

$$||Ax||_{2} = (x^{T}A^{T}Ax)^{1/2} \geq \left(\alpha ||x||_{2}^{2} - \tau ||x||_{1}^{2}\right)^{1/2}$$
  
$$\geq \left(\alpha ||x||_{2}^{2} - \tau (1 + k_{0})^{2}s_{0} ||x_{T_{0}}||_{2}^{2}\right)^{1/2}$$
  
$$\geq \left(\alpha - \tau (1 + k_{0})^{2}s_{0}\right)^{1/2} \geq \sqrt{\frac{\alpha}{2}}.$$

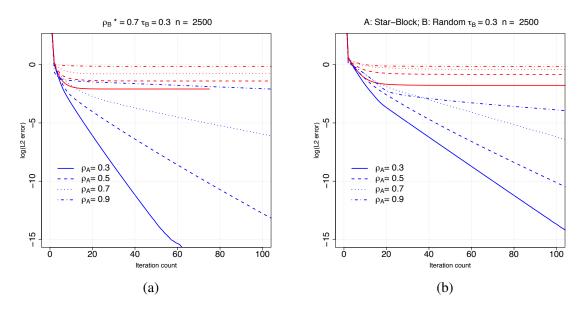


Figure 8: Plots of the statistical error  $\log(||\beta^t - \beta^*||_2)$ , and the optimization error when we change the topology. In the last experiment, we have m = 1024, d = 10 and n = 2500. For Plot (a), A is generated using the AR(1) model with three choices of  $\rho_A \in \{0.3, 0.5, 0.7, 0.9\}$  and B is generated using  $\rho_{B^*} = 0.7$  and  $\tau_B = 0.3$ . In Plot (b), A follows the Star-Block model and B follows the random graph model. We show three choices of  $\rho_A \in \{0.3, 0.5, 0.7, 0.9\}$ 

Thus the  $\mathsf{RE}(s_0, k_0, A)$  condition holds with

$$\frac{1}{K(s_0, k_0, A)} := \min_{x \in \text{Cone}(s_0, k_0)} \frac{\|Ax\|_2}{\|x_{T_0}\|_2} \ge \sqrt{\frac{\alpha}{2}}$$

where we use the fact that for any  $J \in \{1, ..., p\}$  such that  $|J| \leq s_0$ ,  $||x_J||_2 \leq ||x_{T_0}||_2$ . We now show the other direction.

Part II. Assume that  $\mathsf{RE}(4R^2, 2R - 1, A)$  holds for some integer R > 1. Assume that for some R > 1

$$||x||_1 \leq R ||x||_2$$

Let  $(x_i^*)_{i=1}^p$  be non-increasing arrangement of  $(|x_i|)_{i=1}^p$ . Then

$$\begin{aligned} \|x\|_{1} &\leq R\left(\sum_{j=1}^{s} (x_{j}^{*})^{2} + \sum_{j=s+1}^{\infty} \left(\frac{\|x\|_{1}}{j}\right)^{2}\right)^{1/2} \\ &\leq R\left(\|x_{J}^{*}\|_{2}^{2} + \|x\|_{1}^{2}\frac{1}{s}\right)^{1/2} \leq R\left(\|x_{J}^{*}\|_{2} + \|x\|_{1}\frac{1}{\sqrt{s}}\right)^{1/2} \end{aligned}$$

where  $J := \{1, ..., s\}$ . Choose  $s = 4R^2$ . Then

$$||x||_1 \le R ||x_J^*||_2 + \frac{1}{2} ||x||_1.$$

Thus we have

$$||x||_1 \leq 2R ||x_J^*||_2 \leq 2R ||x_J^*||_1$$
 and hence (99)

$$\|x_{J^c}^*\|_1 \leq (2R-1) \|x_J^*\|_1.$$
(100)

Then  $x \in \text{Cone}(4R^2, 2R - 1)$ . Then for all  $x \in S^{p-1}$  such that  $||x||_1 \leq R ||x||_2$ , we have for  $k_0 = 2R - 1$  and  $s_0 := 4R^2$ ,

$$x^{T} \Gamma x \ge \frac{\|x_{T_{0}}\|_{2}^{2}}{K^{2}(s_{0}, k_{0}, A)} \ge \frac{\|x\|_{2}^{2}}{\sqrt{s_{0}}K^{2}(s_{0}, k_{0}, A)} =: \alpha \|x\|_{2}^{2}$$

where we use the fact that  $(1 + k_0) \|x_{T_0}\|_2^2 \ge \|x\|_2^2$  by Lemma 33 with  $x_{T_0}$  as defined therein. Otherwise, suppose that  $\|x\|_1 \ge R \|x\|_2$ . Then for a given  $\tau > 0$ ,

$$\alpha \|x\|_{2}^{2} - \tau \|x\|_{1}^{2} \le \left(\frac{1}{\sqrt{s_{0}}K^{2}(s_{0}, k_{0}, A)} - \tau R^{2}\right) \|x\|_{2}^{2}.$$
(101)

Thus we have by the choice of  $\tau$  as in (16) and (101)

$$x^{T} \Gamma x \ge \lambda_{\min}(\Gamma) \|x\|_{2}^{2} \ge \left(\frac{1}{\sqrt{s_{0}}K^{2}(s_{0}, k_{0}, A)} - \tau R^{2}\right) \|x\|_{2}^{2}$$
$$\ge \alpha \|x\|_{2}^{2} - \tau \|x\|_{1}^{2}.$$

The Lemma thus holds.  $\Box$ 

## 10 Proof of Theorem 3

Throughout this proof, we assume that  $A_0 \cap B_0$  holds. First we note that it is sufficient to have (39) in order for (78) to hold. (39) guarantees that for  $\mathcal{V} = 3eM_A^3/2$ 

$$r(B) := \frac{\operatorname{tr}(B)}{\|B\|_{2}} \geq 16c' K^{4} \frac{n}{\log m} \log \frac{\mathcal{V}m \log m}{n}$$

$$\geq 16c' K^{4} \frac{n}{\log m} \log \left(\frac{3em M_{A}^{3} \log m}{2n}\right)$$

$$= c' K^{4} \frac{1}{\varepsilon^{2}} \frac{4}{M_{A}^{2}} \frac{n}{\log m} \log \left(\frac{6em M_{A}}{\frac{4}{M_{A}^{2}}(n/\log m)}\right)$$

$$\geq c' K^{4} \frac{1}{\varepsilon^{2}} s_{0} \log \left(\frac{6em M_{A}}{s_{0}}\right) = c' K^{4} \frac{s_{0}}{\varepsilon^{2}} \log \left(\frac{3em}{s_{0}\varepsilon}\right)$$
(102)

where  $\varepsilon = \frac{1}{2M_A} \leq \frac{1}{128C}$ , and the last inequality holds given that  $k \log(cm/k)$  on the RHS of (102) is a monotonically increasing function of k, and

$$s_0 \leq \frac{4n}{M_A^2 \log m} \text{ and } M_A = \frac{64C(\rho_{\max}(s_0, A) + \tau_B)}{\lambda_{\min}(A)} \geq 64C$$

Next we check that the choice of d as in (41) ensures that (82) holds for  $D_{\phi}$  defined there. Indeed, for  $c'K^4 \leq 1$ , we have

$$d \leq C_A(c'K^4 \wedge 1) \frac{\phi n}{\log m} \leq C_A(c'D_{\phi} \wedge 1) \frac{n}{\log m}.$$

By Lemma 14, we have on event  $\mathcal{A}_0$ , the modified gram matrix  $\widehat{\Gamma}_A := \frac{1}{n}(X^T X - \widehat{\mathrm{tr}}(B)I_m)$  satisfies the Lower RE conditions with  $\alpha$  and  $\tau$  as in (103). Theorem 3 follows from Theorem 15, so long as we can show that condition (79) holds for  $\lambda \ge 4\psi \sqrt{\frac{\log m}{n}}$  where the parameter  $\psi$  is as defined (42), and

curvature 
$$\alpha = \frac{5}{8}\lambda_{\min}(A)$$
 and tolerance  $\tau = \frac{\lambda_{\min}(A) - \alpha}{s_0} = \frac{3\alpha}{5s_0}$ . (103)

Combining (103) and (79), we need to show (83) holds. This is precisely the content of Lemma 16. This is the end of the proof for Theorem 3  $\Box$ 

### **11 Proof of Theorem 4**

For the set  $\text{Cone}_J(k_0)$  as in (136),

$$\kappa_{\mathsf{RE}}(d_0, k_0) := \min_{J: |J| \le d_0} \min_{\Delta \in \operatorname{Cone}_J(k_0)} \frac{|\Delta^T \Psi \Delta|}{\|\Delta_J\|_2^2} = \left(\frac{1}{K(d_0, k_0, (1/\sqrt{n})Z_1 A^{1/2})}\right)^2.$$

Recall the following Theorem 26 from Rudelson and Zhou (2013).

**Theorem 26.** (Rudelson and Zhou (2013)) Set  $0 < \delta < 1$ ,  $k_0 > 0$ , and  $0 < d_0 < p$ . Let  $A^{1/2}$  be an  $m \times m$  matrix satisfying  $\mathsf{RE}(d_0, 3k_0, A^{1/2})$  condition as in Definition 2.1. Set

$$d = d_0 + d_0 \max_j \left\| A^{1/2} e_j \right\|_2^2 \frac{16K^2(d_0, 3k_0, A^{1/2})(3k_0)^2(3k_0 + 1)}{\delta^2}$$

Let  $\Psi$  be an  $n \times m$  matrix whose rows are independent isotropic  $\psi_2$  random vectors in  $\mathbb{R}^m$  with constant  $\alpha$ . Suppose the sample size satisfies

$$n \ge \frac{2000d\alpha^4}{\delta^2} \log\left(\frac{60em}{d\delta}\right). \tag{104}$$

Then with probability at least  $1 - 2\exp(-\delta^2 n/2000\alpha^4)$ ,  $\mathsf{RE}(d_0, k_0, (1/\sqrt{n})\Psi A^{1/2})$  condition holds for matrix  $(1/\sqrt{n})\Psi A$  with

$$0 < K(d_0, k_0, (1/\sqrt{n})\Psi A^{1/2}) \le \frac{K(d_0, k_0, A^{1/2})}{1 - \delta}.$$
(105)

*Proof* of Theorem 4. Suppose  $\mathsf{RE}(2d_0, 3k_0, A^{1/2})$  holds. Then for d as defined in (46) and  $n = \Omega(dK^4 \log(m/d))$ , we have with probability at least  $1 - 2 \exp(\delta^2 n/2000K^4)$ , the  $\mathsf{RE}(2d_0, k_0, \frac{1}{\sqrt{n}}Z_1A^{1/2})$  condition holds with

$$\kappa_{\mathsf{RE}}(2d_0, k_0) = \left(\frac{1}{K(2d_0, k_0, (1/\sqrt{n})Z_1A^{1/2})}\right)^2 \ge \left(\frac{1}{2K(2d_0, k_0, A^{1/2})}\right)^2$$

by Theorem 26.

The rest of the proof follows from Belloni et al. (2014) Theorem 1 and thus we only provide a sketch. In more details, in view of the lemmas shown in Section 6, we need

$$\kappa_q(d_0, k_0) \ge c d_0^{-1/q}$$

to hold for some constant c for  $\Psi := \frac{1}{n}X_0^T X_0$ . It is shown in Appendix C in Belloni et al. (2014) that under the  $\mathsf{RE}(2d_0, k_0, \frac{1}{\sqrt{n}}Z_1A^{1/2})$  condition, for any  $d_0 \le m/2$  and  $1 \le q \le 2$ , we have

$$\begin{aligned} \kappa_1(d_0, k_0) &\geq c d_0^{-1} \kappa_{\mathsf{RE}}(d_0, k_0), \\ \kappa_q(d_0, k_0) &\geq c(q) d_0^{-1/q} \kappa_{\mathsf{RE}}(2d_0, k_0) \end{aligned} \tag{106}$$

where c(q) > 0 depends on  $k_0$  and q. The theorem is thus proved following exactly the same line of arguments as in the proof of Theorem 1 in Belloni et al. (2014) in view of the  $\ell_q$  sensitivity condition derived immediately above, in view of Lemmas 18, 19 and 20. Indeed, we have for  $v := \hat{\beta} - \beta^*$ , we have by definition of  $\ell_q$  sensitivity as in (86)

$$c(q)d_{0}^{-1/q}\kappa_{\mathsf{RE}}(2d_{0},k_{0}) \|v\|_{q} \leq \kappa_{q}(d_{0},k_{0}) \|v\|_{q} \leq \left\|\frac{1}{n}X_{0}^{T}X_{0}v\right\|_{\infty}$$

$$\leq \mu_{1} \|\beta^{*}\|_{2} + \mu_{2} \|v\|_{1} + \omega$$

$$\leq \mu_{1} \|\beta^{*}\|_{2} + \mu_{2}(2+\lambda) \|v_{S}\|_{1} + \omega$$

$$\leq \mu_{1} \|\beta^{*}\|_{2} + \mu_{2}(2+\lambda)d_{0}^{1-1/q} \|v_{S}\|_{q} + \omega$$

$$\leq \mu_{1} \|\beta^{*}\|_{2} + \mu_{2}(2+\lambda)d_{0}^{1-1/q} \|v\|_{q} + \omega.$$
(107)

Thus we have for  $d_0 = c_0 \sqrt{n/\log m}$  where  $c_0$  is sufficiently small,

hence  

$$\begin{aligned} d_0^{-1/q}(c(q)\kappa_{\mathsf{RE}}(2d_0,k_0) - \mu_2(2+\lambda)d_0) \|v\|_q &\leq \mu_1 \|\beta^*\|_2 + \omega \\ \|v\|_q &\leq C(4D_2\rho_n K \|\beta^*\|_2 + 2D_0 M_\epsilon \rho_n) d_0^{1/q} \\ &\leq 4CD_2\rho_n (K \|\beta^*\|_2 + M_\epsilon) d_0^{1/q} \end{aligned}$$

for some constant  $C = 1/(c(q)\kappa_{\mathsf{RE}}(2d_0,k_0) - \mu_2(2+\lambda)d_0) \ge 1/(2c(q)\kappa_{\mathsf{RE}}(2d_0,k_0))$  given that

$$\mu_2(2+\lambda)d_0 = 2D_2 K\rho_n(\frac{1}{\lambda}+1)(2+\lambda)c_0\sqrt{n/\log m} = 2c_0C_0D_2K^2(2+\lambda)(\frac{1}{\lambda}+1)$$

is sufficiently small and thus (47) holds. The prediction error bound follows exactly the same line of arguments as in Belloni et al. (2014) which we omit here. See proof of Theorem 7 in Section 6.5 for details.  $\Box$ 

### 12 Proof of Theorem 6

Throughout this proof, we assume that  $\mathcal{A}_0 \cap \mathcal{B}_0$  holds. The proof is also identical to the proof of Theorem 3 up till (103), except that we replace the condition on d as in the theorem statement by (50). Theorem 6 follows from Theorem 15, so long as we can show that condition (79) holds for  $\alpha$  and  $\tau = \frac{\lambda_{\min}(A) - \alpha}{s_0}$  as defined in (103), and  $\lambda \ge 2\psi \sqrt{\frac{\log m}{n}}$ , where the parameter  $\psi$  is as defined (76). Combining (103) and (79), we need to show (83) holds. This is precisely the content of Lemma 17. This is the end of the proof for Theorem 6.  $\Box$ 

## 13 Proof of Theorem 7

Throughout this proof, we assume that  $\mathcal{B}_0 \cap \mathcal{B}_{10}$  holds. The rest of the proof follows that of Theorem 4, except for the last part. Let  $\mu_1, \mu_2, \omega$  be as defined in Lemma 20. We have for  $\mu_2 := 2\mu(1 + \frac{1}{2\lambda})$  where  $\mu = D'_0 K \rho_n \tilde{\tau}_B^{1/2}$ , and  $d_0 = c_0 \tau_B^- \sqrt{n/\log m}$ ,

$$\mu_{2}(2+\lambda)d_{0} = 2C_{0}D_{0}'K^{2}\tilde{\tau}_{B}^{1/2}(\frac{1}{2\lambda}+1)(2+\lambda)c_{0}\tau_{B}^{-}$$

$$\leq 2c_{0}C_{0}D_{0}'K^{2}(2+\lambda)(\frac{1}{2\lambda}+1) \leq \frac{1}{2}c(q)\kappa_{\mathsf{RE}}(2d_{0},k_{0})$$
(108)

which holds when  $c_0$  is sufficiently small, where by (91)  $\tau_B^- \tilde{\tau}_B^{1/2} \leq 1$ . Hence

$$\mu_2 d_0 \le \frac{c(q)\kappa_{\mathsf{RE}}(2d_0,k_0)}{2(2+\lambda)}$$

Thus for  $c_0$  sufficiently small,  $\mu_1 = 2\mu$ , by (106), (108), (107) and (90),

$$\begin{aligned} d_0^{-1/q} \frac{1}{2} (c(q) \kappa_{\mathsf{RE}}(2d_0, k_0)) \|v\|_q \\ &= d_0^{-1/q} (c(q) \kappa_{\mathsf{RE}}(2d_0, k_0) - \mu_2(2+\lambda)d_0) \|v\|_q \\ &\leq (\kappa_q(d_0, k_0) - \mu_2(2+\lambda)d_0^{1-1/q}) \|v\|_q \leq \mu_1 \|\beta^*\|_2 + \omega \\ &\leq 2D'_0 \rho_n K^2 ((\tau_B^{1/2} + (3/2)C_6 r_{m,m}^{1/2}) \|\beta^*\|_2 + M_{\epsilon}/K) \end{aligned}$$
(109)

and thus (58) holds, following the proof in Theorem 4. The prediction error bound follows exactly the same line of arguments as in Belloni et al. (2014), which we now include for the sake completeness. Following (58), we have by (109),

$$\begin{aligned} \|v\|_{1} &\leq C_{11}d_{0}(\mu_{1} \|\beta^{*}\|_{2} + \omega) \text{ where } C_{11} = 2/(c(q)\kappa_{\mathsf{RE}}(2d_{0}, k_{0})) \\ \text{and hence } \mu_{2} \|v\|_{1} &\leq C_{11}\mu_{2}d_{0}(\mu_{1} \|\beta^{*}\|_{2} + \omega) \\ &\leq C_{11}\frac{1}{2(2+\lambda)} \left(c(q)\kappa_{\mathsf{RE}}(2d_{0}, k_{0})\right) \left(\mu_{1} \|\beta^{*}\|_{2} + \omega\right) \\ &= \frac{1}{2+\lambda}(\mu_{1} \|\beta^{*}\|_{2} + \omega) \end{aligned}$$

Thus we have by (109), the bounds immediately above, and (91)

$$\begin{aligned} \frac{1}{n} \left\| X(\widehat{\beta} - \beta^*) \right\|_2^2 &\leq \|v\|_1 \left\| \frac{1}{n} X_0^T X_0 v \right\|_{\infty} \\ &\leq C_{11} d_0(\mu_1 \|\beta^*\|_2 + \omega) \left(\mu_1 \|\beta^*\|_2 + \mu_2 \|v\|_1 + 2\omega\right) \\ &\leq C_{11} d_0(\mu_1 \|\beta^*\|_2 + \omega) \left(1 + \frac{1}{2 + \lambda}\right) \left(\mu_1 \|\beta^*\|_2 + 2\omega\right) \\ &= C'(D'_0)^2 K^4 d_0 \frac{\log m}{n} \left(\widetilde{\tau}_B^{1/2} \|\beta^*\|_2 + \frac{M_{\epsilon}}{K}\right)^2 \\ &\leq C''(\|B\|_2 + a_{\max}) K^2 d_0 \frac{\log m}{n} \left((2\tau_B + 3C_6^2 r_{m,m}) K^2 \|\beta^*\|_2^2 + M_{\epsilon}^2\right) \end{aligned}$$

where  $(D_0')^2 \leq 2 \|B\|_2 + 2a_{\max}$ . The theorem is thus proved.  $\Box$ 

# 14 Proof of Theorem 9

Suppose that event  $A_0 \cap B_0$  holds. The condition on *d* in (66) implies that

$$n > 512d\tau_0 \log m \left\{ \frac{12\lambda_{\max}(A)}{\lambda_{\min}(A)^2} \right\} \bigvee \left\{ \frac{4\zeta}{(\bar{\alpha}_\ell)^2} \right\} \quad \text{where} \quad \tau_0 \asymp \frac{400C^2 \varpi (s_0 + 1)^2}{\lambda_{\min}(A)} \tag{110}$$

To see this, note that the following holds by the first bound in (66):

$$\nu_{\ell} = \frac{64d\tau_0 \log m}{n} \le 64d\tau_0 \log m \frac{\lambda_{\min}(A)}{256d\tau_0 \log m * 24\kappa(A)} = \frac{\lambda_{\min}(A)}{96\kappa(A)} \le \frac{\alpha_{\ell}}{60}$$
(111)

where  $\alpha_{\ell} = \frac{5}{8}\lambda_{\min}(A)$  by Lemma 8, and hence  $\bar{\alpha}_{\ell} \ge \frac{59\alpha_{\ell}}{60}$ . Thus we have

$$\frac{\alpha_{\ell}^2}{5\zeta} \leq \frac{\bar{\alpha}_{\ell}^2}{4\zeta} \quad \text{where} \quad \zeta \geq \alpha_u > \lambda_{\max}(A) \geq \kappa(A)\bar{\alpha}_{\ell}.$$

Now, by definition of  $\nu(d, m, n)$ , and the second bound on n in (110),

$$2\nu(d,m,n) = 128d\tau_u(\mathcal{L}_n) \quad := \quad \frac{128d\tau_0 \log m}{n} \le \frac{(\bar{\alpha}_\ell)^2}{16\zeta}$$

Then

$$2\varrho \quad := \quad \frac{4\nu(d,m,n)}{\bar{\alpha}_{\ell}} = \frac{256d\tau_u(\mathcal{L}_n)}{\bar{\alpha}_{\ell}} \le \frac{\bar{\alpha}_{\ell}}{8\zeta}$$

That is, we actually need to have for  $2\varrho \leq rac{ar{lpha}_\ell}{8\zeta}$ 

$$\frac{\xi}{1-\kappa} = \frac{1}{1-\varrho} 2\tau(\mathcal{L}_n) \left(\frac{\bar{\alpha}_{\ell}}{4\zeta} + 2\varrho + 5\right) \frac{1-\varrho}{\frac{\bar{\alpha}_{\ell}}{4\zeta} - 2\varrho}$$
$$= 2\tau(\mathcal{L}_n) \left(\frac{\bar{\alpha}_{\ell}}{4\zeta} + 2\varrho + 5\right) \frac{1}{\frac{\bar{\alpha}_{\ell}}{4\zeta} - 2\varrho}$$
$$= 2\tau(\mathcal{L}_n) \left(\frac{\frac{\bar{\alpha}_{\ell}}{4\zeta} + 2\varrho}{\frac{\bar{\alpha}_{\ell}}{4\zeta} - 2\varrho} + \frac{40\zeta}{\bar{\alpha}_{\ell}}\right) \le 2\tau(\mathcal{L}_n) \left(3 + \frac{40\zeta}{\bar{\alpha}_{\ell}}\right)$$
$$\le 6\tau(\mathcal{L}_n) + \frac{80\zeta}{\bar{\alpha}_{\ell}}\tau(\mathcal{L}_n)$$

where we use the second bound in (110) and hence

$$\begin{aligned} \frac{\bar{\alpha}_{\ell}}{4\zeta} + 2\varrho &\leq \quad \frac{3}{2} \frac{\bar{\alpha}_{\ell}}{4\zeta} \\ (1-\kappa)(1-\varrho) &= \frac{\bar{\alpha}_{\ell}}{4\zeta} - 2\varrho &\geq \quad \frac{1}{2} \frac{\bar{\alpha}_{\ell}}{4\zeta} \end{aligned}$$

Finally, putting all bounds in (25), we have  $0 < \kappa < 1$ . Thus the conclusion of Theorem 2 hold.  $\Box$ 

### 14.1 Proof of Corollary 10

Suppose that event  $\mathcal{A}_0 \cap \mathcal{B}_0$  holds. We first show that

$$4\nu\varepsilon_{\text{stat}}^2 + 4\tau(\mathcal{L}_n)\epsilon^2 \approx 64\tau(\mathcal{L}_n)\left(4d\varepsilon_{\text{stat}}^2 + \frac{\delta^4}{\lambda^2}\right) \quad \text{in case} \quad \delta^2 \leq M\bar{\delta}^2.$$

Recall that  $\xi \ge 10\tau_{\ell}(\mathcal{L}_n)$  by definition of  $\xi$  in (26). The condition (65) on  $\lambda$  as stated in Theorem 2 indicates that

$$\lambda \ge \frac{160b_0\sqrt{d}\tau_\ell(\mathcal{L}_n)}{1-\kappa} \quad \text{where} \quad R \asymp b_0\sqrt{d}. \tag{112}$$

We first show that for the choice of  $\lambda$  and R as in (112),

$$\begin{split} \left\| \widehat{\Delta}^t \right\|_2^2 &\leq \frac{2}{\bar{\alpha}_\ell} \left( \delta^2 + 64\tau \left( 4d\varepsilon_{\text{stat}}^2 + \frac{\delta^4}{\lambda^2} \right) \right) \\ &\leq \frac{3}{\alpha_\ell} \delta^2 + \frac{\alpha_\ell \varepsilon_{\text{stat}}^2}{4} + \frac{2}{\alpha_\ell} O\left( \frac{\delta^2}{\tau_0} \frac{M\varepsilon_{\text{stat}}^2}{400b_0^2} \right). \end{split}$$

Then (67) holds. For the second term on the RHS of (31), we have by (110),

$$n \geq \frac{256d\tau_0 \log m}{\bar{\alpha}_{\ell}} \frac{8\zeta}{\bar{\alpha}_{\ell}} \quad \text{where} \quad \tau_0 \approx \frac{400C^2 \varpi (s_0 + 1)^2}{\lambda_{\min}(A)}$$

$$4\nu_{\ell} = 256d\tau_0 \frac{\log m}{n} \leq \bar{\alpha}_{\ell} \frac{\bar{\alpha}_{\ell}}{8\zeta} \quad \text{and} \quad \frac{2}{\bar{\alpha}_{\ell}} 4\nu \varepsilon_{\text{stat}}^2 \leq \frac{\bar{\alpha}_{\ell}}{4\zeta} \varepsilon_{\text{stat}}^2 \leq \frac{\alpha_{\ell} \varepsilon_{\text{stat}}^2}{4\zeta}$$

$$(113)$$

Consider the choice of  $\bar{\eta} = \delta^2$ , where  $M\bar{\delta}^2 \ge \bar{\eta} = \delta^2 \ge \frac{c\varepsilon_{\text{stat}}^2}{1-\kappa} \frac{d\log m}{n} =: \bar{\delta}^2$ . Thus we have for (112),

$$\frac{2\delta^2}{\lambda} \leq \frac{Mc\varepsilon_{\text{stat}}^2}{1-\kappa} \frac{d\log m}{n} \frac{1-\kappa}{160b_0\sqrt{d}\tau_\ell(\mathcal{L}_n)} = \frac{Mc\varepsilon_{\text{stat}}^2}{160b_0} \frac{\sqrt{d}}{\tau_0} < R$$

and hence  $\epsilon = \frac{4\delta^2}{\lambda}$ .

Then for the last term on the RHS of (31), we have for  $\tau_{\ell}(\mathcal{L}_n) \asymp \tau$ ,

$$4\tau_{\ell}(\mathcal{L}_n)\epsilon^2 = 16\tau_{\ell}(\mathcal{L}_n)\min\left(\frac{2\delta^2}{\lambda},R\right)^2 = 64\tau\frac{\delta^4}{\lambda^2} \le \frac{\delta^4(1-\kappa)^2}{400b_0^2\tau_0}\frac{n}{d\log m}$$
$$\le \delta^2\frac{cM\varepsilon_{\text{stat}}^2}{1-\kappa}\frac{(1-\kappa)^2}{400b_0^2\tau_0} = \frac{c\delta^2}{\tau_0}\frac{M\varepsilon_{\text{stat}}^2(1-\kappa)}{400b_0^2} = O\left(\frac{c\delta^2}{\tau_0}\frac{M\varepsilon_{\text{stat}}^2}{400b_0^2}\right)$$

where  $\delta^2 \leq \frac{Mc\varepsilon_{\text{stat}}^2}{1-\kappa} \frac{d\log m}{n}$ . Finally, suppose we fix

$$R \asymp \frac{b_0}{20M_+\sqrt{6\kappa(A)}}\sqrt{\frac{n}{\log m}}$$

in view of the upper bound  $\bar{d}$  (70); Then we need to set

$$\lambda \geq 640R\tau(\mathcal{L}_n)\kappa(A)$$
 so that  $\lambda \geq 16R\frac{\xi}{1-\kappa}$ 

because of the following lower bound as shown in (36):  $\frac{\xi}{1-\kappa} \ge 40\tau(\mathcal{L}_n)\kappa(A)$ . Then (68) holds given that the last term on the RHS of (31) is now bounded by

$$\frac{2}{\bar{\alpha}_{\ell}} 4\tau_{\ell}(\mathcal{L}_{n})\epsilon^{2} = \frac{2}{\bar{\alpha}_{\ell}} 16\tau_{\ell}(\mathcal{L}_{n}) \min\left(\frac{2\delta^{2}}{\lambda}, R\right)^{2} \leq \frac{60}{59} \frac{2}{\alpha_{\ell}} \frac{64\delta^{4}}{640^{2}R^{2}\kappa(A)^{2}\tau_{\ell}(\mathcal{L}_{n})} \\
\leq \frac{60}{59} \frac{2}{\alpha_{\ell}} \frac{\delta^{4}}{6400\kappa(A)\tau_{0}} \left(\frac{20M_{+}\sqrt{6}}{b_{0}}\right)^{2} \\
= \frac{60}{59} \frac{12}{\alpha_{\ell}} \frac{\delta^{4}M_{+}^{2}}{16b_{0}^{2}\kappa(A)\tau_{0}} \leq \frac{60}{59} \frac{3\delta^{4}}{4\alpha_{\ell}} \frac{1024}{400b_{0}^{2} ||A||_{2}} \leq \frac{2\delta^{4}}{b_{0}^{2}\alpha_{\ell} ||A||_{2}}$$

**Remark 14.1.** First we obtain an upper bound on  $\frac{\xi}{1-\kappa}$  for  $\zeta = \alpha_u \approx \frac{3\lambda_{\max}(A)}{2}$  and  $\frac{59}{60}\frac{5}{8}\lambda_{\min}(A) \leq \bar{\alpha}_\ell$ 

$$\frac{\xi}{1-\kappa} \leq 6\tau(\mathcal{L}_n) + \frac{80\zeta}{\bar{\alpha}_{\ell}}\tau(\mathcal{L}_n) \\
\leq 6\tau(\mathcal{L}_n) + \frac{80\zeta}{\frac{59}{60}\frac{5}{8}\lambda_{\min}(A)}\tau(\mathcal{L}_n) \\
\approx 200\tau(\mathcal{L}_n)\kappa(A).$$

Now we obtain an upper bound using  $R \le b_0 \sqrt{d}$  for  $d \le \overline{d}$  as in (70),

$$R\frac{\xi}{1-\kappa} \leq 200\kappa(A)\tau b_0\sqrt{d} \leq 200\kappa(A)\tau_0\sqrt{\frac{\log m}{n}}\frac{b_0}{20M_+\sqrt{6\kappa(A)}}$$
(114)  
$$= 200\kappa(A)\tau_0\frac{\lambda_{\min}(A)}{\varpi(s_0+1)}\sqrt{\frac{\log m}{n}}\frac{b_0}{640C\sqrt{6\kappa(A)}}$$
  
$$\leq 10b_0\frac{\tau_0}{M_+\sqrt{6}}\sqrt{\kappa(A)}\sqrt{\frac{\log m}{n}} = \frac{125b_0}{\sqrt{6}}C\varpi(s_0+1)\sqrt{\kappa(A)}\sqrt{\frac{\log m}{n}}$$
(115)

where we use (66) and the fact that  $\frac{\tau_0}{M_+} = 12.5C\varpi(s_0 + 1)$ . We now discuss the implications of this bound on the choice of  $\lambda$  in Section 5.1. We now consider two cases.

• When  $\tau_B = \Omega(1)$ . It is sufficient to have for  $\|\beta^*\|_2 \leq b_0$  and  $\tau_B \asymp 1$ ,

$$\lambda \geq 16Cb_0 \left( 50\sqrt{\kappa(A)} \varpi(s_0+1) \bigvee \left( D'_0 K(K\tau_B^{1/2} + \frac{M_{\epsilon}}{b_0}) \right) \right) \sqrt{\frac{\log m}{n}}$$

following the discussions in Section 4 where the first and the second term on the RHS are at the same order except that the new lower bound involves the condition number  $\kappa(A)$  while the original bound in Theorem 6 involve only  $D'_0 = ||B||_2^{1/2} + a_{\max}^{1/2}$ .

• When  $\tau_B = o(1)$  and  $M_{\epsilon} = \Omega(\tau_B^{+/2}K \|\beta^*\|_2)$ . Now d satisfies (61) and hence

$$b_0\sqrt{d} \le \frac{1}{4\sqrt{5}M_+}\sqrt{\frac{n}{\log m}} \left\{ \frac{\sqrt{c'}D'_0KM_{\epsilon}}{\varpi(s_0+1)} \wedge b_0 \right\}.$$

Now combining this with the condition on d as in (66) implies that it is sufficient to set R such that

$$R\frac{\xi}{1-\kappa} \approx \frac{\kappa(A)\tau}{M_{+}} \left( \frac{b_{0}}{\sqrt{\kappa(A)}} \bigwedge \frac{D_{0}'KM_{\epsilon}}{\varpi(s_{0}+1)} \right) \sqrt{\frac{n}{\log m}}$$
$$= \kappa(A)\varpi(s_{0}+1) \left( \frac{b_{0}}{\sqrt{\kappa(A)}} \bigwedge \frac{D_{0}'KM_{\epsilon}}{\varpi(s_{0}+1)} \right) \sqrt{\frac{\log m}{n}}$$
$$\approx \left( b_{0}\varpi(s_{0}+1)\sqrt{\kappa(A)} \wedge \kappa(A)D_{0}'KM_{\epsilon} \right) \sqrt{\frac{\log m}{n}} =: \bar{U}$$

Hence it is sufficient to have for  $\psi \simeq D'_0 K \left( M_{\epsilon} + K \tau_B^{+/2} \|\beta^*\|_2 \right)$  as in (49),

$$\lambda \geq (\bar{U} \lor \psi) \sqrt{\frac{\log m}{n}}.$$

## **15 Proof of Theorem 11**

**Lemma 27.** Assume that the stable rank of B,  $||B||_F^2 / ||B||_2^2 \ge \log m$ . Let  $Z, X_0$  and W as defined in Theorem 3. Let  $Z_0, Z_1$  and  $Z_2$  be independent copies of Z. Let  $\epsilon^T \sim YM_{\epsilon}/K$  where  $Y := e_1^T Z_0^T$ . Denote by  $\mathcal{B}_4$  the event such that for  $\rho_n := C_0 K \sqrt{\frac{\log m}{n}}$ ,

$$\frac{1}{n} \left\| A^{\frac{1}{2}} Z_1^T \epsilon \right\|_{\infty} \leq \rho_n M_{\epsilon} a_{\max}^{1/2}$$
  
and  $\frac{1}{n} \left\| Z_2^T B^{\frac{1}{2}} \epsilon \right\|_{\infty} \leq \rho_n M_{\epsilon} \sqrt{\tau_B}$  where  $\tau_B = \frac{\operatorname{tr}(B)}{n}$ .

Then  $\mathbb{P}(\mathcal{B}_4) \geq 1 - 4/m^3$ . Moreover, denote by  $\mathcal{B}_5$  the event such that

$$\frac{1}{n} \left\| (Z^T B Z - \operatorname{tr}(B) I_m) \beta^* \right\|_{\infty} \leq \rho_n K \|\beta^*\|_2 \frac{\|B\|_F}{\sqrt{n}}$$
  
and  $\frac{1}{n} \|X_0^T W \beta^*\|_{\infty} \leq \rho_n K \|\beta^*\|_2 \sqrt{\tau_B} a_{\max}^{1/2}$ .

Then  $\mathbb{P}(\mathcal{B}_5) \geq 1 - 4/m^3$ .

Finally, denote by  $\mathcal{B}_{10}$  the event such that

$$\frac{1}{n} \left\| (Z^T B Z - \operatorname{tr}(B) I_m) \right\|_{\max} \leq \rho_n K \frac{\|B\|_F}{\sqrt{n}}$$
  
and 
$$\frac{1}{n} \left\| X_0^T W \right\|_{\max} \leq \rho_n K \sqrt{\tau_B} a_{\max}^{1/2}$$

*Then*  $\mathbb{P}(\mathcal{B}_{10}) \ge 1 - 4/m^2$ .

*Proof* of Theorem 11. Clearly the condition on the stable rank of B guarantees that

$$n \ge r(B) = \frac{\operatorname{tr}(B)}{\|B\|_2} = \frac{\operatorname{tr}(B) \|B\|_2}{\|B\|_2^2} \ge \|B\|_F^2 / \|B\|_2^2 \ge \log m.$$

Thus the conditions in Lemmas 27 and 5 hold. First notice that

$$\hat{\gamma} = \frac{1}{n} \left( X_0^T X_0 \beta^* + W^T X_0 \beta^* + X_0^T \epsilon + W^T \epsilon \right) \left( \frac{1}{n} X^T X - \frac{\hat{\operatorname{tr}}(B)}{n} I_m \right) \beta^* = \frac{1}{n} (X_0^T X_0 + W^T X_0 + X_0^T W + W^T W - \frac{\hat{\operatorname{tr}}(B)}{n} I_m) \beta^*$$

Thus

$$\begin{aligned} \left\| \widehat{\gamma} - \widehat{\Gamma} \beta^* \right\|_{\infty} &\leq \left\| \widehat{\gamma} - \frac{1}{n} \left( X^T X - \widehat{\mathrm{tr}}(B) I_m \right) \beta^* \right\|_{\infty} \\ &= \left\| \frac{1}{n} \right\| X_0^T \epsilon + W^T \epsilon - \left( W^T W + X_0^T W - \widehat{\mathrm{tr}}(B) I_m \right) \beta^* \right\|_{\infty} \\ &\leq \left\| \frac{1}{n} \right\| X_0^T \epsilon + W^T \epsilon \right\|_{\infty} + \left\| \frac{1}{n} \right\| (W^T W - \widehat{\mathrm{tr}}(B) I_m) \beta^* \right\|_{\infty} + \left\| \frac{1}{n} X_0^T W \beta^* \right\|_{\infty} \\ &\leq \left\| \frac{1}{n} \right\| X_0^T \epsilon + W^T \epsilon \right\|_{\infty} + \left\| \frac{1}{n} (\left\| (Z^T BZ - \operatorname{tr}(B) I_m) \beta^* \right\|_{\infty}) + \left\| \frac{1}{n} \right\| X_0^T W \beta^* \right\|_{\infty} \\ &+ \left\| \frac{1}{n} \left\| \widehat{\mathrm{tr}}(B) - \operatorname{tr}(B) \right\| \| \beta^* \|_{\infty} =: U_1 + U_2 + U_3 + U_4 \end{aligned}$$

By Lemma 27 we have on  $\mathcal{B}_4$  for  $D_0 := \sqrt{\tau_B} + a_{\max}^{1/2}$ ,

$$U_{1} = \frac{1}{n} \left\| X_{0}^{T} \epsilon + W^{T} \epsilon \right\|_{\infty} = \frac{1}{n} \left\| A^{\frac{1}{2}} Z_{1}^{T} \epsilon + Z_{2}^{T} B^{\frac{1}{2}} \epsilon \right\|_{\infty} \le \rho_{n} M_{\epsilon} D_{0}$$

and on event  $\mathcal{B}_5$  for  $D_0' := \sqrt{\|B\|_2} + a_{\max}^{1/2}$ ,

$$U_{2} + U_{3} = \frac{1}{n} \left\| (Z^{T}BZ - \operatorname{tr}(B)I_{m})\beta^{*} \right\|_{\infty} + \frac{1}{n} \left\| X_{0}^{T}W\beta^{*} \right\|_{\infty}$$
  
$$\leq \rho_{n}K \left\| \beta^{*} \right\|_{2} \left( \frac{\|B\|_{F}}{\sqrt{n}} + \sqrt{\tau_{B}}a_{\max}^{1/2} \right) \leq K\rho_{n} \left\| \beta^{*} \right\|_{2} \tau_{B}^{1/2}D_{0}'$$

where recall  $||B||_F \leq \sqrt{\operatorname{tr}(B)} ||B||_2^{1/2}$ . Denote by  $\mathcal{B}_0 := \mathcal{B}_4 \cap \mathcal{B}_5 \cap \mathcal{B}_6$ . We have on  $\mathcal{B}_0$  and under (A1), by Lemmas 27 and 5 and  $D_1$  defined therein,

$$\begin{aligned} \left\| \widehat{\gamma} - \widehat{\Gamma} \beta^* \right\|_{\infty} &\leq U_1 + U_2 + U_3 + U_4 \\ &\leq \rho_n M_{\epsilon} D_0 + D'_0 \tau_B^{1/2} K \rho_n \, \|\beta^*\|_2 + \frac{1}{n} \left| \widehat{\operatorname{tr}}(B) - \operatorname{tr}(B) \right| \|\beta^*\|_{\infty} \\ &\leq D_0 M_{\epsilon} \rho_n + D'_0 K \tau_B^{1/2} \, \|\beta^*\|_2 \, \rho_n + D_1 \, \|\beta^*\|_{\infty} \, r_{m,m} \\ &\leq D_0 M_{\epsilon} \rho_n + D'_0 K \tau_B^{1/2} \, \|\beta^*\|_2 \, \rho_n + 2D_1 K \frac{1}{\sqrt{m}} \rho_n \end{aligned}$$

Finally, we have by the union bound,  $\mathbb{P}(\mathcal{B}_0) \ge 1 - 16/m^3$ . This is the end of the proof of Theorem 11.  $\Box$ 

## 16 Conclusion

For the Lasso estimator, when we require that the stochastic error  $\epsilon$  in the response variable y as in (1a) does not approach 0 as quickly as the measurement error W in (1b) does, then the sparsity constraint becomes essentially unchanged as  $\tau_B \to 0$ . These tradeoffs are somehow different from the behavior of the Conic programming estimator versus the Lasso estimator; however, we believe the differences are minor. When  $\tau_B \to 0$  and  $M_{\epsilon} = \Omega(\tau_B^+ K \|\beta^*\|_2)$ , we set

$$\lambda \ge 2\psi \sqrt{\frac{\log m}{n}}$$
 where  $\psi := 4C_0 D'_0 K M_\epsilon$  (116)

so as to recover the regular lasso bounds in  $\ell_q$  loss for q = 1, 2 in (52) in Theorem 6. Moreover, suppose that tr(B) is given, then one can drop the second term in  $\psi$  as in (49) involving  $\|\beta^*\|_2$  entirely and hence recover the lasso bound as well.

Eventually, as  $\tau_B \rightarrow 0$ , this relaxation on d as in (63) enables the Conic Programming estimator to achieve bounds which are essentially identical to the Dantzig Selector when the design matrix  $X_0$  is a subgaussian random matrix satisfying the Restricted Eigenvalue conditions; See for example Candès and Tao (2007); Bickel et al. (2009); Rudelson and Zhou (2013). Finally, we note that the bounds corresponding to the Upper RE condition as stated in Corollary 24, Theorem 25 and Lemma 14 are not needed for Theorems 3 and 6. They are useful to ensure algorithmic convergence and to bound the optimization error for the gradient descent-type of algorithms as considered in Agarwal et al. (2012); Loh and Wainwright (2012), when one is interested in approximately solving the nonconvex optimization function (7). Our Theorem 9 illustrates this result. Our numerical results validate such algorithmic and statistical convergence properties.

### Acknowledgements

The authors thank Rob Kass, Po-Ling Loh, Seyoung Park, Kerby Shedden and Martin Wainwright for helpful discussions. We thank Professor Alexander Belloni for providing us the code implementing the Conic Programming estimator.

### A Outline

We prove Theorem 2 in Section B. In Sections C and 6.1, we present variations of the Hanson-Wright inequality as recently derived in Rudelson and Vershynin (2013) (cf. Lemma 32), concentration of measure bounds and stochastic error bounds in Lemma 27. We state and prove Lemma 27 in Section M.2, which provides key large deviation bounds in proving Theorem 11 and Lemma 20. These bounds apply to the general subgaussian model we consider in the present work.

In Sections H and I, we prove the technical lemmas for Theorems 3 and 4 respectively. In Section J, we prove the Lemmas needed for Proof of Theorem 7. In order to prove Corollary 24, we need to first state some geometric analysis results Section K. We prove Corollary 24 in Section L and Theorem 25 in Section M.

### **B Proof of Theorem 2**

Let us first define the following shorthand notation

$$\widehat{\Delta}^t = \beta^t - \widehat{\beta}$$
 and  $\delta^t = \phi(\beta^t) - \phi(\widehat{\beta})$ 

The proof of the theorem requires two technical Lemmas 28 and 30. Both are stated under assumption (118), which is stated in terms of a given tolerance  $\bar{\eta} > 0$  and integer T > 0 such that such that

$$\phi(\beta^t) - \phi(\hat{\beta}) \le \bar{\eta}, \ \forall t \ge T, \tag{117}$$

where the distance between  $\beta^t$  and the global optimizer  $\hat{\beta}$  is measured in terms of the objective function  $\phi$ , namely,  $\delta^t = \phi(\beta^t) - \phi(\hat{\beta})$ .

We first show Lemma 28 which ensures that the vector  $\widehat{\Delta}^t := \beta^t - \widehat{\beta}$  to satisfies a certain cone-type of condition. The proof is omitted, as it is a shortened proof of Lemma 1 of Loh and Wainwright (2015).

**Lemma 28.** (Iterated Cone Bound) Under the conditions of Theorem 2, suppose there exists a pair  $(\bar{\eta}, T)$  such that

$$\phi(\beta^t) - \phi(\widehat{\beta}) \le \bar{\eta}, \quad \forall t \ge T.$$
(118)

*Then for any iteration*  $t \ge T$ *, we have* 

$$\left\|\beta^t - \widehat{\beta}\right\|_1 \le 4\sqrt{d} \left\|\beta^t - \widehat{\beta}\right\|_2 + 8\sqrt{d} \left\|\widehat{\beta} - \beta^*\right\|_2 + 2 \cdot \min\left(\frac{2\overline{\eta}}{\lambda}, R\right).$$

We next state the following auxiliary result on the loss function. We use Lemma 29 in the proof of Lemma 28 and Corollary 10.

**Lemma 29.** Denote by  $\tau_{\ell}(\mathcal{L}_n) := \tau_0 \frac{\log m}{n}$  and  $\nu_{\ell} = 64d\tau_{\ell}(\mathcal{L}_n)$ . Suppose (118) holds. Let  $\bar{\epsilon}_{\text{stat}} = 8\sqrt{d}\varepsilon_{\text{stat}}$ where  $\varepsilon_{\text{stat}} = \left\|\widehat{\beta} - \beta^*\right\|_2$  and  $\epsilon = 2 \cdot \min\left(\frac{2\bar{\eta}}{\lambda}, R\right)$ . Under the assumptions of Lemma 28 we have for  $\widehat{\Delta}^t := \beta^t - \widehat{\beta}$  and t > T

$$\mathcal{T}(\widehat{\beta},\beta^t) \geq \frac{\alpha_{\ell}-\nu_{\ell}}{2} \left\|\widehat{\Delta}^t\right\|_2^2 - 2\tau_{\ell}(\mathcal{L}_n)(\bar{\epsilon}_{\text{stat}}+\epsilon)^2 \quad and \tag{119}$$

$$\phi(\beta^t) - \phi(\widehat{\beta}) \geq \mathcal{T}(\beta^t, \widehat{\beta}) \geq \frac{\alpha_\ell - \nu_\ell}{2} \left\| \widehat{\Delta}^t \right\|_2^2 - 2\tau_\ell(\mathcal{L}_n)(\overline{\epsilon}_{\text{stat}} + \epsilon)^2$$
(120)

**Lemma 30.** (Lemma 3 of Loh-Wainwright (2015)) Suppose the RSC and RSM conditions as stated in (22) and (23) hold with parameters  $(\alpha_{\ell}, \tau_{\ell}(\mathcal{L}_n))$  and  $(\alpha_u, \tau_u(\mathcal{L}_n))$  respectively. Under the conditions of Theorem 2, suppose there exists a pair  $(\bar{\eta}, T)$  such that

$$\phi(\beta^t) - \phi(\widehat{\beta}) \le \bar{\eta}, \quad \forall t \ge T.$$
(121)

Then for any iteration  $t \ge T$ , we have for  $0 < \kappa < 1$ ,

$$\begin{split} \phi(\beta^t) - \phi(\widehat{\beta}) &\leq \kappa^{t-T}(\phi(\beta^T) - \phi(\widehat{\beta})) + \frac{\xi}{1-\kappa}(\overline{\epsilon}_{\text{stat}}^2 + \epsilon^2) \quad \text{where} \\ \bar{\epsilon}_{\text{stat}} &:= 8\sqrt{d}\varepsilon_{\text{stat}} \quad \text{and} \quad \epsilon = 2 \cdot \min\left(\frac{2\bar{\eta}}{\lambda}, R\right). \end{split}$$

where the quantities  $\kappa$  and  $\psi$  are as defined in Theorem 2 (cf. (25) and (26)).

*Proof* of Theorem 2. We are now ready to put together the final argument for the theorem. First notice that (31) follows from (30) directly in view of (120) and Lemma 28, where we set  $\bar{\eta} = \delta^2$ ,  $\bar{\epsilon}_{\text{stat}} = 8\sqrt{d}\varepsilon_{\text{stat}}$  and  $\epsilon = 2\min\left(\frac{2\delta^2}{\lambda}, R\right)$ .

Following (120), we have for  $\nu_{\ell} = 64 d\tau_{\ell}(\mathcal{L}_n)$ ,

$$\frac{\alpha_{\ell} - \nu_{\ell}}{2} \left\| \widehat{\Delta}^{t} \right\|_{2}^{2} \leq \phi(\beta^{t}) - \phi(\widehat{\beta}) + 2\tau_{\ell}(\mathcal{L}_{n})(\bar{\epsilon}_{\text{stat}} + \epsilon)^{2}$$

$$\text{thus} \quad \left\| \widehat{\Delta}^{t} \right\|_{2}^{2} \leq \frac{2}{\bar{\alpha}_{\ell}} (\phi(\beta^{t}) - \phi(\widehat{\beta}) + \frac{4}{\bar{\alpha}_{\ell}} \tau_{\ell}(\mathcal{L}_{n})(\bar{\epsilon}_{\text{stat}} + \epsilon)^{2}$$

$$\leq \frac{2}{\bar{\alpha}_{\ell}} \left( \delta^{2} + 2\tau_{\ell}(\mathcal{L}_{n})(2\bar{\epsilon}_{\text{stat}}^{2} + 2\epsilon^{2}) \right)$$

$$\leq \frac{2}{\bar{\alpha}_{\ell}} \left( \delta^{2} + 2\tau_{\ell}(\mathcal{L}_{n})(128d\varepsilon_{\text{stat}}^{2} + 2\epsilon^{2}) \right)$$

$$\leq \frac{2}{\bar{\alpha}_{\ell}} \left( \delta^{2} + 4\nu_{\ell}\varepsilon_{\text{stat}}^{2} + 4\tau_{\ell}(\mathcal{L}_{n})\epsilon^{2} \right). \quad (122)$$

The remainder of the proof follows an argument in Agarwal et al. (2012). We first prove the following inequality:

$$\phi(\beta^t) - \phi(\widehat{\beta}) \le \delta^2, \quad \forall t \ge T^*(\delta)$$

We divide the iterations  $t \ge 0$  into a series of epochs  $[T_{\ell}, T_{\ell+1}]$  and defend the tolerances  $\bar{\eta}_0 > \bar{\eta}_1 > \dots$  such that

$$\phi(\beta^t) - \phi(\widehat{\beta}) \le \overline{\eta}_\ell, \quad \forall t \ge T_\ell.$$

In the first iteration, we apply Lemma 30 with  $\bar{\eta}_0 := \phi(\beta^0) - \phi(\widehat{\beta})$  to obtain

$$\phi(\beta^t) - \phi(\widehat{\beta}) \le \kappa^t (\phi(\beta^0) - \phi(\widehat{\beta})) + \frac{\xi}{1 - \kappa} (\overline{\epsilon}_{\text{stat}}^2 + 4R^2) \quad \text{for any iteration } t \ge 0$$

Set

$$\bar{\eta}_1 := \frac{2\xi}{1-\kappa} (\bar{\epsilon}_{\text{stat}}^2 + 4R^2) \text{ and } T_1 := \left\lceil \frac{\log(2\bar{\eta}_0/\bar{\eta}_1)}{\log(1/\kappa)} \right\rceil$$

Then we have for any iteration  $t \ge T_1$ 

$$\phi(\beta^t) - \phi(\widehat{\beta}) \le \bar{\eta}_1 := \frac{4\xi}{1-\kappa} \max\left\{\bar{\epsilon}_{\text{stat}}^2, 4R^2\right\}$$

The same argument can be now be applied in a recursive manner. Suppose that for some  $\ell \ge 1$ , we are given a pair  $(\bar{\eta}_{\ell}, T_{\ell})$  such that

$$\phi(\beta^t) - \phi(\widehat{\beta}) \le \bar{\eta}_\ell, \quad \forall t \ge T_\ell \tag{123}$$

We now define

$$\bar{\eta}_{\ell+1} := \frac{2\xi}{1-\kappa} (\bar{\epsilon}_{\mathrm{stat}}^2 + \epsilon_{\ell}^2) \quad \text{and} \quad T_{\ell+1} := \left\lceil \frac{\log(2\bar{\eta}_{\ell}/\bar{\eta}_{\ell+1})}{\log(1/\kappa)} \right\rceil + T_{\ell}$$

We can apply Lemma 30 to obtain for any iteration  $t \ge T_{\ell}$ 

$$\phi(\beta^t) - \phi(\widehat{\beta}) \le \kappa^{t - T_\ell}(\phi(\beta^{T_\ell}) - \phi(\widehat{\beta})) + \frac{\xi}{1 - \kappa}(\overline{\epsilon}_{\text{stat}}^2 + \varepsilon_\ell^2) \quad \text{for} \quad \varepsilon_\ell := 2\min\{\frac{\overline{\eta}_\ell}{\lambda}, R\}$$

implying that by our choice of  $\{\eta_\ell, T_\ell\}_{\ell\geq 1}$  that for all  $t\geq T_{\ell+1}$ 

$$\phi(\beta^t) - \phi(\widehat{\beta}) \le \bar{\eta}_{\ell+1} \le \frac{4\xi}{1-\kappa} \max\{\bar{\epsilon}_{\text{stat}}^2, \varepsilon_{\ell}^2\}$$

Finally, we use the recursion

$$\bar{\eta}_{\ell+1} \le \frac{4\xi}{1-\kappa} \max(\bar{\epsilon}_{\text{stat}}^2, \varepsilon_{\ell}^2), \quad T_{\ell} \le \ell + \frac{\log(2^{\ell}\bar{\eta}_0/\bar{\eta}_{\ell})}{\log(1/\kappa)}$$
(124)

to establish the recursion that

$$\bar{\eta}_{\ell+1} \le \frac{\bar{\eta}_{\ell}}{4^{2^{\ell-1}}}, \quad \varepsilon_{\ell+1} := \frac{\bar{\eta}_{\ell+1}}{\lambda} \le \frac{R}{4^{2^{\ell}}} \quad \forall \ell = 1, 2, \dots$$
 (125)

Taking these statements as given, we need to have

$$\bar{\eta}_{\ell} \leq \delta^2$$

It is sufficient to establish that

$$\frac{\lambda R}{4^{2^{\ell-1}}} \le \delta^2$$

Thus we find that the error drops below  $\delta^2$  after at most

$$\ell_{\delta} \ge \log\left(\log(R\lambda/\delta^2)/\log(4)\right)/\log 2 + 1 = \log\log(R\lambda/\delta^2)$$

epochs. Combining the above bound on  $k_{\delta}$  with the recursion (124)

$$T_{\ell} \le \ell + \frac{\log(2^{\ell}\bar{\eta}_0/\bar{\eta}_{\ell})}{\log(1/\kappa)}$$

to conclude that

$$\phi(\beta^t) - \phi(\widehat{\beta}) \le \delta^2$$

is guaranteed to hold for all iterations

$$t > \ell_{\delta} \left( 1 + \frac{\log 2}{\log(1/\kappa)} \right) + \frac{\log(\bar{\eta}_0/\delta^2)}{\log(1/\kappa)}$$

To establish (125), we start with  $\ell = 0$  and establish that for  $\bar{\epsilon}_{\text{stat}} = 8\sqrt{d}\epsilon_{\text{stat}} = o(\sqrt{d}) = o(R)$ 

$$\frac{\bar{\eta}_1}{\lambda} := \frac{4\xi}{(1-\kappa)\lambda} \max(\bar{\epsilon}_{\text{stat}}^2, 4R^2) = \frac{16R\xi}{(1-\kappa)\lambda}R \le \frac{R}{4}$$
(126)

and thus 
$$\varepsilon_1 := 2\min\{\frac{\overline{\eta}_1}{\lambda}, R\} = R/2 \le \varepsilon_0 = R.$$
 (127)

Assume that  $\bar{\epsilon}_{\text{stat}} \leq \varepsilon_1$  (otherwise, we are done at the first iteration). First, we obtain for  $\ell = 1$ ,

$$\begin{split} \bar{\eta}_2 &\leq \quad \frac{4\xi}{1-\kappa} \max(\bar{\epsilon}_{\text{stat}}^2, \varepsilon_1^2) = \frac{4\xi}{1-\kappa} \varepsilon_1^2 = \frac{4\xi}{1-\kappa} \left(\frac{2\bar{\eta}_1}{\lambda}\right)^2 \\ &\leq \quad \frac{16\xi}{1-\kappa} \frac{\bar{\eta}_1^2}{\lambda^2} \leq \frac{16\xi R}{1-\kappa} \frac{\bar{\eta}_1}{4\lambda} \leq \frac{\bar{\eta}_1}{4} \\ \text{and } \frac{\bar{\eta}_2}{\lambda} &\leq \quad \frac{\bar{\eta}_1}{4\lambda} \leq \frac{R}{16} \end{split}$$

where in the last three steps, we use the fact that  $\lambda \ge \frac{16R\xi}{(1-\kappa)}$  and (126). Thus (124) holds for  $\ell = 1$ .

Now assume that (125) holds for  $d \leq \ell$ . In the induction step, we again use the assumption that  $\varepsilon_{\ell} := 2\frac{\bar{\eta}_{\ell}}{\lambda} \geq \bar{\epsilon}_{\text{stat}}$  and obtain from (124) to obtain

$$\bar{\eta}_{\ell+1} \leq \frac{4\xi}{1-\kappa} \max(\bar{\epsilon}_{\text{stat}}^2, \varepsilon_{\ell}^2) = \frac{16\xi}{1-\kappa} \frac{\bar{\eta}_{\ell}^2}{\lambda^2} \leq \frac{16\xi}{1-\kappa} \frac{R}{4^{2^{(\ell-1)}}} \frac{\bar{\eta}_{\ell}}{\lambda} = \frac{16R\xi}{1-\kappa} \frac{1}{\lambda} \frac{\bar{\eta}_{\ell}}{4^{2^{(\ell-1)}}} \leq \frac{\bar{\eta}_{\ell}}{4^{2^{(\ell-1)}}} \frac{\bar{\eta}_{\ell}}{\lambda} \leq \frac{16\xi}{4^{2^{(\ell-1)}}} \frac{R}{\lambda} \frac{\bar{\eta}_{\ell}}{4^{2^{(\ell-1)}}} \leq \frac{R}{4^{2^{(\ell-1)}}} \frac{R}{\lambda} \frac{\bar{\eta}_{\ell}}{4^{2^{(\ell-1)}}} \leq \frac{R}{4^{2^{(\ell-1)}}} \frac{R}{\lambda} \frac{\bar{\eta}_{\ell}}{4^{2^{(\ell-1)}}} \leq \frac{R}{4^{2^{(\ell-1)}}} \frac{R}{\lambda} \frac{R}{\lambda}$$

Finally we use the bound immediately above and by induction assumption

$$\frac{\bar{\eta}_{\ell}}{\lambda} \le \frac{R}{4^{2^{\ell-1}}}$$

to obtain

$$\frac{\bar{\eta}_{\ell+1}}{\lambda} \le \frac{\bar{\eta}_{\ell}}{4^{2^{(\ell-1)}}} \frac{1}{\lambda} \le \frac{R}{4^{2^{\ell-1}}} \frac{1}{4^{2^{(\ell-1)}}} \le \frac{R}{4^{2^{\ell}}}.$$

The rest of the proof follows from that of Corollary 10. This is the end of the proof for Theorem 2. □ It remains to prove Lemma 29.

*Proof* of Lemma 29. Using the RSC condition, we have for  $\tau_{\ell}(\mathcal{L}_n) := \tau_0 \frac{\log m}{n}$  and  $\nu_{\ell} = 64 d\tau_{\ell}(\mathcal{L}_n)$ ,

$$\mathcal{T}(\widehat{\beta},\beta^{t}) \geq \frac{\alpha_{\ell}}{2} \left\| \widehat{\Delta}^{t} \right\|_{2}^{2} - \tau_{\ell}(\mathcal{L}_{n}) \left\| \widehat{\Delta}^{t} \right\|_{1}^{2}$$
(128)

$$\geq \frac{\alpha_{\ell}}{2} \left\| \widehat{\Delta}^{t} \right\|_{2}^{2} - \tau_{\ell}(\mathcal{L}_{n}) \left( 2 * 16d \left\| \widehat{\Delta}^{t} \right\|_{2}^{2} + 2(\bar{\epsilon}_{\text{stat}} + \epsilon)^{2} \right)$$
(129)

$$\geq \frac{1}{2}\bar{\alpha}_{\ell} \left\| \widehat{\Delta}^{t} \right\|_{2}^{2} - 2\tau_{\ell}(\mathcal{L}_{n})(\bar{\epsilon}_{\text{stat}} + \epsilon)^{2}$$
(130)

and by Lemma 28, for any iteration  $t \ge T$ , we have

$$\begin{aligned} \left\| \widehat{\Delta}^{t} - \widehat{\beta} \right\|_{1} &\leq 4\sqrt{d} \left\| \beta^{t} - \widehat{\beta} \right\|_{2} + 8\sqrt{d} \left\| \widehat{\beta} - \beta^{*} \right\|_{2} + 2 \cdot \min\left(\frac{2\overline{\eta}}{\lambda}, R\right) \\ &\leq 4\sqrt{d} \left\| \widehat{\Delta}^{t} \right\|_{2} + (\overline{\epsilon}_{\text{stat}} + \epsilon) \end{aligned}$$

By convexity of function g, we have

$$g(\beta^t) - g(\widehat{\beta}) - \langle \nabla g(\widehat{\beta}), \beta^t - \widehat{\beta} \rangle \ge 0$$
(131)

Thus we have

$$\begin{aligned} \phi(\beta^t) &- \phi(\widehat{\beta}) - \langle \nabla \phi(\widehat{\beta}), \beta^t - \widehat{\beta} \rangle \\ &= \mathcal{L}_n(\beta^t) - \mathcal{L}_n(\widehat{\beta}) - \langle \nabla \mathcal{L}_n(\widehat{\beta}), \beta^t - \widehat{\beta} \rangle + \lambda(g(\beta^t) - g(\widehat{\beta}) - \langle \nabla g(\widehat{\beta}), \beta^t - \widehat{\beta} \rangle ) \end{aligned}$$

Moreover, by the first order optimality condition for  $\hat{\beta}$ , we have for all feasible  $\beta^t \in \Omega$ 

$$\langle \nabla \phi(\widehat{\beta}), \beta^t - \widehat{\beta} \rangle \ge 0$$

and thus

$$\phi(\beta^t) - \phi(\widehat{\beta}) \geq \mathcal{L}_n(\beta^t) - \mathcal{L}_n(\widehat{\beta}) - \langle \nabla \mathcal{L}_n(\widehat{\beta}), \beta^t - \widehat{\beta} \rangle = \mathcal{T}(\beta^t, \widehat{\beta})$$

where similar to (128), we have

$$\begin{aligned} \mathcal{T}(\beta^{t},\widehat{\beta}) &\geq \alpha_{1} \left\|\widehat{\Delta}^{t}\right\|_{2}^{2} - \tau_{\ell}(\mathcal{L}_{n}) \left\|\widehat{\Delta}^{t}\right\|_{1}^{2} \\ &\geq \left(\alpha_{1} - 32d\tau_{\ell}(\mathcal{L}_{n})\right) \left\|\widehat{\Delta}^{t}\right\|_{2}^{2} - 2\tau_{\ell}(\mathcal{L}_{n})(\bar{\epsilon}_{\text{stat}} + \epsilon)^{2} \\ &= \left.\frac{1}{2}\bar{\alpha}_{\ell} \left\|\widehat{\Delta}^{t}\right\|_{2}^{2} - 2\tau_{\ell}(\mathcal{L}_{n})(\bar{\epsilon}_{\text{stat}} + \epsilon)^{2} \end{aligned}$$

where recall  $\nu_{\ell} = 64 d\tau_{\ell}(\mathcal{L}_n) \leq \frac{\alpha_{\ell}}{48}$ , and by Lemma 28,

$$\begin{aligned} \left| \widehat{\Delta}^{t} \right|_{1}^{2} &\leq 32d \left\| \widehat{\Delta}^{t} \right\|_{2}^{2} + 2 \left( 8\sqrt{d}\varepsilon_{\text{stat}} + 2 \cdot \min\left(\frac{2\bar{\eta}}{\lambda}, R\right) \right)^{2} \\ &\leq 32d \left\| \widehat{\Delta}^{t} \right\|_{2}^{2} + 2(\bar{\epsilon}_{\text{stat}} + \epsilon)^{2} \end{aligned}$$

### C Some auxiliary results

We first need to state the following form of the Hanson-Wright inequality as recently derived in Rudelson and Vershynin Rudelson and Vershynin (2013), and an auxiliary result in Lemma 32 which may be of independent interests.

**Theorem 31.** Let  $X = (X_1, ..., X_m) \in \mathbb{R}^m$  be a random vector with independent components  $X_i$  which satisfy  $\mathbb{E}(X_i) = 0$  and  $||X_i||_{\psi_2} \leq K$ . Let A be an  $m \times m$  matrix. Then, for every t > 0,

$$\mathbb{P}\left(\left|X^{T}AX - \mathbb{E}\left(X^{T}AX\right)\right| > t\right) \le 2\exp\left[-c\min\left(\frac{t^{2}}{K^{4} \left\|A\right\|_{F}^{2}}, \frac{t}{K^{2} \left\|A\right\|_{2}}\right)\right]$$

We note that following the proof of Theorem 31, it is clear that the following holds: Let  $X = (X_1, \ldots, X_m) \in \mathbb{R}^m$  be a random vector as defined in Theorem 31. Let Y, Y' be independent copies of X. Let A be an  $m \times m$  matrix. Then, for every t > 0,

$$\mathbb{P}\left(\left|Y^{T}AY'\right| > t\right) \le 2\exp\left[-c\min\left(\frac{t^{2}}{K^{4} \|A\|_{F}^{2}}, \frac{t}{K^{2} \|A\|_{2}}\right)\right].$$
(132)

We next need to state Lemma 32, which we prove in Section M.3.

**Lemma 32.** Let  $u, w \in S^{n-1}$ . Let  $A \succ 0$  be a  $m \times m$  symmetric positive definite matrix. Let Z be an  $n \times m$  random matrix with independent entries  $Z_{ij}$  satisfying  $\mathbb{E}Z_{ij} = 0$  and  $||Z_{ij}||_{\psi_2} \leq K$ . Let  $Z_1, Z_2$  be independent copies of Z. Then for every t > 0,

$$\mathbb{P}\left(\left|u^{T}Z_{1}A^{1/2}Z_{2}^{T}w\right| > t\right) \leq 2\exp\left(-c\min\left(\frac{t^{2}}{K^{4}\mathrm{tr}(A)}, \frac{t}{K^{2}\|A\|_{2}^{1/2}}\right)\right),\\ \mathbb{P}\left(\left|u^{T}ZAZ^{T}w - \mathbb{E}u^{T}ZAZ^{T}w\right| > t\right) \leq 2\exp\left(-c\min\left(\frac{t^{2}}{K^{4}\|A\|_{F}^{2}}, \frac{t}{K^{2}\|A\|_{2}}\right)\right)$$

where c is the same constant as defined in Theorem 31.

#### C.1 Proof of Lemma 5

First we write

$$\begin{aligned} XX^T - \operatorname{tr}(A)I_n &= \left(Z_1A^{1/2} + B^{1/2}Z_2\right)\left(Z_1A^{1/2} + B^{1/2}Z_2\right)^T - \operatorname{tr}(A)I_n \\ &= \left(Z_1A^{1/2} + B^{1/2}Z_2\right)\left(Z_2^TB^{1/2} + A^{1/2}Z_1^T\right) - \operatorname{tr}(A)I_n \\ &= Z_1A^{1/2}Z_2^TB^{1/2} + B^{1/2}Z_2Z_2^TB^{1/2} \\ &+ B^{1/2}Z_2A^{1/2}Z_1^T + Z_1AZ_1^T - \operatorname{tr}(A)I_n. \end{aligned}$$

Thus we have for  $\operatorname{tr}(B) := \frac{1}{m} \left( \|X\|_F^2 - n \operatorname{tr}(A) \right)$ 

$$\begin{split} &\frac{1}{n}(\check{\operatorname{tr}}(B) - \operatorname{tr}(B)) := \frac{1}{mn} \left( \|X\|_F^2 - n\operatorname{tr}(A) - m\operatorname{tr}(B) \right) \\ &= \frac{1}{mn} (\operatorname{tr}(XX^T) - n\operatorname{tr}(A) - m\operatorname{tr}(B)) \\ &= \frac{2}{mn} \operatorname{tr}(Z_1 A^{1/2} Z_2^T B^{1/2}) + \left( \frac{\operatorname{tr}(B^{1/2} Z_2 Z_2^T B^{1/2})}{mn} - \frac{\operatorname{tr}(B)}{n} \right) \\ &+ \frac{\operatorname{tr}(Z_1 A Z_1^T)}{mn} - \frac{\operatorname{tr}(A)}{m} \end{split}$$

By constructing a new matrix  $A_n = I_n \otimes A$  which is block diagonal with *n* identical submatrices *A* along its diagonal, we prove the following large deviation bound: for  $t_1 = C_0 K^2 ||A||_F \sqrt{n \log m}$  and  $n > \log m$ ,

$$\mathbb{P}\left(\left|\operatorname{tr}(Z_{1}AZ_{1}^{T}) - n\operatorname{tr}(A)\right| \geq t_{1}\right) = \mathbb{P}\left(\left|\operatorname{vec}\left\{Z_{1}\right\}^{T}(\mathbf{I}\otimes\mathbf{A})\operatorname{vec}\left\{Z_{1}\right\} - n\operatorname{tr}(\mathbf{A})\right| \geq t_{1}\right) \\ \leq \exp\left(-c\min\left(\frac{t_{1}^{2}}{K^{4}\|A_{n}\|_{F}^{2}}, \frac{t_{1}}{K^{2}\|A_{n}\|_{2}}\right)\right) \\ \leq 2\exp\left(-c\min\left(\frac{(C_{0}K^{2}\sqrt{n\log m}\|A\|_{F})^{2}}{nK^{4}\|A\|_{F}^{2}}, \frac{C_{0}K^{2}\sqrt{n\log m}\|A\|_{F}}{K^{2}\|A\|_{2}}\right)\right) \\ \leq 2\exp\left(-4\log m\right)$$

where the first inequality holds by Theorem 31 and the second inequality holds given that  $||A_n||_F^2 = n ||A||_F^2$ and  $||A_n||_2 = ||A||_2$ . Similarly, by constructing a new matrix  $B_m = I_m \otimes B$  which is block diagonal with *m* identical submatrices *B* along its diagonal, we prove the following large deviation bound: for  $t_2 = C_0 K^2 ||B||_F \sqrt{m \log m}$  and  $m \ge 2$ ,

$$\mathbb{P}\left(\left|\operatorname{tr}(Z_{2}^{T}BZ_{2}) - m\operatorname{tr}(B)\right| \geq t_{2}\right) = \mathbb{P}\left(\left|\operatorname{vec}\left\{Z_{2}\right\}^{T}\left(\operatorname{I}_{m}\otimes B\right)\operatorname{vec}\left\{Z_{2}\right\} - m\operatorname{tr}(B)\right| \geq t_{2}\right) \\ \leq \exp\left(-c\min\left(\frac{t_{2}^{2}}{K^{4}m \|B\|_{F}^{2}}, \frac{t_{2}}{K^{2} \|B\|_{2}}\right)\right) \\ \leq 2\exp\left(-c\min\left(\frac{(C_{0}K^{2}\sqrt{m\log m} \|B\|_{F})^{2}}{K^{4}m \|B\|_{F}^{2}}, \frac{C_{0}K^{2}\sqrt{m\log m} \|B\|_{F}}{K^{2} \|B\|_{2}}\right)\right) \\ \leq 2\exp\left(-4\log m\right).$$

Finally, we have by (132) for  $t_0 = C_0 K^2 \sqrt{\operatorname{tr}(A) \operatorname{tr}(B) \log m}$ ,

$$\mathbb{P}\left(\left|\operatorname{vec}\left\{Z_{1}\right\}^{\mathrm{T}}B^{1/2}\otimes A^{1/2}\operatorname{vec}\left\{Z_{2}\right\}\right| > t_{0}\right) \\
\leq 2\exp\left(-c\min\left(\frac{t_{0}^{2}}{K^{4}\left\|B^{1/2}\otimes A^{1/2}\right\|_{F}^{2}}, \frac{t_{0}}{K^{2}\left\|B^{1/2}\otimes A^{1/2}\right\|_{2}}\right)\right) \\
= 2\exp\left(-c\min\left(\frac{(C_{0}\sqrt{\operatorname{tr}(A)\operatorname{tr}(B)\log m})^{2}}{\operatorname{tr}(A)\operatorname{tr}(B)}, \frac{C_{0}\sqrt{\operatorname{tr}(A)\operatorname{tr}(B)\log m}}{\|B\|_{2}^{1/2}\left\|A\|_{2}^{1/2}}\right)\right) \\
\leq 2\exp(-4\log m)$$

where we used and the fact that  $r(A)r(B) \ge \log m$ ,  $\left\|B^{1/2} \otimes A^{1/2}\right\|_2 = \|B\|_2^{1/2} \|A\|_2^{1/2}$  and

$$\left\| B^{1/2} \otimes A^{1/2} \right\|_{F}^{2} = \operatorname{tr}((B^{1/2} \otimes A^{1/2})(B^{1/2} \otimes A^{1/2})) = \operatorname{tr}(B \otimes A) = \operatorname{tr}(A)\operatorname{tr}(B).$$

Thus we have with probability  $1-6/m^4$ ,

$$\begin{aligned} \frac{1}{n} \left| \dot{\operatorname{tr}}(B) - \operatorname{tr}(B) \right| &= \frac{1}{mn} \left| \operatorname{tr}(XX^{T}) - f\operatorname{tr}(A) - m\operatorname{tr}(B) \right| \\ &\leq \frac{2}{mn} \left| \operatorname{vec} \left\{ \operatorname{Z}_{1} \right\}^{\mathrm{T}} (\operatorname{B}^{1/2} \otimes \operatorname{A}^{1/2}) \operatorname{vec} \left\{ \operatorname{Z}_{2} \right\} \right| \\ &+ \left| \frac{\operatorname{tr}(Z_{2}^{T}BZ_{2})}{mn} - \frac{\operatorname{tr}(B)}{n} \right| + \left| \frac{\operatorname{tr}(Z_{1}AZ_{1}^{T})}{mn} - \frac{\operatorname{tr}(A)}{m} \right| \\ &\leq \frac{1}{mn} (2t_{0} + t_{1} + t_{2}) = \frac{\sqrt{\log m}}{\sqrt{mn}} C_{0}K^{2} \left( \frac{\|A\|_{F}}{\sqrt{m}} + 2\sqrt{\tau_{A}\tau_{B}} + \frac{\|B\|_{F}}{\sqrt{n}} \right) \\ &\leq 2C_{0} \frac{\sqrt{\log m}}{\sqrt{mn}} K^{2}D_{1} =: D_{1}r_{m,m} \end{aligned}$$

where recall  $r_{m,m} = 2C_0 K^2 \frac{\sqrt{\log m}}{\sqrt{mn}}$ ,  $D_1 = \frac{\|A\|_F}{\sqrt{m}} + \frac{\|B\|_F}{\sqrt{n}}$ , and

$$2\sqrt{\tau_A \tau_B} \le \tau_A + \tau_B \le \frac{\|A\|_F}{\sqrt{m}} + \frac{\|B\|_F}{\sqrt{n}}.$$

To see this, recall

$$m\tau_{A} = \sum_{i=1}^{m} \lambda_{i}(A) \leq \sqrt{m} (\sum_{i=1}^{m} \lambda_{i}^{2}(A))^{1/2} = \sqrt{m} \|A\|_{F}$$
(133)  
$$n\tau_{B} = \sum_{i=1}^{n} \lambda_{i}(B) \leq \sqrt{n} (\sum_{i=1}^{n} \lambda_{i}^{2}(B))^{1/2} = \sqrt{n} \|B\|_{F}$$

where  $\lambda_i(A), i = 1, ..., m$  and  $\lambda_i(B), i = 1, ..., n$  denote the eigenvalues of positive semidefinite covariance matrices A and B respectively.

Denote by  $\mathcal{B}_6$  the following event

$$\left\{\frac{1}{n}\left|\check{\operatorname{tr}}(B) - \operatorname{tr}(B)\right| \le D_1 r_{m,m}\right\}$$

Clearly  $\widehat{\operatorname{tr}}(B) := (\operatorname{\check{\operatorname{tr}}}(B))_+$  by definition (5). As a consequence, on  $\mathcal{B}_6$ ,  $\widehat{\operatorname{tr}}(B) = \operatorname{\check{\operatorname{tr}}}(B) > 0$  when  $\tau_B > D_1 r_{m,m}$ ; hence

$$\frac{1}{n}\left|\operatorname{tr}(B) - \operatorname{tr}(B)\right| = \frac{1}{n}\left|\operatorname{tr}(B) - \operatorname{tr}(B)\right| \le D_1 r_{m,m}.$$

Otherwise, it is possible that  $\check{tr}(B) < 0$ . However, suppose we set

$$\widehat{\tau}_B := \frac{1}{n} \widehat{\operatorname{tr}}(B) := \frac{1}{n} (\operatorname{\check{tr}}(B) \vee 0),$$

then we can also guarantee that

$$|\hat{\tau}_B - \tau_B| = |\tau_B| \le D_1 r_{m,m}$$
 in case  $\tau_B \le D_1 r_{m,m}$ 

The lemma is thus proved.  $\Box$ 

### **D Proof of Corollary 12**

Now following (74), we have on event  $\mathcal{B}_0$ ,

$$\left\|\widehat{\gamma} - \widehat{\Gamma}\beta^*\right\|_{\infty} \leq \rho_n \left( \left(\frac{3}{4}D_2 + D_2\frac{1}{\sqrt{m}}\right) K \left\|\beta^*\right\|_2 + D_0 M_\epsilon \right)$$

where  $2D_1 \le 2 \|A\|_2 + 2 \|B\|_2 = D_2$ , for  $(D'_0)^2 \le 2 \|B\|_2 + 2a_{\max}$ 

$$D_0 \le D'_0 \le \sqrt{2(\|B\|_2 + a_{\max})} \le 2(a_{\max} + \|B\|_2) = D_2,$$
  
and  $D'_0 \tau_B^{1/2} \le (\|B\|_2^{1/2} + a_{\max}^{1/2}) \tau_B^{1/2} \le \tau_B + \frac{1}{2}(\|B\|_2 + a_{\max}) \le \frac{3}{4}D_2$ 

given that under (A1):  $\tau_A = 1$ ,  $||A||_2 \ge a_{\max} \ge a_{\max}^{1/2} \ge 1$ . Hence the lemma holds for  $m \ge 16$  and  $\psi = C_0 D_2 K \left(K \|\beta^*\|_2 + M_\epsilon\right)$ .  $\Box$ 

### E Proof of Corollary 13

Suppose that event  $\mathcal{B}_0$  holds. Denote by  $\rho_n := C_0 K \sqrt{\frac{\log m}{n}}$ . By (74) and that fact that  $2D_1 := 2(\frac{\|A\|_F}{\sqrt{m}} + \frac{\|B\|_F}{\sqrt{n}}) \le 2(\|A\|_2^{1/2} + \|B\|_2^{1/2})(\sqrt{\tau_A} + \sqrt{\tau_B}) \le D_{\text{oracle}}D'_0$ , where recall  $D'_0 = \|B\|_2^{1/2} + a_{\max}^{1/2}$ ,

$$\begin{aligned} \left\| \widehat{\gamma} - \widehat{\Gamma} \beta^* \right\|_{\infty} &\leq D_0' K \tau_B^{1/2} \left\| \beta^* \right\|_2 \rho_n + 2D_1 K \frac{1}{\sqrt{m}} \left\| \beta^* \right\|_{\infty} \rho_n + D_0 M_{\epsilon} \rho_n \\ &\leq D_0' K \left\| \beta^* \right\|_2 \rho_n \left( \tau_B^{1/2} + \frac{D_{\text{oracle}}}{\sqrt{m}} \right) + D_0 M_{\epsilon} \rho_n \end{aligned}$$

The corollary is thus proved.  $\Box$ 

## F Proof of Lemma 14

In view of Remark F.1, Condition (78) implies that (96) in Theorem 25 holds for  $k = s_0$  and  $\varepsilon = \frac{1}{2M_A}$ . Now, by Theorem 25, we have  $\forall u, v \in E \cap S^{m-1}$ , under (A1) and (A3), condition (92) holds under event  $\mathcal{A}_0$ , and so long as  $mn \ge 4096C_0^2 D_2^2 K^4 \log m / \lambda_{\min}(A)^2$ ,

$$\begin{split} \left| u^{T} \Delta v \right| &\leq 8C \varpi(s_{0}) \varepsilon + 2C_{0} D_{2} K^{2} \sqrt{\frac{\log m}{mn}} =: \delta \text{ with} \\ \delta &\leq \frac{\lambda_{\min}(A)}{16} + \frac{\lambda_{\min}(A)}{32} = \frac{3}{32} \lambda_{\min}(A) \leq \frac{1}{8} \\ \text{ which holds for all } \varepsilon \leq \frac{1}{2} \frac{\lambda_{\min}(A)}{64C \varpi(s_{0})} := \frac{1}{2M_{A}} \leq \frac{1}{128C} \end{split}$$

with  $\mathbb{P}(\mathcal{A}_0) \ge 1 - 4 \exp\left(-c_2 \varepsilon^2 \frac{\operatorname{tr}(B)}{K^4 \|B\|_2}\right) - 2 \exp\left(-c_2 \varepsilon^2 \frac{n}{K^4}\right) - 6/m^3$ . Hence, by Corollary 24,  $\forall \theta \in \mathbb{R}^m$ ,

$$\theta^T \widehat{\Gamma}_A \theta \ge \alpha \|\theta\|_2^2 - \tau \|\theta\|_1^2 \quad \text{and} \quad \theta^T \widehat{\Gamma}_A \theta \le \widetilde{\alpha} \|\theta\|_2^2 + \tau \|\theta\|_1^2$$

where  $\alpha = \frac{5}{8}\lambda_{\min}(A)$  and  $\widetilde{\alpha} = \frac{11}{8}\lambda_{\max}(A)$  and

$$\frac{384C^2 \varpi(s_0)^2}{\lambda_{\min}(A)} \frac{\log m}{n} \le \tau = \frac{3}{8} \frac{\lambda_{\min}(A)}{s_0} \le \frac{33}{32(s_0+1)} \frac{3}{8} \frac{\lambda_{\min}(A)}{s_0} \le \frac{396C^2 \varpi^2(s_0+1)}{\lambda_{\min}(A)} \frac{\log m}{n}$$

where we plugged in  $s_0 \ge 32$  as defined in (20),

$$s_0 \leq \frac{n}{\log m} \frac{\lambda_{\min}^2(A)}{1024C^2 \varpi(s_0)^2}$$
 (134)

$$s_0 + 1 \ge \frac{n}{\log m} \frac{\lambda_{\min}^2(A)}{1024C^2 \varpi^2(s_0 + 1)}$$
 (135)

given that  $\tau_B + \rho_{\max}(s_0 + 1, A) = O(\lambda_{\max}(A))$  in view of (19) and (A3).

The lemma is thus proved in view of Remark F.1.  $\Box$ 

**Remark F.1.** Clearly the condition on  $\operatorname{tr}(B) / ||B||_2$  as stated in Lemma 14 ensures that we have for  $\varepsilon = \frac{1}{2M_A}$  and  $s_0 \simeq \frac{4n}{M_A^2 \log m}$ 

$$\varepsilon^{2} \frac{\operatorname{tr}(B)}{K^{4} \|B\|_{2}} \geq \frac{\varepsilon^{2}}{K^{4}} c' K^{4} \frac{s_{0}}{\varepsilon^{2}} \log\left(\frac{3em}{s_{0}\varepsilon}\right)$$

$$\geq c' s_{0} \log\left(\frac{6emM_{A}}{s_{0}}\right)$$

and hence

$$\exp\left(-c_2\varepsilon^2 \frac{\operatorname{tr}(B)}{K^4 \|B\|_2}\right) \leq \exp\left(-c'c_2s_0\log\left(\frac{6emM_A}{s_0}\right)\right)$$
$$\approx \exp\left(-c_3\frac{4n}{M_A^2\log m}\log\left(\frac{3eM_A^3m\log m}{2n}\right)\right)$$

#### F.1 Comparing the two type of RE conditions in Theorems 3 and 4

We define  $\text{Cone}(d_0, k_0)$ , where  $0 < d_0 < m$  and  $k_0$  is a positive number, as the set of vectors in  $\mathbb{R}^m$  which satisfy the following cone constraint:

Cone
$$(d_0, k_0) = \{x \in \mathbb{R}^m \mid \exists I \in \{1, \dots, p\}, |I| = d_0 \text{ s.t. } \|x_{I^c}\|_1 \le k_0 \|x_I\|_1\}.$$

For each vector  $x \in \mathbb{R}^p$ , let  $T_0$  denote the locations of the  $d_0$  largest coefficients of x in absolute values. The following elementary estimate Rudelson and Zhou (2013) will be used in conjunction with the RE condition. Lemma 33. For each vector  $x \in \text{Cone}(d_0, k_0)$ , let  $T_0$  denotes the locations of the  $d_0$  largest coefficients of x in absolute values. Then

$$\|x_{T_0}\|_2 \ge \frac{\|x\|_2}{\sqrt{1+k_0}}.$$
(136)

**Lemma 34.** Suppose all conditions in Lemma 14 hold. Let  $k_0 := 1+\lambda$ . Suppose that  $d_0 = o \left( \frac{s_0}{64} (1 + \frac{3\lambda}{4})^2 \right)$ . Now suppose that

$$\tau (1+3k_0)^2 2d_0 = 2\tau (4+3\lambda)^2 d_0 \le \alpha/2.$$

Then on event  $\mathcal{A}_0$ , we have  $\mathsf{RE}^2(2d_0, 3k_0, \widehat{\Gamma}_A)$  condition holds on  $\widehat{\Gamma}_A$  in the sense that

$$\min_{x \in \text{Cone}(2d_0, 3k_0)} \frac{x^T \widehat{\Gamma}_A x}{\|x_{T_0}\|_2^2} \ge \frac{\alpha}{2}.$$
(137)

Under (A2) and (A3), we could set  $d_0$  to be as large as

$$d_0 \le \frac{n}{C_A \kappa(A)^2 \log m} = O\left(\frac{\lambda_{\min}^2(A)}{\varpi^2(s_0+1)} \frac{n}{\log m}\right) \quad \text{where} \quad \kappa(A) := \frac{\lambda_{\max}(A)}{\lambda_{\min}(A)} \tag{138}$$

for some large enough constant  $C_A$ , so that  $d_0 = O(s_0)$  and (137) holds.

**Remark F.2.** We note that (137) can be understood to be the  $\mathsf{RE}(2d_0, 3k_0)$  condition on  $\widehat{\Gamma}_A$ . In view of Lemma 14, it is clear that for  $d_0 \approx \sqrt{n/\log m}$ , it holds that

$$4d_0(4+3\lambda)^2 = o(s_0)$$

given that  $\tau s_0 = O(\alpha)$  on event  $\mathcal{A}_0$ ; indeed, we have by Lemma 14 the Lower-RE condition holds for  $\widehat{\Gamma}_A := A^T A - \widehat{\operatorname{tr}}(B)I_m$ , with  $\alpha, \tau > 0$  such that

curvature 
$$\alpha = \frac{5}{8}\lambda_{\min}(A)$$
 and tolerance  $\tau := \frac{3}{8}\frac{\lambda_{\min}(A)}{s_0}$ ,

where recall  $s_0 \ge 32$  is as defined in (20); moreover, we replaced the parameter  $M_A \simeq \frac{\rho_{\max}(s_0, A) + \tau_B}{\lambda_{\min}(A)}$  with  $\kappa(A)$  in view of (19) and (A3).

*Proof.* Now following the proof Lemma 1, Part I. We have on  $\mathcal{A}_0$ , the Lower-RE condition holds for  $\Gamma_A$ . Thus for  $x \in \text{Cone}(2d_0, 3k_0) \cap S^{m-1}$  and  $\tau(1+3k_0)^2 2d_0 \leq \alpha/2$ ,

$$||x||_1^2 \le (1+3k_0)^2 ||x_{T_0}||_1^2 \le (1+3k_0)^2 2d_0 ||x_{T_0}||_2^2.$$

Thus

$$\begin{aligned} x^{T}\widehat{\Gamma}_{A}x &\geq \left(\alpha \|x\|_{2}^{2} - \tau \|x\|_{1}^{2}\right) \\ &\geq \left(\alpha \|x\|_{2}^{2} - \tau (1 + 3k_{0})^{2}2d_{0} \|x_{T_{0}}\|_{2}^{2}\right) \\ &\geq \left(\alpha - \tau (1 + 3k_{0})^{2}2d_{0}\right) \|x_{T_{0}}\|_{2}^{2} \geq \frac{\alpha}{2} \|x_{T_{0}}\|_{2}^{2}. \end{aligned}$$

Thus (137) holds. Now (138) follows from (134) which holds by definition of  $s_0$  as in (20), where  $s_0$  is tightly bounded in the sense that the relationship (134) holds.  $\Box$ 

## G Proof of Theorem 15

Denote by  $\beta = \beta^*$ . Let  $S := \text{supp } \beta$ , d = |S| and

$$v = \widehat{\beta} - \beta$$

where  $\hat{\beta}$  is as defined in (7). We first show Lemma 35, followed by the proof of Theorem 15. **Lemma 35.** Bickel et al. (2009); Loh and Wainwright (2012) Suppose that (80) holds. Suppose that there exists a parameter  $\psi$  such that

$$\sqrt{d}\tau \leq \frac{\psi}{b_0}\sqrt{\frac{\log m}{n}}, \quad and \quad \lambda \geq 4\psi\sqrt{\frac{\log m}{n}}$$

where  $b_0, \lambda$  are as defined in (7). Then  $\|v_{S^c}\|_1 \leq 3 \|v_S\|_1$ .

*Proof.* By the optimality of  $\hat{\beta}$ , we have

$$\begin{split} \lambda \left\|\beta\right\|_{1} - \lambda \left\|\widehat{\beta}\right\|_{1} &\geq \frac{1}{2}\widehat{\beta}\widehat{\Gamma}\widehat{\beta} - \frac{1}{2}\beta\widehat{\Gamma}\beta - \left\langle\widehat{\gamma}, v\right\rangle \\ &= \frac{1}{2}v\widehat{\Gamma}v + \left\langle v, \widehat{\Gamma}\beta \right\rangle - \left\langle v, \widehat{\gamma} \right\rangle \\ &= \frac{1}{2}v\widehat{\Gamma}v - \left\langle v, \widehat{\gamma} - \widehat{\Gamma}\beta \right\rangle \end{split}$$

Hence, we have for  $\lambda \ge 4\psi \sqrt{\frac{\log m}{n}}$ ,

$$\frac{1}{2}v\widehat{\Gamma}v \leq \langle v,\widehat{\gamma}-\widehat{\Gamma}\beta\rangle + \lambda\left(\|\beta\|_{1}-\|\widehat{\beta}\|_{1}\right) \\
\leq \lambda\left(\|\beta\|_{1}-\|\widehat{\beta}\|_{1}\right) + \|\widehat{\gamma}-\widehat{\Gamma}\beta\|_{\infty}\|v\|_{1}$$
(139)

Hence

$$\begin{aligned}
\upsilon \widehat{\Gamma} \upsilon &\leq \lambda \left( 2 \|\beta\|_{1} - 2 \|\widehat{\beta}\|_{1} \right) + 2\psi \sqrt{\frac{\log m}{n}} \|\upsilon\|_{1} \\
&\leq \lambda \left( 2 \|\beta\|_{1} - 2 \|\widehat{\beta}\|_{1} + \frac{1}{2} \|\upsilon\|_{1} \right) \\
&\leq \lambda \frac{1}{2} \left( 5 \|\upsilon_{S}\|_{1} - 3 \|\upsilon_{S^{c}}\|_{1} \right).
\end{aligned}$$
(140)
  
(141)

where by the triangle inequality, and  $\beta_{S^c} = 0$ , we have

$$2 \|\beta\|_{1} - 2 \|\widehat{\beta}\|_{1} + \frac{1}{2} \|v\|_{1} = 2 \|\beta_{S}\|_{1} - 2 \|\widehat{\beta}_{S}\|_{1} - 2 \|v_{S^{c}}\|_{1} + \frac{1}{2} \|v_{S}\|_{1} + \frac{1}{2} \|v_{S^{c}}\|_{1} \leq 2 \|v_{S}\|_{1} - 2 \|v_{S^{c}}\|_{1} + \frac{1}{2} \|v_{S}\|_{1} + \frac{1}{2} \|v_{S^{c}}\|_{1} \leq \frac{1}{2} (5 \|v_{S}\|_{1} - 3 \|v_{S^{c}}\|_{1}).$$

$$(142)$$

We now give a lower bound on the LHS of (139), applying the lower-RE condition as in Definition 2.2,

$$\begin{aligned}
 v^{T}\Gamma v &\geq \alpha \|v\|_{2}^{2} - \tau \|v\|_{1}^{2} \geq -\tau \|v\|_{1}^{2} \\
 thus &- v^{T}\widehat{\Gamma}v &\leq \|v\|_{1}^{2}\tau \leq \|v\|_{1} 2b_{0}\sqrt{d\tau} \\
 &\leq \|v\|_{1} 2b_{0}\frac{\psi}{b_{0}}\sqrt{\frac{\log m}{n}} = \|v\|_{1} 2\psi\sqrt{\frac{\log m}{n}} \\
 &\leq \frac{1}{2}\lambda(\|v_{S}\|_{1} + \|v_{S^{c}}\|_{1})
 \end{aligned}$$
(143)

where we use the assumption that

$$\sqrt{d}\tau \leq \frac{\psi}{b_0}\sqrt{\frac{\log m}{n}}, \quad \text{and} \quad \|\upsilon\|_1 \leq \left\|\widehat{\beta}\right\|_1 + \|\beta\|_1 \leq 2b_0\sqrt{d}$$

which holds by the triangle inequality and the fact that both  $\hat{\beta}$  and  $\beta$  have  $\ell_1$  norm being bounded by  $b_0\sqrt{d}$ . Hence by (141) and (143)

$$\begin{array}{rcl}
0 &\leq & -v\widehat{\Gamma}v + \frac{5}{2}\lambda \|v_{S}\|_{1} - \frac{3}{2}\lambda \|v_{S^{c}}\|_{1} \\
&\leq & \frac{1}{2}\lambda \|v_{S}\|_{1} + \frac{1}{2}\lambda \|v_{S^{c}}\|_{1} + \frac{5}{2}\lambda \|v_{S}\|_{1} - \frac{3}{2}\lambda \|v_{S^{c}}\|_{1} \\
&\leq & 3\lambda \|v_{S}\|_{1} - \lambda \|v_{S^{c}}\|_{1} 
\end{array}$$
(144)
$$(145)$$

Thus we have

$$\|v_{S^c}\|_1 \le 3 \|v_S\|_1$$

Thus Lemma 35 holds.  $\Box$ 

*Proof* of Theorem 15. Following the conclusion of Lemma 35, we have

$$\|v\|_{1} \le 4 \|v_{S}\|_{1} \le 4\sqrt{d} \|v\|_{2}.$$
(146)

Moreover, we have by the lower-RE condition as in Definition 2.2

$$v^{T} \widehat{\Gamma} v \geq \alpha \|v\|_{2}^{2} - \tau \|v\|_{1}^{2} \geq (\alpha - 16d\tau) \|v\|_{2}^{2} \geq \frac{1}{2} \alpha \|v\|_{2}^{2}$$
(147)

where the last inequality follows from the assumption that  $16d\tau \leq \alpha/2$ .

Combining the bounds in (147), (146) and (140), we have

$$\frac{1}{2}\alpha \|v\|_{2}^{2} \leq v^{T}\widehat{\Gamma}v \leq \lambda \left(2 \|\beta\|_{1} - 2 \|\widehat{\beta}\|_{1}\right) + 2\psi \sqrt{\frac{\log m}{n}} \|v\|_{1}$$
$$\leq \frac{5}{2}\lambda \|v_{S}\|_{1} \leq 10\lambda\sqrt{d} \|v\|_{2}$$

And thus we have  $\|v\|_2 \leq 20\lambda\sqrt{d}$ . The theorem is thus proved.  $\Box$ 

## **H** Proofs for the Lasso-type estimator

Let

$$M_{+} = \frac{32C\varpi(s_{0}+1)}{\lambda_{\min}(A)} \text{ and } \quad \varpi(s_{0}+1) = \rho_{\max}(s_{0}+1,A) + \tau_{B} =: D_{+}$$

By definition of  $s_0$ , we have  $s_0 M_A^2 \leq \frac{4n}{\log m}$  and

$$(s_0+1) \ge \frac{n}{M_+^2 \log m} \quad \text{given that} \quad \sqrt{s_0+1} \varpi(s_0+1) \quad \ge \quad \frac{\lambda_{\min}(A)}{32C} \sqrt{\frac{n}{\log m}} \tag{148}$$

To prove the first inequality in (79) and (83), we need to show that

$$d \le \frac{\alpha}{32\tau} = \frac{\alpha}{32} \frac{s_0}{\lambda_{\min}(A) - \alpha} = \frac{5s_0}{96}$$

The first inequality in (79) holds so long as

$$d \leq \frac{1}{20} \frac{1}{M_{+}^{2}} \frac{n}{\log m} \leq \frac{s_{0} + 1}{20} \leq \frac{5(s_{0} + 1)}{100} \leq \frac{5s_{0}}{96}$$
(149)

where the last inequality holds so long as  $s_0 \ge 24$ . To prove the second inequality in (83), we need to show that

$$d \le \frac{1}{\tau^2} \frac{\log m}{n} \left(\frac{\psi}{b_0}\right)^2$$
 where  $\tau = \frac{3}{5} \frac{\alpha}{s_0}$  for  $\alpha = \frac{5}{8} \lambda_{\min}(A)$ 

which in turn ensures that the second inequality in (79) holds for  $\lambda \ge 4\psi$ , for  $\psi$  appropriately chosen. We use the following inequality in the proof of Lemma 16 and Lemma 17:

$$\frac{s_{0}+1}{\alpha^{2}} \geq \frac{64}{25\lambda_{\min}(A)^{2}} \frac{1}{M_{+}^{2}} \frac{n}{\log m} \geq \left(\frac{8}{5} \frac{1}{32C\varpi(s_{0}+1)}\right)^{2} \frac{n}{\log m}$$

$$= \left(\frac{1}{20CD}\right)^{2} \frac{n}{\log m} \geq \left(\frac{1}{10CD_{2}}\right)^{2} \frac{n}{\log m}$$
(150)

where we use the fact that  $D = \varpi(s_0 + 1) = \rho_{\max}(s_0 + 1, A) + \tau_B \le ||A||_2 + ||B||_2 := D_2/2.$ 

### H.1 Proof of Lemma 16

Let  $C_A = \frac{1}{40M_+^2}$ . The first inequality in (83) holds in view of (149). Recall that  $b_0^2 \ge \|\beta^*\|_2^2 \ge \phi b_0^2$  by definition of  $0 < \phi \le 1$ . Let  $C = C_0/\sqrt{c'}$ . Hence by (82) and (150),

$$d \leq C_{A}c'D_{\phi}\frac{n}{\log m} \leq \frac{1}{40M_{+}^{2}} \left(\frac{C_{0}D_{2}}{CD_{2}}\right)^{2} D_{\phi}\frac{n}{\log m}$$

$$\leq \frac{25}{9}\frac{32}{33}\frac{32}{33}\frac{n}{M_{+}^{2}\log m} \left(\frac{1}{10CD_{2}}\right)^{2} C_{0}^{2}D_{2}^{2}D_{\phi}$$

$$\leq \frac{25}{9}\frac{32}{33}\frac{32(s_{0}+1)}{33}\frac{(s_{0}+1)}{\alpha^{2}}\frac{\log m}{n}\left(\frac{\psi}{b_{0}}\right)^{2}$$

$$\leq \frac{25}{9}\frac{(s_{0})^{2}}{\alpha^{2}}\frac{\log m}{n}\left(\frac{\psi}{b_{0}}\right)^{2}$$

where

$$C_{0}^{2}D_{2}^{2}D_{\phi} = C_{0}^{2}D_{2}^{2}\left(\frac{K^{2}M_{\epsilon}^{2}}{b_{0}^{2}} + K^{4}\phi\right)$$

$$\leq C_{0}^{2}D_{2}^{2}\frac{K^{2}}{b_{0}^{2}}(M_{\epsilon} + K \|\beta^{*}\|_{2})^{2} = \left(\frac{\psi}{b_{0}}\right)^{2}$$
(151)

for  $\psi = C_0 D_2 K(K \|\beta^*\|_2 + M_{\epsilon})$  as defined in (42). We have shown that (83) indeed holds, and the lemma is thus proved.  $\Box$ 

#### H.2 Proof of Lemma 17

defined in Theorem 31,

Let  $C_A = \frac{1}{160M_+^2}$ . The proof for  $d \leq \frac{\alpha}{32\tau} = \frac{5s_0}{96}$  follows from (149). In order to show the second inequality, we follow the same line of arguments where we need to replace one inequality. By definition of  $D'_0$ , we have  $||B||_2 + a_{\max} \leq (D'_0)^2 \leq 2(||B||_2 + a_{\max})$ .

By (84), (148) and (150), we have for  $c'' \le \left(\frac{D'_0}{D}\right)^2$ , where  $D = \varpi(s_0 + 1)$ ,

$$d \leq C_{A}c'c''D_{\phi}\frac{n}{\log m} \leq \frac{1}{160M_{+}^{2}}\frac{n}{\log m}\left(\frac{C_{0}D_{0}'}{CD}\right)^{2}D_{\phi}$$
  
$$\leq \frac{25}{9}\frac{32^{2}}{33^{2}}\left(\frac{1}{20CD}\right)^{2}\left(C_{0}^{2}(D_{0}')^{2}D_{\phi}\right)\frac{n}{M_{+}^{2}\log m}$$
  
$$\leq \frac{25}{9}\frac{32^{2}}{33^{2}}\frac{(s_{0}+1)^{2}}{\alpha^{2}}\frac{\log m}{n}\left(\frac{\psi}{b_{0}}\right)^{2} \leq \frac{25}{9}\frac{(s_{0})^{2}}{\alpha^{2}}\frac{\log m}{n}\left(\frac{\psi}{b_{0}}\right)^{2}$$

where assuming that  $s_0 \ge 32$ , we have the following inequality by definition of  $s_0$  and  $\alpha = \frac{5}{8}\lambda_{\min}(A)$ 

$$\frac{s_0+1}{\alpha^2} \frac{\log m}{n} \geq \left(\frac{8}{5} \frac{1}{32C\varpi(s_0+1)}\right)^2 \geq \left(\frac{1}{20CD}\right)^2$$

which is the same as in the proof of Lemma 16, while we replace (151) with

$$\begin{split} C_0^2 (D_0')^2 D_\phi &= C_0^2 (D_0')^2 \frac{K^4}{b_0^2} \left( \frac{M_\epsilon^2}{K^2} + \tau_B^+ \phi b_0^2 \right) \\ &\leq C_0^2 (D_0')^2 \frac{K^2}{b_0^2} \left( M_\epsilon + \tau_B^{+/2} K \, \|\beta^*\|_2 \right)^2 \leq \left( \frac{\psi}{b_0} \right)^2 \\ &\text{where} \quad D_\phi &:= \frac{K^2 M_\epsilon^2}{b_0^2} + \tau_B^+ K^4 \phi \leq \frac{K^4}{b_0^2} \left( \frac{M_\epsilon^2}{K^2} + \tau_B^+ \, \|\beta^*\|_2^2 \right) \end{split}$$

where  $\psi = C_0 D'_0 K \left( K \tau_B^{+/2} \| \beta^* \|_2 + M_{\epsilon} K \right)$  is now as defined in (49). The lemma is thus proved. **Remark H.1.** Throughout this paper, we assume that  $C_0$  is a large enough constant such that for c as

 $c\min\{C_0^2, C_0\} \ge 4. \tag{152}$ 

By definition of  $s_0$ , we have for  $\varpi^2(s_0) \ge 1$ ,

$$s_0 \varpi^2(s_0) \leq \frac{c' \lambda_{\min}^2(A)}{1024C_0^2} \frac{n}{\log m} \text{ and hence} \\ s_0 \leq \frac{c' \lambda_{\min}^2(A)}{1024C_0^2} \frac{n}{\log m} \leq \frac{\lambda_{\min}^2(A)}{1024C_0^2} \frac{n}{\log m} =: \check{s}_0$$

**Remark H.2.** The proof shows that one can take  $C = C_0/\sqrt{c'}$ , and take

$$\mathcal{V} = 3eM_A^3/2 = \frac{3e64^3C^3\varpi^3(s_0)}{2\lambda_{\min}^3(A)} \le \frac{3e64^3C_0^3\varpi^3(\check{s}_0)}{2(c')^{3/2}\lambda_{\min}^3(A)}$$

*Hence a sufficient condition on* r(B) *is:* 

$$r(B) \ge 16c' K^4 \frac{n}{\log m} \left( 3\log \frac{64C_0 \varpi(\check{s}_0)}{\sqrt{c'} \lambda_{\min}(A)} + \log \frac{3em \log m}{2n} \right).$$
(153)

## I Proofs for the Conic Programming estimator

We next provide proof for Lemmas 18 to 20 in this section.

### I.1 Proof of Lemma 18

Suppose event  $\mathcal{B}_0$  holds. Then by the proof of Corollary 12,

$$\begin{aligned} \left\| \frac{1}{n} X^T (y - X\beta^*) + \frac{1}{n} \widehat{\operatorname{tr}}(B)\beta^* \right\|_{\infty} &= \left\| \widehat{\gamma} - \widehat{\Gamma}\beta^* \right\|_{\infty} \\ &\leq 2C_0 D_2 K^2 \left\| \beta^* \right\|_2 \sqrt{\frac{\log m}{n}} + C_0 D_0 K M_{\epsilon} \sqrt{\frac{\log m}{n}} \\ &=: \mu \left\| \beta^* \right\|_2 + \omega. \end{aligned}$$

The lemma follows immediately for the chosen  $\mu, \omega$  as in (85) given that  $(\beta^*, \|\beta^*\|_2) \in \Upsilon$ .  $\Box$ 

### I.2 Proof of Lemma 19

By optimality of  $(\widehat{\beta}, \widehat{t})$ , we have

$$\left\|\widehat{\beta}\right\|_{1} + \lambda \left\|\widehat{\beta}\right\|_{2} \le \left\|\widehat{\beta}\right\|_{1} + \lambda \widehat{t} \le \left\|\beta^{*}\right\|_{1} + \lambda \left\|\beta^{*}\right\|_{2}$$

Thus we have for  $S := \operatorname{supp}(\beta^*)$ ,

$$\left\|\widehat{\beta}\right\|_{1} = \left\|\widehat{\beta}_{S^{c}}\right\|_{1} + \left\|\widehat{\beta}_{S}\right\|_{1} \leq \left\|\beta^{*}\right\|_{1} + \lambda\left(\left\|\beta^{*}\right\|_{2} - \left\|\widehat{\beta}\right\|_{2}\right)$$

Now by the triangle inequality,

$$\begin{split} \left\| \widehat{\beta}_{S^{c}} \right\|_{1} &= \| v_{S^{c}} \|_{1} \leq \| \beta_{S}^{*} \|_{1} - \left\| \widehat{\beta}_{S} \right\|_{1} + \lambda (\| \beta^{*} \|_{2} - \left\| \widehat{\beta} \right\|_{2}) \\ &\leq \| v_{S} \|_{1} + \lambda (\| \beta^{*} \|_{2} - \left\| \widehat{\beta} \right\|_{2}) \\ &\leq \| v_{S} \|_{1} + \lambda (\| \beta^{*} \|_{2} - \left\| \widehat{\beta}_{S} \right\|_{2}) \\ &= \| v_{S} \|_{1} + \lambda \| v_{S} \|_{2} \leq (1 + \lambda) \| v_{S} \|_{1}. \end{split}$$

The lemma thus holds given

$$\widehat{t} \leq \frac{1}{\lambda} (\|\beta^*\|_1 - \|\widehat{\beta}\|_1) + \|\beta^*\|_2 \leq \frac{1}{\lambda} \|v\|_1 + \|\beta^*\|_2$$

## I.3 Proof of Lemma 20

Recall the following shorthand notation:

$$D_0 = (\sqrt{\tau_B} + \sqrt{a_{\max}}) \text{ and } D_2 = 2(||A||_2 + ||B||_2)$$

First we rewrite an upper bound for  $v = \hat{\beta} - \beta^*$ , D = tr(B) and  $\hat{D} = \hat{tr}(B)$ 

$$\begin{aligned} \left\| X_0^T X_0 v \right\|_{\infty} &= \left\| (X - W)^T X_0 (\widehat{\beta} - \beta^*) \right\|_{\infty} \le \left\| X^T X_0 (\widehat{\beta} - \beta^*) \right\|_{\infty} + \left\| W^T X_0 v \right\|_{\infty} \\ &\le \left\| X^T (X \widehat{\beta} - y) - \widehat{D} \widehat{\beta} \right\|_{\infty} + \left\| X^T \epsilon \right\|_{\infty} + \left\| (X^T W - D) \widehat{\beta} \right\|_{\infty} \\ &+ \left\| (\widehat{D} - D) \widehat{\beta} \right\|_{\infty} + \left\| W^T X_0 v \right\|_{\infty} \end{aligned}$$

where

$$\begin{aligned} \left\| X^T X_0(\widehat{\beta} - \beta^*) \right\|_{\infty} &\leq \left\| X^T (X_0 \widehat{\beta} - y + \epsilon) \right\|_{\infty} \\ &= \left\| X^T ((X - W) \widehat{\beta} - y) \right\|_{\infty} + \left\| X^T \epsilon \right\|_{\infty} \\ &\leq \left\| X^T (X \widehat{\beta} - y) - \widehat{D} \widehat{\beta} \right\|_{\infty} + \left\| X^T \epsilon \right\|_{\infty} \\ &+ \left\| (X^T W - D) \widehat{\beta} \right\|_{\infty} + \left\| (\widehat{D} - D) \widehat{\beta} \right\|_{\infty}. \end{aligned}$$

On event  $\mathcal{B}_0$ , we have by Lemma 19 and the fact that  $\widehat{\beta} \in \Upsilon$ 

$$I := \left\| \widehat{\gamma} - \widehat{\Gamma} \widehat{\beta} \right\|_{\infty} = \left\| \frac{1}{n} X^T (y - X \widehat{\beta}) + \frac{1}{n} \widehat{D} \widehat{\beta} \right\|_{\infty} \le \mu \widehat{t} + \omega$$
$$\le \quad \mu (\frac{1}{\lambda} \| v \|_1 + \| \beta^* \|_2) + \omega$$
$$= \quad 2D_2 K \rho_n (\frac{1}{\lambda} \| v \|_1 + \| \beta^* \|_2) + D_0 \rho_n M_{\epsilon}$$

and on event  $\mathcal{B}_4$ ,

$$\begin{split} II &:= \frac{1}{n} \left\| X^T \epsilon \right\|_{\infty} \leq \frac{1}{n} ( \left\| X_0^T \epsilon \right\|_{\infty} + \left\| W^T \epsilon \right\|_{\infty} ) \\ &\leq \rho_n M_{\epsilon} (a_{\max}^{1/2} + \sqrt{\tau_B}) = D_0 \rho_n M_{\epsilon} \end{split}$$

Thus on event  $\mathcal{B}_0$ , we have

$$I + II \le 2D_2 K \rho_n(\frac{1}{\lambda} \|v\|_1 + \|\beta^*\|_2) + 2D_0 \rho_n M_{\epsilon} = \mu(\frac{1}{\lambda} \|v\|_1 + \|\beta^*\|_2) + 2\omega.$$

Now on event  $\mathcal{B}_6$ , we have for  $2D_1 \leq D_2$ 

$$IV := \left\| (\widehat{D} - D)\widehat{\beta} \right\|_{\infty} \leq \left\| \widehat{D} - D \right\| \left\| \widehat{\beta} \right\|_{\infty} \leq 2D_1 K \frac{1}{\sqrt{m}} \rho_n(\|\beta^*\|_{\infty} + \|v\|_{\infty})$$
$$\leq D_2 K \frac{1}{\sqrt{m}} \rho_n(\|\beta^*\|_2 + \|v\|_1)$$

On event  $\mathcal{B}_5 \cap \mathcal{B}_{10}$ , we have

$$III := \frac{1}{n} \left\| (X^T W - D) \widehat{\beta} \right\|_{\infty} \leq \frac{1}{n} \left\| (X^T W - D) \beta^* \right\|_{\infty} + \frac{1}{n} \left\| (X^T W - D) v \right\|_{\infty}$$
  
$$\leq \frac{1}{n} \left\| X_0^T W \beta^* \right\|_{\infty} + \frac{1}{n} \left\| (W^T W - D) \beta^* \right\|_{\infty}$$
  
$$+ \frac{1}{n} \left( \left\| (Z^T B Z - \operatorname{tr}(B) I_m) \right\|_{\max} + \left\| X_0^T W \right\|_{\max} \right) \|v\|_1$$
  
$$\leq \rho_n K \left( \frac{\|B\|_F}{\sqrt{n}} + \sqrt{\tau_B} a_{\max}^{1/2} \right) \left( \|v\|_1 + \|\beta^*\|_2 \right)$$
  
and  $V = \frac{1}{n} \left\| W^T X_0 v \right\|_{\infty} \leq \frac{1}{n} \left\| W^T X_0 \right\|_{\max} \|v\|_1 \leq \rho_n K \sqrt{\tau_B} a_{\max}^{1/2} \|v\|_1.$ 

Thus we have on  $\mathcal{B}_0 \cap \mathcal{B}_{10}$ , for  $D_0 \leq D_2$  and  $\tau_A = 1$ 

$$III + IV + V \leq \rho_n K \left( \|B\|_2 + \tau_B + a_{\max} + \frac{2}{\sqrt{m}} (\|A\|_2 + \|B\|_2) \right) (\|v\|_1 + \|\beta^*\|_2)$$
  
$$\leq \rho_n K (4 \|B\|_2 + 3 \|A\|_2) (\|v\|_1 + \|\beta^*\|_2)$$
  
$$\leq 2D_2 K \rho_n (\|v\|_1 + \|\beta^*\|_2)$$
  
$$\leq \mu (\|v\|_1 + \|\beta^*\|_2)$$

Thus we have

$$\begin{aligned} \left\| \frac{1}{n} X_0^T X_0 v \right\|_{\infty} &\leq I + II + III + IV + V \\ &\leq \mu(\frac{1}{\lambda} \|v\|_1 + \|\beta^*\|_2) + 2D_0 M_{\epsilon} \rho_n + \mu(\|v\|_1 + \|\beta^*\|_2) \\ &\leq 2\mu \|\beta^*\|_2 + \mu(\frac{1}{\lambda} + 1) \|v\|_1 + 2\omega. \end{aligned}$$

The lemma thus holds.  $\Box$ 

# J Proof for Theorem 7

We prove Lemmas 21 to 23 in this section.

### J.1 Proof of Lemma 21

Suppose event  $\mathcal{B}_0$  holds. Then by the proof of Corollary 13, we have for  $D'_0 = ||B||_2^{1/2} + a_{\max}^{1/2}$  and  $\tau_B^{+/2} = \sqrt{\tau_B} + \frac{D_{\text{oracle}}}{\sqrt{m}}$ , where  $D_{\text{oracle}} = 2(||B||_2^{1/2} + ||A||_2^{1/2})$ ,

$$\left\|\widehat{\gamma} - \widehat{\Gamma}\beta^*\right\|_{\infty} \leq D_0'\tau_B^{+/2}K\rho_n \|\beta^*\|_2 + D_0M_\epsilon\rho_n.$$

The lemma follows immediately for  $\mu, \omega$  as chosen in (89).  $\Box$ 

#### J.2 Proof of Lemma 22

We first show (90) and (91). Recall  $r_{m,m} := 2C_0K^2\sqrt{\frac{\log m}{mn}} \ge 2C_0K^2\frac{\log^{1/2}m}{m}$ . By Lemma 5, we have on event  $\mathcal{B}_6$ ,

$$|\widehat{\tau}_B - \tau_B| \leq D_1 r_{m,m}.$$

Moreover, we have under (A1)  $1 = \tau_A \le D_1 := \frac{\|A\|_F}{m^{1/2}} + \frac{\|B\|_F}{n^{1/2}}$  in view of (133). And

$$D_1 \le ||A||_2 + ||B||_2 \le (\frac{D_{\text{oracle}}}{2})^2$$

and hence

$$\sqrt{D_1} \le \frac{D_{\text{oracle}}}{2} = \|B\|_2^{1/2} + \|A\|_2^{1/2}.$$

By definition and construction, we have  $\tau_B, \hat{\tau}_B \ge 0$ ,

$$\begin{aligned} \left| \hat{\tau}_B^{1/2} - \tau_B^{1/2} \right| &\leq \hat{\tau}_B^{1/2} + \tau_B^{1/2}; \\ \text{and hence} \quad \left| \hat{\tau}_B^{1/2} - \tau_B^{1/2} \right|^2 &\leq \left| (\hat{\tau}_B^{1/2} + \tau_B^{1/2}) (\hat{\tau}_B^{1/2} - \tau_B^{1/2}) \right| = |\hat{\tau}_B - \tau_B| \end{aligned}$$

Thus, on event  $\mathcal{B}_6$ , we have

$$\left| \hat{\tau}_B^{1/2} - \tau_B^{1/2} \right| \leq \sqrt{|\hat{\tau}_B - \tau_B|} \leq \sqrt{D_1} r_{m,m}^{1/2} \leq \frac{D_{\text{oracle}}}{2} r_{m,m}^{1/2}$$

Thus we have for  $C_6 \ge D_{\text{oracle}} \ge 2\sqrt{D_1}$  and  $D_{\text{oracle}} = 2(||A||_2^{1/2} + ||B||_2^{1/2})$ ,

$$\hat{\tau}_B^{1/2} - \frac{D_{\text{oracle}}}{2} r_{m,m}^{1/2} \le \tau_B^{1/2} \le \hat{\tau}_B^{1/2} + \frac{D_{\text{oracle}}}{2} r_{m,m}^{1/2}$$
(154)

Thus we have for  $\tau_B^{+/2}$  as defined in (48), (154) and the fact that

$$r_{m,m}^{1/2} \ge \sqrt{2C_0} K \frac{(\log m)^{1/4}}{\sqrt{m}} \ge 2/\sqrt{m} \text{ for } m \ge 16 \text{ and } C_0 \ge 1,$$

the following inequalities hold: for  $K \ge 1$ ,

$$\tau_{B}^{+/2} := \tau_{B}^{1/2} + D_{\text{oracle}} m^{-1/2}$$

$$\leq \hat{\tau}_{B}^{1/2} + \frac{D_{\text{oracle}}}{2} r_{m,m}^{1/2} + \frac{D_{\text{oracle}}}{2} r_{m,m}^{1/2}$$

$$\leq \hat{\tau}_{B}^{1/2} + D_{\text{oracle}} r_{m,m}^{1/2} \leq \tilde{\tau}_{B}^{1/2}$$
(155)

where the last inequality holds by the choice of  $\tilde{\tau}_B^{1/2} \geq \hat{\tau}_B^{1/2} + D_{\text{oracle}} r_{m,m}^{1/2}$  as in (57). Moreover, we have on event  $\mathcal{B}_6$ , by (154)

$$\begin{split} \widetilde{\tau}_{B}^{1/2} &:= \ \widehat{\tau}_{B}^{1/2} + C_{6} r_{m,m}^{1/2} \leq \tau_{B}^{1/2} + \frac{D_{\text{oracle}}}{2} r_{m,m}^{1/2} + C_{6} r_{m,m}^{1/2} \\ &\leq \ \tau_{B}^{1/2} + \frac{3}{2} C_{6} r_{m,m}^{1/2} \\ \widetilde{\tau}_{B} &:= \ (\widehat{\tau}_{B}^{1/2} + C_{6} r_{m,m}^{1/2})^{2} \leq 2\widehat{\tau}_{B} + 2C_{6}^{2} r_{m,m} \\ &\leq \ 2\tau_{B} + 2D_{1} r_{m,m} + 2C_{6}^{2} r_{m,m} \\ &\leq \ 2\tau_{B} + \frac{D_{\text{oracle}}^{2}}{2} r_{m,m} + 2C_{6}^{2} r_{m,m} \leq 2\tau_{B} + 3C_{6}^{2} r_{m,m} \end{split}$$

and thus (90) and (91) hold given that  $2D_1 \leq D_{\mathrm{oracle}}^2/2 \leq C_6^2/2$ . Finally, we have

$$\widetilde{\tau}_B^{1/2} \tau_B^- \le (\tau_B^{1/2} + \frac{3}{2} C_6 r_{m,m}^{1/2}) \tau_B^- \le \frac{\tau_B^{1/2} + \frac{3}{2} C_6 r_{m,m}^{1/2}}{\tau_B^{1/2} + 2 C_6 r_{m,m}^{1/2}} \le 1$$

for  $\tau_B^-$  as defined in (54).  $\Box$ 

**Remark J.1.** The set  $\Upsilon$  in our setting is equivalent to the following: for  $\mu, \omega$  as defined in (57) and  $\beta \in \mathbb{R}^m$ ,

$$\Upsilon = \left\{ (\beta, t) : \left\| \frac{1}{n} X^T (y - X\beta) + \frac{1}{n} \widehat{\operatorname{tr}}(B)\beta \right\|_{\infty} \le \mu t + \omega, \left\|\beta\right\|_2 \le t \right\}.$$
(156)

### J.3 Proof of Lemma 23

For the rest of the proof, we will follow the notation in the proof for Lemma 20. Notice that the bounds as stated in Lemma 19 remain true with  $\omega$ ,  $\mu$  chosen as in (89), so long as  $(\beta^*, \|\beta^*\|_2) \in \Upsilon$ . This indeed holds by Lemma 21: for  $\omega$  and  $\mu$  (57) as chosen in Theorem 7, we have by (155),

$$\mu \asymp D_0' \widetilde{\tau}_B^{1/2} K \rho_n \ge D_0' K \rho_n \tau_B^{+/2}$$

where  $\tau_B^{+/2} = (\sqrt{\tau_B} + \frac{D_{\text{oracle}}}{\sqrt{m}})$ , which ensures that  $(\beta^*, \|\beta^*\|_2) \in \Upsilon$  by Lemma 21.

On event  $\mathcal{B}_0$ , we have by Lemma 19 and the fact that  $\widehat{\beta} \in \Upsilon$  as in (156)

$$\begin{split} I + II &:= \left\| \widehat{\gamma} - \widehat{\Gamma} \widehat{\beta} \right\|_{\infty} + \frac{1}{n} \left\| X^T \epsilon \right\|_{\infty} \\ &\leq \left\| \frac{1}{n} X^T (y - X \widehat{\beta}) + \frac{1}{n} \widehat{D} \widehat{\beta} \right\|_{\infty} + \omega \le \mu \widehat{t} + 2\omega \\ &\leq \mu (\frac{1}{\lambda} \| v \|_1 + \| \beta^* \|_2) + 2\omega \end{split}$$

for  $\omega, \mu$  as chosen in (57). Now on event  $\mathcal{B}_6$ , we have

$$IV := \left\| (\widehat{D} - D)\widehat{\beta} \right\|_{\infty} \leq \left\| \widehat{D} - D \right\| \left\| \widehat{\beta} \right\|_{\infty} \leq 2D_1 K \frac{1}{\sqrt{m}} \rho_n(\|\beta^*\|_{\infty} + \|v\|_{\infty})$$
$$\leq D_0' \frac{D_{\text{oracle}}}{\sqrt{m}} K \rho_n(\|\beta^*\|_2 + \|v\|_1)$$

where  $2D_1 \leq D_{\text{oracle}}D'_0$  for  $1 \leq D'_0 := \|B\|_2^{1/2} + a_{\max}^{1/2}$  and  $D_{\text{oracle}} = 2\left(\|B\|_2^{1/2} + \|A\|_2^{1/2}\right)$ , where  $a_{\max} \geq \tau_A = 1$  under (A1). Hence

$$III + IV + V \leq \rho_n K \sqrt{\tau_B} \left( \|B\|_2^{1/2} + a_{\max}^{1/2} \right) (\|v\|_1 + \|\beta^*\|_2) + 2D_1 K \frac{1}{\sqrt{m}} \rho_n (\|\beta^*\|_2 + \|v\|_1) + \rho_n K \sqrt{\tau_B} a_{\max}^{1/2} \|v\|_1 \leq D'_0 K \rho_n (\|v\|_1 + \|\beta^*\|_2) (\sqrt{\tau_B} + \frac{D_{\text{oracle}}}{\sqrt{m}}) + \rho_n K \sqrt{\tau_B} a_{\max}^{1/2} \|v\|_1 \leq D'_0 K \rho_n \tau_B^{+/2} (\|v\|_1 + \|\beta^*\|_2) + D'_0 K \rho_n \sqrt{\tau_B} \|v\|_1 \leq C_0 D'_0 K^2 \sqrt{\frac{\log m}{n}} (\tau_B^{1/2} + \frac{D_{\text{oracle}}}{\sqrt{m}}) (2 \|v\|_1 + \|\beta^*\|_2) \leq \mu (2 \|v\|_1 + \|\beta^*\|_2)$$

for  $\mu$  as defined in (57) in view of (155). Thus we have

$$\begin{split} I + II + III + IV + V &\leq \mu(\frac{1}{\lambda} \|v\|_1 + \|\beta^*\|_2) + 2\omega + \mu(2 \|v\|_1 + \|\beta^*\|_2) \\ &= 2\mu((1 + \frac{1}{2\lambda}) \|v\|_1 + \|\beta^*\|_2) + 2\omega \end{split}$$

and the improved bounds as stated in the Lemma thus holds.  $\Box$ 

# K Some geometric analysis results

Let us define the following set of vectors in  $\mathbb{R}^m$ :

$$Cone(s) := \{ v : \|v\|_1 \le \sqrt{s} \|v\|_2 \}$$

For each vector  $x \in \mathbb{R}^m$ , let  $T_0$  denote the locations of the *s* largest coefficients of *x* in absolute values. Any vector  $x \in S^{m-1}$  satisfies:

$$\left\|x_{T_{0}^{c}}\right\|_{\infty} \leq \left\|x_{T_{0}}\right\|_{1} / s \leq \frac{\left\|x_{T_{0}}\right\|_{2}}{\sqrt{s}}$$
(157)

We need to state the following result from Mendelson et al. (2008). Let  $S^{m-1}$  be the unit sphere in  $\mathbb{R}^m$ , for  $1 \le s \le m$ ,

$$U_s := \{x \in \mathbb{R}^m : |\operatorname{supp}(x)| \le s\}$$
(158)

The sets  $U_s$  is an union of the *s*-sparse vectors. The following three lemmas are well-known and mostly standard; See Mendelson et al. (2008) and Loh and Wainwright (2012).

**Lemma 36.** For every  $1 \le s \le m$  and every  $I \subset \{1, \ldots, m\}$  with  $|I| \le s$ ,

$$\sqrt{|I|}B_1^m \cap S^{m-1} \subset 2\operatorname{conv}\left(U_s \cap S^{m-1}\right) =: 2\operatorname{conv}\left(\bigcup_{|J| \le s} E_J \cap S^{m-1}\right)$$

and moreover, for  $\rho \in (0, 1]$ .

$$\sqrt{|I|}B_1^m \cap \rho B_2^m \subset (1+\rho)\operatorname{conv}\left(U_s \cap B_2^m\right) =: (1+\rho)\operatorname{conv}\left(\bigcup_{|J| \le s} E_J \cap S^{m-1}\right)$$

*Proof.* Fix  $x \in \mathbb{R}^m$ . Let  $x_{T_0}$  denote the subvector of x confined to the locations of its s largest coefficients in absolute values; moreover, we use it to represent its 0-extended version  $x' \in \mathbb{R}^p$  such that  $x'_{T^c} = 0$  and  $x'_{T_0} = x_{T_0}$ . Throughout this proof,  $T_0$  is understood to be the locations of the s largest coefficients in absolute values in x.

Moreover, let  $(x_i^*)_{i=1}^m$  be non-increasing rearrangement of  $(|x_i|)_{i=1}^m$ . Denote by

$$L = \sqrt{s}B_1^m \cap \rho B_2^m$$
  
$$R = 2 \operatorname{conv} \left( \bigcup_{|J| \le s} E_J \cap B_2^m \right) = 2 \operatorname{conv} \left( E \cap B_2^m \right)$$

Any vector  $x \in \mathbb{R}^m$  satisfies:

$$\left\|x_{T_{0}^{c}}\right\|_{\infty} \leq \left\|x_{T_{0}}\right\|_{1}/s \leq \frac{\left\|x_{T_{0}}\right\|_{2}}{\sqrt{s}}$$
(159)

It follows that for any  $\rho > 0$ ,  $s \ge 1$  and for all  $z \in L$ , we have the  $i^{th}$  largest coordinate in absolute value in z is at most  $\sqrt{s}/i$ ,

$$\sup_{z \in L} \langle x, z \rangle \leq \max_{\|z\|_2 \le \rho} \langle x_{T_0}, z \rangle + \max_{\|z\|_1 \le \sqrt{s}} \langle x_{T_0^c}, z \rangle$$
$$\leq \rho \|x_{T_0}\|_2 + \|x_{T_0^c}\|_{\infty} \sqrt{s}$$
$$\leq \|x_{T_0}\|_2 (\rho + 1)$$

where clearly  $\max_{\|z\|_2 \leq \rho} \langle x_{T_0}, z \rangle = \rho \sum_{i=1}^s (x_i^{*2})^{1/2}$ . And denote by  $S^J := S^{m-1} \cap E_J$ ,

$$\sup_{z \in R} \langle x, z \rangle = (1+\rho) \max_{J:|J| \le s} \max_{z \in S^J} \langle x, z \rangle$$
$$= (1+\rho) \|x_{T_0}\|_2$$

given that for a convex function  $\langle x, z \rangle$ , the maximum happens at an extreme point, and in this case, it happens for z such that z is supported on  $T_0$ , such that  $z_{T_0} = \frac{x_{T_0}}{\|x_{T_0}\|_2}$ , and  $z_{T_0^c} = 0$ .  $\Box$ 

**Lemma 37.** Let  $1/5 > \delta > 0$ . Let  $E = \bigcup_{|J| \le s} E_J$  for 0 < s < m/2 and  $k_0 > 0$ . Let  $\Delta$  be a  $m \times m$  matrix such that

$$\left| u^{T} \Delta v \right| \le \delta \quad \forall u, v \in E \cap S^{m-1}$$
(160)

Then for all  $v \in (\sqrt{s}B_1^m \cap B_2^m)$ , we have

$$\left|v^T \Delta v\right| \leq 4\delta. \tag{161}$$

Proof. First notice that

$$\max_{\nu \in \left(\sqrt{s}B_1^m \cap B_2^m\right)} \left| v^T \Delta v \right| \leq \max_{w, u \in \left(\sqrt{s}B_1^m \cap B_2^m\right)} \left| w^T \Delta u \right|$$
(162)

Now that we have decoupled u and w on the RHS of (162), we first fix u. Then for any fixed  $u \in S^{m-1}$ and matrix  $\Delta \in \mathbb{R}^{m \times m}$ ,  $f(w) = |w^T \Delta u|$  is a convex function of w, and hence for  $w \in (\sqrt{s}B_1^m \cap B_2^m) \subset 2 \operatorname{conv} \left(\bigcup_{|J| \leq s} E_J \cap S^{m-1}\right)$ ,

$$\max_{w \in \left(\sqrt{s}B_1^m \cap B_2^m\right)} \left| w^T \Delta u \right| \leq 2 \max_{w \in \operatorname{conv}(E \cap S^{m-1})} \left| w^T \Delta u \right|$$
$$= 2 \max_{w \in E \cap S^{m-1}} \left| w^T \Delta u \right|$$

where the maximum occurs at an extreme point of the set  $conv(E \cap S^{m-1})$ , because of the convexity of the function f(w).

Clearly the RHS of (162) is bounded by

$$\max_{u,w\in\left(\sqrt{s}B_1^m\cap B_2^m\right)} \begin{vmatrix} w^T\Delta u \end{vmatrix} = \max_{u\in\left(\sqrt{s}B_1^m\cap B_2^m\right)} \max_{w\in\left(\sqrt{s}B_1^m\cap B_2^m\right)} |w^T\Delta u|$$
$$\leq 2\max_{u\in\left(\sqrt{s}B_1^m\cap B_2^m\right)} \max_{w\in\left(E\cap S^{m-1}\right)} |w^T\Delta u|$$
$$= 2\max_{u\in\left(\sqrt{s}B_1^m\cap B_2^m\right)} g(u)$$

where the function g of  $u \in \left(\sqrt{s}B_1^m \cap B_2^m\right)$  is defined as

$$g(u) = \max_{w \in (E \cap S^{m-1})} \left| w^T \Delta u \right|$$

which is convex since it is the maximum of a function  $f_w(u) := |w^T \Delta u|$  which is convex in u for each  $w \in (E \cap S^{m-1})$ . Thus we have for  $u \in (\sqrt{s}B_1^m \cap B_2^m) \subset 2 \operatorname{conv} \left(\bigcup_{|J| \le s} E_J \cap S^{m-1}\right) =: 2 \operatorname{conv} \left(E \cap S^{m-1}\right)$ 

$$\max_{u \in \left(\sqrt{s}B_1^m \cap B_2^m\right)} g(u) \leq 2 \max_{u \in \operatorname{conv}(E \cap S^{m-1})} g(u)$$
$$= 2 \max_{u \in E \cap S^{m-1}} g(u)$$
(163)

$$= 2 \max_{u \in E \cap S^{m-1}} \max_{w \in E \cap S^{m-1}} |w^T \Delta u| \le 4\delta$$
(164)

where (163) holds given that the maximum occurs at an extreme point of the set  $conv(E \cap B_2^m)$ , because of the convexity of the function g(u).  $\Box$ 

**Corollary 38.** Suppose all conditions in Lemma 37 hold. Then  $\forall v \in \text{Cone}(s)$ ,

$$\left| v^T \Delta v \right| \leq 4\delta \left\| v \right\|_2^2. \tag{165}$$

*Proof.* It is sufficient to show that  $\forall v \in \text{Cone}(s) \cap S^{m-1}$ ,

$$\left| v^T \Delta v \right| \leq 4\delta.$$

Denote by Cone := Cone(s). Clearly this set of vectors satisfy:

$$\operatorname{Cone} \cap S^{m-1} \subset \left(\sqrt{s}B_1^m \cap B_2^m\right)$$

Thus (165) follows from (161).  $\Box$ 

**Remark K.1.** Suppose we relax the definition of Cone(s) to be:

$$Cone(s) := \{ v : \|v\|_1 \le 2\sqrt{s} \, \|v\|_2 \}$$

Clearly,  $\operatorname{Cone}(s, 1) \subset \operatorname{Cone}(s)$ . given that  $\forall u \in \operatorname{Cone}(s, 1)$ , we have

$$\|u\|_{1} \leq 2 \|u_{T_{0}}\|_{1} \leq 2\sqrt{s} \|u_{T_{0}}\|_{2} \leq 2\sqrt{s} \|u\|_{2}$$

**Lemma 39.** Suppose all conditions in Lemma 37 hold. Then for all  $v \in \mathbb{R}^m$ ,

$$|v^{T}\Delta v| \le 4\delta(||v||_{2}^{2} + \frac{1}{s} ||v||_{1}^{2})$$
(166)

*Proof.* The lemma follows given that  $\forall v \in \mathbb{R}^m$ , one of the following must hold:

if 
$$v \in \operatorname{Cone}(s) |v^T \Delta v| \leq 4\delta ||v||_2^2$$
 (167)

otherwise 
$$|v^T \Delta v| \leq \frac{4\delta}{s} ||v||_1^2$$
, (168)

leading to the same conclusion in (166). We have shown (167) in Lemma 37. Let  $Cone(s)^c$  be the complement set of Cone(s) in  $\mathbb{R}^m$ . That is, we focus now on the set of vectors such that

$$Cone(s)^{c} := \{ v : \|v\|_{1} \ge \sqrt{s} \, \|v\|_{2} \}$$

and show that for  $u = \sqrt{s} \frac{v}{\|v\|_1}$ ,

$$rac{\left|v^T\Delta v
ight|}{\left\|v
ight\|_1^2} \hspace{2mm}:= \hspace{2mm} rac{1}{s}\left|u^T\Delta u
ight| \leq rac{1}{s}\delta$$

where the last inequality holds by Lemma 37 given that

$$u \in (\sqrt{s}B_1^m \cap B_2^m) \subset 2 \operatorname{conv}\left(\bigcup_{|J| \le s} E_J \cap B_2^m\right)$$

and thus

$$\frac{\left|v^{T}\Delta v\right|}{\left\|v\right\|_{1}^{2}} \leq \frac{1}{s} \sup_{u \in \sqrt{s}B_{1}^{m} \cap B_{2}^{m}} \left|u^{T}\Delta u\right| \leq \frac{1}{s} 4\delta$$

### L Proof of Corollary 24

First we show that for all  $v \in \mathbb{R}^m$ , (169) holds. It is sufficient to check that the condition (160) in Lemma 37 holds. Then, (169) follows from Lemma 39: for  $v \in \mathbb{R}^m$ ,

$$\left| v^{T} \Delta v \right| \le 4\delta(\left\| v \right\|_{2}^{2} + \frac{1}{k} \left\| v \right\|_{1}^{2}) \le \frac{3}{8} \lambda_{\min}(A)(\left\| v \right\|_{2}^{2} + \frac{1}{k} \left\| v \right\|_{1}^{2}).$$
(169)

The Lower and Upper RE conditions thus immediately follow. The Corollary is thus proved.

## M Proof of Theorem 25

We first state the following preliminary results in Lemmas 40 and 41; their proofs appear in Section M.1. Throughout this section, the choice of  $C = C_0/\sqrt{c'}$  satisfies the conditions on C in Lemmas 40 and 41, where recall  $\min\{C_0, C_0^2\} \ge 4/c$  for c as defined in Theorem 31. For a set  $J \subset \{1, \ldots, m\}$ , denote  $F_J = A^{1/2}E_J$  where recall  $E_J = \operatorname{span}\{e_j : j \in J\}$ . Let Z be an  $n \times m$  random matrix with independent entries  $Z_{ij}$  satisfying  $\mathbb{E}Z_{ij} = 0, 1 = \mathbb{E}Z_{ij}^2 \le ||Z_{ij}||_{\psi_2} \le K$ . Let  $Z_1, Z_2$  be independent copies of Z. Lemma 40. Suppose all conditions in Theorem 25 hold. Let

$$E = \bigcup_{|J|=k} E_J \cap S^{m-1}$$

Suppose that for some c' > 0 and  $\varepsilon \leq \frac{1}{C}$ , where  $C = C_0/\sqrt{c'}$ ,

$$r(B) := \frac{\operatorname{tr}(B)}{\|B\|_2} \geq c' k K^4 \frac{\log(3em/k\varepsilon)}{\varepsilon^2}.$$
(170)

Then for all vectors  $u, v \in E \cap S^{m-1}$ , on event  $\mathcal{B}_1$ , where  $\mathbb{P}(\mathcal{B}_1) \ge 1 - 2 \exp\left(-c_2 \varepsilon^2 \frac{\operatorname{tr}(B)}{K^4 ||B||_2}\right)$  for  $c_2 \ge 2$ ,

$$\left| u^T Z^T B Z v - \mathbb{E} u^T Z^T B Z v \right| \leq 4C \varepsilon \operatorname{tr}(B)$$

**Lemma 41.** Suppose that  $\varepsilon \leq 1/C$ , where C is as defined in Lemma 40. Suppose that (170) holds. Let

$$E = \bigcup_{|J|=k} E_J \quad and \quad F = \bigcup_{|J|=k} F_J.$$
(171)

Then on event  $\mathcal{B}_2$ , where  $\mathbb{P}(\mathcal{B}_2) \geq 1 - 2 \exp\left(-c_2 \varepsilon^2 \frac{\operatorname{tr}(B)}{K^4 \|B\|_2}\right)$  for  $c_2 \geq 2$ , we have for all vectors  $u \in E \cap S^{m-1}$  and  $w \in F \cap S^{m-1}$ ,

$$\left| w^T Z_1^T B^{1/2} Z_2 u \right| \leq \frac{C \varepsilon \operatorname{tr}(B)}{(1-\varepsilon)^2 \|B\|_2^{1/2}} \leq 4C \varepsilon \operatorname{tr}(B) / \|B\|_2^{1/2}.$$

In fact, the same conclusion holds for all  $y, w \in F \cap S^{m-1}$ ; and in particular, for B = I, we have the following.

**Corollary 42.** Suppose all conditions in Lemma 40 hold. Suppose that  $F = A^{1/2}E$  for E as defined in Lemma 40. Let

$$n \geq c' k K^4 \frac{\log(3em/k\varepsilon)}{\varepsilon^2}.$$
(172)

Then on event  $\mathcal{B}_3$ , where  $\mathbb{P}(\mathcal{B}_3) \ge 1 - 2 \exp\left(-c_2 \varepsilon^2 n \frac{1}{K^4}\right)$ , we have for all vectors  $w, y \in F \cap S^{m-1}$  and  $\varepsilon \le 1/C$  for C is as defined in Lemma 40,

$$\left| y^T (\frac{1}{n} Z^T Z - I) w \right| \leq 4C\varepsilon.$$
(173)

We prove Lemmas 40 and 41 and Corollary 42 in Section M.1. We are now ready to prove Theorem 25.

*Proof* of Theorem 25. Recall the following for  $X_0 = Z_1 A^{1/2}$ ,

$$\Delta := \widehat{\Gamma}_A - A := \frac{1}{n} X^T X - \frac{1}{n} \widehat{\operatorname{tr}}(B) I_m - A$$
  
=  $(\frac{1}{n} X_0^T X_0 - A) + \frac{1}{n} (W^T X_0 + X_0^T W) + \frac{1}{n} (W^T W - \widehat{\operatorname{tr}}(B) I_m).$ 

Notice that

$$\begin{aligned} \left| u^{T}(\widehat{\Gamma}_{A} - A)v \right| &= \left| u^{T}(X^{T}X - \widehat{\operatorname{tr}}(B)I_{m} - A)v \right| \\ &\leq \left| u^{T}(\frac{1}{n}X_{0}^{T}X_{0} - A)v \right| + \left| u^{T}\frac{1}{n}(W^{T}X_{0} + X_{0}^{T}W)v \right| + \left| u^{T}(\frac{1}{n}W^{T}W - \frac{\widehat{\operatorname{tr}}(B)}{f}I_{m})v \right| \\ &\leq \left| u^{T}A^{1/2}\frac{1}{n}Z_{1}^{T}Z_{1}A^{1/2}v - u^{T}Av \right| + \left| u^{T}\frac{1}{n}(W^{T}X_{0} + X_{0}^{T}W)v \right| \\ &+ \left| u^{T}(\frac{1}{n}Z_{2}^{T}BZ_{2} - \tau_{B}I_{m})v \right| + \frac{1}{n}\left| \widehat{\operatorname{tr}}(B) - \operatorname{tr}(B) \right| \left| u^{T}v \right| =: I + II + III + IV. \end{aligned}$$

For  $u \in E \cap S^{m-1}$ , define  $h(u) := \frac{A^{1/2}u}{\|A^{1/2}u\|_2}$ . The conditions in (170) and (172) hold for k. We first bound the middle term as follows. Fix  $u, v \in E \cap S^{m-1}$  Then on event  $\mathcal{B}_2$ , for  $\Upsilon = Z_1^T B^{1/2} Z_2$ ,

$$\begin{aligned} \left| u^{T}(W^{T}X_{0} + X_{0}^{T}W)v \right| &= \left| u^{T}Z_{2}^{T}B^{1/2}Z_{1}A^{1/2}v + u^{T}A^{1/2}Z_{1}^{T}B^{1/2}Z_{2}v \right| \\ &\leq \left| u^{T}\Upsilon^{T}h(v) \right| \left\| A^{1/2}v \right\|_{2} + \left| h(u)^{T}\Upsilon v \right| \left\| A^{1/2}u \right\|_{2} \\ &\leq 2 \max_{w \in F \cap S^{m-1}, v \in E \cap S^{m-1}} \left| w^{T}\Upsilon v \right| \rho_{\max}^{1/2}(k, A) \\ &\leq 8C\varepsilon \operatorname{tr}(B) \left( \frac{\rho_{\max}(k, A)}{\|B\|_{2}} \right)^{1/2}. \end{aligned}$$

We now use Lemma 40 to bound both I and III. We have for C as defined in Lemma 40, on event  $\mathcal{B}_1 \cap \mathcal{B}_3$ ,

$$|u^T(Z_2^T B Z_2 - \operatorname{tr}(B) I_m)v| \leq 4C\varepsilon \operatorname{tr}(B).$$

Moreover, by Corollary 42, we have on event  $\mathcal{B}_3$ , for all  $u, v \in E \cap S^{m-1}$ ,

$$\begin{aligned} \left| u^{T}(\frac{1}{n}X_{0}^{T}X_{0} - A)v \right| &= \left| u^{T}A^{1/2}Z^{T}ZA^{1/2}v - u^{T}Av \right| \\ &= \left| h(u)^{T}(\frac{1}{n}Z^{T}Z - I)h(v) \right| \left\| A^{1/2}u \right\|_{2} \left\| A^{1/2}v \right\|_{2} \\ &\leq \frac{1}{n}\max_{w,y\in F\cap S^{m-1}} \left| w^{T}(Z^{T}Z - I)y \right| \rho_{\max}(k, A) \\ &\leq 4C\varepsilon\rho_{\max}(k, A). \end{aligned}$$

Thus we have on event  $\mathcal{B}_1\cap\mathcal{B}_2\cap\mathcal{B}_3$  and for  $au_B:=\mathrm{tr}(B)/n$ 

$$I + II + III \leq 4C\varepsilon \left(\rho_{\max}(k, A) + 2\tau_B \left(\frac{\rho_{\max}(k, A)}{\|B\|_2}\right)^{1/2} + \tau_B\right)$$
  
$$\leq 8C\varepsilon \left(\tau_B + \rho_{\max}(k, A)\right).$$

On event  $\mathcal{B}_6$ , we have for  $D_1$  as defined in Lemma 5,

$$IV \le |\hat{\tau}_B - \tau_B| \le 2C_0 D_1 K^2 \sqrt{\frac{\log m}{mn}}.$$

The theorem thus holds by the union bound.  $\Box$ 

#### M.1 Proofs of Lemmas 40 and 41 and Corollary 42

Throughout the following proofs, we denote by  $r(B) = \frac{\operatorname{tr}(B)}{\|B\|_2}$ . Let  $\varepsilon \leq \frac{1}{C}$  where C is large enough so that  $cc'C^2 \geq 4$ , and hence the choice of  $C = C_0/\sqrt{c'}$  satisfies our need.

*Proof* of Lemma 40. First we prove concentration bounds for all pairs of  $u, v \in \Pi'$ , where  $\Pi' \subset \mathbb{S}^{m-1}$  is an  $\varepsilon$ -net of E. Let  $t = CK^2 \varepsilon \operatorname{tr}(B)$ . We have by Lemma 32, and the union bound,

$$\mathbb{P}\left(\exists u, v \in \Pi', \left| u^T Z^T B Z v - \mathbb{E} u^T Z^T B Z v \right| > t\right) \\
\leq 2 \left| \Pi' \right|^2 \exp\left[ -c \min\left(\frac{t^2}{K^4 \left\| B \right\|_F^2}, \frac{t}{K^2 \left\| B \right\|_2}\right) \right] \\
\leq 2 \left| \Pi' \right|^2 \exp\left[ -c \min\left(C^2, \frac{CK^2}{\varepsilon}\right) \frac{\varepsilon^2 r(B)}{K^4} \right] \leq 2 \exp\left( -c_2 \varepsilon^2 r(B) / K^4 \right)$$

where we use the fact that  $\|B\|_F^2 \le \|B\|_2 \operatorname{tr}(B)$ , and

$$|\Pi'| \le \binom{m}{k} (3/\varepsilon)^k \le \exp(k \log(3em/k\varepsilon))$$

while

$$c\min\left(C^2, \frac{CK^2}{\varepsilon}\right)\varepsilon^2 \frac{r(B)}{K^4} = cC^2\varepsilon^2 \frac{\operatorname{tr}(B)}{\|B\|_2 K^4} \ge cC_0^2 k\log\left(\frac{3em}{k\varepsilon}\right) \ge 4k\log\left(\frac{3em}{k\varepsilon}\right)$$

Denote by  $\mathcal{B}_2$  the event such that for  $\Lambda := \frac{1}{\operatorname{tr}(B)}(Z^T B Z - I)$ ,

$$\sup_{u,v\in\Pi'} \left| v^T \Lambda u \right| \leq C\varepsilon =: r'_{k,n}$$

holds. A standard approximation argument shows that under  $\mathcal{B}_2$  and for  $\varepsilon \leq 1/2$ ,

$$\sup_{x,y\in\mathbb{S}^{m-1}\cap E} \left| y^T \Lambda x \right| \le \frac{r'_{k,n}}{(1-\varepsilon)^2} \le 4C\varepsilon.$$
(174)

The lemma is thus proved.  $\Box$ 

*Proof* of Lemma 41. By Lemma 32, we have for  $t = C\varepsilon \operatorname{tr}(B) / ||B||_2^{1/2}$  for  $C = C_0 / \sqrt{c'}$ 

$$\begin{split} \mathbb{P}\left(\left|w^{T}Z_{1}^{T}B^{1/2}Z_{2}u\right| > t\right) &\leq \exp\left(-c\min\left(\frac{C^{2}\frac{\operatorname{tr}(B)^{2}}{\|B\|_{2}}\varepsilon^{2}}{K^{4}\operatorname{tr}(B)}, \frac{C\varepsilon\operatorname{tr}(B)}{K^{2}\|B\|_{2}}\right)\right) \\ &\leq 2\exp\left(-c\min\left(\frac{C^{2}\varepsilon^{2}r_{B}}{K^{4}}, \frac{C\varepsilon r_{B}}{K^{2}}\right)\right) \\ &\leq 2\exp\left(-c\min\left(C^{2}, \frac{CK^{2}}{\varepsilon}\right)\varepsilon^{2}r_{B}/K^{4}\right) \end{split}$$

Choose an  $\varepsilon$ -net  $\Pi' \subset S^{m-1}$  such that

$$\Pi' = \bigcup_{|J|=k} \Pi'_{J} \quad \text{where} \quad \Pi'_{J} \subset E_{J} \cap S^{m-1}$$
(175)

is an  $\varepsilon$ -net for  $E_J \cap S^{m-1}$  and

$$\left|\Pi'\right| \le \binom{m}{k} (3/\varepsilon)^k \le \exp(k \log(3em/k\varepsilon)).$$

Similarly, choose  $\varepsilon$ -net  $\Pi$  of  $F \cap S^{m-1}$  of size at most  $\exp(k \log(3em/k\varepsilon))$ . By the union bound and Lemma 32, and for  $K^2 \ge 1$ ,

$$\mathbb{P}\left(\exists w \in \Pi, u \in \Pi' \ s.t. \ \left| w^T Z_1^T B^{1/2} Z_2 u \right| \ge C \varepsilon \operatorname{tr}(B) / \|B\|_2^{1/2} \right)$$
  
$$\le \ \left| \Pi' \right| |\Pi| 2 \exp\left(-c \min\left(CK^2/\varepsilon, C^2\right) \varepsilon^2 r_B / K^4\right)$$
  
$$\le \ \exp\left(2k \log(3em/k\varepsilon)\right) 2 \exp\left(-cC^2 \varepsilon^2 r_B / K^4\right)$$
  
$$\le \ 2 \exp\left(-c_2 \varepsilon^2 r_B / K^4\right)$$

where C is large enough such that  $cc'C^2 := C' > 4$  and for  $\varepsilon \leq \frac{1}{C}$ ,

$$c\min\left(CK^2/\varepsilon, C^2\right)\varepsilon^2 \frac{\operatorname{tr}(B)}{\|B\|_2 K^4} \ge C'k\log(3em/k\varepsilon) \ge 4k\log(3em/k\varepsilon).$$

Denote by  $\Upsilon := Z_1^T B^{1/2} Z_2$ . A standard approximation argument shows that if

$$\sup_{\boldsymbol{v}\in\Pi,\boldsymbol{u}\in\Pi'} |\boldsymbol{w}^T \boldsymbol{\Upsilon} \boldsymbol{u}| \le C\varepsilon \frac{\operatorname{tr}(B)}{\|B\|_2^{1/2}} =: r_{k,n}$$

an event which we denote by  $\mathcal{B}_2$ , then for all  $u \in E$  and  $w \in F$ ,

$$\left| w^T Z_1^T B^{1/2} Z_2 u \right| \le \frac{r_{k,n}}{(1-\varepsilon)^2}.$$
 (176)

The lemma thus holds for  $c_2 \ge C'/2 \ge 2$ .  $\Box$ 

*Proof* of Corollary 42. Clearly (173) implies that (170) holds for B = I. Clearly (172) holds following the analysis of Lemma 40 by setting B = I, while replacing event  $\mathcal{B}_1$  with  $\mathcal{B}_3$ , which denotes an event such that

$$\sup_{u,v\in\Pi} \frac{1}{n} \left| v^T (Z^T Z - I) u \right| \leq C\varepsilon$$

The rest of the proof follows by replacing E with F everywhere. The corollary thus holds.  $\Box$ 

#### M.2 Stochastic error bounds

Following Lemma 32, we have for all t > 0,  $B \succ 0$  being an  $n \times n$  symmetric positive definite matrix, and  $v, w \in \mathbb{R}^m$ 

$$\mathbb{P}\left(\left|v^{T}Z_{1}^{T}B^{1/2}Z_{2}w\right| > t\right) \leq 2\exp\left[-c\min\left(\frac{t^{2}}{K^{4}\mathrm{tr}(B)}, \frac{t}{K^{2}\|B\|_{2}^{1/2}}\right)\right] \quad (177)$$

$$\mathbb{P}\left(\left|v^{T}Z^{T}BZw - \mathbb{E}v^{T}Z^{T}BZw\right| > t\right) \leq 2\exp\left(-c\min\left(\frac{t^{2}}{K^{4}\|B\|_{F}^{2}}, \frac{t}{K^{2}\|B\|_{2}}\right)\right).$$

*Proof* of Lemma 27. Let  $e_1, \ldots, e_m \in \mathbb{R}^m$  be the canonical basis spanning  $\mathbb{R}^m$ . Let  $x_1, \ldots, x_m, x'_1, \ldots, x'_m \in \mathbb{R}^n$  be the column vectors  $Z_1, Z_2$  respectively. Let  $Y \sim e_1^T Z_0^T$ . Let  $w_i = \frac{A^{1/2} e_i}{\|A^{1/2} e_i\|_2}$  for all *i*. Clearly the condition on the stable rank of *B* guarantees that

$$n \ge r(B) = \frac{\operatorname{tr}(B)}{\|B\|_2} = \frac{\operatorname{tr}(B) \|B\|_2}{\|B\|_2^2} \ge \|B\|_F^2 / \|B\|_2^2 \ge \log m.$$

By (132), we obtain for  $t' = C_0 M_{\epsilon} K \sqrt{\operatorname{tr}(B) \log m}$  and  $t = C_0 K^2 \sqrt{\log m} \operatorname{tr}(B)^{1/2}$ :

$$\mathbb{P}\left(\exists j, \left|\epsilon^{T}B^{1/2}Z_{2}e_{j}\right| > t'\right) = \\
\mathbb{P}\left(\exists j, \frac{M_{\epsilon}}{K} \left|e_{1}^{T}Z_{0}^{T}B^{1/2}Z_{2}e_{j}\right| > C_{0}M_{\epsilon}K\sqrt{\log m}\mathrm{tr}(B)^{\frac{1}{2}}\right) \\
\leq \exp(\log m)\mathbb{P}\left(\left|Y^{T}B^{1/2}x_{j}'\right| > C_{0}K^{2}\sqrt{\log m}\mathrm{tr}(B)^{\frac{1}{2}}\right) \leq 2/m^{3}$$

where the last inequality holds by the union bound, given that  $\frac{\operatorname{tr}(B)}{\|B\|_2} \ge \log m$ , and for all j

$$\begin{split} \mathbb{P}\left(\left|Y^{T}B^{1/2}x_{j}'\right| > t\right) &\leq 2\exp\left(-c\min\left(\frac{t^{2}}{K^{4}\mathrm{tr}(B)}, \frac{t}{K^{2} \|B\|_{2}^{1/2}}\right)\right), \\ &\leq 2\exp\left(-c\min\left(C_{0}^{2}\log m, \frac{C_{0}\log^{1/2}m\sqrt{\mathrm{tr}(B)}}{\|B\|_{2}^{1/2}}\right)\right) \\ &\leq 2\exp\left(-c\min(C_{0}^{2}, C_{0})\log m\right) \leq 2\exp\left(-4\log m\right). \end{split}$$

Let  $v, w \in S^{m-1}$ . Thus we have by Lemma 32, for  $t_0 = C_0 M_{\epsilon} K \sqrt{n \log m}$  and  $\tau = C_0 K^2 \sqrt{n \log m}$ ,  $w_j = \frac{A^{1/2} e_j}{\|A^{1/2} e_j\|_2}$  and  $n \ge \log m$ ,

$$\mathbb{P}\left(\exists j, \left|\epsilon^{T} Z_{1} w_{j}\right| > t_{0}\right) \leq \mathbb{P}\left(\exists j, \frac{M_{\epsilon}}{K} \left|Y^{T} Z_{1} w_{j}\right| > C_{0} M_{\epsilon} K \sqrt{n \log m}\right)$$
  
$$\leq m \mathbb{P}\left(\left|Y^{T} Z_{1} w_{j}\right| > C_{0} K^{2} \sqrt{n \log m}\right)$$
  
$$= \exp(\log m) \mathbb{P}\left(\left|e_{1}^{T} Z_{0}^{T} Z_{1} w_{j}\right| > \tau\right) \leq 2 \exp\left(-c \min\left(\frac{\tau^{2}}{n K^{4}}, \frac{\tau}{K^{2}}\right)\right) =: V$$

where

$$V \leq 2 \exp\left(-c \min\left(\frac{(C_0 K^2 \sqrt{n \log m})^2}{n K^4} \frac{C_0 K^2 \sqrt{n \log m}}{K^2}\right) + \log m\right)$$
  
$$\leq 2m \exp\left(-c \min\left(C_0^2 \log m, C_0 \log^{1/2} m \sqrt{n}\right)\right)$$
  
$$\leq 2m \exp\left(-c \min(C_0^2, C_0) \log m\right) \leq 2 \exp\left(-3 \log m\right).$$

Therefore we have with probability at least  $1 - 4/m^3$ ,

$$\begin{aligned} \left\| Z_{2}^{T} B^{\frac{1}{2}} \epsilon \right\|_{\infty} &:= \max_{j=1,\dots,m} \left\langle \epsilon^{T} B^{1/2} Z_{2}, e_{j} \right\rangle \\ &\leq t' = C_{0} M_{\epsilon} K \sqrt{\operatorname{tr}(B) \log m} \\ \left\| A^{\frac{1}{2}} Z_{1}^{T} \epsilon \right\|_{\infty} &:= \max_{j=1,\dots,m} \left\langle A^{1/2} e_{j}, Z_{1}^{T} \epsilon \right\rangle \\ &\leq \max_{j=1,\dots,m} \left\| A^{1/2} e_{j} \right\|_{2} \max_{j=1,\dots,m} \left\langle w_{j}, Z_{1}^{T} \epsilon \right\rangle \\ &\leq a_{\max}^{1/2} t_{0} = a_{\max}^{1/2} C_{0} M_{\epsilon} K \sqrt{n \log m}. \end{aligned}$$

The "moreover" part follows exactly the same arguments as above. Denote by  $\bar{\beta}^* := \beta^* / \|\beta^*\|_2 \in E \cap S^{m-1}$ and  $w_i := A^{1/2} e_i / \|A^{1/2} e_i\|_2$ . By (177)

$$\mathbb{P}\left(\exists i, \langle w_i, Z_1^T B^{1/2} Z_2 \bar{\beta}^* \rangle \geq C_0 K^2 \sqrt{\log m} \operatorname{tr}(B)^{1/2}\right)$$
  
$$\leq \sum_{i=1}^m \mathbb{P}\left(\langle w_i, Z_1^T B^{1/2} Z_2 \bar{\beta}^* \rangle \geq C_0 K^2 \sqrt{\log m} \operatorname{tr}(B)\right)$$
  
$$\leq 2 \exp\left(-c \min\left(C_0^2 \log m, C_0 \log m\right) + \log m\right) \leq 2/m^3.$$

Now for  $t = C_0 K^2 \sqrt{\log m} \left\|B\right\|_F$ , and  $\left\|B\right\|_F / \left\|B\right\|_2 \ge \sqrt{\log m}$ ,

$$\mathbb{P}\left(\exists e_i: \langle e_i, (Z^T B Z - \operatorname{tr}(B) I_m) \bar{\beta}^* \rangle \geq C_0 K^2 \sqrt{\log m} \|B\|_F\right)$$
  
$$\leq 2m \exp\left[-c \min\left(\frac{t^2}{K^4 \|B\|_F^2}, \frac{t}{K^2 \|B\|_2}\right)\right] \leq 2/m^3.$$

By the two inequalities immediately above, we have with probability at least  $1 - 4/m^3$ ,

$$\begin{aligned} \|X_0^T W \beta^*\|_{\infty} &= \left\| A^{1/2} Z_1^T B^{1/2} Z_2 \beta^* \right\|_{\infty} \\ &\leq \|\beta^*\|_2 \max_{e_i} \left\| A^{1/2} e_i \right\|_2 \left( \sup_{w_i} \langle w_i, Z_1^T B^{1/2} Z_2 \bar{\beta}^* \rangle \right) \\ &\leq C_0 K^2 \|\beta^*\|_2 \sqrt{\log m} a_{\max}^{1/2} \sqrt{\operatorname{tr}(B)} \end{aligned}$$

and

$$\begin{aligned} \left\| (Z^T B Z - \operatorname{tr}(B) I_m) \beta^* \right\|_{\infty} &= \left\| (Z^T B Z - \operatorname{tr}(B) I_m) \bar{\beta}^* \right\|_{\infty} \|\beta^*\|_2 \\ &= \|\beta^*\|_2 \left( \sup_{e_i} \left\langle e_i, (Z^T B Z - \operatorname{tr}(B) I_m) \bar{\beta}^* \right\rangle \right) \\ &\leq C_0 K^2 \|\beta^*\|_2 \sqrt{\log m} \|B\|_F. \end{aligned}$$

The last two bounds follow exactly the same arguments as above, except that we replace  $\beta^*$  with  $e_j, j = 1, \ldots, m$  and apply the union bounds to  $m^2$  events instead of m, and thus  $\mathbb{P}(\mathcal{B}_{10}) \ge 1 - 4/m^2$ ,  $\Box$ 

### M.3 Proof of Lemma 32

Lemma 43 is a well-known fact.

**Lemma 43.** Let  $A_{uw} := (u \otimes w) \otimes A$  where  $u, w \in \mathbb{S}^{m-1}$  where  $p \ge 2$ . Then  $||A_{uw}||_2 \le ||A||_2$  and  $||A_{uw}||_F \le ||A||_F$ .

*Proof* of Lemma 32. Let  $z_1, \ldots, z_n, z'_1, \ldots, z'_n \in \mathbb{R}^m$  be the row vectors  $Z_1, Z_2$  respectively. Notice that we can write the quadratic form as follows:

$$u^{T} Z_{1} A^{1/2} Z_{2}^{T} w = \sum_{i,j=1,m} u_{i} w_{j} z_{i} A^{1/2} z_{j}'$$

$$= \operatorname{vec} \left\{ Z_{1}^{\mathrm{T}} \right\}^{\mathrm{T}} \left( (\mathbf{u} \otimes \mathbf{w}) \otimes \mathbf{A}^{1/2} \right) \operatorname{vec} \left\{ Z_{2}^{\mathrm{T}} \right\}$$

$$=: \operatorname{vec} \left\{ Z_{1}^{\mathrm{T}} \right\}^{\mathrm{T}} \mathbf{A}_{\mathrm{uw}}^{1/2} \operatorname{vec} \left\{ Z_{2}^{\mathrm{T}} \right\},$$

$$u^{T} Z A Z^{T} w = \operatorname{vec} \left\{ \mathbf{Z}^{\mathrm{T}} \right\}^{\mathrm{T}} \left( (\mathbf{u} \otimes \mathbf{w}) \otimes \mathbf{A} \right) \operatorname{vec} \left\{ \mathbf{Z}^{\mathrm{T}} \right\}$$

$$=: \operatorname{vec} \left\{ \mathbf{Z}^{\mathrm{T}} \right\}^{\mathrm{T}} \mathbf{A}_{\mathrm{uw}} \operatorname{vec} \left\{ \mathbf{Z}^{\mathrm{T}} \right\}$$

where clearly by independence of  $Z_1, Z_2$ ,

$$\mathbb{E}\operatorname{vec}\left\{ \mathbf{Z}_{1}^{\mathrm{T}}\right\}^{\mathrm{T}}\left(\left(\mathbf{u}\otimes\mathbf{w}\right)\otimes\mathbf{A}^{1/2}\right)\operatorname{vec}\left\{ \mathbf{Z}_{2}^{\mathrm{T}}\right\} = 0, \text{ and}$$
$$\mathbb{E}\operatorname{vec}\left\{ \mathbf{Z}\right\}^{\mathrm{T}}\left(\left(\mathbf{u}\otimes\mathbf{u}\right)\otimes\mathbf{A}\right)\operatorname{vec}\left\{ \mathbf{Z}\right\} = \operatorname{tr}\left(\left(u\otimes u\right)\otimes A\right) = \operatorname{tr}(A)$$

Thus we invoke (132) and Lemma 43 to show the concentration bounds on event  $\{|u^T Z_1 A^{1/2} Z_2^T w| > t\}$ :

$$\mathbb{P}\left(\left|u^{T} Z_{1} A^{1/2} Z_{2}^{T} w\right| > t\right) \leq 2 \exp\left(-\min\left(\frac{t^{2}}{K^{4} \left\|A_{uw}^{1/2}\right\|_{F}^{2}}, \frac{t}{K^{2} \left\|A_{uw}^{1/2}\right\|_{2}}\right)\right) \\ \leq 2 \exp\left(-\min\left(\frac{t^{2}}{K^{4} \mathrm{tr}(A)}, \frac{t}{K^{2} \left\|A^{1/2}\right\|_{2}}\right)\right).$$

Similarly, we have by Theorem 31 and Lemma 43,

$$\mathbb{P}\left(\left|u^{T}ZAZ^{T}w - \mathbb{E}u^{T}ZAZ^{T}w\right| > t\right)$$

$$\leq 2\exp\left(-c\min\left(\frac{t^{2}}{K^{4} \|A_{uw}\|_{F}^{2}}, \frac{t}{K^{2} \|A_{uw}\|_{2}}\right)\right)$$

$$\leq 2\exp\left(-c\min\left(\frac{t^{2}}{K^{4} \|A\|_{F}^{2}}, \frac{t}{K^{2} \|A\|_{2}}\right)\right).$$

The Lemma thus holds.  $\Box$ 

# References

AGARWAL, A., NEGAHBAN, S. and WAINWRIGHT, M. (2012). Fast global convergence of gradient methods for high-dimensional statistical recovery. *Annals of Statistics* **40**.

- ALLEN, G. and TIBSHIRANI, R. (2010). Transposable regularized covariance models with an application to missing data imputation. *Annals of Applied Statistics* **4** 764–790.
- BELLONI, A., ROSENBAUM, M. and TSYBAKOV, A. (2014). Linear and conic programming estimators in high-dimensional errors-in-variables models. ArXiv:1408.0241.
- BICKEL, P., RITOV, Y. and TSYBAKOV, A. (2009). Simultaneous analysis of Lasso and Dantzig selector. *The Annals of Statistics* **37** 1705–1732.
- BONILLA, E., CHAI, K. and WILLIAMS, C. (2008). Multi-task gaussian process prediction. In *In Advances* in Neural Information Processing Systems 20 (NIPS 2010).
- CANDÈS, E. and TAO, T. (2007). The Dantzig selector: statistical estimation when p is much larger than n. *Annals of Statistics* **35** 2313–2351.
- CARROLL, R., RUPPERT, D., STEFANSKI, L. and CRAINICEANU, C. M. (2006). *Measurement Error in Nonlinear Models (Second Edition)*. Chapman & Hall.
- CARROLL, R. and WAND, M. (1991). Semiparametric estimation in logistic measurement error models. J. R. Statist. Soc. B 53 573–585.
- CARROLL, R. J., GAIL, M. H. and LUBIN, J. H. (1993). Case-control studies with errors in predictors. *Journal of American Statistical Association* **88** 177 – 191.
- CARROLL, R. J., GALLO, P. P. and GLESER, L. J. (1985). Comparison of least squares and errors-invariables regression with special reference to randomized analysis of covariance. *Journal of American Statistical Association* **80** 929 – 932.
- CHEN, S., DONOHO, D. and SAUNDERS, M. (1998). Atomic decomposition by basis pursuit. SIAM Journal on Scientific and Statistical Computing 20 33–61.
- CHEN, Y. and CARAMANIS, C. (2013). Noisy and missing data regression: Distribution-oblivious support recovery. In *Proceedings of The 30th International Conference on Machine Learning ICML-13*.
- COHEN, M. and KOHN, A. (2011). Measuring and interpreting neuronal correlations. *Nature Neuroscience* **14** 809–811.
- COOK, J. R. and STEFANSKI, L. A. (1994). Simulation-extrapolation estimation in parametric measurement error models. *Journal of the American Statistical Association* **89** 1314–1328.
- DAWID, A. P. (1981). Some matrix-variate distribution theory: Notational considerations and a bayesian application. *Biometrika* 68 265–274.
- DEMPSTER, A., LAIRD, N. and RUBIN, D. (1977). Maximum likelihood from incomplete data via the em algorithm. *Journal of the Royal Statistical Society, Series B* **39** 1–38.
- DUTILLEUL, P. (1999). The mle algorithm for the matrix normal distribution. *Journal of Statistical Computation and Simulation* **64** 105–123.
- EFRON, B. (2009). Are a set of microarrays independ of each other? Ann. App. Statist. 3 922-942.

- FAN, J. and LI, R. (2001). Variable selection via nonconcave penalized likelihood and its oracle properties. *Journal of American Statistical Association* 96 1348–1360.
- FULLER, W. A. (1987). Measurement error models. John Wiley and Sons.
- GAUTIER, E. and TSYBAKOV, A. (2011). High-dimensional instrumental variables regression and confidence sets. ArXiv:1105.2454.
- GUPTA, A. and VARGA, T. (1992). Characterization of matrix variate normal distributions. *Journal of Multivariate Analysis* **41** 80–88.
- HALL, P. and MA, Y. (2007). Semiparametric estimators of functional measurement error models with unknown error. *Journal of the Royal Statistical Society B* **69** 429–446.
- HWANG, J. T. (1986). Multiplicative errors-in-variables models with applications to recent data released by the u.s. department of energy. *Journal of American Statistical Association* **81** 680–688.
- ITURRIA, S. J., CARROLL, R. J. and FIRTH, D. (1999). Polynomial regression and estimating functions in the presence of multiplicative measurement error. *Journal of the Royal Statistical Society, Series B, Methodological* **61** 547–561.
- KALAITZIS, A., LAFFERTY, J., LAWRENCE, N. and ZHOU, S. (2013). The bigraphical lasso. In Proceedings of The 30th International Conference on Machine Learning ICML-13.
- KASS, R., VENTURA, V. and BROWN, E. (2005). Statistical issues in the analysis of neuronal data. J Neurophysiol 94 8–25.
- LIANG, H., HÄRDLE, W. and CARROLL, R. J. (1999). Estimation in a semiparametric partially linear errors-in-variables model. *Ann. Statist.* 27 1519–1535.
- LIANG, H. and LI, R. (2009). Variable selection for partially linear models with measurement errors. *Journal of the American Statistical Association* **104** 234–248.
- LOH, P. and WAINWRIGHT, M. (2012). High-dimensional regression with noisy and missing data: Provable guarantees with nonconvexity. *The Annals of Statistics* **40** 1637–1664.
- LOH, P. and WAINWRIGHT, M. (2015). Regularized m-estimators with nonconvexity: Statistical and algorithmic theory for local optima. *Journal of Machine Learning Research* **16** 559–616.
- MA, Y. and LI, R. (2010). Variable selection in measurement error models. Bernoulli 16 274–300.
- MENDELSON, S., PAJOR, A. and TOMCZAK-JAEGERMANN, N. (2008). Uniform uncertainty principle for bernoulli and subgaussian ensembles. *Constructive Approximation* **28** 277–289.
- ROSENBAUM, M. and TSYBAKOV, A. (2010). Sparse recovery under matrix uncertainty. *The Annals of Statistics* **38** 2620–2651.
- ROSENBAUM, M. and TSYBAKOV, A. (2013). Improved matrix uncertainty selector. *IMS Collections* **9** 276–290.
- RUDELSON, M. and VERSHYNIN, R. (2013). Hanson-Wright inequality and sub-gaussian concentration. *Electronic Communications in Probability* **18** 1–9.

- RUDELSON, M. and ZHOU, S. (2013). Reconstruction from anisotropic random measurements. *IEEE Transactions on Information Theory* **59** 3434–3447.
- RUDELSON, M. and ZHOU, S. (2015). High dimensional errors-in-variables models with dependent measurements. ArXiv:1502.02355.
- RUFF, D. and COHEN, M. (2014). Attention can either increase or decrease spike count correlations in visual cortex. *Nature Neuroscience* **17** 1591–7.
- SØRESEN, Ø., FRIGENSSI, A. and THORESEN, M. (2014a). Covariate selection in high-dimensional generalized linear models with measurement error. ArXiv:1407.1070.
- SØRESEN, Ø., FRIGENSSI, A. and THORESEN, M. (2014b). Measurement error in Lasso: Impact and likelihood bias correction. *Statistical Sinica Preprint*.
- STÄDLER, N., STEKHOVEN, D. J. and BÜHLMANN, P. (2014). Pattern alternating maximization algorithm for missing data in high-dimensional problems. *Journal of Machine Learning Research* **15** 1903–1928.
- STEFANSKI, L. A. (1985). The effects of measurement error on parameter estimation. *Biometrika* 72 583–592.
- STEFANSKI, L. A. (1990). Rates of convergence of some estimators in a class of deconvolution problems. *Statistics and Probability Letters* **9** 229–235.
- STEFANSKI, L. A. and COOK, J. R. (1995). Simulation-extrapolation: The measurement error jackknife. *Journal of the American Statistical Association* **90** 1247–1256.
- STRIMMER, K. (2003). Modeling gene expression measurement error: a quasi-likelihood approach. *BMC Bioinformatics* **4**.
- TIBSHIRANI, R. (1996). Regression shrinkage and selection via the Lasso. J. Roy. Statist. Soc. Ser. B 58 267–288.
- TROPP, J. and GILBERT, A. (2007). Signal recovery from random measurements via orthogonal matching pur- suit. *IEEE Trans. Inform. Theory* **53** 4655–4666.
- TROPP, J. A. (2004). Greed is good: Algorithmic results for sparse approximation. *IEEE Trans. Inform. Theory* **50** 2231–2241.
- VIAL, J.-P. (1982). Strong convexity of sets and functions. Journal of Mathematical Economics 9 187–205.
- WERNER, K., JANSSON, M. and STOICA, P. (2008). On estimation of covariance matrices with kronecker product structure. *IEEE Transactions on Signal Processing* **56** 478 491.
- XU, Q. and YOU, J. (2007). Covariate selection for linear errors-in-variables regression models. *Communications in Statistics Theory and Methods* **36**.
- YU, K., LAFFERTY, J., ZHU, S. and GONG, Y. (2009). Large-scale collaborative prediction using a nonparametric random effects model. *Proceedings of the 26th International Conference on Machine Learning*.

- ZHANG, C.-H. (2010). Nearly unbiased variable selection under minimax concave penalty. *Ann. Statist.* **38** 894–942.
- ZHOU, S. (2014). Gemini: Graph estimation with matrix variate normal instances. *Annals of Statistics* **42** 532–562.
- ZHOU, S., LAFFERTY, J. and WASSERMAN, L. (2010). Time varying undirected graphs. *Machine Learning* **80** 295–319.

Table 1: symbols we used throughout the proof	
Symbol	Definition
α	curvature: $\alpha := \frac{5}{8} \lambda_{\min}(A)$
$lpha_\ell$	Lower RE/ RSC curvature parameter: $\alpha_{\ell} = \alpha$
$lpha_u$	Upper RE/ RSM parameter $\alpha_u \simeq \frac{3}{2} \lambda_{\max}(A)$
$\overline{\epsilon}_{ m stat}$	$\overline{\epsilon}_{\text{stat}} = 8\sqrt{d}\varepsilon_{\text{stat}}$ where $\varepsilon_{\text{stat}} = \left\ \widehat{\beta} - \beta^*\right\ _2$
$ au_0$	$\tau_0 \asymp \frac{400C^2 \varpi(s_0+1)^2}{\lambda_{\min}(A)}$
$\tau = \frac{\lambda_{\min}(A) - \alpha}{s_0}$	tolerance parameter $ au =  au_0 \frac{\log m}{n}$ in Lower/Upper RE conditions
$ au_B$	$\tau_B = \operatorname{tr}(B)/n$
$s_0 \ge 1$	the largest integer chosen such that the following inequality still holds:
	$\sqrt{s_0}\varpi(s_0) \le \frac{\lambda_{\min}(A)}{32C}\sqrt{\frac{n}{\log m}}$
$arpi(s_0)$	$ ho_{ m max}(s_0, A) +  au_B$
$ au_\ell(\mathcal{L}_n)$	tolerance parameter in RSC condition: $\tau_{\ell}(\mathcal{L}_n) \asymp \tau_0 \log m/n$
$ au_u(\mathcal{L}_n)$	tolerance parameters in RSM condition: $\tau_u(\mathcal{L}_n) \asymp \tau_0 \log m/n$
$ u_\ell$	$\nu_{\ell} = 64d\tau_{\ell}(\mathcal{L}_n) < \frac{\alpha_{\ell}}{60}$
u(d,m,n)	$\nu(d,m,n) = 64d\tau_u(\mathcal{L}_n)$
$ar{lpha}_\ell$	effective RSC coefficient $\bar{\alpha}_{\ell} = \alpha_{\ell} - \nu_{\ell}$
$\phi(eta)$	loss function: $\phi(\beta) = \frac{1}{2}\beta^T \widehat{\Gamma} \beta - \widehat{\gamma}^T + \rho_\lambda(\beta)$
$ abla \mathcal{L}_n(eta)$	Gradient of the loss function $\widehat{\Gamma}\beta - \widehat{\gamma}$
$ ho_n$	$\rho_n = C_0 K \sqrt{\frac{\log m}{n}}$
$r_{m,n}$	$r_{m,n} = 2C_0 K^2 \sqrt{\frac{\log m}{mn}}$
$\zeta$	step size parameter: $\zeta \ge \alpha_u = 11\lambda_{\max}/8$
ρ	contraction parameter $\varrho := \frac{2\nu(d,m,n)}{\bar{\alpha}_{\ell}} = \frac{128d\tau_u(\mathcal{L}_n)}{\bar{\alpha}_{\ell}} < \frac{\bar{\alpha}_{\ell}}{8\zeta}$
$\kappa$	contraction coefficient as $\kappa := (1 - \frac{\alpha_{\ell}}{4\zeta} + \varrho)(1 - \varrho)^{-1} < 1$
$\delta^2$	tolerance parameter in computational errors $\delta^2 \ge \frac{c\varepsilon_{\text{stat}}^2}{1-\kappa} \frac{d\log p}{n}$
$M_A$	$M_A = \frac{64C\varpi(s_0)}{\lambda_{\min}(A)}$ where $\varpi(s_0) = \rho_{\max}(s_0, A) + \tau_B$ .
$M_+$	$M_{+} = \frac{32C\overline{\omega}(s_{0}+1)}{\lambda_{\min}(A)}$ where $\overline{\omega}(s_{0}+1) = \rho_{\max}(s_{0}+1, A) + \tau_{B}$ .
ξ	$\xi = 2(\tau_{\ell}(\mathcal{L}_n) \vee \tau_u(\mathcal{L}_n)) \left(\frac{\bar{\alpha}_{\ell}}{4\zeta} + 2\varrho + 5\right) (1-\varrho)^{-1}$
$\mathcal{V}$	$\mathcal{V} = 3eM_A^3/2$

Table 1: symbols we used throughout the proof