When Engagement Meets Similarity: Efficient (k,r)-Core Computation on Social Networks

Fan Zhang[†], Ying Zhang[†], Lu Qin[†], Wenjie Zhang[§], Xuemin Lin[§]

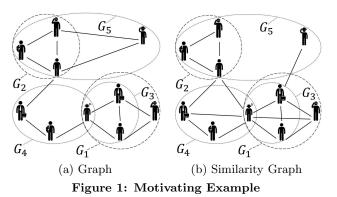
[†]University of Technology Sydney, [§]University of New South Wales fanzhang.cs@gmail.com, {ying.zhang, lu.qin}@uts.edu.au, {zhangw, lxue}@cse.unsw.edu.au

ABSTRACT

In this paper, we investigate the problem of (k,r)-core which intends to find cohesive subgraphs on social networks considering both user engagement and similarity perspectives. In particular, we adopt the popular concept of k-core to guarantee the engagement of the users (vertices) in a group (subgraph) where each vertex in a (k,r)-core connects to at least k other vertices. Meanwhile, we also consider the pairwise similarity between users based on their profiles. For a given similarity metric and a similarity threshold r, the similarity between any two vertices in a (k,r)-core is ensured not less than r. Efficient algorithms are proposed to enumerate all maximal (k,r)-cores and find the maximum(k,r)-core, where both problems are shown to be NPhard. Effective pruning techniques significantly reduce the search space of two algorithms and a novel (k,k')-core based (k,r)-core size upper bound enhances performance of the maximum (k,r)-core computation. We also devise effective search orders to accommodate the different nature of two mining algorithms. Comprehensive experiments on real-life data demonstrate that the maximal/maximum (k,r)-cores enable us to find interesting cohesive subgraphs, and performance of two mining algorithms is significantly improved by proposed techniques.

1. INTRODUCTION

In social networks, where vertices represent users and edges represent friendship, there has been a surge of interest to study user engagement in recent years (e.g., [3, 6, 7, 17, 27]). User engagement models the behavior that each user may engage in, or leave, a community. In a basic model of k-core, considering positive influence from friends, a user remain engaged if at least k of his/her friends are engaged. This implies that all members are likely to remain engaged if the group is a k-core. On the other hand, the vertex attribute, along with the topological structure of the network, is associated with specific properties. For instance, a set of keywords is associated with a user to describe the user's research interests in co-author networks and the geo-locations of users are recorded in geo-social networks. The pairwise



similarity has been extensively used to identify a group of similar users based on their attributes (e.g., [14, 19]).

We study the problem of mining cohesive subgraphs, namely (k,r)-cores, which capture vertices with cohesiveness on both structure and similarity perspectives. Regarding graph structure, we adopt the k-core model [21] where each vertex connects to at least k other vertices in the subgraph (structure constraint). From the similarity perspective, a set of vertices is cohesive if their pairwise similarities are not smaller than a given threshold r (similarity constraint). Thus, given a number k and a similarity threshold r, we say a connected subgraph is a (k,r)-core if and only if it satisfies both structure and similarity constraints. Considering a *similarity graph* in which two vertices have an edge if and only if they are similar, a (k,r)-core in the similarity graph is a clique in which every vertex pair has an edge. To avoid redundant results, we aim to enumerate the maximal (k,r)cores. A (k,r)-core is maximal if none of its supergraphs is a (k,r)-core. Moreover, we are also interested in finding the maximum (k,r)-core which is the (k,r)-core with the largest number of vertices among all (k,r)-cores. Following is a motivating example.

Example 1 (Co-author Network). Suppose an organization wants to sponsor a number of groups to be continuously involved in a particular activity such as research collaboration. Two key criteria can be used to evaluate the sustainability of the group: user engagement and user similarity. In general, each user in a group should remain engaged and his/her background should be similar to each other. As illustrated in Figure 1(a), we can model the scholars in DBLP and their co-author relationship as a graph. In Figure 1(b), we construct a corresponding similarity graph in which two scholars have an edge if and only if their research background is similar. For instance, we may use a set of keywords to describe the background of each user and the similarity can be measured by Jaccard similarity metric. Suppose k = 2 and the similarity threshold r = 0.6, G_4 and G_5 are not good candidate groups. Although each scholar in G_4 has similar background with others, their co-author collaboration is weak. Likewise, although each scholar in G_5 co-authors with at least k others, there are some scholars can not collaborate well with others for different research background. However, maximal (k,r)-cores (i.e., G_1 and G_2) can effectively identify good candidate groups because each scholar has at least k co-authors in the same group, and the research similarity for every two scholars is at least r. Note that although G_3 is also a (k,r)-core, it is less interesting because it is fully contained by a larger group, G_1 . Moreover, knowing the largest possible number of people engaged in the same candidate group (i.e., the size of the maximum (k,r)-core) is also desirable. Using a similar argument, the (k,r)-core mining problem studied in this paper can help to identify potential groups for other activities in social networks based on their friendships and personal interests.

The above examples imply an essential need to enumerate the maximal (k,r)-cores, and find the maximum (k,r)-core. Recently, various extensions of k-core have been proposed in the literature (e.g., [10, 16]) but the problems studied are inherently different to (k,r)-core. For instance, Fang et al. [10] aims to find attributed communities for a given query node and a set of query keywords. Specifically, the result subgraph is a k-core and the number of common query keywords is maximized for all vertices in the subgraph.

Challenges and Contributions. Although a linear algorithm for k-core computation [2] (i.e., only consider structure constraint) is readily available, we show that the problem of enumerating all maximal (k,r)-cores and finding the maximum (k,r)-core are both NP-hard because of the similarity constraint involved. A straightforward solutions is the simple combination of the existing k-core and clique algorithms, e.g., enumerating the cliques on similarity graph (e.g., the similarity graph in Figure 1(b)) and then checking the structure constraint on the graph (e.g., graph in Figure 1(a)). In Section 3 and the empirical study, we show that this is not promising because of the isolated processing of structure and similarity constraints. In this paper, we show that the performance can be immediately improved by considering two constraints (i.e., two pruning rules) at the same time without explicitly materializing the similarity graph. Then our technique contributions focus on further significantly reducing the search space of two mining algorithms from the following three aspects: (i) effective pruning, early termination and maximal check techniques. (ii) (k,k')-core based approach to derive tight upper bound for the problem of finding the maximum (k,r)-core. and (iii)good search orders in two mining algorithms. Following is a summary of our principal contributions.

- We advocate a novel cohesive subgraph model for attributed graphs, called (k,r)-core, to capture the cohesiveness of subgraphs from both the graph structure and the vertex attributes. We prove that the problem of enumerating all maximal (k,r)-cores and finding the maximum (k,r)-core are both NP-hard. (Section 2)
- We develop efficient algorithms to enumerate the maximal (k,r)-cores with candidate pruning, early termination and maximal checking techniques. (Section 5)
- We also develop an efficient algorithm to find the maximum (k,r)-core. Particularly, a novel (k,k')-core based approach is proposed to derive a tight upper bound for the size of the candidate solution. (Section 6)

Notation	Definition
G	a simple attributed graph
S,J,R	induced subgraph or corresponding vertices
u, v	vertices in the attributed graph
sim(u, v)	similarity between u and v
deg(u, S)	number of adjacent vertex of u in S
$deg_{min}(S)$	minimal degree of the vertices in S
DP(u, S)	number of dissimilar vertices of u w.r.t S
DP(S)	number of dissimilar pairs of S
SP(u,S)	number of similar vertices of u w.r.t S
M	vertices chosen so far in the search
C	candidate vertices set in the search
E	relevant exclusive vertices set in the search
$\mathcal{R}(M,C)$	maximal (k,r) -cores derived from $M \cup C$

Table 1: The summary of notations

- Based on some key observations, we propose three search orders for enumerating maximal (k,r)-cores, checking maximal (k,r)-cores, and finding maximum (k,r)-core algorithms, respectively. (Section 7)
- Our empirical studies on real-life data demonstrate that interesting cohesive subgraphs can be identified by maximal (k,r)-cores and maximum (k,r)-core. The extensive performance evaluation shows that the techniques proposed in this paper can significantly improve the performance of two mining algorithms. (Section 8)

2. PRELIMINARIES

In this section, we first formally introduce the concept of (k,r)-core, then show that the two problems are NP-hard. Table 1 summarizes the mathematical notations used throughout this paper.

2.1 **Problem Definition**

We consider an undirected, unweighted, and attributed graph $G = (V, \mathcal{E}, A)$, where V(G) (resp. $\mathcal{E}(G)$) represents the set of vertices (resp. edges) in G, and A(G) denotes the attributes of the vertices. By sim(u, v), we denote the similarity of two vertices u, v in V(G) which is derived from their corresponding attribute values (e.g., users' geolocations and interests) such as Jaccard similarity or Euclidean distance. For a given similarity threshold r, we say two vertices are dissimilar (resp. similar) if sim(u, v) < r (resp. $sim(u, v) \geq r$)¹.

For a vertex u and a set S of vertices, DP(u, S) (resp. SP(u, S)) denotes the number of other vertices in S which are dissimilar (resp. similar) to u regarding the given similarity threshold r. We use DP(S) denote the number of dissimilar pairs in S. We use $S \subseteq G$ to denote that S is a subgraph of G where $\mathcal{E}(S) \subseteq \mathcal{E}(G)$ and $A(S) \subseteq A(G)$. By deg(u, S), we denote the number of adjacent vertices of u in V(S). Then, $deg_{min}(S)$ is the minimal degree of the vertices in V(S). Now we formally introduce two constraints.

Definition 1. Structure Constraint. Given a positive integer k, a subgraph S satisfies the structure constraint if $deg(u, S) \ge k$ for each vertex $u \in V(S)$, i.e., $deg_{min}(S) \ge k$.

Definition 2. Similarity Constraint. Given a similarity threshold r, a subgraph S satisfies the similarity constraint if DP(u, S) = 0 for each vertex $u \in V(S)$, i.e., DP(S) = 0.

¹Following the convention, when the distance metric (e.g., Euclidean distance) is employed, we say two vertices are similar if their distance is not larger than the given distance threshold.

We then formally define the (k,r)-core based on structure and similarity constraints.

Definition 3. (\mathbf{k},\mathbf{r}) -core. Given a connected subgraph $S \subseteq G$, S is a (k,r)-core if S satisfies both structure and similarity constraints.

In this paper, we aim to find all maximal (k,r)-cores and the maximum (k,r)-core, which are defined as follows.

Definition 4. *Maximal* (\mathbf{k},\mathbf{r}) -core. Given a connected subgraph $S \subseteq G$, S is a maximal (k,r)-core if S is a (k,r)-core of G and there exists no (k,r)-core S' of G such that $S \subset S'$.

Definition 5. *Maximum* (\mathbf{k},\mathbf{r}) *-core.* Let \mathcal{R} denote all (k,r)-cores of an attributed graph G, a (k,r)-core $S \subseteq G$ is maximum if $|V(S)| \ge |V(S')|$ for every (k,r)-core $S' \in \mathcal{R}$.

Problem Statement. Given an attributed graph G, a positive integer k and a similarity threshold r, we aim to develop efficient algorithms for the following two fundamental problems: (i) enumerating all maximal (k,r)-cores in G; (ii) finding the maximum (k,r)-core in G.

Example 2. In Figure 1, all vertices are from the k-core where k = 2. G_1 , G_2 and G_3 are the three (k,r)-cores. G_1 and G_2 are maximal (k,r)-cores while G_3 is fully contained by G_1 . G_1 is the maximum (k,r)-core.

2.2 Problem Complexity

We can compute k-core in linear time by recursively removing the vertices with a degree of less than k [2]. Nevertheless, the two problems studied in this paper are NP-hard due to the additional similarity constraint.

Theorem 1. Given a graph $G(V, \mathcal{E})$, the problems of enumerating all maximal (k,r)-cores and finding the maximum (k,r)-core are NP-hard.

PROOF. Given a graph $G(V, \mathcal{E})$, we construct an attributed graph $G'(V', \mathcal{E}', A')$ as follows. Let V(G') = V(G)and $\mathcal{E}(G') = \{(u,v) \mid u \in V(G'), v \in V(G'), u \neq v\},\$ i.e., G' is a complete graph. For each $u \in V(G')$, we let A(u) = adj(u, G) where adj(u, G) is the set of adjacent vertices of u in G. Suppose a Jaccard similarity is employed, i.e., $sim(u, v) = \frac{|A(u) \cap A(v)|}{|A(u) \cup A(v)|}$ for any pair of vertices u and v in V(G'), and let the similarity threshold $r=\epsilon$ where ϵ is an infinite small positive number (e.g., $\epsilon = \frac{1}{2|V(G')|}$). We have $sim(u, v) \ge r$ if the edge $(u, v) \in \mathcal{E}(G)$, and otherwise sim(u, v) = 0 < r. Since G' is a complete graph, i.e., every subgraph $S \subseteq G'$ with $|S| \ge k$ satisfies the structure constraint of a (k,r)-core, the problem of deciding whether there is a k-clique on G can be reduced to the problem of finding a (k,r)-core on G' with $r = \epsilon$, and hence can be solved by the problem of enumerating all maximal (k,r)-cores or finding the maximum (k,r)-core. Theorem 1 holds due to the NP-hardness of the k-clique problem [12]. \Box

3. THE CLIQUE-BASED METHOD

Let G' denote a new graph named similarity graph with V(G') = V(G) and $\mathcal{E}(G') = \{(u, v) \mid sim(u, v) \geq r \& u, v \in V(G)\}$, i.e., G' connects the similar vertices in V(G). According to the proof of Theorem 1, it is clear that the set of vertices in a (k,r)-core satisfies the structure constraint on G and is a *clique* in the similarity graph G'. This implies that we can use the existing clique algorithms on the similarity

graph to enumerate the (k,r)-core candidates, followed by a structure constraint check. More specifically, we may first construct the similarity graph G' by computing the pairwise similarity of the vertices. Then we enumerate the cliques in G', and compute the k-core on each induced subgraph of Gfor each clique. We uncover the maximal (k,r)-cores after the maximal check. We may further improve the performance of this clique-based method in the following three ways.

- Instead of enumerating cliques on the similarity graph G', we can first compute the k-core of G, denoted by S. Then, we apply the clique-based method on the similarity graph of each connected subgraph in S.
- An edge in S can be deleted if its corresponding vertices are *dissimilar*, i.e., there is no edge between these two vertices in similarity graph S'.
- We only need to compute k-core for each maximal clique because any maximal (k,r)-core derived from a non-maximal clique can be obtained from the maximal cliques.

Although the above three methods substantially improve the performance of the clique-based method, our empirical study demonstrates that the improved clique-based method is still significantly outperformed by our baseline algorithm (Section 8.3). This further validates the efficiency of the new techniques proposed in this paper.

4. WARMING UP FOR OUR APPROACH

In this section, we first present a naive solution with a proof of the algorithm's correctness in Section 4.1. Then, Section 4.2 shows the limits of the naive approach and briefly introduces the motivations for our proposed techniques.

4.1 Naive Solution

For ease of understanding, we start with a straightforward set enumeration approach. The pseudo-code is given in Algorithm 1. At the initial stage (Line 1-1), we remove the edges in $\mathcal{E}(G)$ whose corresponding vertices are dissimilar, and then compute the k-core S of the graph G. For each connected subgraph $S \in S$, the procedure NaiveEnum (Line 1) identifies all possible (k,r)-cores by enumerating and validating all the induced subgraphs of S. By \mathcal{R} , we record the (k,r)-cores seen so far. Lines 1-1 eliminate the non-maximal (k,r)-cores by checking all (k,r)-cores.

Algorithm 1: Enumerate $MKRC(G, k, r)$				
Input : G : attributed graph, k : degree threshold, r :				
similarity threshold Output : \mathcal{M} : Maximal (k,r) -cores				
1 for each edge (u, v) in $\mathcal{E}(G)$ do				
2 Remove edge (u, v) from G If $sim(u, v) < r$;				
3 $\mathcal{S} \leftarrow \mathbf{k}\text{-}\mathbf{core}(G); \ \mathcal{R} := \emptyset;$				
4 for each connected subgraph S in S do				
5 $\mathcal{R} := \mathcal{R} \cup \mathbf{NaiveEnum}(\emptyset, S);$				
6 for each (k,r) -core R in \mathcal{R} do				
7 if there is a (k,r) -core $R' \in \mathcal{R}$ s.t. $R \subset R'$ then				
7 if there is a (k,r) -core $R' \in \mathcal{R}$ s.t. $R \subset R'$ then 8 $\mathcal{R} := \mathcal{R} \setminus R;$				
9 return \mathcal{R}				
During the Neigerran granch proceeding (Algorithm 2)				

During the NaiveEnum search procedure (Algorithm 2), the vertex set M incrementally retains the chosen vertices, and C retains the candidate vertices. As shown in Figure 2, the enumeration process corresponds to a *binary search tree* Algorithm 2: NaiveEnum(M, C)

in which each leaf node represents a subset of S. In each non-leaf node, there are two branches. The chosen vertex will be moved to M from C in *expand branch*, and will be deleted from C in *shrink branch*, respectively.

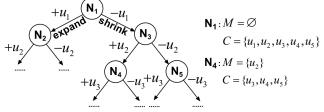


Figure 2: Example of the Search Tree

Algorithm Correctness. We can safely remove dissimilar edges (i.e., edges whose corresponding vertices are dissimilar) at Line 1 and 1, since they will not be considered in any (k,r)-core due to the similarity constraint. For every (k,r)-core R in G, there is one and only one connected k-core subgraph S from S with $R \subseteq S$. Since all possible subsets of S (i.e., $2^{|S|}$ leaf nodes) are enumerated in the corresponding search tree, every (k,r)-core R can be accessed *exactly once* during the search. Together with the structure/similarity constraints and maximal property validation, we can output all maximal (k,r)-cores.

Algorithm 1 immediately finds the maximum (k,r)-core by returning the maximal (k,r)-core with the largest size.

4.2 Limits of the Naive Approach

It is cost-prohibitive to enumerate all subsets of each kcore subgraph S in Algorithm 1. Below, we briefly discuss the limits of the above algorithm and the ways to address these issues.

Large Candidate Size. We aim to reduce the candidate size by explicitly/implicitly excluding some vertices in *C*.

No Early Termination Check. We carefully maintain some excluded vertices to foresee whether all possible (k,r)cores in the subtree are not maximal, such that the search may be terminated early.

Unscalable Maximal Check. We devise a new approach to check the maximal property by extending the current solution R by the excluded vertices.

No Upper Bound Pruning. To find the maximum (k,r)core, we should use the largest size of the (k,r)-cores seen so far to terminate the search in some non-promising subtrees, so it is critical to estimate the upper bound size of (k,r)cores in the candidate solution. We devise a (k, k')-core based upper bound which is much tighter than the upper bound derived from state-of-the-art techniques.

Search Order Not Considered. In Algorithm 1, we do not consider the visiting order of the vertices chosen from C along with the order of two branches. Our empirical study shows that an improper search order may result in very poor performance, even if all of other techniques are employed.

Considering the different nature of the problems, we should devise effective search orders for enumeration, finding the maximum, and checking maximal algorithms.

5. FINDING ALL MAXIMAL (K,R)-CORES

In this section, we propose pruning techniques for the enumeration algorithm including candidate reduction, early termination, and maximal check techniques, respectively. Note that we defer discussion on search orders to Section 7.

5.1 Reducing Candidate Size

We present pruning techniques to explicitly/implicitly exclude some vertices from C.

5.1.1 Eliminating Candidates

Intuitively, when a vertex in C is assigned to (i.e., expand branch) M or discarded (i.e., shrink branch), we shall recursively remove some non-promising vertices from C due to structure and similarity constraints. The following two pruning rules are based on the definition of (k,r)-core.

Theorem 2. Structure based Pruning. We can discard a vertex u in C if $deg(u, M \cup C) < k$.

Theorem 3. Similarity based Pruning. We can discard a vertex u in C if DP(u, M) > 0.

Candidate Pruning Algorithm. If a chosen vertex u is extended to M (i.e., to the expand branch), we first apply the similarity pruning rule (Theorem 3) to exclude vertices in C which are dissimilar to u. Otherwise, none of the vertices will be discarded by the similarity constraint when we follow the shrink branch. Due to the removal of the vertices from C (expand branch) or u (shrink branch), we conduct structure based pruning by computing the k-core for vertices in $M \cup C$. Note that the search terminates if any vertex in M is discarded.

It takes at most O(|C|) time to find dissimilar vertices of u from C. Due to the k-core computation, the structure based pruning takes linear time to the number of edges in the induced graph of $M \cup C$.

Example 3. In Figure 3 (a), we have $M = \{u_0\}$ and $C = \{u_1, \ldots, u_9\}$. In our running examples, u_1 and u_9 is the only dissimilar pair. Suppose u_1 is chosen from C, following the expand branch, u_1 will be extended to M and then u_9 will be pruned due to the similarity constraint. Then we need remove u_8 as $deg(u_8, M \cup C) < 3$. Thus, $M = \{u_0, u_1\}, C = \{u_2, \ldots, u_7\}$. Regarding the shrink branch, u_1 is explicitly discarded, which in turn leads to the deletion of u_3 due to structure constraint. Thus, $M = \{u_0\}, C = \{u_2, u_4, \ldots, u_9\}$.

After applying the candidate pruning, following two important invariants always hold at each search node.

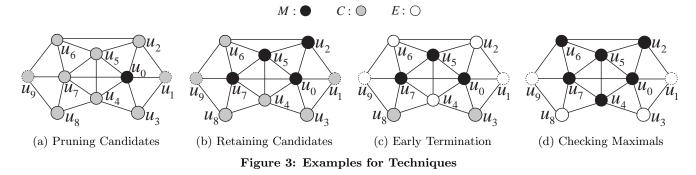
Similarity Invariant. We have

$$DP(u, M \cup C) = 0$$
 for every vertex $u \in M$ (1)

That is, M satisfies similarity constraint regarding $M \cup C$. Degree Invariant. We have

$$deg_{min}(M \cup C) \ge k \tag{2}$$

That is, M and C together satisfy the structure constraint.



5.1.2 Retaining Candidates

In addition to explicitly pruning some non-promising vertices, we may implicitly reduce the candidate size by not choosing some vertices from C. In this paper, we say a vertex u is *similarity free* w.r.t C if u is similar to all vertices in C, i.e., DP(u, C) = 0. By SF(C) we denote the set of similarity free vertices in C.

Theorem 4. Given that the pruning techniques are applied in each search step, we do not need to choose vertices from SF(C) on both expand and shrink branches. Moreover, $M \cup C$ is a (k,r)-core if we have C = SF(C).

PROOF. For every vertex $u \in SF(C)$, we have $DP(u, M \cup C) = 0$ due to the similarity invariant of M (Equation 1) and the definition of SF(C). Let M_1 and C_1 denote the corresponding chosen set and candidate after u is chosen for expansion. Similarly, we have M_2 and C_2 if u is moved to the shrink branch. We have $M_2 \subset M_1$ and $C_2 \subseteq C_1$, because there are no discarded vertices when u is extended to M while some vertices may be eliminated due to the removal of u in the shrink branch. This implies that $\mathcal{R}(M_2, C_2) \subseteq \mathcal{R}(M_1, C_1)$. Consequently, we do not need to explicitly discard u as the shrink branch of u is useless. Hence, we can simply retain u in C in the following computation.

However, C = SF(C) implies every vertex u in $M \cup C$ satisfies the similarity constraint. Moreover, u also satisfies the structure constraint due to the degree invariant (Equation 2) of $M \cup C$. Consequently, $M \cup C$ is a (k,r)-core.

Note that a vertex $u \in SF(C)$ may be discarded in the following search due to the strutural constraint. Otherwise, it is moved to M when the condition SF(C) = C holds. For each vertex u in C, we can update DP(u, C) in a passive way when its dissimilar vertices are eliminated from the computation. Thus it takes $O(n_d)$ time in the worst case where n_d denote the number of dissimilar pairs in C.

REMARK 1. With similar rationale, we can move a vertex u directly from C to M if it is similarity free (i.e., $u \in SF(C)$) and is adjacent to at least k vertices in M. As this validation rule is trivial, it will be used in this paper without further mention.

Example 4. In Figure 3 (b), suppose we have $M = \{u_0, u_2, u_5, u_7\}$, $C = \{u_1, u_3, u_4, u_6, u_8, u_9\}$. u_1 and u_9 is the only dissimilar pair. We have $SF(C) = \{u_3, u_4, u_6, u_8\}$ in which the vertices will not be chosen by Theorem 4. If we choose u_1 in the expand branch, the search will be terminated by $SF(C) = C = \{u_3, u_4, u_6\}$; if in the shrink branch, the search will be terminated by $SF(C) = C = \{u_4, u_6, u_8, u_9\}$. Note that we may directly move $\{u_4, u_6\}$ to M since $deg(u_4, M) \geq 3$ and $deg(u_6, M) \geq 3$.

5.2 Early Termination

Trivial Early Termination. There are two trivial early termination rules. As discussed in Section 5.1, we immediately terminate the search if any vertex in M is discarded due to the structure constraint. We also terminate the search if Mis disconnected to C. Both these stipulations will be applied in the remainder of this paper without further mention.

In addition to identifying the subtree that cannot derive any (k,r)-core, we further reduce the search space by identifying the subtrees that cannot lead to any maximal (k,r)core. By E, we denote the related excluded vertices set for a search node of the tree, where the discarded vertices during the search are retained if they are similar to M, i.e., DP(v, M) = 0 for every $v \in E$ and $E \cap (M \cup C) = \emptyset$. We use $SF_C(E)$ to denote the similarity free vertices in E w.r.t the set C; that is, DP(u, C) = 0 for every $u \in SF_C(E)$. Similarly, by $SF_{C \cup E}(E)$ we denote the similarity free vertices in E w.r.t the set $E \cup C$.

Theorem 5. *Early Termination.* We can safely terminate the current search if one of the following two conditions hold:

(i) there is a vertex $u \in SF_C(E)$ with $deg(u, M) \ge k$;

(ii) there is a set $U \subseteq SF_{C \cup E}(E)$, such that $deg(u, M \cup U) \ge k$ for every vertex $u \in U$.

PROOF. (i) We show that every (k,r)-core R derived from current M and C (i.e., $R \subseteq \mathcal{R}(M, C)$) can reveal a larger (k,r)-core by attaching the vertex u. For any $R \in \mathcal{R}$, we have $deg(u, R) \geq k$ because $deg(u, M) \geq k$ and $M \subseteq V(R)$. u also satisfies the similarity constraint based on the facts that $u \in SF_C(E)$ and $R \subseteq M \cup C$. Consequently, $V(R) \cup \{u\}$ is a (k,r)-core. (ii) The correctness of condition (ii) has a similar rationale. The key idea is that for every $u \in U$, usatisfies the structure constraint because $deg(u, M \cup U) \geq k$; and u also satisfies the similarity constraint because $U \subseteq$ $SF_{E\cup C}(E)$ implies that $DP(u, U \cup R) = 0$. \Box

Early Termination Check. It takes O(|E|) time to check the condition (i) of Theorem 5 with one scan of the vertices in $SF_C(E)$ Regarding condition (ii), we may conduct kcore computation on $M \cup SF_{C \cup E}(E)$ to see if a subset of $SF_{C \cup E}(E)$ is included in the k-core. The time complexity is $O(n_e)$ where n_e is the number of edges in the induced graph of $M \cup C \cup E$.

Example 5. In Figure 3 (c), suppose we have $M = \{u_0, u_5, u_7\}$, $C = \{u_3, u_8\}$ and $E = \{u_1, u_2, u_4, u_6, u_9\}$. Recall that u_1 and u_9 is the only dissimilar pair. Therefore, we have $SF_C(E) = \{u_1, u_2, u_4, u_6, u_9\}$ and $SF_{C\cup E}(E) = \{u_2, u_4, u_6\}$. According to Theorem 5 (i), the search is terminated because there is a vertex $u_4 \in SF_C(E)$ with $deg(u_4, M) \geq 3$. We may also terminate the search according to Theorem 5 (ii) because we have $U = \{u_2, u_6\} \subset$

 $SF_{C\cup E}(E)$ such that $deg(u_2, M \cup U) \geq 3$ and $deg(u_6, M \cup U) \geq 3$ $U \geq 3.$

5.3 Checking Maximal

In Algorithm 1 (Lines 1-1), we need to validate the maximal property based on all (k,r)-cores of G. The cost significantly increases with both the number and the average size of the (k,r)-cores. Similar to the early termination technique, we use the following rule to check the maximal property.

Theorem 6. Checking Maximals. Given a (k,r)-core R, R is a maximal (k,r)-core if there doesn't exist a nonempty set $U \subseteq E$ such that $R \cup U$ is a (k,r)-core, where E is the excluded vertices set when R is generated.

PROOF. E contains all discarded vertices that are similar to M according to the definition of the excluded vertices set. For any (k,r)-core R' which fully contains R, we have $R' \subseteq E \cup R$ because R = M and $C = \emptyset$, i.e., the vertices outside of $E \cup R$ cannot contribute to R'. Therefore, we can safely claim that R is maximal if we cannot find R' among $E \cup R$.

Example 6. In Figure 3 (d), we have $C = \emptyset$, M = $\{u_0, u_2, u_4, u_5, u_6, u_7\}$ and $E = \{u_1, u_3, u_8, u_9\}$. Here M is a (k,r)-core, but we can further extend u_1 and u_3 to M, and come up with a larger (k,r)-core. Hence, M is not a maximal (k,r)-core.

Since the maximal check algorithm is similar to our advanced enumeration algorithm, we delay providing the details of this algorithm to Section 5.4.

REMARK 2. The early termination technique can be regarded as a lightweight version of the maximal check, which attempts to terminate the search before a (k,r)-core is constructed.

Advanced Enumeration Method 5.4

Algorithm 3: AdvancedEnum (M, C, E)					
Input : M : chosen vertices set, C : candidate vertices					
set, E : relevant excluded vertices set					
Output : \mathcal{R} : maximal (k,r) -cores					
1 Update C and E based on candidate pruning techniques					
(Theorem 2 and Theorem 3);					
2 Return If current search can be terminated (Theorem 5)					
3 if $C = SF(C)$ (Theorem 4) then					
$4 \qquad M := \dot{M} \cup \dot{C};$					
4 $M := M \cup C;$ 5 $\mathcal{R} := \mathcal{R} \cup M$ If CheckMaximal (M, E) (Theorem 6)					
6 else					
7 $u \leftarrow \text{a vertex in } C \setminus SF(C) \text{ (Theorem 4)};$					
8 AdvancedEnum $(M \cup u, C \setminus u, E);$					
9 AdvancedEnum $(M, C \setminus u, E \cup u);$					

In Algorithm 3, we present the pseudo code for our advanced enumeration algorithm which integrates the techniques proposed in previous sections. We first apply the candidate pruning algorithm outlined in Section 5.1 to eliminate some vertices based on structure/similarity constraints. Along with C, we also update E by including discarded vertices and removing the ones that are not similar to M. Line 3 may then terminate the search based on our early termination rules. If the condition C = SF(C) holds, $M \cup C$ is a (k,r)-core according to Theorem 4, and we can conduct the maximal check (Lines 3-3). Otherwise, Lines 3-3 choose one vertex from $C \setminus SF(C)$ and continue the search following two branches.

Algorithm 4: CheckMaximal(M, C)

Input : M : chosen vertices, C : candidate vertices **Output** : isMax : true if M is a maximal (k,r)-core 1

- Update C based on similarity and structure constraint;
- **2** if M is a (k,r)-core then 3
- Exit the algorithm with $isMax = false \ If \ |\mathbf{M}^*| < |M|;$
- 4 else if |C| > 0 then
- $u \leftarrow a \text{ vertex in } C;$ 5
- **CheckMaximal** $(M \cup u, C \setminus u)$; 6 7
- **CheckMaximal** $(M, C \setminus u)$;

Checking Maximal Algorithm. According to Theorem 6, we need to check whether some of the vertices in E can be included in the current (k,r)-core, denoted by M^* . This can be regarded as the process of further exploring the search tree by treating E as candidate C (Line 3 of Algorithm 3). Algorithm 4 presents the pseudo code for our maximal check algorithm.

To enumerate all the maximal (k,r)-cores of G, we need to replace the NaiveEnum procedure (Line 1) in Algorithm 1 using our advanced enumeration method (Algorithm 3). Moreover, the naive checking maximals process (Line 1-1) is not necessary since checking maximals is already conducted by our enumeration procedure (Algorithm 3). Since the search order for vertices does not affect the correctness, the algorithm correctness can be immediately guaranteed based on above analyses. It takes $O(n_e + n_d)$ times for each search node in the worst case, where n_e and n_d denote the total number of edges and dissimilar pairs in $M \cup C \cup E$.

FINDING THE MAXIMUM (K,R)-CORE 6.

In this section, we first introduce the upper bound based algorithm to find the maximum (k,r)-core. Then a novel (k, k')-core approach is proposed to derive tight upper bound of the (k,r)-core size.

6.1 Algorithm for Finding the Maximum One

Algorithm 5 presents the pseudo code for finding the maximum (k,r)-core, where R denotes the largest (k,r)-core seen so far. There are three main differences compared to the enumeration algorithm (Algorithm 3). (i) Line 5 terminates the search if we find the current search is non-promising based on the upper bound of the core size, denoted by KR-CoreSizeUB(M,C). (ii) We do not need to validate the maximal property. (iii) Along with the order of visiting the vertices, the order of the two branches also matters for quickly identifying large (k,r)-cores (Lines 5-5), which is discussed in Section 7.

To find the maximum (k,r)-core in G, we need to replace the NaiveEnum procedure (Line 2) in Algorithm 1 with the method in Algorithm 5, and remove the naive maximal check section of Algorithm 1 (Line 1-1). To quickly find a (k,r)core with a large size, we start the algorithm from the subgraph S which holds the vertex with the highest degree. The maximum (k,r)-core is identified when Algorithm 1 terminates.

Algorithm Correctness. Since Algorithm 5 is essentially an enumeration algorithm with an upper bound based pruning technique, the correctness of this algorithm is clear if the KRCoreSizeUB(M, C) at Line 5 is calculated correctly.

Time Complexity. As shown in Section 6.2, we can efficiently compute the upper bound of core size in $O(n_e + n_s)$ time where n_s is the number of similar pairs w.r.t $M \cup C \cup E$.

Algorithm 5: FindMaximum(M, C, E)

Input : M : chosen vertices set , C : candidate vertices set, E: relevant excluded vertices set $\mathbf{Output}\,:\,R:$ the largest (k,r)-core seen so far1 Update C and E; Early terminate if possible; KRCoreSizeUB(M,C) > |R| then 2 if 3 if C = SF(C) then $R := M \ \cup \ C;$ $\mathbf{4}$ $\mathbf{5}$ else $u \leftarrow$ choose a vertex in $C \setminus SF(C)$; 6 7 if Expansion is preferred then **FindMaximum** $(M \cup u, C \setminus u, E)$; 8 9 **FindMaximum** $(M, C \setminus u, E \cup u)$; 10 else **FindMaximum** $(M, C \setminus u, E \cup u)$; 11 **FindMaximum** $(M \cup u, C \setminus u, E)$; 12

For each search node the time complexity of the maximum algorithm is same as that of the enumeration algorithm.

6.2 Size Upper Bound of (k,r)-Core

We use R to denote the (k,r)-core derived from $M \cup C$. In this way, |M| + |C| is clearly an upper bound of |R|. However, it is very loose because it does not consider the similarity constraint.

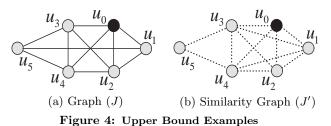
Recall that G' denotes a new graph that connects the similar vertices of V(G), called *similarity graph*. By J and J', we denote the induced subgraph of vertices $M \cup C$ from graph G and the similarity graph G', respectively. Clearly, we have V(J) = V(J'). Because R is a *clique* on the similarity graph J' and the size of a k-clique is k, we can apply the maximum clique size estimation techniques to J' to derive the upper bound of |R|. Color and k-core based methods [31] are two state-of-the-art techniques for maximum clique size estimation.

Color based Upper Bound. Let c_{min} denote the minimum number of colors to *color* the vertices in the similarity graph J' such that every two adjacent vertices in J' have different colors. Since a k-clique needs k number of colors to be *colored*, we have $|R| \leq c_{min}$. Therefore, we can apply graph coloring algorithms to estimate a small c_{min} [11].

k-Core based Upper Bound. Let k_{max} denote the maximum k value such that k-core of J' is not empty. Since a k-clique is also a (k-1)-core, this implies that we have $|R| \leq k_{max} + 1$. Therefore, we may apply the existing k-core decomposition approach [2] to compute the maximal core number (i.e., k_{max}) on the similarity subgraph J'.

At the first glance, both the structure and similarity constraints are used in the above method because J itself is a k-core (structure constraint) and we consider the k_{max} core of J' (similarity constraint). The upper bound could be tighter by choosing the smaller one from color based upper bound and k-core based upper bound. Nevertheless, we observe that the vertices in k_{max} -core of J' may not form a k-core on J since we only have J itself as a k-core. If so, we can consider k_{max} -1 as a tighter upper bound of R. Repeatedly, we have the largest k_{max} -i as the upper bound such that the corresponding vertices form a k-core on J and a $(k_{max}-i)$ -core on J'. We formally introduce this (k, k')-core based upper bound in the following.

(k,k')-Core based Upper Bound. We first introduce the concept of (k,k')-core to produce a tight upper bound of |R|. Theorem 7 shows that we can derive the upper bound for any possible (k,r)-core R based on the largest possible k' value, denoted by k'_{max} , from the corresponding (k,k')-core.



Definition 6. $(\mathbf{k}, \mathbf{k}')$ -core. Given a set of vertices U, the graph J and the corresponding similarity graph J', let J_U and J'_U denote the induced subgraph by U on J and J', respectively. If $deg_{min}(J_U) \ge k$ and $deg_{min}(J'_U) = k'$, U is a (k,k')-core of J and J'.

Theorem 7. Given the graph J, the corresponding similarity graph J', and the maximum (k,r)-core R derived from J and J', if there is a (k,k')-core on J and J' with the largest k', i.e., k'_{max} , we have $|R| \leq k'_{max} + 1$.

PROOF. Based on the fact that a (k,r)-core R is also a (k,k')-core with k' = |R| - 1 according to the definition of (k,r)-core, the theorem is proven immediately. \Box

Example 7. In Figure 4, we have k = 3, $M = \{u_0\}$ and $C = \{u_1, u_2, u_3, u_4, u_5\}$. Figure 4(a) shows the induced subgraph J from $M \cup C$ on G and Figure 4(b) shows the similarity graph J' from $M \cup C$ on the similarity graph G'. We need at least 5 colors to color J', so the color based upper bound is 5. By k-core decomposition on similarity graph J', we get that the k-core based upper bound is 5 since $k_{max} = 4$. Regarding the (k, k')-core based upper bound, we can find $k'_{max} = 3$ because there is a (3,3)-core on J and J' with four vertices $\{u_0, u_2, u_3, u_4\}$, and there is no other (k,k')-core based upper bound is 4, which is tighter than 5.

6.3 Algorithm for (k,k')-Core Upper Bound

Algorithm 6 shows the details of the (k,k')-core based upper bound (i.e., k'_{max}) computation, which conducts core de-composition [2] on J' with additional update which ensures the corresponding subgraph on J is a k-core. We use deg[u]and $deg_{sim}[u]$ to denote the degree and similarity degree (i.e., the number of similar pairs from u) of u w.r.t $M \cup C$, respectively. Meanwhile, NB[u] (resp. $NB_{sim}[u]$) denotes the set of adjacent (resp. similar) vertices of u. The key idea is to recursively mark the k' value of the vertices until we reach the maximal possible value. Line 6 sorts all vertices based on the increasing order of their similarity degrees. In each iteration, the vertex u with the lowest similarity degree has already reached its maximal possible k' (Line 6). Then Line 6 invokes the procedure KK'coreUpdate to remove \boldsymbol{u} and decrease the degree (resp. similarity degree) of its neighbors (resp. similarity neighbors) at Lines 6-6 (resp. Lines 6-6). Note that we need to recursively remove vertices with degree smaller than k (Line 6) in the procedure. At Line 6, we need to reorder the vertices in H since their similarity degree values may be updated. According to Theorem 7, k' + 1 is returned at Line 6 as the upper bound of the maximum (k,r)-core size.

Time Complexity. We can use an array H to maintain the vertices where H[i] keeps the vertices with similarity degree i. Then the sorting of the vertices can be done in O(|J|) time. The time complexity of the algorithm is $O(n_e + n_s)$, where n_e and n_s denote the number of edges in the graph J and the similarity graph J', respectively.

Algorithm 6: KK'coreBound(M, C)

```
Input : M : vertices chosen, C : candidate vertices
    \mathbf{Output} : k'_{max} : the upper bound for the size of the
               maximum (k,r)-core in M \cup C
 1 H := vertices in M \cup C with increasing order of their
    similarity degrees;
 2
   for each u \in H do
        k' := deg_{sim}(u);
 3
 \mathbf{4}
        KK'coreUpdate(u, k', H);
       reorder H accordingly;
 5
 6 return k' + 1
 7 KK'coreUpdate(u, k', H)
 8 Remove u from H;
9 for each v \in NB_{sim}[u] \cap H do

10 if deg_{sim}[v] > k' then
10
         deg_{sim}[v] := deg_{sim}[v] - 1;
11
12 for each v \in NB[u] \cap H do
        deg[v] := deg[v] - 1;
\mathbf{13}
        if deg[v] < k then
14
         KK'coreUpdate(v, k', H);
15
```

Algorithm Correctness. Let $k'_{max}(u)$ denote the largest k' value u can contribute to (k,k')-core of J. By H_j , we represent the vertices $\{u\}$ with $k'_{max}(u) \geq j$ according to the definition of (k,k')-core. We then have $H_j \subseteq H_i$ for any i < j. This implies that a vertex u on H_i with $k'_{max}(u) = i$ will not contribute to H_j with i < j. Thus, we can prove correctness by induction.

7. SEARCH ORDER

Section 7.1 briefly introduces some important measurements that should be considered for an appropriate visiting order. Then we investigate the visiting orders in three algorithms: finding the maximum (k,r)-core (Algorithm 5), advanced maximal (k,r)-core enumeration (Algorithm 3) and maximal check (Algorithm 4) at Section 7.2, Section 7.3, and Section 7.4, respectively.

7.1 Important Measurements

In this paper, we need to consider two kinds of search orders: (i) the vertex visiting order: the order of which vertex is chosen from candidate set C and (ii) the branch visiting order: the order of which branch goes first (expand first or shrink first). It is difficult to find simple heuristics or cost functions for two problems studied in this paper because, generally speaking, finding a maximal/maximum (k,r)-core can be regarded as an optimization problem with two constraints. On one hand, we need to reduce the number of dissimilar pairs to satisfy the similarity constraint, which implies eliminating a considerable number of vertices from C. On the other hand, the structure constraint and the maximal/maximum property favors a larger number of edges (vertices) in $M \cup C$; that is, we prefer to eliminate fewer vertices from C.

To accommodate this, we propose three measurements where M' and \mathbf{C}' denote the updated M and C after a chosen vertex is extended to M or discarded.

• Δ_1 : the change of number of dissimilar pairs, where

$$\Delta_1 = \frac{DP(C) - DP(\mathbf{C}')}{DP(C)} \tag{3}$$

Note that we have $DP(u, M \cup C) = 0$ for every $u \in M$ according to the similarity invariant (Equation 1).

• Δ_2 : the change of the number of edges, where

$$\Delta_2 = \frac{|\mathcal{E}(M \cup C)| - |\mathcal{E}(M' \cup \mathbf{C}')|}{|\mathcal{E}(M \cup C)|} \tag{4}$$

Recall that $|\mathcal{E}(V)|$ denote the number of edges in the induced graph from the vertices set V.

• $deg(u, M \cup C)$: Degree. We also consider the degree of the vertex as it may reflect its importance. In our implementation, we choose the vertex with highest degree at the initial stage (i.e., $M = \emptyset$).

7.2 Finding the Maximum (k,r)-core

Since the size of the largest (k,r)-core seen so far is critical to reduce the search space, we aim to quickly identify the (k,r)-core with larger size. One may choose to carefully discard vertices such that the number of edges in M is reduced slowly (i.e., only prefer smaller Δ_2 value). However, as shown in our empirical study, this may result in poor performance because it usually takes many search steps to satisfy the structure constraint. Conversely, we may easily fall into the trap of finding (k,r)-cores with small size if we only insist on removing dissimilar pairs (i.e., only favor larger Δ_1 value).

In our implementation, we use a cautious greedy strategy where a parameter λ is used to make the trade-off. In particular, we use $\lambda \Delta_1 - \Delta_2$ to measure the suitability of a branch for each vertex in $C \setminus SF(C)$. In this way, each candidate has two scores. The vertex with the highest score is then chosen and its branch with higher score is explored first (Line 5-5 in Algorithm 5).

For time efficiency, we only explore vertices within two hops from the candidate vertex when we compute its Δ_1 and Δ_2 values. It takes $O(n_c \times (d_1^2 + d_2^2))$ time where n_c denote the number of vertices in $C \setminus SF(C)$, and d_1 (resp. d_2) stands for the average degree of the vertices in J (resp. J').

7.3 Enumerating All Maximal (k,r)-cores

The ordering strategy in this section differs from finding the maximum in two ways.

(i) We observe that Δ_1 has much higher impact than Δ_2 in the enumeration problem, so we adopt the Δ_1 -then- Δ_2 strategy; that is, we prefer the larger Δ_1 , and the smaller Δ_2 is considered if there is a tie. This is because the enumeration algorithm does not prefer (k,r)-core with very large size since it eventually needs to enumerate all maximal (k,r)-cores. Moreover, by the early termination technique proposed in Section 5.2, we can avoid exploring many non-promising subtrees that were misled by the greedy heuristic.

(ii) We do not need to consider the search order of two branches because both must be explored eventually. Thus, we use the score summation of the two branches to evaluate the suitability of a vertex. The complexity of this ordering strategy is the same as that in Section 7.2.

7.4 Checking Maximal

The search order for checking maximals is rather different than the enumeration and maximum algorithms. Towards the checking maximals algorithm, it is cost-effective to find a *small* (k,r)-core which fully contains the candidate (k,r)core. To this end, we adopt a short-sighted greedy heuristic. In particular, we choose the vertex with the largest degree and the expand branch is always preferred as shown in Algorithm 4. By continuously maintaining a priority queue, we fetch the vertex with the highest degree in $O(\log |C|)$ time.

8. PERFORMANCE EVALUATION

This section evaluates the effectiveness and efficiency of our algorithms through comprehensive experiments.

8.1 Experimental Setting

Algorithm	Description	Katr Da
Clique+	The advanced clique-based algorithm pro- posed in Section 3, using the clique and k-core computation algorithms in [25] and [2], respectively. The source code for maxi- mal clique enumeration was downloaded from	Timo
	http://www.cse.cuhk.edu.hk/~jcheng/publica	tions.html.
BasicEnum	The basic enumeration method proposed in Al- gorithm 1 including the structure and similar- ity constraints based pruning techniques (The- orems 2 and 3 in Section 5.1) ² . The best search order (Δ_1 -then- Δ_2 , in Section 7.3) is applied.	
BasicMax	The algorithm proposed in Section 6.1 with the upper bound replaced by a naive one: $ M + C $. The best search order is applied $(\lambda \Delta_1 - \Delta_2, \text{ in Section 7.2})$.	
AdvEnum	The advanced enumeration algorithm proposed in Section 5.4 that applies all advanced prun- ing techniques including: candidate size reduc- tion (Theorems 2, 3 and 4 in Section 5.1), early termination (Theorem 5 in Section 5.2) and checking maximals (Theorem 6 in Section 5.3). Moreover, the best search order is used (Δ_1 - then- Δ_2 , in Section 7.3).	Fig
AdvMax	The advanced finding maximum (k,r) -core algorithm proposed in Section 6.1 including (k,k') -core based upper bound technique (Algorithm 6). Again, the best search order is applied $(\lambda \Delta_1 - \Delta_2)$, in Section 7.2).	

Table 2: Summary of Algorithms

Algorithms. To the best of our knowledge, there are no existing works that investigate the problem of maximal (k,r)-core enumeration or finding the maximum (k,r)-core. In this paper, we implement and evaluate 2 baseline algorithms, 2 advanced algorithms and the clique-based algorithm which are described in Table 2.

Since the naive method in Section 4 is extremely slow even on a small graph, we employ **BasicEnum** and **BasicMax** as the baseline algorithms in the empirical study for the problem of enumerating all maximal (k,r)-cores and finding the maximum (k,r)-core, respectively.

Four real datasets are used in our ex-Datasets. periments. The original data of DBLP was downloaded from http://dblp.uni-trier.de/ and the remaining three datasets were downloaded from In DBLP, we consider http://snap.stanford.edu/. each author as a vertex with attribute of counted 'attended conferences' and 'published journals' list. There is an edge for a pair of authors if they have at least one co-authored paper. We use Weighted Jaccard Similarity between the corresponding attributes (counted conferences and journals) to measure the similarity between two authors. In Pokec, we consider each user to be a vertex with personal interests. We use Weighted Jaccard Similarity as the similarity metric. And there is an edge between two users if they are friends and In Gowalla and Brightkite, we consider each user as a

Dataset	Nodes	Edges	d_{avg}	d_{max}
Brightkite	58,228	194,090	6.7	1098
Gowalla	196,591	456,830	4.7	9967
DBLP	1,566,919	6,461,300	8.3	2023
Pokec	$1,\!632,\!803$	$8,\!320,\!605$	10.2	7266

Table 3: Statistics of Datasets



(a) Enumeration



(b) Maximum

Figure 5: Case Study on DBLP (k=15, r=top 3‰)



Figure 6: Case Study on Gowalla (k=10, r=10km)

vertex along with his/her location information. The graph is constructed based on friendship information. We use *Euclidean Distance* between two locations to measure the similarity between two users. Table 3 shows the statistics of the four datasets.

Parameters. We conducted experiments using different settings of k and r. We set reasonable positive integers for k, which varied from 3 to 15. In Gowalla and Brightkite, we used Euclidean distance as the distance threshold r, ranging from 1 km to 500 km. The pairwise similarity distributions are highly skewed in DBLP and Pokec. Thus, we used the thousandth of the pairwise similarity distribution in decreasing order which grows from top 1‰ to top 15‰ (i.e., the similarity threshold value drops). Regarding the search orders of the AdvMax and BasicMax algorithms, we set λ to 5 by default.

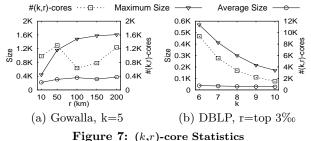
All programs were implemented in standard C++ and compiled with G++ in Linux. All experiments were performed on a machine with an Intel Xeon 2.3GHz CPU and a Redhat Linux system. We evaluate the performance of an algorithm by its running time. To better evaluate the difference between the algorithms, we set the time cost to **INF** if an algorithm did not terminate within one hour. We also report the number of maximal (k,r)-cores and their average and maximum sizes.

8.2 Effectiveness

We conducted two case studies on DBLP and Gowalla to demonstrate the effectiveness of our (k,r)-core model. We observe that, compared to k-core, (k,r)-core enables us to find more valuable information with the additional similarity constraint on the vertex attribute.

DBLP. Figure 5(a) and (b) show two examples of DBLP with k = 15 and $r = 3\%^3$. In Figure 5(a), all authors come from the same k-core based on their co-authorship information alone (their structure constraint). While there are two (k,r)-cores with one common author named Steven P. Wilder, if we also consider their research background (their similarity constraint). We find from searching the internet that a large number of the authors in the left (k,r)-core are bioinformaticians from the European Bioinformatics Institute (EBI), while many of the authors in the right (k,r)-core are from the Wellcome Trust Centre. Moreover, it turns out that Dr. Wilder got his Ph.D. from the Wellcome Trust Centre for Human Genetics, University of Oxford in 2007, and has worked at EBI ever since. Figure 5(b) depicts the maximum (k,r)-core of DBLP with 49 authors. We find that they have intensively coauthored many papers related to a project named Ensembl (http://www.ensembl.org/index.html), which is one of the well known genome browsers. It is very interesting that, although the size of maximum (k,r)-core changes when we vary the values of k and r, the authors remaining in the maximum (k,r)-core are closely related to the project.

Gowalla. Figure 6 illustrates a set of Gowalla users who are from the same k-core with k = 10. By setting r to 10 km, two groups of users emerge, each of which is a maximal (k,r)-core, and we cannot identify them by structure constraint or similarity constraint alone. We observe that the maximum (k,r)-core in Gowalla always appears at Austin when $k \ge 6$. Then we realize that this is because the headquarters of Gowalla is located in Austin.



We also report the number of (k,r)-cores, the average size and maximum size of (k,r)-cores on Gowalla and DBLP. Figure 7(a) and (b) show that both maximum size of (k,r)-cores and the number of (k,r)-cores are much more sensitive to the change of r or k on the two datasets, compared to the average size.

8.3 Efficiency

In this section, we evaluate the efficiency of the techniques proposed in this paper and report the time costs of the algorithms.

Evaluating the Clique-based Method. In Figure 8, we evaluate the time cost of the maximal (k,r)-core enumeration for **Clique+** and **BasicEnum** on the **Gowalla** and **DBLP** datasets. In Figure 9(a), we fix the structure constraint k to 5 and vary the similarity threshold r from 2 km to 10

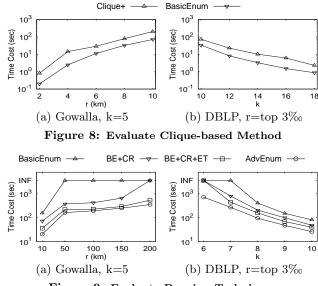


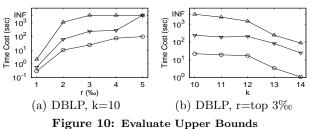
Figure 9: Evaluate Pruning Techniques

km. Correspondingly in Figure 9(b), we fix r to 3‰ and vary k from 18 to 10. **BasicEnum** is typically considered to significantly outperform **Clique**+ because a large number of of cliques are materialized in the similarity graphs when the clique-based method is employed. Consequently, we exclude **Clique**+ from the following experiments.

Evaluating the Pruning Techniques. We evaluate the efficiency of our candidate size reduction, early termination and checking maximals techniques on **Gowalla** and DBLP in Figure 9 by incrementally integrating these techniques into the **BasicEnum** algorithm. Particularly, **BE+CR** represents the **BasicEnum** algorithm with <u>c</u>andidate <u>retaining</u> technique (Theorem 4). Then **BE+CR+ET** further includes the <u>early termination</u> technique (Theorem 5). By integrating the checking maximal technique (Theorem 6), it turns to be our **AdvEnum** algorithm. Note that the best search order is used for all algorithms. The results in Figure 9 confirm that all techniques make a significant contribution to enhance the performance of our **AdvEnum** algorithm.

Evaluating the Upper Bound Technique. Figure 10 demonstrates the effectiveness of the (k,k')-core based upper bound technique (Algorithm 6) on DBLP by varying the values of r and k. In **Color+Kcore** [31], we used the better upper bound of color and k-core based techniques. Studies show that **Color+Kcore** significantly enhances performance compared to the naive upper bound (|M| + |C|). Nevertheless, our (k,k')-core based upper bound technique beats the color and k-core based techniques by a large margin because it can better exploit the structure/similarity constraints.

Evaluating the Search Orders. In this experiment, we



 $^{^3\}mathrm{To}$ avoid the noise, we enforce that there are at least three co-authored papers between two connected authors in the case study.

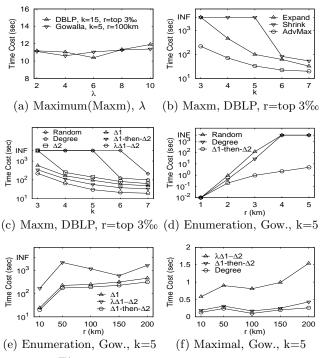


Figure 11: Evaluate Search Orders

evaluate the effectiveness of the three search orders proposed for the maximum algorithm (Section 7.2, Figure 11(a)-(c)), enumeration algorithm (Section 7.3, Figure 11(d)-(e)) and the checking maximal algorithm (Section 7.4, Figure 11(f)). We first tune λ value for the search order of **AdvMax** in Figure 11(a) against DBLP and Gowalla. In the following experiments, we set λ to 5 for maximum algorithms. Figure 11(b) verifies the importance of the adaptive order for the two branches on DBLP where Expand (resp. Shrink) means the expand (resp. shrink) branch is always preferred in AdvMax. In Figure 11(c), we investigate a set of possible order strategies for AdvMax. As expected, the $\lambda \Delta_1 - \Delta_2$ order proposed in Section 7.2 outperforms the other alternatives including random order, degree based order (Section 7.4, used for checking maximals), Δ_1 order, Δ_2 order and Δ_1 -then- Δ_2 order (Section 7.3, used by AdvEnum). Similarly, Figure 11(d) and (e) confirm that the Δ_1 -then- Δ_2 order is the best choice for **AdvEnum** compared to the alternatives. Figure 11(f) shows that the degree order achieves the best performance for the checking maximal algorithm (Algorithm 4) compared to the two orders used by AdvEnum and AdvMax.

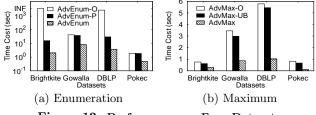
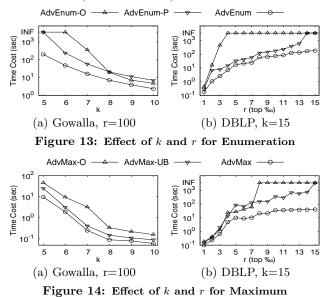


Figure 12: Performance on Four Datasets

Effect of Different Datasets. Figure 12 evaluates the performance of the enumeration and maximum algorithms on four datasets with k = 10. We set r to 500 km, 300 km, 3‰ and 5‰ in Brightkite, Gowalla, DBLP and Pokec, respectively. We use AdvEnum-O to denote the AdvEnum algorithm without the best order while all other advanced

techniques applied (degree order is used instead). Similarly, **AdvEnum-P** stands for the **AdvEnum** algorithm without the support of the advanced techniques (candidate retention, early termination and checking maximals), but the best search order is employed. Figure 12(a) demonstrates the efficiency of those advanced techniques and search orders on four datasets. We also demonstrate the efficiency of the upper bound and search order for the maximum algorithm in Figure 12(b). where three algorithms are evaluated - **AdvMax-O**, **AdvMax-UB**, and **AdvMax**.



Effect of k and r. Figure 13 studies the impact of k and rfor the three enumeration algorithms on Gowalla and DBLP. As expected, Figure 13(a) shows that the time cost of three algorithms drops when k grows because many more vertices are pruned by the structure constraint. In Figure 13(b), the time costs of three algorithms grow when r increases because more vertices will contribute to the same (k,r)-core when the similarity threshold drops. Similar trends are also observed in Figure 14 where three maximum algorithms with different k and r values are evaluated. Moreover, Figure 13 and 14 further confirm the efficiency of our pruning techniques, the (k,k')-core based upper bound technique, and our search orders. As expected, we also observed that AdvMax significantly outperforms AdvEnum under the same setting because AdvMax can further cut-off search trees based on the derived upper bound of the core size and does not need to check the maximals.

9. RELATED WORK

The first work of k-core was studied in [21] and the model has been widely used in many applications such as social contagion [24], graph visualization [32], influence study [15], and user engagement [3, 17]. Batagelj and Zaversnik presented a liner in-memory algorithm for core decomposition [2]. I/O efficient algorithms [4, 26] were proposed for core decomposition on graphs that cannot fit in the main memory. Locally computing and estimating core numbers are studied in [8] and [18] respectively. Besides, pairwise similarity has been widely used to identify groups of similar users based on their attributes (e.g., [14, 19]). A variety of clique computation algorithms have been proposed in the literature (e.g., [5, 25]). Due to the popularity of attributed graphs in various applications, a large amount of classical graph queries have been investigated in this context such as clustering [1, 29], community detection [9, 30], pattern mining and matching [22, 23], event detection [20], and network modeling [13]. Nevertheless, the problem studied in this paper is inherently different to these works, as none of the them consider k-core computation on attributed graphs.

Recently, Wu et al. [28] developed efficient algorithms to find dense and connected subgraphs in dual networks. Nevertheless, their model is inherently different to our (k,r)core model because they only consider the cohesiveness of the dual graph (i.e., the attribute similarity in our problem) based on densest subgraph model. The connectivity constraint on graph structure alone cannot reflect the structure cohesiveness of the graph. Recently, Zhu et al. [33] studied k-core computation within a given spatial region in the context of geo-social networks. However, we consider the similarity of the attributes instead of a specific regions. Lee *et al.* [16] proposed a model based on k-core called (k,d)core which is different with our model because they consider structure and similarity constraint on same edges and use the number of common neighbors of two vertices in each edge as the similarity constraint. A recent community search paper [10] finds a subgraph related to a query point considering cohesiveness on both structure and keyword similarity, while it focuses on maximizing the number of common keywords of the vertices in the subgraph. The techniques are different with ours and cannot be applied to solving our problem.

10. CONCLUSION

In this paper, we propose a novel cohesive subgraph model, called (k,r)-core, which considers the cohesiveness of a subgraph from the perspective of both graph structure and vertex attribute. We show that the problem of enumerating the maximal (k,r)-cores and finding the maximum (k,r)-core are both NP-hard. Several novel pruning techniques are proposed to improve algorithm efficiency, including candidate size reduction, early termination, checking maximals and upper bound estimation techniques. We also devise effective search orders for enumeration, maximum and maximal check algorithms. Extensive experiments on real-life networks demonstrate the effectiveness of the (k,r)-core model, as well as the efficiency of our techniques.

11. REFERENCES

- L. Akoglu, H. Tong, B. Meeder, and C. Faloutsos. PICS: parameter-free identification of cohesive subgroups in large attributed graphs. In *ICDM*, pages 439–450, 2012.
- [2] V. Batagelj and M. Zaversnik. An o(m) algorithm for cores decomposition of networks. CoRR, cs.DS/0310049, 2003.
- [3] K. Bhawalkar, J. M. Kleinberg, K. Lewi, T. Roughgarden, and A. Sharma. Preventing unraveling in social networks: The anchored k-core problem. *SIAM J. Discrete Math.*, 29(3):1452–1475, 2015.
- [4] J. Cheng, Y. Ke, S. Chu, and M. T. Özsu. Efficient core decomposition in massive networks. In *ICDE*, pages 51–62, 2011.
- [5] J. Cheng, L. Zhu, Y. Ke, and S. Chu. Fast algorithms for maximal clique enumeration with limited memory. In *SIGKDD*, pages 1240–1248, 2012.
- [6] R. Chitnis, F. V. Fomin, and P. A. Golovach. Parameterized complexity of the anchored k-core problem for directed graphs. *Inf. Comput.*, 247:11–22, 2016.
- [7] R. H. Chitnis, F. V. Fomin, and P. A. Golovach. Preventing unraveling in social networks gets harder. In AAAI, 2013.

- [8] W. Cui, Y. Xiao, H. Wang, and W. Wang. Local search of communities in large graphs. In SIGMOD, pages 991–1002, 2014.
- [9] T. Dang and E. Viennet. Community detection based on structural and attribute similarities. In *International Conference on Digital Society (ICDS)*, pages 7–12, 2012.
- [10] Y. Fang, R. Cheng, S. Luo, and J. Hu. Effective community search for large attributed graphs. *PVLDB*, 9(12):1233-1244, 2016.
- [11] M. R. Garey and D. S. Johnson. The complexity of near-optimal graph coloring. JACM, 23(1):43–49, 1976.
- [12] M. R. Garey and D. S. Johnson. Computers and Intractability: A Guide to the Theory of NP-Completeness. W. H. Freeman, 1979.
- [13] J. J. P. III, S. Moreno, T. L. Fond, J. Neville, and B. Gallagher. Attributed graph models: modeling network structure with correlated attributes. In WWW, pages 831–842, 2014.
- [14] E. Jaho, M. Karaliopoulos, and I. Stavrakakis. Iscode: a framework for interest similarity-based community detection in social networks. In *INFOCOM WKSHPS*, pages 912–917, 2011.
- [15] M. Kitsak, L. K. Gallos, S. Havlin, F. Liljeros, L. Muchnik, H. E. Stanley, and H. A. Makse. Identification of influential spreaders in complex networks. *Nature physics*, 6(11):888–893, 2010.
- [16] P. Lee, L. V. S. Lakshmanan, and E. E. Milios. CAST: A context-aware story-teller for streaming social content. In *CIKM*, pages 789–798, 2014.
- [17] F. D. Malliaros and M. Vazirgiannis. To stay or not to stay: modeling engagement dynamics in social graphs. In *CIKM*, pages 469–478, 2013.
- [18] M. P. O'Brien and B. D. Sullivan. Locally estimating core numbers. In *ICDM*, pages 460–469, 2014.
- [19] S. S. Rangapuram, T. Bühler, and M. Hein. Towards realistic team formation in social networks based on densest subgraphs. In WWW, pages 1077–1088, 2013.
- [20] P. Rozenshtein, A. Anagnostopoulos, A. Gionis, and N. Tatti. Event detection in activity networks. In SIGKDD, pages 1176–1185, 2014.
- [21] S. B. Seidman. Network structure and minimum degree. Social networks, 5(3):269–287, 1983.
- [22] A. Silva, W. M. Jr., and M. J. Zaki. Mining attribute-structure correlated patterns in large attributed graphs. *PVLDB*, 5(5), 2012.
- [23] H. Tong, C. Faloutsos, B. Gallagher, and T. Eliassi-Rad. Fast best-effort pattern matching in large attributed graphs. In *SIGKDD*, pages 737–746, 2007.
- [24] J. Ugander, L. Backstrom, C. Marlow, and J. Kleinberg. Structural diversity in social contagion. *PNAS*, 109(16):5962–5966, 2012.
- [25] J. Wang, J. Cheng, and A. W. Fu. Redundancy-aware maximal cliques. In SIGKDD, pages 122–130, 2013.
- [26] D. Wen, L. Qin, Y. Zhang, X. Lin, and J. X. Yu. I/O efficient core graph decomposition at web scale. In *ICDE*, pages 133–144, 2016.
- [27] S. Wu, A. D. Sarma, A. Fabrikant, S. Lattanzi, and A. Tomkins. Arrival and departure dynamics in social networks. In WSDM, pages 233–242, 2013.
- [28] Y. Wu, R. Jin, X. Zhu, and X. Zhang. Finding dense and connected subgraphs in dual networks. In *ICDE*, pages 915–926, 2015.
- [29] Z. Xu, Y. Ke, Y. Wang, H. Cheng, and J. Cheng. A model-based approach to attributed graph clustering. In *SIGMOD*, pages 505–516, 2012.
- [30] J. Yang, J. J. McAuley, and J. Leskovec. Community detection in networks with node attributes. In *ICDM*, pages 1151–1156, 2013.
- [31] L. Yuan, L. Qin, X. Lin, L. Chang, and W. Zhang. Diversified top-k clique search. In *ICDE*, pages 387–398, 2015.
- [32] F. Zhao and A. K. H. Tung. Large scale cohesive subgraphs discovery for social network visual analysis. *PVLDB*, 6(2), 2012.

[33] Q. Zhu, H. Hu, J. Xu, and W. Lee. Geo-social group queries with minimum acquaintance constraint. CoRR, abs/1406.7367, 2014.