Effect of body deformability on microswimming

Jayant Pande¹, Laura Merchant^{1,2}, Timm Krüger³, Jens Harting^{4,5} and Ana-Sunčana Smith^{1,6,*}

¹PULS Group, Department of Physics and Cluster of Excellence: EAM,

Friedrich-Alexander University Erlangen-Nuremberg, Erlangen,

Germany; ²School of Physics and Astronomy, University of St. Andrews,

St. Andrews, Scotland; ³School of Engineering, The University of Edinburgh,

United Kingdom; ⁴Department of Applied Physics, Eindhoven University of Technology, Eindhoven,

The Netherlands; ⁵Helmholtz Institute Erlangen-Nuremberg for Renewable Energy (IEK-11),

Nuremberg, Germany; ⁶Division of Physical Chemistry, Ruđer Bošković Institute, Zagreb, Croatia.*

(Dated: March 21, 2022)

In this work we consider the following question: given a mechanical microswimming mechanism, does increased deformability of the swimmer body hinder or promote the motility of the swimmer? To answer this we study a microswimmer model composed of deformable beads connected with springs. We determine the velocity of the swimmer analytically, starting from the forces driving the motion and assuming that the oscillations in the effective radii of the beads are known and are much smaller than the radii themselves. We find that to the lowest order, only the driving frequency mode of the surface oscillations contributes to the swimming velocity, and that this velocity may both rise and fall with the deformability of the beads depending on the spring constant. To test these results, we run immersed boundary lattice Boltzmann simulations of the swimmer, and show that they reproduce both the velocity-promoting and velocity-hindering effects of bead deformability correctly in the predicted parameter ranges. Our results mean that for a general swimmer, its elasticity determines whether passive deformations of the swimmer body, induced by the fluid flow, aid or oppose the motion.

PACS numbers: 47.63.Gd, 47.63.mh, 87.85.Tu

I. INTRODUCTION

The study of microswimmer motion has gained a lot of impetus recently, driven in equal measure by advances in experimental technology, [1–12] numerical methods, [13–17] and theoretical modelling. [18–24] The increased attention has served to highlight the dazzling variety of ways in which nature accomplishes the difficult task of achieving non-reversibility of motion, as is required for propagation at low Reynolds numbers, [25] despite relative sparseness of degrees of motile freedom.

In spite of the great diversity, a great number of swimmers can be classified as mechanical, as their motion is driven by different parts of their body moving in coordinated yet asymmetric ways, leading to a corresponding asymmetry in the fluid flow surrounding them and thereby motion. In nature, this class of microswimmers is predominant. [26–30] For artificial swimmers, chemically driven mechanisms are as popular as mechanical ones. [31–37]

An important consideration in mechanical microswimming is the way elastic forces interact with the fluid and any external forces present in determining the motion. In the literature different aspects of these forces that have been studied are the elasticity of the swimming mechanism (such as those involving flagella and cilia), [14, 38] the influence of flexible surrounding walls if the motion occurs close to them, [39, 40] and even the elasticity (or the viscoelasticity) of the ambient fluid. [8, 41–49] In addition, the advantage of having elastic bodies has been investigated for the forced motion of microbodies, such as capsules driven through constrictions. [50] There is, however, one facet of elasticity and its role in microswimming that has so far not been adequately considered. This has to do with the fluid pressure that swimmers with elastic, yielding bodies face and the deformations of shape that they undergo in response. These deformations, which we term *passive* in contrast to *active* shape deformations which occur under the swimmer's own agency and drive its motion, [21, 51, 52] modify continuously both the friction coefficient of the swimmer and the fluid flow around it, and thereby influence the swimming. That small changes in morphology can dramatically alter swimming behaviour is illustrated by the fact that for some bacteria, size changes of 0.1 μ m can cause a 100000 times higher energetic cost of motion. [53]

The question of how passive deformations affect a microswimmer's motility is our focus of study in this paper. In nature this issue could be significant for a class of microorganisms such as the euglenid *Eutreptiella gymnastica* [54] which undergo a process called *metaboly*, wherein their bodies deform constantly during the swimming motion which is driven mainly by flagella or similar swimming appendages. [] In the literature both the mechanism and the function of metaboly–whether it is beneficial for locomotion, food capture, or some other purpose–remain unclear, although there is evidence to suggest that metaboly can be an efficient mode of motility in simple fluids and may become important in granular or complex media. [55] Our results here support this thesis, by showing that it is possible for passive shape deformations to enhance the swimming motility.

Apart from playing a role in biology, surface deformability of microswimmers can potentially increase the efficiency of artificial microswimming machines. In the literature many mechanical microswimmer models exist, both theoretical and experimental, which make use of periodically-beating elastic components connected to rigid bodies. [25, 56?] Our study

^{*} smith@physik.uni-erlangen.de

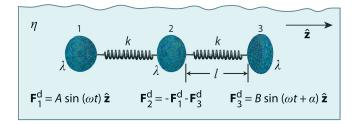


FIG. 1. (Colour online) A swimmer composed of three deformable vesicles connected by springs. The driving force on each vesicle is stated underneath it.

answers the question of whether similar but better models can be designed by replacing the rigid bodies by deformable onesmore precisely, when and under what conditions surface deformability enhances these swimmers' motility.

To explore these questions we choose as our model of study a swimmer composed of deformable beads connected in a line through springs (explained in detail in the next section), an extension of the three-sphere swimmer introduced by Najafi and Golestanian. [56] The latter swimmer is a popular one in the field owing to its simplicity, [] and as we show in this paper, our extension of it retains this simplicity, thereby allowing us to study it analytically and through simulations, while imparting to it the features that are needed to investigate the influence of passive deformations on microswimming. In our theoretical model we assume that the surface deformations are small. and in this limit we find that both an increase and decrease in the swimming velocity are possible when the deformability of the beads increases. We christen these responses of the velocity as defining the 'deformability-enhanced' and 'deformability-hindered' regimes of swimming, respectively. For identical oscillation amplitudes of the surfaces of the three beads, the regime in which the swimming occurs is decided by the spring constant, independent of the bead deformability itself.

In addition to the theory, we examine our swimmer model through fully-resolved immersed boundary lattice-Boltzmann simulations, where the stroke of the swimmer as well as the deformations of the beads occur in response to the different forces in the system. The simulation results confirm both the deformability-enhanced and deformability-hindered regimes from theory for all the values of the parameters investigated.

II. THEORETICAL MODEL

The microswimmer is made up of three deformable beads, or membranes, aligned collinearly along the *z*-axis with harmonic springs connecting them (Fig. 1). For simplicity, we take the springs to have equal stiffness constants k and equal rest lengths l (Fig. 1), with l taken to be much larger than the bead dimensions. The beads are driven by known forces which sum to zero at all times, in order to model autonomous swimming. The forces driving the motion act on the centres of the beads at all instants and are assumed to be known and

of the form

$$\mathbf{F}_{1}^{d}(t) = A\sin\left(\omega t\right)\hat{\mathbf{z}}; \quad \mathbf{F}_{2}^{d}(t) = -\mathbf{F}_{1}^{d}(t) - \mathbf{F}_{3}^{d}(t);$$

$$\mathbf{F}_{3}^{d}(t) = B\sin\left(\omega t + \alpha\right)\hat{\mathbf{z}}, \text{ with } \alpha \in [-\pi, \pi].$$
(1)

A and B specify the amplitudes of the driving forces $\mathbf{F}_1^{d}(t)$ and $\mathbf{F}_3^{d}(t)$ which are applied to the leftmost and the rightmost beads, respectively, along the $\hat{\mathbf{z}}$ -direction. The driving frequency is $\boldsymbol{\omega}$, and $\boldsymbol{\alpha}$ is the phase difference between $\mathbf{F}_1^{d}(t)$ and $\mathbf{F}_3^{d}(t)$.

In previous investigations of microswimming, [57, 58] we have employed a similar swimmer model but with rigid beads. In order to incorporate the deformability of the beads into the model, we here assume that the change in shape of each deformable bead during a swimming cycle gives rise to a corresponding time-varying effective friction coefficient, which is *a priori* known. This assumed knowledge of the effective bead shapes is crucial for an analytical solution of the problem, since the complicated two-way interactions between the fluid flow and the membrane deformations are effectively decoupled. A different possible approach would be to calculate the deformations from first principles, but this is a very complicated problem, requiring very likely a numerical solution. We follow such a numerical approach in our lattice Boltzmann simulations of the swimmer, discussed in the next section.

The effective friction coefficient $\lambda_i(t)$ for the *i*th bead is given by

$$\lambda_i(t) = \frac{\gamma_i(t)}{6\pi\eta}.$$
(2)

Here $\gamma_i(t)$ is the Stokes drag coefficient of the *i*th bead, clearly dependent upon the instantaneous shape of the bead, and η is the dynamic viscosity of the fluid, assumed to be incompressible and Newtonian.

The motion occurs in the Stokesian regime, so that the fluid flow is governed by the equations

$$\eta \nabla^2 \mathbf{u}(\mathbf{r},t) - \nabla p(\mathbf{r},t) + \mathbf{f}(\mathbf{r},t) = 0, \text{ and}$$
 (3)

$$\nabla \cdot \mathbf{u} = 0, \tag{4}$$

where $\mathbf{u}(\mathbf{r},t)$ and $p(\mathbf{r},t)$ are the velocity and the pressure, respectively, of the fluid at the point \mathbf{r} at time t. The force density $\mathbf{f}(\mathbf{r},t)$ acting on the fluid is given by

$$\mathbf{f}(\mathbf{r},t) = \sum_{i=1}^{3} \left(\mathbf{F}_{i}^{\mathsf{d}}(t) + \mathbf{F}_{i}^{\mathsf{s}}(t) \right) \delta\left(\mathbf{r} - \mathbf{R}_{i}(t)\right),$$
(5)

where the index i = 1, 2, 3 denotes the *i*-th bead placed at the position $\mathbf{R}_i(t)$ subject to a driving force $\mathbf{F}_i^{d}(t)$ and a net spring force $\mathbf{F}_i^{s}(t)$. The latter can be written as

$$\mathbf{F}_{i}^{s}(t) = \sum_{j \neq i}^{3} \mathbf{G} \left(\mathbf{R}_{i}(t) - \mathbf{R}_{j}(t) \right), \text{ with}$$
$$\mathbf{G} \left(\mathbf{R}_{i}(t) - \mathbf{R}_{j}(t) \right) = -k \left(\frac{\mathbf{R}_{i}(t) - \mathbf{R}_{j}(t)}{|\mathbf{R}_{i}(t) - \mathbf{R}_{j}(t)|} \right) \left(|\mathbf{R}_{i}(t) - \mathbf{R}_{j}(t)| - l \right)$$
(6)

if *i* and *j* denote neighbouring beads, and $\mathbf{G}(\mathbf{R}_i(t) - \mathbf{R}_j(t)) = \mathbf{0}$ otherwise. Assuming no slip at the fluid-bead interfaces, the instantaneous velocity $\mathbf{v}_i(t)$ of each bead [59] is given by

$$\mathbf{v}_{i}(t) = \dot{\mathbf{R}}_{i}(t) = \left(\mathbf{F}_{i}^{d}(t) + \mathbf{F}_{i}^{s}(t)\right) / \left(6\pi\eta\lambda_{i}(t)\right) + \sum_{j\neq i}^{3}\mathbf{T}\left(\mathbf{R}_{i}(t) - \mathbf{R}_{j}(t)\right) \cdot \left(\mathbf{F}_{i}^{d}(t) + \mathbf{F}_{i}^{s}(t)\right), \quad (7)$$

where $\mathbf{T}(\mathbf{r})$ is the Oseen tensor. [60, 61] Here in $\dot{\mathbf{R}}_i(t)$ and throughout the paper, a dot over a variable denotes its derivative with respect to time.

As in the rigid body case, [58] and as borne out by simulations, the bead positions in the steady state take the form

$$\mathbf{R}_{i}(t) = \mathbf{S}_{i0} + \boldsymbol{\xi}_{i}(t) + \mathbf{v}_{\text{def}} t, \qquad (8)$$

where $\boldsymbol{\xi}_i(t)$ denotes small sinusoidal oscillations, which will be taken as perturbation variables around the equilibrium configuration \mathbf{S}_{i0} of the swimmer. The swimmer moves with a cycle-averaged velocity \mathbf{v}_{def} , where the subscript denotes the 'deformable' bead case.

As stated earlier, we take $\lambda_i(t)$ to be known functions. Given any periodic form for the same, they can be expressed in Fourier series in ωt of the form

$$\lambda_i(t) = a_i + \sum_{n=1}^{\infty} b_i^n \sin(n\omega t + \phi_i^n), \ i = 1, 2, 3,$$
 (9)

where a_i is the effective friction coefficient of the mean shape of the *i*th bead, and b_i^n and ϕ_i^n are the amplitude and the phase shift of the contribution from the *n*th frequency mode. The condition of weak deformability is satisfied by requiring $b_i^n/a_j \ll 1$ and $b_i^n/|\boldsymbol{\xi}_j(t)| \ll 1$ to hold for all *i*, *j*, and *n* and time *t*.

Under this assumption, we can write the mean swimming velocity \mathbf{v}_{def} as the average velocity of the centre of hydrodynamic reaction $\mathbf{C}(t)$ of the swimmer (which takes the place of the centre of mass for low Reynolds number flows) [60] over one swimming cycle, given by

$$\mathbf{v}_{\text{def}} = \frac{\omega}{2\pi} \int_{0}^{2\pi/\omega} dt \dot{\mathbf{C}}(t) = \frac{\omega}{2\pi} \int_{0}^{2\pi/\omega} dt \sum_{i=1}^{3} \lambda_i(t) \dot{\mathbf{R}}_i(t) / \sum_{i=1}^{3} \lambda_i(t).$$
(10)

Expanding $\dot{\mathbf{C}}(t)$ from Eq. (10),

$$\dot{\mathbf{C}}(t) = \frac{\sum_{i=0}^{\infty} \left(a_i + \sum_{n=1}^{\infty} b_i^n \sin\left(n\omega t + \phi_i^n\right) \dot{\mathbf{R}}_i(t) \right)}{\left(\sum_{j=1}^3 a_j\right) \left(1 + \sum_{k=1}^3 \sum_{m=1}^{\infty} \bar{b}_k^m \sin\left(m\omega t + \phi_k^m\right) \right)}, \quad (11)$$

where $\bar{b}_k^m = b_k^m / \sum_{l=1}^3 a_l$. Here $\dot{\mathbf{R}}_i(t)$ can be written, using

Eqs. (6)-(9), as

$$\dot{\mathbf{R}}_{i}(t) = \frac{\mathbf{F}_{i}^{d}(t) + \sum_{j \neq i}^{3} \mathbf{G}\left(\mathbf{R}_{i}(t) - \mathbf{R}_{j}(t)\right)}{6\pi\eta\left(a_{i} + \sum_{n=1}^{\infty} b_{i}^{n}\sin\left(n\omega t + \phi_{i}^{n}\right)\right)} + \sum_{j \neq i}^{3} \mathbf{T}\left(\mathbf{R}_{i}(t) - \mathbf{R}_{j}(t)\right) \cdot \left(\mathbf{F}_{j}^{d}(t) + \sum_{k \neq j}^{3} \mathbf{G}\left(\mathbf{R}_{i}(t) - \mathbf{R}_{j}(t)\right)\right).$$
(12)

Following the method of Felderhof, [62] we expand the functions of $(\mathbf{R}_i(t) - \mathbf{R}_j(t))$ above in terms of series of the variables $(\boldsymbol{\xi}_i(t) - \boldsymbol{\xi}_j(t))$ centred around the equilibrium configuration, which can be taken to be the configuration at time t = 0. The different variables expanded to the first order in $(\boldsymbol{\xi}_i(t) - \boldsymbol{\xi}_j(t))$ are

$$\begin{aligned} \mathbf{G} \left(\mathbf{R}_{i}(t) - \mathbf{R}_{j}(t) \right) &= \\ \mathbf{G} \left(\mathbf{R}_{i}(0) - \mathbf{R}_{j}(0) \right) + \left. \frac{\partial \mathbf{G} \left(\mathbf{R}_{i}(t) - \mathbf{R}_{j}(t) \right)}{\partial \mathbf{R}_{i}(t)} \right|_{t=0} \cdot \left(\boldsymbol{\xi}_{i}(t) - \boldsymbol{\xi}_{j}(t) \right) \\ &= \mathbf{H}_{ij} \cdot \left(\boldsymbol{\xi}_{i}(t) - \boldsymbol{\xi}_{j}(t) \right), \text{ with } \mathbf{H}_{ij} = \left. \frac{\partial \mathbf{G} \left(\mathbf{R}_{i}(t) - \mathbf{R}_{j}(t) \right)}{\partial \mathbf{R}_{i}(t)} \right|_{t=0}, \end{aligned}$$
(13)

and

$$\mathbf{T}(\mathbf{R}_{i}(t) - \mathbf{R}_{j}(t)) =$$

$$\mathbf{T}(\mathbf{R}_{i}(0) - \mathbf{R}_{j}(0)) + \frac{\partial \mathbf{T}(\mathbf{R}_{i}(t) - \mathbf{R}_{j}(t))}{\partial \mathbf{R}_{i}(t)}\Big|_{t=0} \cdot \left(\boldsymbol{\xi}_{i}(t) - \boldsymbol{\xi}_{j}(t)\right)$$

$$= \mathbf{T}_{ij} + \mathbf{V}_{ij} \cdot \left(\boldsymbol{\xi}_{i}(t) - \boldsymbol{\xi}_{j}(t)\right),$$

with $\mathbf{T}_{ij} = \mathbf{T}(\mathbf{R}_{i}(0) - \mathbf{R}_{j}(0))$ and $\mathbf{V}_{ij} = \frac{\partial \mathbf{G}(\mathbf{R}_{i}(t) - \mathbf{R}_{j}(t))}{\partial \mathbf{R}_{i}(t)}\Big|_{t=0}$
(14)

Combining Eqs. (11)-(14) and using the fact that $\mathbf{F}_i^{d}(t)$ and $\mathbf{F}_i^{s}(t)$, the driving and the spring forces, sum to zero over the three bodies at each instant, we get

$$\dot{\mathbf{C}}(t) = \frac{\left(1 - \sum_{p=1}^{3} \sum_{m=1}^{\infty} \bar{b}_{p}^{m} \sin(m\omega t + \phi_{p}^{m})\right)}{\sum_{j=1}^{3} a_{j}} \times \sum_{i=1}^{3} \sum_{j\neq i}^{3} \left\{ \left(a_{i} + \sum_{n=1}^{\infty} b_{j}^{n} \sin(n\omega t + \phi_{j}^{n})\right) \cdot \left(\mathbf{T}_{ij} + \left(\boldsymbol{\xi}_{i}(t) - \boldsymbol{\xi}_{j}(t)\right) \cdot \mathbf{V}_{ij}\right) \right.$$
$$\left. \left(\mathbf{F}_{j}^{d}(t) + \sum_{k\neq j}^{3} \left(\boldsymbol{\xi}_{j}(t) - \boldsymbol{\xi}_{k}(t)\right) \mathbf{H}_{jk}\right) \right\}.$$
(15)

Making use of the condition $b_i^n/|\boldsymbol{\xi}_j(t)| \ll 1$, we expand all terms in Eq. (10) to the lowest surviving order in $\boldsymbol{\xi}_i(t)$ after inserting in it the expression for $\dot{\mathbf{C}}(t)$ from Eq. (15). Since the displacements $\boldsymbol{\xi}_i(t)$ directly arise from the driving forces

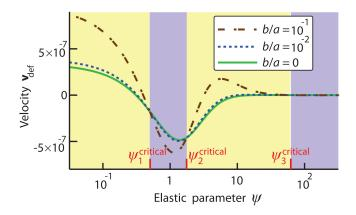


FIG. 2. (Colour online) Velocity vs. effective elastic parameter for swimmers with deformable beads. The light yellow and violet colours mark the deformability-enhanced and deformabilityhindered regions, respectively. The solid green curve is for a swimmer with rigid beads.

 $\mathbf{F}_{j}^{d}(t)$, this also means the lowest surviving order in $\mathbf{F}_{j}^{d}(t)$. [62] Moreover, since both the displacements and the driving forces are sinusoidal, it turns out that all terms in Eq. (10) of the zeroth or first order in $\boldsymbol{\xi}_{i}(t)$ or $\mathbf{F}_{j}^{d}(t)$ average to zero over a cycle. Checking now for the second order terms, it can be easily shown that only the n = 1 terms for the surface fluctuation $\sum_{n=1}^{\infty} b_{j}^{n} \sin(n\omega t + \phi_{j}^{n})$ contribute, since all the other modes also evaluate to zero due to the orthogonality of the sinusoidal functions.

Therefore, given sufficiently weak periodic surface deformations of any functional form, only the driving frequency modes contribute to the swimming motion. The terms that survive in Eq. (15) are all sinusoidal functions, and the equation then becomes straightforward to solve, finally yielding an expression for \mathbf{v}_{def} of the form

$$\mathbf{v}_{\text{def}} = \mathbf{v}_{\text{rigid}} + \sum_{i=1}^{3} \mathbf{m}_{i} b_{i}^{1}, \qquad (16)$$

where \mathbf{v}_{rigid} is the velocity of a corresponding swimmer with all beads rigid, [58] and the coefficients \mathbf{m}_i are independent of the shape deformation amplitudes b_j^1 . The signs of the \mathbf{m}_i 's determine whether the swimming velocity is increased or decreased by the deformations of the beads, and we shall show by comparison to simulations that both the cases are possible. The full expression for \mathbf{v}_{def} in Eq. (16) is provided in the Electronic Supplementary Information (E.S.I.) in the form of a *Mathematica* file.

A. Phase diagram

We now identify the two regimes of deformabilityenhanced or deformability-hindered motion for the special case of identical beads deforming with equal oscillation amplitudes, *i.e.* with $a_i = a$ and $b_i^1 = b$, for i = 1,2,3. While this is not a realistic situation since in actual swimming the different beads are expected to react differently to the fluid flow, such an analysis is instructive as one can readily identify the main factor that decides the deformability-based regime in which the motion occurs. (Moreover, a physical scenario wherein such an analysis becomes relevant is when the bead surfaces can be deformed due to external control but are resistant to the fluid flow itself. In this case, of course, the deformations can no longer be termed 'passive'.)

In this special case, the sum of the three \mathbf{m}_i 's in Eq. (16) can be redefined as \mathbf{m} , and we find that it is the spring constant kwhich determines whether making the beads more deformable aids ($\mathbf{m} > \mathbf{0}$) or opposes ($\mathbf{m} < \mathbf{0}$) the swimming, independent of the oscillation amplitudes of the beads themselves. There are up to three critical values of k, which we denote as k_i^{critical} (i = 1, 2, 3), that separate these deformability-enhanced and deformability-hindered regions. These regions are marked by violet and yellow colours, respectively, in Fig. 2, which shows a case in which all three k_i^{critical} values are physically meaningful, *i.e.* real and positive. For explicit expressions for k_i^{critical} , see the *Mathematica* file in the E.S.I.

In Fig. 3 we present phase diagrams, again for $a_i = a$ and $b_i^1 = b$ (for i = 1, 2, 3), showing the relative extent of the deformability-enhanced and -hindered regimes for different driving force amplitude ratios A/B and phase shifts α , for a few values of the spring constant k. In each diagram, all the parameters apart from A/B and α are kept constant. The diagrams show that for soft springs (small values of k), the swimmer becomes slower with increasing bead deformability for a majority of the phase space. As the springs become stiffer, the swimmer becomes more likely to benefit from an increase in the bead deformabilities. This happens because in the limit of perfectly stiff springs (*i.e.* infinite k), a swimmer with rigid beads cannot swim as it is one contiguous, rigid body, and in this case deformable beads are necessary to gain the requisite degrees of mechanical freedom which may lead to motion.

III. LATTICE-BOLTZMANN SIMULATIONS

To check the results from our theory, we use the LB3D code [63, 64] to run simulations of our deformable beadspring swimmers for different parameter values. This code combines the lattice-Boltzmann method (LBM) for the fluid, the finite element method (FEM) for the deformations of the membranes, and the immersed boundary method (IBM) for the coupling between the fluid and the membranes. The lattice structure employed is the D3Q19 lattice and the collision operator is given by the Bhatnagar-Gross-Krook (BGK) model, both standard choices.

In all the simulations the driving forces (Eq. (1)) are applied on the centres of the beads, and the swimming stroke as well as the surface deformations of the beads emerge in response to the various forces acting on them (namely those due to the driving, the springs, the fluid, and, locally on a membrane element, due to other membrane elements). In all the simulations we stipulate the radii of the initially spherical beads to be $r = 5\Delta x$, where Δx denotes one lattice cell length, and the mean centre-to-centre distance between two

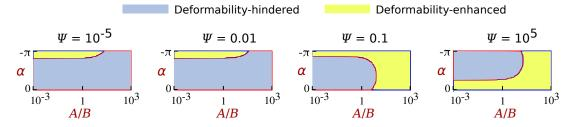


FIG. 3. (Colour online) Phase diagrams for swimmers with deformable beads, for different values of the forcing parameters α , A and B.

neighbouring beads to be $l = 36\Delta x$. The deformable bead membranes are modelled by meshes which have 720 triangular faces each, and are generated by successively subdividing an initially coarse icosahedron mesh.

When the i^{th} bead deforms, it gains an energy of deformation W_i in the simulations, which is specified to be

$$W_{i} = W_{i}^{S} + W_{i}^{B} + W_{i}^{V}, \qquad (17)$$

where the superscripts S, B and V label the energy contributions due to strain, bending, and volume change, respectively. The strain energy is as given by the Skalak model, [65] and has two associated stiffness moduli, the shear modulus k_i^S and the area dilation modulus k_i^{α} . The bending energy W_i^B (with the associated bending modulus k_i^B) is significant in the presence of strong local curvatures, but turns out not to be important in our simulations due in part to the initially spherical shape of the beads. The global volume energy W_i^V (with a corresponding volume modulus k_i^V) imposes restrictions on the change of bead volume, with this energy being the lowest if the volume is at its equilibrium value. Note that in our simulations the global surface area of the beads is not conserved. For more details on the different deformation energy parameters, see Krüger *et al.* [66]

We elect to restrain the total volume of the beads in the simulations, setting $k_i^{\rm V} = 1$, which results in volume deviations smaller than 0.01%. The bending modulus $k_i^{\rm B}$ turns out not to affect the simulation results much, due to the initially spherical shape of the beads and the fact that they do not undergo very strong deformations. Specifically, we find that changing $k_i^{\rm B}$ by 5 orders of magnitude changes the swimming velocity by less than 1% (data not shown). Accordingly, in all the simulations discussed in this paper, we keep the value of the bending modulus fixed at $k_i^{\rm B} = 10^{-3}$. In the different simulation sets, therefore, only the shear moduli k_i^{S} and the area moduli k_i^{α} are changed, but always under the condition that $k_i^{\rm S} = k_i^{\alpha} \forall i$. We stick to this condition in order to reduce the parameter space-physically it means that the membranes respond equally strongly to both deformation and dilation. For different beads in a swimmer, these two stiffness moduli are allowed to be different $(k_i^{S} \neq k_i^{S})$. In all the results discussed in this paper, we refer only to a variation in k_i^{S} in the simulations, with the variation in k_i^{α} being implied.

The beads contain fluid which has the same density and viscosity as the external fluid. In the simulations, the kinematic viscosity ν of the fluid (related to the dynamic viscosity μ as $\nu = \mu/\rho$, where ρ is the fluid density) is kept at 0.2 in

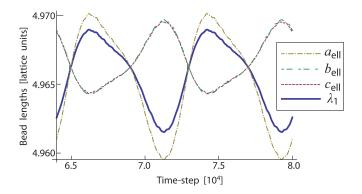


FIG. 4. (Colour online) Different semi-axes of the bounding ellipsoid of bead 1, and the resultant effective friction coefficient λ_1 , for a simulation with $k_s = 0.1$, A/B = 20 and $\alpha = \pi/2$.

lattice units. Since $v = (2\tau - 1)/6$, where τ is the lattice-Boltzmann relaxation parameter, this corresponds to $\tau = 1.1$, which in previous work we have found to be the optimal value for highly accurate swimmer simulations compared to theory when the beads of the swimmer are rigid. [58]

To be able to compare the results of the simulations with those that our theory gives, an input we need for the latter is the time-dependent effective friction coefficient $\lambda_i(t)$ of each deformable bead (Eq. (9)). For weak bead deformability, which our theory assumes, the initially spherical beads retain a convex shape throughout and can be approximated as ellipsoids. We can therefore fit the instantaneous shape of the i^{th} bead (i = 1, 2, 3) in a simulation to a bounding ellipsoid and determine its three semi-axes s_i^1 , s_i^2 and s_i^3 (Fig. 4). We do this by comparing the bead shape to an ellipsoid of the same inertia tensor, a procedure described in detail in Krüger et al. [66] Due to the axisymmetry of the problem, at each moment two of the semi-axes in a bead are equal, so that the bounding ellipsoids are always spheroids (i.e. ellipsoids of revolution), although these spheroids can change from prolate to oblate and back within a swimming cycle. The effective friction coefficients of the beads at each instant are then found using Perrin's formulas, [57, 67] and fitting with Eq. (9) provides the different parameters of deformation. As an example, Fig. 4 shows the three semi-axes and the resulting effective friction coefficient of bead 1 in one of our simulations (presented in Fig. 5 (a)).

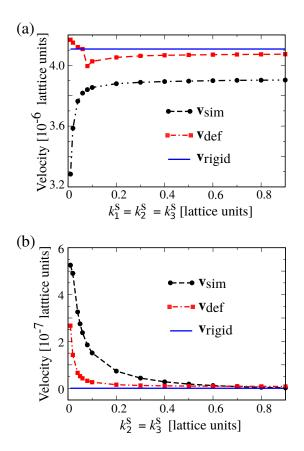


FIG. 5. (Colour online) Comparison of swimmer velocity found from simulations and theoretical velocity expressions assuming rigid and deformable beads, for changing shear moduli k_i^S of the beads. In (a), the k_i^S values of all the beads are changed together, and the force ratio and the force phase difference respectively are A/B = 20 and $\alpha = \pi/2$. In (b), k_1^S is held constant at 1 while the k_i^S values for i = 2, 3 are changed together, and the force phase difference are respectively A/B = 1 and $\alpha = 0$. Note that the forcing is symmetric in (b), meaning that in the case of rigid beads ($k_2^S = k_3^S \gtrsim 0.8$) there is no swimming.

A. Comparison with theory

As anticipated by the theory, the simulations provide evidence of both the deformability-hindered and -enhanced regimes existing for the swimming velocity. We present instances of both these cases in Fig. 5, where the swimming velocity is shown as a function of the bead shear moduli k_i^S for two different sets of driving force amplitude ratios A/B. The black curves in the plots show the simulation results (\mathbf{v}_{sim}) and the red curves the velocities found using our theory (\mathbf{v}_{def}). In addition, the blue solid curves show the theoreticallyexpected velocities for similar swimmers but with rigid beads (\mathbf{v}_{rigid}), [57] and are naturally constant-valued.

In part (a) of Fig. 5, the force amplitudes *A* and *B* are related as A = 20B, and the phase difference between the two is $\alpha = \pi/2$. In this set, the shear moduli of all the beads in the swimmer are changed together and are always equal $(k_i^S = k_j^S \forall i, j)$. It is seen that in the simulations the swimming velocity \mathbf{v}_{sim} goes down when k_i^S decreases. Significantly, the

theoretical \mathbf{v}_{def} curve echoes this decrease in the swimming velocity for decreasing k_i^S , for $k_i^S > 0.08$. For smaller shear moduli (which correspond to larger bead deformabilities), the theoretical analysis breaks down as it is based on the weak-deformability limit (which is why the black and the red curves diverge from each other for $k_i^S < 0.08$). We also find that for $k_i^S > 0.08$, the theory for deformable beads performs better in comparison to the simulations than the rigid-bead theory (\mathbf{v}_{rigid}).

In part (b) of Fig. 5, the force amplitudes *A* and *B* are kept equal, and the phase difference between the two is 0. This is thus a case of symmetric driving, and for rigid beads this results in no net swimming. To obtain swimming behaviour, we let one bead in the swimmer remain rigid $(k_1^S = 1.0)$, while the shear moduli of the other two beads are varied together $(k_2^S = k_3^S)$, thus breaking the symmetry in the setup and resulting in swimming. Since the velocity is 0 for rigid beads $(k_i^S = 1.0 \forall i)$, therefore for at least some range of $k_i^S \leq 1$ we must obtain the deformability-enhanced regime, and this is precisely what the simulations show (\mathbf{v}_{sim}) as well as what the deformable bead theory (\mathbf{v}_{def}) gives. In this case we find that the theoretical \mathbf{v}_{def} curve shows relatively good agreement with the simulations $(\mathbf{v}_{sim} \text{ curve})$ for $k_2^S = k_3^S > 0.01$.

It is pertinent to reiterate here the importance of the weakdeformability limit in our theory. Working within this limit allows us to treat the problem in a way similar to that for rigid beads with the deformation of the beads only affecting their effective friction coefficients $\lambda_i(t)$, without having an impact (or only an indirect one) on the fluid flow. This extracts as its price the restriction of our analytical approach to relatively large $k_i^{\rm S}$ values, when the beads are close to rigid. This is also the reason why the $\mathbf{v}_{\rm def}$ curves are a small correction to the $\mathbf{v}_{\rm rigid}$ curves in both the parts of Fig. (5), without providing the precise velocity values as found in the simulations. Qualitatively, however, in terms of identifying the rise or fall of the velocity with the deformability, the theory reproduces the simulation trends faithfully for all the parameter sets investigated.

IV. CONCLUSION

In this work we have studied how the deformability of a mechanical microswimmer's body influences its motion. In particular we have considered the question of whether having a soft body, yielding to the surrounding fluid flow by undergoing shape changes, is beneficial to the motion of a swimmer for which the main mechanism for motility is independent of these shape changes. As our model we have picked a bead-spring swimmer, where the motion mechanism is the contraction and expansion of the springs due to driving forces, and where the beads are deformable such that they alter their shapes continuously as the swimmer makes its way through the fluid. We have found an analytical expression for the swimming velocity starting from a knowledge of the driving forces and the deformations of the beads. This analysis, predicated on the assumption of small body deformations such that the fluid flow is not affected by the fluctuating bead surfaces,

predicts that the swimming velocity may both rise and fall with an increase in the body deformability. An important factor in determining which of the two kinds of behaviour is seen appears to be the elasticity characterising the dominant swimming mechanism, which for our swimmers translates to the spring constant.

Using lattice-Boltzmann immersed boundary simulations of the swimmer, we have confirmed this picture of the velocity being affected in opposite ways by the body deformability, depending on the different parameters. In all the cases that we have checked, our theoretical model reproduces correctly the velocity trends with increasing deformability and improves considerably upon the velocity values predicted by a theoretical model which only considers rigid beads in the swimmer.

Our study provides a possible explanation for why some microorganisms like euglenids undergo body shape changes while swimming, even though they do not apparently need to for their motion is driven by flagellar beating. We suggest that in the appropriate parameter ranges, such shape changes could enhance the motility. Our results are also useful for artificial microswimmers, since they show that the efficiency of these devices may be increased by exploiting body deformability appropriately. It is hoped that a third utility of our work will be in its analytical treatment of what is in general a very difficult problem, namely the deformations and consequent effect on swimming of a non-rigid membrane through a fluid, and that in the future this can be extended to a model where these deformations are calculated *a priori*, at least in the small deformation limit.

Acknowledgment.—A.-S. S. and J. P. are grateful to KON-WIHR ParSwarm and ERC-2013-StG 337283 MembranesAct grants for financial support. J. H. was supported by NWO/STW (Vidi grant 10787) and L. M. by the DAAD through a RISE scholarship. T. K. acknowledges support by the University of Edinburgh through the award of a Chancellor's Fellowship.

- R. Dreyfus, J. Baudry, M. L. Roper, M. Fermigier, H. A. Stone and J. Bibette, *Nature*, 2005, 437, 862.
- [2] K. Ishiyama, M. Sendoh, A. Yamazaki and K. I. Arai, Sensor Actuat. A-Phys., 2001, 91, 141.
- [3] J. J. Benkoski, J. L. Breidenich, O. M. Uy, A. T. Hayes, R. M. Deacon, H. B. Land, J. M. Spicer, P. Y. Keng and J. Pyun, J. *Mater. Chem.*, 2011, **21**, 7314.
- [4] Y.-H. Li, S.-T. Sheu, J.-M. Pai and C.-Y. Chen, J. Appl. Phys., 2012, 111, 07A924.
- [5] J. L. Breidenich, M. C. Wei, G. V. Clatterbaugh, J. J. Benkoski, P. Y. Keng and J. Pyun, *Soft Matter*, 2012, 8, 5334.
- [6] L. Baraban, D. Makarov, R. Streubel, I. Mönch, D. Grimm, S. Sanchez and O. G. Schmidt, ACS Nano, 2012, 6, 3383.
- [7] L. Baraban, M. Tasinkevych, M. N. Popescu, S. Sanchez, S. Dietrich and O. G. Schmidt, *Soft Matter*, 2012, 8, 48.
- [8] N. C. Keim, M. Garcia and P. E. Arratia, *Phys. Fluids*, 2012, 24, 081703.
- [9] I. Theurkauff, C. Cottin-Bizonne, J. Palacci, C. Ybert and L. Bocquet, *Phys. Rev. Lett.*, 2012, **108**, 268303.
- [10] T. Sanchez, D. Welch, D. Nicastro and Z. Dogic, *Science*, 2011, 333, 456.
- [11] Q. Liao, G. Subramanian, M. P. DeLisa, D. L. Koch and M. Wu, *Phys. Fluids*, 2007, **19**, 061701.
- [12] M. Leoni, J. Kotar, B. Bassetti, P. Cicuta and M. C. Lagomarsino, *Soft Matter*, 2009, 5, 472.
- [13] C. M. Pooley, G. P. Alexander and J. M. Yeomans, *Phys. Rev. Lett.*, 2007, **99**, 228103.
- [14] J. Elgeti and G. Gompper, Proc. Natl. Acad. Sci. U.S.A., 2013, 110, 4470.
- [15] A. Zöttl and H. Stark, Phys. Rev. Lett., 2012, 108, 218104.
- [16] K. Pickl, J. Götz, K. Iglberger, J. Pande, K. Mecke, A.-S. Smith and U. Rüde, J. of Comp. Sci., 2012, 3, 374.
- [17] J. W. Swan, J. F. Brady, R. S. Moore and C. 174, *Phys. Fluids*, 2011, 23, 071901.
- [18] S. Günther and K. Kruse, EuroPhys. Lett., 2008, 84, 68002.
- [19] L. E. Becker, S. A. Koehler and H. A. Stone, J. Fluid Mech., 2003, 490, 15.
- [20] R. Ledesma-Aguilar, H. Löwen and J. M. Yeomans, *Eur. Phys. J. E*, 2012, **35**, 70.

- [21] J. E. Avron, O. Kenneth and D. H. Oaknin, *New J. Phys.*, 2005, 7, 234.
- [22] B. M. Friedrich and F. Jülicher, Phys. Rev. Lett., 2012, 109, 138102.
- [23] S. Fürthauer and S. Ramaswamy, Phys. Rev. Lett., 2013, 111, 238102.
- [24] M. Leoni and T. B. Liverpool, Phys. Rev. Lett., 2010, 105, 238102.
- [25] E. M. Purcell, Am. J. Phys., 1977, 45, 3.
- [26] C. Chapman-Andresen, Carlsberg Res. Commun., 1976, 41, 191.
- [27] W. R. DiLuzio, L. Turner, M. Mayer, P. Garstecki, D. B. Weibel,
 H. C. Berg and G. M. Whitesides, *Nature*, 2005, **435**, 1271.
- [28] M. Kreutz, T. Stoeck and W. Foissner, J. Eukaryot. Microbiol., 2012, 59, 548.
- [29] H. S. Fisher, L. Giomi, H. E. Hoekstra and L. Mahadevan, *Proc. R. Soc. B*, 2014, **281**, 20140296.
- [30] N. Ueki, T. Ide, S. Mochiji, Y. Kobayashi, R. Tokutsu, N. Ohnishi, K. Yamaguchi, S. Shigenobu, K. Tanaka, J. Minagawa, T. Hisabori, M. Hirono and K. Wakabayashi, *Proc. Natl. Acad. Sci. USA*, 2016, **113**, 5299.
- [31] R. Golestanian, T. B. Liverpool and A. Armand, *Phys. Rev. Lett.*, 2005, 94, 220801.
- [32] J. R. Howse, R. A. L. Jones, A. J. Ryan, T. Gough, R. Vafabakhsh and R. Golestanian, *Phys. Rev. Lett.*, 2007, **99**, 048102.
- [33] U. M. Córdova-Figueroa and J. F. Brady, *Phys. Rev. Lett.*, 2008, 100, 158303.
- [34] R. M. Erb, N. J. Jenness, R. L. Clark and B. B. Yellen, Adv. Mater., 2009, 21, 4825.
- [35] S. J. Ebbens and J. R. Howse, Soft Matter, 2010, 6, 726.
- [36] I. Buttinoni, G. Volpe, F. Kümmel, G. Volpe and C. Bechinger, *J. Phys.: Cond. Mat.*, 2012, 24, 284129.
- [37] P. K. Ghosh, V. R. Misko, F. Marchesoni and F. Nori, *Phys. Rev. Lett.*, 2013, **110**, 268301.
- [38] M. T. Downton and H. Stark, Eur. Phys. Lett., 2009, 85, 44002.
- [39] R. Ledesma-Aguilar and J. M. Yeomans, *Phys. Rev. Lett.*, 2013, 111, 138101.
- [40] M. A. Dias and T. R. Powers, Phys. Fluids, 2013, 25, 101901.

- [41] T. K. Chaudhury, J. Fluid Mech., 1979, 95, 189.
- [42] H. C. Fu, V. B. Shenoy and T. R. Powers, *EPL (Europhys. Lett.)*, 2010, **91**, 24002.
- [43] J. Teran, L. Fauci and M. Shelley, *Phys. Rev. Lett.*, 2010, **104**, 038101.
- [44] S. E. Spagnolie, B. Liu and T. R. Powers, *Phys. Rev. Lett.*, 2013, 111, 068101.
- [45] D. A. Gagnon, X. N. Shen and P. E. Arratia, *EPL (Europhys. Lett.)*, 2013, **104**, 14004.
- [46] B. Thomases and R. D. Guy, Phys. Rev. Lett., 2014, 113, 098102.
- [47] E. E. Riley and E. Lauga, J. Theor. Biol., 2015, 382, 345.
- [48] G. Li and A. M. Ardekani, J. Fluid Mech., 2015, 784, R4.
- [49] J. K. Wróbel, S. Lynch, A. Barrett and L. F. aand R. Cortez, *Journal of Fluid Mechanics*, 2016, **792**, 775.
- [50] R. Kusters, T. van der Heijden, B. Kaoui, J. Harting and C. Storm, *Phys. Rev. E*, 2014, **90**, 033006.
- [51] A. Farutin, S. Rafaï, D. K. Dysthe, A. Duperray, P. Peyla and M. Chaouqi, *Phys. Rev. Lett.*, 2013, **111**, 228102.
- [52] H. Wu, M. Thiébaud, W.-F. Hu, A. Farutin, S. Rafaï, M.-C. Lai, P. Peyla and C. Misbah, *Phys. Rev. E*, 2015, **92**, 050701(R).
- [53] J. G. Mitchell, Am. Nat., 2002, 160, 727.
- [54] J. Throndsen, Norwegian J. Botany, 1969, 16, 161.

- [55] M. Arroyo, L. Heltai, D. Millán and A. DeSimone, *Proc. Natl. Acad. Sci. U.S.A.*, 2012, **109**, 17874.
- [56] A. Najafi and R. Golestanian, Phys. Rev. E, 2004, 69, 062901.
- [57] J. Pande and A.-S. Smith, Soft Matter, 2015, 11, 2364.
- [58] J. Pande, L. Merchant, T. Kr
 ğer, J. Harting and A.-S. Smith, submitted, 2016.
- [59] M. Doi and S. F. Edwards, *The Theory of Polymer Dynamics*, Oxford University Press, U.S.A., 1988.
- [60] J. Happel and H. Brenner, *Low Reynolds Number Hydrodynamics*, Prentice-Hall Inc., 1965.
- [61] C. W. Oseen, *Neuere Methoden und Ergebnisse in der Hydrodynamik*, Leipzig: Akademische Verlagsgesellschaft, 1927.
- [62] B. U. Felderhof, *Phys. Fluids*, 2006, **18**, 063101.
- [63] F. Jansen and J. Harting, Phys. Rev. E, 2011, 83, 046707.
- [64] T. Krüger, S. Frijters, F. Günther, B. Kaoui and J. Harting, *Eur. Phys. J. Spec. Top.*, 2013, **222**, 177.
- [65] R. Skalak, A. Tozeren, R. P. Zarda and s. Chien, *Biophys. J.*, 1973, 13, 245.
- [66] T. Krüger, F. Varnik and D. Raabe, *Comput. Math. Appl.*, 2011, 61, 3485.
- [67] F. Perrin, J. Phys. Radium, 1934, 5, 497.