Natural-Parameter Networks: A Class of Probabilistic Neural Networks

Hao Wang, Xingjian Shi, Dit-Yan Yeung

Hong Kong University of Science and Technology {hwangaz,xshiab,dyyeung}@cse.ust.hk

Abstract

Neural networks (NN) have achieved state-of-the-art performance in various applications. Unfortunately in applications where training data is insufficient, they are often prone to overfitting. One effective way to alleviate this problem is to exploit the Bayesian approach by using Bayesian neural networks (BNN). Another shortcoming of NN is the lack of flexibility to customize different distributions for the weights and neurons according to the data, as is often done in probabilistic graphical models. To address these problems, we propose a class of probabilistic neural networks, dubbed natural-parameter networks (NPN), as a novel and lightweight Bayesian treatment of NN. NPN allows the usage of arbitrary exponential-family distributions to model the weights and neurons. Different from traditional NN and BNN, NPN takes distributions as input and goes through layers of transformation before producing distributions to match the target output distributions. As a Bayesian treatment, efficient backpropagation (BP) is performed to learn the natural parameters for the distributions over both the weights and neurons. The output distributions of each layer, as byproducts, may be used as second-order representations for the associated tasks such as link prediction. Experiments on real-world datasets show that NPN can achieve state-of-the-art performance.

1 Introduction

Recently neural networks (NN) have achieved state-of-the-art performance in various applications ranging from computer vision [12] to natural language processing [20]. However, NN trained by stochastic gradient descent (SGD) or its variants is known to suffer from overfitting especially when training data is insufficient. Besides overfitting, another problem of NN comes from the underestimated uncertainty, which could lead to poor performance in applications like active learning.

Bayesian neural networks (BNN) offer the promise of tackling these problems in a principled way. Early BNN works include methods based on Laplace approximation [16], variational inference (VI) [11], and Monte Carlo sampling [18], but they have not been widely adopted due to their lack of scalability. Some recent advances in this direction seem to shed light on the practical adoption of BNN. [8] proposed a method based on VI in which a Monte Carlo estimate of a lower bound on the marginal likelihood is used to infer the weights. Recently, [10] used an online version of expectation propagation (EP), called 'probabilistic back propagation' (PBP), for the Bayesian learning of NN, and [4] proposed 'Bayes by Backprop' (BBB), which can be viewed as an extension of [8] based on the 'reparameterization trick' [13]. More recently, an interesting Bayesian treatment called 'Bayesian dark knowledge' (BDK) was designed to approximate a teacher network with a simpler student network based on stochastic gradient Langevin dynamics (SGLD) [1].

Although these recent methods are more practical than earlier ones, several outstanding problems remain to be addressed: (1) most of these methods require sampling either at training time [8, 4, 1] or at test time [4], incurring much higher cost than a 'vanilla' NN; (2) as mentioned in [1], methods

based on online EP or VI do not involve sampling, but they need to compute the predictive density by integrating out the parameters, which is computationally inefficient; (3) these methods assume Gaussian distributions for the weights and neurons, allowing no flexibility to customize different distributions according to the data as is done in probabilistic graphical models (PGM).

To address the problems, we propose *natural-parameter networks* (NPN) as a class of probabilistic neural networks where the input, target output, weights, and neurons can all be modeled by arbitrary exponential-family distributions (e.g., Poisson distributions for word counts) instead of being limited to Gaussian distributions. Input distributions go through layers of linear and nonlinear transformation deterministically before producing distributions to match the target output distributions (previous work [21] shows that providing distributions as input by corrupting the data with noise plays the role of regularization). As byproducts, output distributions of intermediate layers may be used as second-order representations for the associated tasks. Thanks to the properties of the exponential family [3, 19], distributions in NPN are defined by the corresponding natural parameters which can be learned efficiently by backpropagation. Unlike [4, 1], NPN explicitly propagates the estimates of uncertainty back and forth in deep networks. This way the uncertainty estimates for each layer of neurons are readily available for the associated tasks. Our experiments show that such information is helpful when neurons of intermediate layers are used as representations like in autoencoders (AE). In summary, our main contributions are:

- We propose NPN as a class of probabilistic neural networks. Our model combines the merits
 of NN and PGM in terms of computational efficiency and flexibility to customize the types
 of distributions for different types of data.
- Leveraging the properties of the exponential family, some sampling-free backpropagationcompatible algorithms are designed to efficiently learn the distributions over weights by learning the natural parameters.
- Unlike most probabilistic NN models, NPN obtains the uncertainty of intermediate-layer neurons as byproducts, which provide valuable information to the learned representations. Experiments on real-world datasets show that NPN can achieve state-of-the-art performance on classification, regression, and unsupervised representation learning tasks.

2 Natural-Parameter Networks

The exponential family refers to an important class of distributions with useful algebraic properties. Distributions in the exponential family have the form $p(x|\boldsymbol{\eta}) = h(x)g(\boldsymbol{\eta}) \exp\{\boldsymbol{\eta}^T u(x)\}$, where x is the random variable, $\boldsymbol{\eta}$ denotes the natural parameters, u(x) is a vector of sufficient statistics, and $g(\boldsymbol{\eta})$ is the normalizer. For a given type of distributions, different choices of $\boldsymbol{\eta}$ lead to different shapes. For example, a univariate Gaussian distribution with $\boldsymbol{\eta} = (c,d)^T$ corresponds to $\mathcal{N}(-\frac{c}{2d},-\frac{1}{2d})$.

Motivated by this observation, in NPN, only the natural parameters need to be learned to model the distributions over the weights and neurons. Consider an NPN which takes a vector random distribution (e.g., a multivariate Gaussian distribution) as input, multiplies it by a matrix random distribution, goes through nonlinear transformation, and outputs another distribution. Since all three distributions in the process can be specified by their natural parameters (given the types of distributions), learning and prediction of the network can actually operate in the space of natural parameters. For example, if we use element-wise (factorized) gamma distributions for both the weights and neurons, the NPN counterpart of a vanilla network only needs twice the number of free parameters (weights) and neurons since there are two natural parameters for each univariate gamma distribution.

2.1 Notation and Conventions

We use boldface uppercase letters like \mathbf{W} to denote matrices and boldface lowercase letters like \mathbf{b} for vectors. Similarly, a boldface number (e.g., $\mathbf{1}$ or $\mathbf{0}$) represents a row vector or a matrix with identical entries. In NPN, $\mathbf{o}^{(l)}$ is used to denote the values of neurons in layer l before nonlinear transformation and $\mathbf{a}^{(l)}$ is for the values after nonlinear transformation. As mentioned above, NPN tries to learn *distributions* over variables rather than *variables* themselves. Hence we use letters without subscripts c, d, m, and s (e.g., $\mathbf{o}^{(l)}$ and $\mathbf{a}^{(l)}$) to denote 'random variables' with corresponding distributions. Subscripts c and d are used to denote natural parameter pairs, such as \mathbf{W}_c and \mathbf{W}_d . Similarly, subscripts m and m are for mean-variance pairs. Note that for clarity, many operations used below are implicitly element-wise, for example, the square \mathbf{z}^2 , division $\frac{\mathbf{z}}{\mathbf{b}}$, partial derivative $\frac{\partial \mathbf{z}}{\partial \mathbf{b}}$, the

gamma function $\Gamma(\mathbf{z})$, logarithm $\log \mathbf{z}$, factorial $\mathbf{z}!$, $1 + \mathbf{z}$, and $\frac{1}{\mathbf{z}}$. For the data $\mathcal{D} = \{(\mathbf{x}_i, \mathbf{y}_i)\}_{i=1}^N$, we set $\mathbf{a}_m^{(0)} = \mathbf{x}_i, \mathbf{a}_s^{(0)} = \mathbf{0}$ (Input distributions with $\mathbf{a}_s^{(0)} \neq \mathbf{0}$ resemble AE's denoising effect.) as input of the network and \mathbf{y}_i denotes the output targets (e.g., labels and word counts). In the following text we drop the subscript i (and sometimes the superscript (l)) for clarity. The bracket (\cdot,\cdot) denotes concatenation or pairs of vectors.

Linear Transformation in NPN

Here we first introduce the linear form of a general NPN. For simplicity, we assume distributions with two natural parameters (e.g., gamma distributions, beta distributions, and Gaussian distributions), $\eta=(c,d)^T$, in this section. Specifically, we have factorized distributions on the weight matrices, $p(\mathbf{W}^{(l)}|\mathbf{W}_c^{(l)},\mathbf{W}_d^{(l)})=\prod_{i,j}p(\mathbf{W}_{ij}^{(l)}|\mathbf{W}_{c,ij}^{(l)},\mathbf{W}_{d,ij}^{(l)})$, where the pair $(\mathbf{W}_{c,ij}^{(l)},\mathbf{W}_{d,ij}^{(l)})$ is the corresponding natural parameters. For $\mathbf{b}^{(l)}$, $\mathbf{o}^{(l)}$, and $\mathbf{a}^{(l)}$ we assume similar factorized distributions.

In a traditional NN, the linear transformation follows $\mathbf{o}^{(l)} = \mathbf{a}^{(l-1)}\mathbf{W}^{(l)} + \mathbf{b}^{(l)}$ where $\mathbf{a}^{(l-1)}$ is the output from the previous layer. In NN $\mathbf{a}^{(l-1)}$, $\mathbf{W}^{(l)}$, and $\mathbf{b}^{(l)}$ are deterministic variables while in NPN they are exponential-family distributions, meaning that the result $\mathbf{o}^{(l)}$ is also a distribution. For convenience of subsequent computation it is desirable to approximate $o^{(l)}$ using another exponentialfamily distribution. We can do this by matching the mean and variance. Specifically, after computing $(\mathbf{W}_m^{(l)}, \mathbf{W}_s^{(l)}) = f(\mathbf{W}_c^{(l)}, \mathbf{W}_d^{(l)})$ and $(\mathbf{b}_m^{(l)}, \mathbf{b}_s^{(l)}) = f(\mathbf{b}_c^{(l)}, \mathbf{b}_d^{(l)})$, we can get $\mathbf{o}_c^{(l)}$ and $\mathbf{o}_d^{(l)}$ through the mean $\mathbf{o}_m^{(l)}$ and variance $\mathbf{o}_s^{(l)}$ of $\mathbf{o}_s^{(l)}$ as follows:

$$(\mathbf{a}_{m}^{(l-1)}, \mathbf{a}_{s}^{(l-1)}) = f(\mathbf{a}_{c}^{(l-1)}, \mathbf{a}_{d}^{(l-1)}), \quad \mathbf{o}_{m}^{(l)} = \mathbf{a}_{m}^{(l-1)} \mathbf{W}_{m}^{(l)} + \mathbf{b}_{m}^{(l)},$$

$$\mathbf{o}_{s}^{(l)} = \mathbf{a}_{s}^{(l-1)} \mathbf{W}_{s}^{(l)} + \mathbf{a}_{s}^{(l-1)} (\mathbf{W}_{m}^{(l)} \circ \mathbf{W}_{m}^{(l)}) + (\mathbf{a}_{m}^{(l-1)} \circ \mathbf{a}_{m}^{(l-1)}) \mathbf{W}_{s}^{(l)} + \mathbf{b}_{s}^{(l)},$$
(2)

$$\mathbf{o}_{s}^{(l)} = \mathbf{a}_{s}^{(l-1)} \mathbf{W}_{s}^{(l)} + \mathbf{a}_{s}^{(l-1)} (\mathbf{W}_{m}^{(l)} \circ \mathbf{W}_{m}^{(l)}) + (\mathbf{a}_{m}^{(l-1)} \circ \mathbf{a}_{m}^{(l-1)}) \mathbf{W}_{s}^{(l)} + \mathbf{b}_{s}^{(l)},$$
(2)

$$(\mathbf{o}_{c}^{(l)}, \mathbf{o}_{d}^{(l)}) = f^{-1}(\mathbf{o}_{m}^{(l)}, \mathbf{o}_{s}^{(l)}), \tag{3}$$

where \circ denotes the element-wise product and the bijective function $f(\cdot, \cdot)$ maps the natural parameters of a distribution into its mean and variance (e.g., $f(c,d) = (\frac{c+1}{-d}, \frac{c+1}{d^2})$ in gamma distributions). Similarly we use $f^{-1}(\cdot,\cdot)$ to denote the inverse transformation. $\mathbf{W}_m^{(l)}, \mathbf{W}_s^{(l)}, \mathbf{b}_m^{(l)}$, and $\mathbf{b}_s^{(l)}$ are the mean and variance of $\mathbf{W}^{(l)}$ and $\mathbf{b}^{(l)}$ obtained from the natural parameters. The computed $\mathbf{o}_m^{(l)}$ and $\mathbf{o}_s^{(l)}$ can then be used to recover $\mathbf{o}_c^{(l)}$ and $\mathbf{o}_d^{(l)}$, which will subsequently facilitate the feedforward computation of the nonlinear transformation described in Section 2.3.

2.3 Nonlinear Transformation in NPN

After we obtain the linearly transformed distribution over $\mathbf{o}^{(l)}$ defined by natural parameters $\mathbf{o}_c^{(l)}$ and $\mathbf{o}_d^{(l)}$, an element-wise nonlinear transformation $v(\cdot)$ (with a well defined inverse function $v^{-1}(\cdot)$) will be imposed. The resulting activation distribution is $p_a(\mathbf{a}^{(l)}) = p_o(v^{-1}(\mathbf{a}^{(l)}))|v^{-1'}(\mathbf{a}^{(l)})|$, where p_o is the factorized distribution over $\mathbf{o}^{(l)}$ defined by $(\mathbf{o}_c^{(l)}, \mathbf{o}_d^{(l)})$.

Though $p_a(\mathbf{a}^{(l)})$ may not be an exponential-family distribution, we can approximate it with one, $p(\mathbf{a}^{(l)}|\mathbf{a}_c^{(l)},\mathbf{a}_d^{(l)})$, by matching the first two moments. Once the mean $\mathbf{a}_m^{(l)}$ and variance $\mathbf{a}_s^{(l)}$ of $p_a(\mathbf{a}^{(l)})$ are obtained, we can compute corresponding natural parameters with $f^{-1}(\cdot,\cdot)$ (approximation accuracy is sufficient according to preliminary experiments). The feedforward computation is:

$$\mathbf{a}_{m} = \int p_{o}(\mathbf{o}|\mathbf{o}_{c}, \mathbf{o}_{d})v(\mathbf{o})d\mathbf{o}, \quad \mathbf{a}_{s} = \int p_{o}(\mathbf{o}|\mathbf{o}_{c}, \mathbf{o}_{d})v(\mathbf{o})^{2}d\mathbf{o} - \mathbf{a}_{m}^{2}, \quad (\mathbf{a}_{c}, \mathbf{a}_{d}) = f^{-1}(\mathbf{a}_{m}, \mathbf{a}_{s}). \quad (4)$$

Here the key computational challenge is computing the integrals in Equation (4). Closed-form solutions are needed for their efficient computation. If $p_o(\mathbf{o}|\mathbf{o}_c,\mathbf{o}_d)$ is a Gaussian distribution, closedform solutions exist for common activation functions like tanh(x) and max(0, x) (details are in Section B.3). Unfortunately this is not the case for other distributions. Leveraging the convenient form of the exponential family, we find that it is possible to design activation functions so that the integrals for non-Gaussian distributions can also be expressed in closed form.

Theorem 1. Assume an exponential-family distribution $p_o(x|\eta) = h(x)g(\eta) \exp\{\eta^T u(x)\}$, where the vector $u(x) = (u_1(x), u_2(x), \dots, u_M(x))^T$ (M is the number of natural parameters). If activation function $v(x) = r - q \exp(-\tau u_i(x))$ is used, the first two moments of v(x), $\int p_o(x|\eta)v(x)dx$

Table 1: Activation Functions for Exponential-Family Distributions

Distribution	Probability Density Function	Activation Function	Support
Beta Distribution	$p(x) = \frac{\Gamma(c+d)}{\Gamma(c)\Gamma(d)} x^{c-1} (1-x)^{d-1}$	$qx^{\tau}, \tau \in (0,1)$	[0, 1]
Rayleigh Distribution	$p(x) = \frac{x}{\sigma^2} \exp\left\{-\frac{x^2}{2\sigma^2}\right\}$	$r - q \exp\{-\tau x^2\}$	$(0, +\infty)$
Gamma Distribution	$p(x) = \frac{1}{\Gamma(c)} d^c x^{c-1} \exp\{-dx\}$	$r - q \exp\{-\tau x\}$	$(0, +\infty)$
Poisson Distribution	$p(x) = \frac{c^x \exp\{-c\}}{x!}$	$r - q \exp\{-\tau x\}$	Nonnegative interger
Gaussian Distribution	$p(x) = (2\pi\sigma^2)^{-\frac{1}{2}} \exp\{-\frac{1}{2\sigma^2}(x-\mu)^2\}$	ReLU, tanh, and sigmoid	$(-\infty, +\infty)$

and $\int p_o(x|\eta)v(x)^2dx$, can be expressed in closed form. Here $i \in \{1, 2, ..., M\}$ (different $u_i(x)$ corresponds to a different set of activation functions) and r, q, and τ are constants.

Proof. We first let $\eta=(\eta_1,\eta_2,\ldots,\eta_M),\ \widetilde{\eta}=(\eta_1,\eta_2,\ldots,\eta_i-\tau,\ldots,\eta_M),\ \text{and}\ \widehat{\eta}=(\eta_1,\eta_2,\ldots,\eta_i-2\tau,\ldots,\eta_M).$ The first moment of v(x) is

$$E(v(x)) = r - q \int h(x)g(\boldsymbol{\eta}) \exp\{\boldsymbol{\eta}^T u(x) - \tau u_i(x)\} dx$$
$$= r - q \int h(x) \frac{g(\boldsymbol{\eta})}{g(\widetilde{\boldsymbol{\eta}})} g(\widetilde{\boldsymbol{\eta}}) \exp\{\widetilde{\boldsymbol{\eta}}^T u(x)\} dx = r - q \frac{g(\boldsymbol{\eta})}{g(\widetilde{\boldsymbol{\eta}})}.$$

Similarly the second moment can be computed as $E(v(x)^2) = r^2 + q^2 \frac{g(\eta)}{q(\hat{\eta})} - 2rq \frac{g(\eta)}{q(\hat{\eta})}$.

A more detailed proof is provided in the supplementary material. With Theorem 2, what remains is to find the constants that make v(x) strictly increasing and bounded (Table 1 shows some exponential-family distributions and their possible activation functions). For example in Equation (4), if $v(x) = r - q \exp(-\tau x)$, $\mathbf{a}_m = r - q(\frac{\mathbf{o}_d}{\mathbf{o}_d + \tau})^{\mathbf{o}_c}$ for the gamma distribution.

In the backpropagation, for distributions with two natural parameters the gradient consists of two terms. For example, $\frac{\partial E}{\partial \mathbf{o}_c} = \frac{\partial E}{\partial \mathbf{a}_m} \circ \frac{\partial \mathbf{a}_m}{\partial \mathbf{o}_c} + \frac{\partial E}{\partial \mathbf{a}_s} \circ \frac{\partial \mathbf{a}_s}{\partial \mathbf{o}_c}$, where E is the error term of the network.

Algorithm 1 Deep Nonlinear NPN

```
1: Input: Data \mathcal{D} = \{(\mathbf{x}_i, \mathbf{y}_i)\}_{i=1}^N, number of iterations T, learning rate \rho_t, number of layers L.

2: for t = 1 : T do

3: for l = 1 : L do

4: Apply Equation (1)-(4) to compute the linear and nonlinear transformation in layer l.

5: end for

6: Compute the error E from (\mathbf{o}_c^{(L)}, \mathbf{o}_d^{(L)}) or (\mathbf{a}_c^{(L)}, \mathbf{a}_d^{(L)}).

7: for l = L : 1 do

8: Compute \frac{\partial E}{\partial \mathbf{W}_m^{(l)}}, \frac{\partial E}{\partial \mathbf{w}_s^{(l)}}, \frac{\partial E}{\partial \mathbf{b}_m^{(l)}}, and \frac{\partial E}{\partial \mathbf{b}_s^{(l)}}. Compute \frac{\partial E}{\partial \mathbf{W}_c^{(l)}}, \frac{\partial E}{\partial \mathbf{b}_c^{(l)}}, and \frac{\partial E}{\partial \mathbf{b}_d^{(l)}}.

9: end for

10: Update \mathbf{W}_c^{(l)}, \mathbf{W}_d^{(l)}, \mathbf{b}_c^{(l)}, and \mathbf{b}_d^{(l)} in all layers.

11: end for
```

2.4 Deep Nonlinear NPN

Naturally layers of nonlinear NPN can be stacked to form a deep NPN¹, as shown in Algorithm 2².

A deep NPN is in some sense similar to a PGM with a chain structure. Unlike PGM in general, however, NPN does not need costly inference algorithms like variational inference or Markov chain Monte Carlo. For some chain-structured PGM (e.g, hidden Markov models), efficient inference algorithms also exist due to their special structure. Similarly, the Markov property enables NPN to be efficiently trained in an end-to-end backpropagation learning fashion in the space of natural parameters.

¹Although the approximation accuracy may decrease as NPN gets deeper during feedforward computation, it can be automatically adjusted according to data during backpropagation.

²Note that since the first part of Equation (1) and the last part of Equation (4) are canceled out, we can directly use $(\mathbf{a}_m^{(l)}, \mathbf{a}_s^{(l)})$ without computing $(\mathbf{a}_c^{(l)}, \mathbf{a}_d^{(l)})$ here.

PGM is known to be more flexible than NN in the sense that it can choose different distributions to depict different relationships among variables. A major drawback of PGM is its scalability especially when the PGM is deep. Different from PGM, NN stacks relatively simple computational layers and learns the parameters using backpropagation, which is computationally more efficient than most algorithms for PGM. NPN has the potential to get the best of both worlds. In terms of flexibility, different types of exponential-family distributions can be chosen for the weights and neurons. Using gamma distributions for both the weights and neurons in NPN leads to a deep and nonlinear version of nonnegative matrix factorization [14] while an NPN with the Bernoulli distribution and sigmoid activation resembles a Bayesian treatment of sigmoid belief networks [17]. If Poisson distributions are chosen for the neurons, NPN becomes a neural analogue of deep Poisson factor analysis [26, 9].

Note that similar to the weight decay in NN, we may add the KL divergence between the prior distributions and the learned distributions on the weights to the error E for regularization (we use isotropic Gaussian priors in the experiments). In NPN, the chosen prior distributions correspond to priors in Bayesian models and the learned distributions correspond to the approximation of posterior distributions on weights. Note that the generative story assumed here is that weights are sampled from the prior, and then output is generated (given all data) from these weights.

3 Variants of NPN

In this section, we introduce three NPN variants with different properties to demonstrate the flexibility and effectiveness of NPN. Note that in practice we use a transformed version of the natural parameters, referred to as *proxy natural parameters* here, instead of the original ones for computational efficiency. For example, in gamma distributions $p(x|c,d) = \Gamma(c)^{-1}d^cx^{c-1}\exp(-dx)$, we use proxy natural parameters (c,d) during computation rather than the natural parameters (c-1,-d).

3.1 Gamma NPN

The gamma distribution with support over positive values is an important member of the exponential family. The corresponding probability density function is $p(x|c,d) = \Gamma(c)^{-1}d^cx^{c-1}\exp(-dx)$ with (c-1,-d) as its natural parameters (we use (c,d) as proxy natural parameters). If we assume gamma distributions for $\mathbf{W}^{(l)}$, $\mathbf{b}^{(l)}$, $\mathbf{o}^{(l)}$, and $\mathbf{a}^{(l)}$, an AE formed by NPN becomes a deep and nonlinear version of nonnegative matrix factorization [14]. To see this, note that this AE with activation v(x) = x and zero biases $\mathbf{b}^{(l)}$ is equivalent to finding a factorization of matrix \mathbf{X} such that $\mathbf{X} = \mathbf{H} \prod_{l=\frac{L}{2}}^L \mathbf{W}^{(l)}$ where \mathbf{H} denotes the middle-layer neurons and $\mathbf{W}^{(l)}$ has nonnegative entries from gamma distributions. In this gamma NPN, parameters $\mathbf{W}_c^{(l)}$, $\mathbf{W}_d^{(l)}$, $\mathbf{b}_c^{(l)}$, and $\mathbf{b}_d^{(l)}$ can be learned following Algorithm 2. We detail the algorithm as follows:

Linear Transformation: Since gamma distributions are assumed here, we can use the function $f(c,d) = (\frac{c}{d},\frac{c}{d^2})$ to compute $(\mathbf{W}_m^{(l)},\mathbf{W}_s^{(l)}) = f(\mathbf{W}_c^{(l)},\mathbf{W}_d^{(l)}), (\mathbf{b}_m^{(l)},\mathbf{b}_s^{(l)}) = f(\mathbf{b}_c^{(l)},\mathbf{b}_d^{(l)}),$ and $(\mathbf{o}_c^{(l)},\mathbf{o}_d^{(l)}) = f^{-1}(\mathbf{o}_m^{(l)},\mathbf{o}_s^{(l)})$ during the probabilistic linear transformation in Equation (1)-(3).

Nonlinear Transformation: With the proxy natural parameters for the gamma distributions over $\mathbf{o}^{(l)}$, the mean $\mathbf{a}_m^{(l)}$ and variance $\mathbf{a}_s^{(l)}$ for the nonlinearly transformed distribution over $\mathbf{a}^{(l)}$ would be obtained with Equation (4). Following Theorem 2, closed-form solutions are possible with $v(x) = r(1 - \exp(-\tau x))$ (r = q and $u_i(x) = x$) where r and τ are constants. Using this new activation function, we have (see Section B.1 and F.1 of the supplementary material for details on the function and derivation):

$$\begin{aligned} \mathbf{a}_m &= \int p_o(\mathbf{o}|\mathbf{o}_c, \mathbf{o}_d) v(\mathbf{o}) d\mathbf{o} = r(1 - \frac{\mathbf{o}_d^{\mathbf{o}_c}}{\Gamma(\mathbf{o}_c)} \circ \Gamma(\mathbf{o}_c) \circ (\mathbf{o}_d + \tau)^{-\mathbf{o}_c}) = r(1 - (\frac{\mathbf{o}_d}{\mathbf{o}_d + \tau})^{\mathbf{o}_c}), \\ \mathbf{a}_s &= r^2 ((\frac{\mathbf{o}_d}{\mathbf{o}_d + 2\tau})^{\mathbf{o}_c} - (\frac{\mathbf{o}_d}{\mathbf{o}_d + \tau})^{2\mathbf{o}_c}). \end{aligned}$$

Error: With $\mathbf{o}_c^{(L)}$ and $\mathbf{o}_d^{(L)}$, we can compute the regression error E as the negative log-likelihood:

$$E = (\log \Gamma(\mathbf{o}_c^{(L)}) - \mathbf{o}_c^{(L)} \circ \log \mathbf{o}_d^{(L)} - (\mathbf{o}_c^{(L)} - 1) \circ \log \mathbf{y} + \mathbf{o}_d^{(L)} \circ \mathbf{y}) \mathbf{1}^T,$$

where \mathbf{y} is the observed output corresponding to \mathbf{x} . For classification, cross-entropy loss can be used as E. Following the computation flow above, BP can be used to learn $\mathbf{W}_c^{(l)}$, $\mathbf{W}_d^{(l)}$, $\mathbf{b}_c^{(l)}$, and $\mathbf{b}_d^{(l)}$.

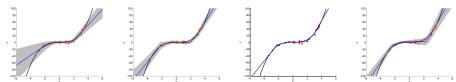


Figure 1: Predictive distributions for PBP, BDK, dropout NN, and NPN. The shaded regions correspond to ± 3 standard deviations. The black curve is the data-generating function and blue curves show the mean of the predictive distributions. Red stars are the training data.

3.2 Gaussian NPN

Different from the gamma distribution which has support over positive values only, the Gaussian distribution, also an exponential-family distribution, can describe real-valued random variables. This makes it a natural choice for NPN. We refer to this NPN variant with Gaussian distributions over both the weights and neurons as Gaussian NPN. Details of Algorithm 2 for Gaussian NPN are as follows:

Linear Transformation: Besides support over real values, another property of Gaussian distributions is that the mean and variance can be used as proxy natural parameters, leading to an identity mapping function f(c,d) = (c,d) which cuts the computation cost. We can use this function to compute $(\mathbf{W}_m^{(l)},\mathbf{W}_s^{(l)}) = f(\mathbf{W}_c^{(l)},\mathbf{W}_d^{(l)}), \ (\mathbf{b}_m^{(l)},\mathbf{b}_s^{(l)}) = f(\mathbf{b}_c^{(l)},\mathbf{b}_d^{(l)}), \ \text{and} \ (\mathbf{o}_c^{(l)},\mathbf{o}_d^{(l)}) = f^{-1}(\mathbf{o}_m^{(l)},\mathbf{o}_s^{(l)})$ during the probabilistic linear transformation in Equation (1)-(3).

Nonlinear Transformation: If the sigmoid activation $v(x) = \sigma(x) = \frac{1}{1 + \exp(-x)}$ is used, \mathbf{a}_m in Equation (4) would be (convolution of Gaussian with sigmoid is approximated by another sigmoid):

$$\mathbf{a}_{m} = \int \mathcal{N}(\mathbf{o}|\mathbf{o}_{c}, diag(\mathbf{o}_{d})) \circ \sigma(\mathbf{o}) d\mathbf{o} \approx \sigma(\frac{\mathbf{o}_{c}}{(1 + \zeta^{2}\mathbf{o}_{d})^{\frac{1}{2}}}), \tag{5}$$

$$\mathbf{a}_s = \int \mathcal{N}(\mathbf{o}|\mathbf{o}_c, diag(\mathbf{o}_d)) \circ \sigma(\mathbf{o})^2 d\mathbf{o} - \mathbf{a}_m^2 \approx \sigma(\frac{\alpha(\mathbf{o}_c + \beta)}{(1 + \zeta^2 \alpha^2 \mathbf{o}_d)^{1/2}}) - \mathbf{a}_m^2, \tag{6}$$

where $\alpha=4-2\sqrt{2},$ $\beta=-\log(\sqrt{2}+1),$ and $\zeta^2=\pi/8.$ Similar approximation can be applied for activation $v(x)=\tanh(x)$ since $\tanh(x)=2\sigma(2x)-1.$

If the ReLU activation $v(x) = \max(0, x)$ is used, we can use the techniques in [6] to obtain the first two moments of $\max(z_1, z_2)$ where z_1 and z_2 are Gaussian random variables. Full derivation for $v(x) = \sigma(x)$, $v(x) = \tanh(x)$, and $v(x) = \max(0, x)$ is left to the supplementary material.

Error: With $\mathbf{o}_c^{(L)}$ and $\mathbf{o}_d^{(L)}$ in the last layer, we can then compute the error E as the KL divergence $\mathrm{KL}(\mathcal{N}(\mathbf{o}_c^{(L)},\mathrm{diag}(\mathbf{o}_d^{(L)})) \parallel \mathcal{N}(\mathbf{y}_m,\mathrm{diag}(\boldsymbol{\epsilon})))$, where $\boldsymbol{\epsilon}$ is a vector with all entries equal to a small value $\boldsymbol{\epsilon}$. Hence the error $E = \frac{1}{2}(\frac{\boldsymbol{\epsilon}}{\mathbf{o}_d^{(L)}}\mathbf{1}^T + (\frac{1}{\mathbf{o}_d^{(L)}})(\mathbf{o}_c^{(L)} - \mathbf{y})^T - K + (\log \mathbf{o}_d^{(L)})\mathbf{1}^T - K\log \boldsymbol{\epsilon})$.

For classification tasks, cross-entropy loss is used. Following the computation flow above, BP can be used to learn $\mathbf{W}_c^{(l)}$, $\mathbf{W}_d^{(l)}$, $\mathbf{b}_c^{(l)}$, and $\mathbf{b}_d^{(l)}$.

3.3 Poisson NPN

The Poisson distribution, as another member of the exponential family, is often used to model counts (e.g., counts of words, topics, or super topics in documents). Hence for text modeling, it is natural to assume Poisson distributions for neurons in NPN. Interestingly, this design of Poisson NPN can be seen as a neural analogue of some Poisson factor analysis models [26].

Besides closed-form nonlinear transformation, another challenge of Poisson NPN is to map the *pair* $(\mathbf{o}_m^{(l)}, \mathbf{o}_s^{(l)})$ to the *single* parameter $\mathbf{o}_c^{(l)}$ of Poisson distributions. According to the central limit theorem, we have $\mathbf{o}_c^{(l)} = \frac{1}{4}(2\mathbf{o}_m^{(l)} - 1 + \sqrt{(2\mathbf{o}_m^{(l)} - 1)^2 + 8\mathbf{o}_s^{(l)}})$ (see Section C and F.3 of the supplementary material for proofs, justifications, and detailed derivation of Poisson NPN).

Table 2: Test Error Rates on MNIST

Method	BDK	BBB	Dropout1	Dropout2	gamma NPN	Gaussian NPN
Error	1.38%	1.34%	1.33%	1.40%	1.27%	1.25%

Table 3: Test Error Rates for Different Size of Training Data

Size	100	500	2,000	10,000
NPN	29.97%	13.79%	7.89%	3.28%
Dropout	32.58%	15.39%	8.78%	3.53%
BDK	30.08%	14.34%	8.31%	3.55%

4 Experiments

In this section we evaluate variants of NPN and other state-of-the-art methods on four real-world datasets. We use Matlab (with GPU) to implement NPN, AE variants, and the 'vanilla' NN trained with dropout SGD (dropout NN). For other baselines, we use the Theano library [2] and MXNet [5].

4.1 Toy Regression Task

To gain some insights into NPN, we start with a toy 1d regression task so that the predicted mean and variance can be visualized. Following [1], we generate 20 points in one dimension from a uniform distribution in the interval [-4,4]. The target outputs are sampled from the function $y=x^3+\epsilon_n$, where $\epsilon_n\sim\mathcal{N}(0,9)$. We fit the data with the Gaussian NPN, BDK, and PBP (see the supplementary material for detailed hyperparameters). Figure 1 shows the predicted mean and variance of NPN, BDK, and PBP along with the mean provided by the dropout NN (for larger versions of figures please refer to the end of the supplementary materials). As we can see, the variance of PBP, BDK, and NPN diverges as x is farther away from the training data. Both NPN's and BDK's predictive distributions are accurate enough to keep most of the $y=x^3$ curve inside the shaded regions with relatively low variance. An interesting observation is that the training data points become more scattered when x>0. Ideally, the variance should start diverging from x=0, which is what happens in NPN. However, PBP and BDK are not sensitive enough to capture this dispersion change. In another dataset, Boston Housing, the root mean square error for PBP, BDK, and NPN is 3.01, 2.82, and 2.57.

4.2 MNIST Classification

The MNIST digit dataset consists of 60,000 training images and 10,000 test images. All images are labeled as one of the 10 digits. We train the models with 50,000 images and use 10,000 images for validation. Networks with a structure of 784-800-800-10 are used for all methods, since 800 works best for the dropout NN (denoted as Dropout1 in Table 2) and BDK (BDK with a structure of 784-400-400-10 achieves an error rate of 1.41%). We also try the dropout NN with twice the number of hidden neurons (Dropout2 in Table 2) for fair comparison. For BBB, we directly quote their results from [4]. We implement BDK and NPN using the same hyperparameters as in [1] whenever possible. Gaussian priors are used for NPN (see the supplementary material for detailed hyperparameters).

As shown in Table 2, BDK and BBB achieve comparable performance with dropout NN (similar to [1], PBP is not included in the comparison since it supports regression only), and gamma NPN slightly outperforms dropout NN. Gaussian NPN is able to achieve a lower error rate of 1.25%. Note that BBB with Gaussian priors can only achieve an error rate of 1.82%; 1.34% is the result of using Gaussian mixture priors. For reference, the error rate for dropout NN with 1600 neurons in each hidden layer is 1.40%. The time cost per epoch is $18.3\mathrm{s}$, $16.2\mathrm{s}$, and $6.4\mathrm{s}$ for NPN, BDK, NN respectively. Note that BDK is in C++ and NPN is in Matlab.

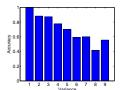


Figure 2: Classification accuracy for different variance (uncertainty). Note that '1' in the x-axis means $\mathbf{a}_s^{(L)}\mathbf{1}^T\in[0,0.04)$, '2' means $\mathbf{a}_s^{(L)}\mathbf{1}^T\in[0.04,0.08)$, etc.

To evaluate NPN's ability as a Bayesian treatment to avoid overfitting, we vary the size of the training set (from 100 to 10,000 data points) and compare the test error rates. As shown in Table 3, the margin between the Gaussian NPN and dropout NN increases as the training set shrinks. Besides, to verify the effectiveness of the estimated uncertainty, we split the test set into 9 subsets according NPN's estimated variance (uncertainty) $\mathbf{a}_s^{(L)} \mathbf{1}^T$ for each sample and show the accuracy for each subset in Figure 2. We can find that the more uncertain NPN is, the lower the accuracy, indicating that the estimated uncertainty is well calibrated.

Table 4: Link Rank on Three Datasets

Method	SAE	SDAE	VAE	gamma NPN	Gaussian NPN	Poisson NPN
Citeulike-a	1104.7	992.4	980.8	851.7 (935.8)	750.6 (823.9)	690.9 (5389.7)
Citeulike-t	2109.8	1356.8	1599.6	1342.3 (1400.7)	1280.4 (1330.7)	1354.1 (9117.2)
arXiv	4232.7	2916.1	3367.2	2796.4 (3038.8)	2687.9 (2923.8)	2684.1 (10791.3)

4.3 Second-Order Representation Learning

Besides classification and regression, we also consider the problem of unsupervised representation learning with a subsequent link prediction task. Three real-world datasets, *Citeulike-a*, *Citeulike-t*, and *arXiv*, are used. The first two datasets are from [22, 23], collected separately from CiteULike in different ways to mimic different real-world settings. The third one is from arXiv as one of the SNAP datasets [15]. *Citeulike-a* consists of 16,980 documents, 8,000 terms, and 44,709 links (citations). *Citeulike-t* consists of 25,975 documents, 20,000 terms, and 32,565 links. The last dataset, *arXiv*, consists of 27,770 documents, 8,000 terms, and 352,807 links.

The task is to perform unsupervised representation learning before feeding the extracted representations (middle-layer neurons) into a Bayesian LR algorithm [3]. We use the stacked autoencoder (SAE) [7], stacked denoising autoencoder (SDAE) [21], variational autoencoder (VAE) [13] as baselines (hyperparameters like weight decay and dropout rate are chosen by cross validation). As in SAE, we use different variants of NPN to form autoencoders where both the input and output targets are bag-of-words (BOW) vectors for the documents. The network structure for all models is B-100-50 (B is the number of terms). Please refer to the supplementary material for detailed hyperparameters.

One major advantage of NPN over SAE and SDAE is that the learned representations are *distributions* instead of *point estimates*. Since representations from NPN contain both the *mean and variance*, we call them second-order representations. Note that although VAE also produces second-order representations, the variance part is simply parameterized by multilayer perceptrons while NPN's variance is naturally computed through propagation of distributions. These 50-dimensional representations with both mean and variance are fed into a Bayesian LR algorithm for link prediction (for deterministic AE the variance is set to 0).




Figure 3: Reconstruction error and estimated uncertainty for each data point in *Citeulike-a*.

We use links among 80% of the nodes (documents) to train the Bayesian LR and use other links as the test set. *link rank* and AUC (area under the ROC curve) are used as evaluation metrics. The link rank is the average rank of the observed links from test nodes to training nodes. We compute the AUC for every test node and report the average values. By definition, lower link rank and higher AUC indicate better predictive performance and imply more powerful representations.

Table 4 shows the link rank for different models. For fair comparison we also try all baselines with double budget (a structure of B-200-50) and report whichever has higher accuracy. As we can see, by treating representations as distributions rather than points in a vector space, NPN is able to achieve much lower link rank than all baselines, including VAE with variance information. The numbers in the brackets show the link rank of NPN if we discard the variance information. The performance gain from variance information verifies the effectiveness of the variance (uncertainty) estimated by NPN. Among different variants of NPN, the Gaussian NPN seems to perform better in datasets with fewer words like Citeulike-t (only 18.8 words per document). The Poisson NPN, as a more natural choice to model text, achieves the best performance in datasets with more words (Citeulike-a and arXiv). The performance in AUC is consistent with that in terms of the link rank (see Section D of the supplementary material). To further verify the effectiveness of the estimated uncertainty, we plot the reconstruction error and the variance $\mathbf{o}_s^{(L)} \mathbf{1}^T$ for each data point of Citeulike-a in Figure 3. As we can see, higher uncertainty often indicates not only higher reconstruction error E but also higher variance in E.

5 Conclusion

We have introduced a family of models, called natural-parameter networks, as a novel class of probabilistic NN to combine the merits of NN and PGM. NPN regards the weights and neurons as arbitrary exponential-family distributions rather than just point estimates or factorized Gaussian distributions. Such flexibility enables richer descriptions of hierarchical relationships among latent variables and adds another degree of freedom to customize NN for different types of data. Efficient sampling-free backpropagation-compatible algorithms are designed for the learning of NPN. Experiments show that

NPN achieves state-of-the-art performance on classification, regression, and representation learning tasks. As possible extensions of NPN, it would be interesting to connect NPN to arbitrary PGM to form fully Bayesian deep learning models [24, 25], allowing even richer descriptions of relationships among latent variables. It is also worth noting that NPN cannot be defined as generative models and, unlike PGM, the same NPN model cannot be used to support multiple types of inference (with different observed and hidden variables). We will try to address these limitations in our future work.

A Proof of Theorem 2

Theorem 2. Assume an exponential-family distribution $p_o(x|\eta) = h(x)g(\eta) \exp\{\eta^T u(x)\}$, where the vector $u(x) = (u_1(x), u_2(x), \dots, u_M(x))^T$ (M is the number of natural parameters). If activation function $v(x) = r - q \exp(-\tau u_i(x))$ is used, the first two moments of v(x), $\int p_o(x|\eta)v(x)dx$ and $\int p_o(x|\eta)v(x)^2dx$, can be expressed in closed form. Here $i \in \{1, 2, \dots, M\}$ and r, q, and τ are constants.

Proof. We first let $\eta=(\eta_1,\eta_2,\ldots,\eta_M),\ \widetilde{\eta}=(\eta_1,\eta_2,\ldots,\eta_i-\tau,\ldots,\eta_M),\ \text{and}\ \widehat{\eta}=(\eta_1,\eta_2,\ldots,\eta_i-2\tau,\ldots,\eta_M).$ The first moment of v(x) is

$$E(v(x)) = \int p_o(x|\boldsymbol{\eta})(r - q \exp(-\tau u_i(x)))dx$$

$$= r - q \int h(x)g(\boldsymbol{\eta}) \exp\{\boldsymbol{\eta}^T u(x) - \tau u_i(x)\}dx$$

$$= r - q \int h(x)\frac{g(\boldsymbol{\eta})}{g(\widetilde{\boldsymbol{\eta}})}g(\widetilde{\boldsymbol{\eta}}) \exp\{\widetilde{\boldsymbol{\eta}}^T u(x)\}dx$$

$$= r - q\frac{g(\boldsymbol{\eta})}{g(\widetilde{\boldsymbol{\eta}})} \int h(x)g(\widetilde{\boldsymbol{\eta}}) \exp\{\widetilde{\boldsymbol{\eta}}^T u(x)\}dx$$

$$= r - q\frac{g(\boldsymbol{\eta})}{g(\widetilde{\boldsymbol{\eta}})}.$$

Similarly the second moment

$$E(v(x)^{2}) = \int p_{o}(x|\boldsymbol{\eta})(r - q \exp(-\tau u_{i}(x)))^{2} dx$$

$$= \int p_{o}(x|\boldsymbol{\eta})(r^{2} + q^{2} \exp(-2\tau u_{i}(x)) - 2rq \exp(-\tau u_{i}(x))) dx$$

$$= r^{2} \int p_{o}(x|\boldsymbol{\eta}) dx + q^{2} \int h(x)g(\boldsymbol{\eta}) \exp\{\boldsymbol{\eta}^{T}u(x) - 2\tau u_{i}(x)\} dx$$

$$- 2rq \int h(x)g(\boldsymbol{\eta}) \exp\{\boldsymbol{\eta}^{T}u(x) - \tau u_{i}(x)\} dx$$

$$= r^{2} + q^{2} \int h(x)g(\boldsymbol{\eta}) \exp\{\boldsymbol{\widetilde{\eta}}^{T}u(x)\} dx - 2rq \int h(x)g(\boldsymbol{\eta}) \exp\{\boldsymbol{\widetilde{\eta}}^{T}u(x)\} dx$$

$$= r^{2} + q^{2} \int h(x)\frac{g(\boldsymbol{\eta})}{g(\boldsymbol{\widetilde{\eta}})}g(\boldsymbol{\widehat{\eta}}) \exp\{\boldsymbol{\widetilde{\eta}}^{T}u(x)\} dx - 2rq \int h(x)\frac{g(\boldsymbol{\eta})}{g(\boldsymbol{\widetilde{\eta}})}g(\boldsymbol{\widetilde{\eta}}) \exp\{\boldsymbol{\widetilde{\eta}}^{T}u(x)\} dx$$

$$= r^{2} + q^{2} \frac{g(\boldsymbol{\eta})}{g(\boldsymbol{\widetilde{\eta}})} \int h(x)g(\boldsymbol{\widehat{\eta}}) \exp\{\boldsymbol{\widetilde{\eta}}^{T}u(x)\} dx - 2rq \frac{g(\boldsymbol{\eta})}{g(\boldsymbol{\widetilde{\eta}})} \int h(x)g(\boldsymbol{\widetilde{\eta}}) \exp\{\boldsymbol{\widetilde{\eta}}^{T}u(x)\} dx$$

$$= r^{2} + q^{2} \frac{g(\boldsymbol{\eta})}{g(\boldsymbol{\widetilde{\eta}})} - 2rq \frac{g(\boldsymbol{\eta})}{g(\boldsymbol{\widetilde{\eta}})}.$$

B Exponential-Family Distributions and Activation Functions

In this section we provide a list of exponential-family distributions with corresponding activation functions that could lead to close-form expressions of the first two moments of v(x), namely

9

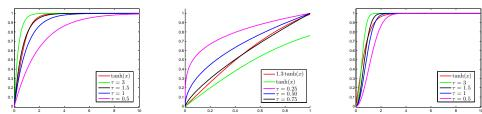


Figure 4: Activation functions for the gamma distribution (left), the beta distribution (middle), and the Rayleigh distribution (right).

E(v(x)) and $E(v(x)^2)$. With Theorem 2, we only need to find the constants $(r, q, \text{ and } \tau)$ that make $v(x) = r - q \exp(-\tau u_i(x))$ monotonically increasing and bounded.

As mentioned in the paper, we use the activation function $v(x) = r(1 - \exp(-\tau x))$ for the gamma NPN and the Poisson NPN. Figure 4(left) plots this function with different τ when r=1. As we can see, this function has a similar shape with the positive half of $v(x) = \tanh(x)$ (the negative part is irrelevant because both the gamma distribution and the Poisson distribution have support over positive values only). Note that the activation function $v(x) = 1 - \exp(-1.5x)$ is very similar to $v(x) = \tanh(x)$.

For beta distributions, since the support set is (0,1) the domain of the activation function is also (0,1). In this case $v(x)=qx^{\tau}$ is a reasonable activation function when $\tau\in(0,1)$ and q=1. Figure 4(middle) shows this function with differnt τ when q=1. Since we expect the nonlinearly transformed distribution to be another beta distribution, the domain of the function should be (0,1) and the field should be [0,1]. With these criteria, $v(x)=1.3\tanh(x)$ might be a better activation function than $v(x)=\tanh(x)$. As shown in the figure, different τ leads to different shapes of the function.

For Rayleigh distributions with support over positive reals, $v(x) = r - qe^{-\tau x^2}$ is a proper activation function with the domain $x \in \mathbb{R}^+$. Figure 4(right) plots this function with different τ when r = q = 1. We can see that this function also has a similar shape with the positive half of $v(x) = \tanh(x)$.

B.1 Gamma Distributions

For gamma distributions with $(v(x) = r(1 - \exp(-\tau x))$, as mentioned in the paper,

$$\begin{aligned} \mathbf{a}_{m} &= \int p_{o}(\mathbf{o}_{j}|\mathbf{o}_{c}, \mathbf{o}_{d})v(\mathbf{o})d\mathbf{o} = r \int_{0}^{+\infty} \frac{1}{\Gamma(\mathbf{o}_{c})} \mathbf{o}_{d}^{\mathbf{o}_{c}} \circ \mathbf{o}^{\mathbf{o}_{c}-1} e^{-\mathbf{o}_{d} \circ \mathbf{o}} (1 - e^{-\tau \mathbf{o}}) d\mathbf{o} \\ &= r (1 - \frac{\mathbf{o}_{d}^{\mathbf{o}_{c}}}{\Gamma(\mathbf{o}_{c})} \int_{0}^{+\infty} \mathbf{o}^{\mathbf{o}_{c}-1} e^{-(\mathbf{o}_{d}+\tau) \circ \mathbf{o}} d\mathbf{o}) \\ &= r (1 - \frac{\mathbf{o}_{d}^{\mathbf{o}_{c}}}{\Gamma(\mathbf{o}_{c})} \circ \Gamma(\mathbf{o}_{c}) \circ (\mathbf{o}_{d} + \tau)^{-\mathbf{o}_{c}}) \\ &= r (1 - (\frac{\mathbf{o}_{d}}{\mathbf{o}_{d}+\tau})^{\mathbf{o}_{c}}). \end{aligned}$$

Similarly we have

$$\begin{aligned} \mathbf{a}_{s} &= \int p_{o}(\mathbf{o}_{j}|\mathbf{o}_{c},\mathbf{o}_{d})v(\mathbf{o})^{2}d\mathbf{o} - \mathbf{a}_{m}^{2} \\ &= r^{2} \int_{0}^{+\infty} \frac{1}{\Gamma(\mathbf{o}_{c})} \mathbf{o}_{d}^{\mathbf{o}_{c}} \circ \mathbf{o}^{\mathbf{o}_{c}-1} e^{-\mathbf{o}_{d} \circ \mathbf{o}} (1 - 2e^{-\tau \mathbf{o}} + e^{-2\tau \mathbf{o}}) d\mathbf{o} - \mathbf{a}_{m}^{2} \\ &= r^{2} (1 - 2 \frac{\mathbf{o}_{d}^{\mathbf{o}_{c}}}{\Gamma(\mathbf{o}_{c})} \circ \Gamma(\mathbf{o}_{c}) \circ (\mathbf{o}_{d} + \tau)^{-\mathbf{o}_{c}} + \frac{\mathbf{o}_{d}^{\mathbf{o}_{c}}}{\Gamma(\mathbf{o}_{c})} \circ \Gamma(\mathbf{o}_{c}) \circ (\mathbf{o}_{d} + 2\tau)^{-\mathbf{o}_{c}}) - \mathbf{a}_{m}^{2} \\ &= r^{2} (1 - 2(\frac{\mathbf{o}_{d}}{\mathbf{o}_{d} + \tau})^{\mathbf{o}_{c}} + (\frac{\mathbf{o}_{d}}{\mathbf{o}_{d} + 2\tau})^{\mathbf{o}_{c}}) - \mathbf{a}_{m}^{2} \\ &= r^{2} ((\frac{\mathbf{o}_{d}}{\mathbf{o}_{d} + 2\tau})^{\mathbf{o}_{c}} - (\frac{\mathbf{o}_{d}}{\mathbf{o}_{d} + \tau})^{2\mathbf{o}_{c}}). \end{aligned}$$

Equivalently we can obtain the same a_m and a_s by following Theorem 2. For the gamma distribution

$$p(x|c,d) = \frac{d^c}{\Gamma(c)} \exp\{(c-1)\log x + (-b)x\}.$$

Thus we have $\eta=(c-1,-d)^T$, $u(x)=(\log x,x)^T$, and $g(\eta)=\frac{d^c}{\Gamma(c)}$. Using $v(x)=r(1-\exp(-\tau x))$ implies $g(\widetilde{\eta})=\frac{(d+\tau)^c}{\Gamma(c)}$ and $g(\widehat{\eta})=\frac{(d+2\tau)^c}{\Gamma(c)}$. Hence we have

$$\mathbf{a}_m = r - r \frac{g(\boldsymbol{\eta})}{g(\widetilde{\boldsymbol{\eta}})} = r(1 - (\frac{\mathbf{o}_d}{\mathbf{o}_d + \tau})^{\mathbf{o}_c}),$$

and the variance

$$\mathbf{a}_{s} = r^{2} + r^{2} \frac{g(\boldsymbol{\eta})}{g(\widehat{\boldsymbol{\eta}})} - 2r^{2} \frac{g(\boldsymbol{\eta})}{g(\widehat{\boldsymbol{\eta}})} - r^{2} \left(1 - \frac{g(\boldsymbol{\eta})}{g(\widehat{\boldsymbol{\eta}})}\right)^{2}$$
$$= r^{2} \left(\left(\frac{\mathbf{o}_{d}}{\mathbf{o}_{d} + 2\tau}\right)^{\mathbf{o}_{c}} - \left(\frac{\mathbf{o}_{d}}{\mathbf{o}_{d} + \tau}\right)^{2\mathbf{o}_{c}}\right).$$

B.2 Poisson Distributions

For Poisson distributions with $v(x) = r(1 - \exp(-\tau x))$, using the Taylor expansion of $\exp(\exp(-\tau)\lambda)$ with respect to λ ,

$$\exp(\exp(-\tau)\lambda) = \sum_{x=0}^{+\infty} \frac{\lambda^x \exp(-\tau x)}{x!},$$

we have

$$\mathbf{a}_{m} = r \sum_{x=0}^{+\infty} \frac{\mathbf{o}_{c}^{x} \exp(-\mathbf{o}_{c})}{x!} (1 - \exp(-\tau x))$$

$$= r (\sum_{x=0}^{+\infty} \frac{\mathbf{o}_{c}^{x} \exp(-\mathbf{o}_{c})}{x!} - \sum_{x=0}^{+\infty} \frac{\mathbf{o}_{c}^{x} \exp(-\mathbf{o}_{c})}{x!} \exp(-\tau x))$$

$$= r (1 - \exp(-\mathbf{o}_{c}) \sum_{x=0}^{+\infty} \frac{\mathbf{o}_{c}^{x} \exp(-\tau x)}{x!})$$

$$= r (1 - \exp(-\mathbf{o}_{c}) \exp(\exp(-\tau) \mathbf{o}_{c}))$$

$$= r (1 - \exp((\exp(-\tau) - 1) \mathbf{o}_{c})).$$

Similarly, we have

$$\mathbf{a}_{s} = r^{2} \sum_{x=0}^{+\infty} \frac{\mathbf{o}_{c}^{x} \exp(-\mathbf{o}_{c})}{x!} (1 - \exp(-\tau x))^{2} - \mathbf{a}_{m}^{2}$$

$$= r^{2} \sum_{x=0}^{+\infty} \frac{\mathbf{o}_{c}^{x} \exp(-\mathbf{o}_{c})}{x!} (1 - 2 \exp(-\tau x) + \exp(-2\tau x)) - \mathbf{a}_{m}^{2}$$

$$= r^{2} (\sum_{x=0}^{+\infty} \frac{\mathbf{o}_{c}^{x} \exp(-\mathbf{o}_{c})}{x!} - 2 \sum_{x=0}^{+\infty} \frac{\mathbf{o}_{c}^{x} \exp(-\mathbf{o}_{c})}{x!} \exp(-\tau x) + \sum_{x=0}^{+\infty} \frac{\mathbf{o}_{c}^{x} \exp(-\mathbf{o}_{c})}{x!} \exp(-2\tau x)) - \mathbf{a}_{m}^{2}$$

$$= r^{2} (\exp((\exp(-2\tau) - 1)\mathbf{o}_{c}) - \exp(2(\exp(-\tau) - 1)\mathbf{o}_{c}).$$

Equivalently we can follow Theorem 2 to obtain a_m and a_s . For the Poisson distribution

$$p(x|c) = \frac{1}{x!} \exp(-c) \exp\{x \log c\}$$

Thus we have $\eta = \log c$, u(x) = x, and $g(\eta) = \exp(-c)$. Using $v(x) = r(1 - \exp(-\tau x))$ implies $g(\widetilde{\eta}) = \exp(-\exp(-\tau)c)$ and $g(\widehat{\eta}) = \exp(-\exp(-2\tau)c)$. Hence we have

$$\mathbf{a}_{m} = r - r \frac{g(\boldsymbol{\eta})}{g(\widetilde{\boldsymbol{\eta}})}$$
$$= r(1 - \exp((\exp(-\tau) - 1)\mathbf{o}_{c})),$$

and the variance

$$\mathbf{a}_s = r^2 + r^2 \frac{g(\boldsymbol{\eta})}{g(\widehat{\boldsymbol{\eta}})} - 2r^2 \frac{g(\boldsymbol{\eta})}{g(\widehat{\boldsymbol{\eta}})} - r^2 (1 - \frac{g(\boldsymbol{\eta})}{g(\widehat{\boldsymbol{\eta}})})^2$$
$$= r^2 (\exp((\exp(-2\tau) - 1)\mathbf{o}_c) - \exp(2(\exp(-\tau) - 1)\mathbf{o}_c)).$$

B.3 Gaussian Distributions

In this subsection, we provide detailed derivation of $(\mathbf{a}_m, \mathbf{a}_s)$ for Gaussian distributions.

B.3.1 Sigmoid Activation

We start by proving the following theorem:

Theorem 3. Consider a univariate Gaussian distribution $\mathcal{N}(x|\mu, \sigma^2)$ and the probit function $\Phi(x) = \int_{-\infty}^{x} \mathcal{N}(\theta|0, 1) d\theta$. If $\zeta^2 = \frac{\pi}{8}$, for any constants a and b, the following equation holds:

$$\int \Phi(\zeta a(x+b)\mathcal{N}(x|\mu,\sigma^2)dx = \Phi(\frac{\zeta a(\mu+b)}{(1+\zeta^2 a^2 \sigma^2)^{\frac{1}{2}}}). \tag{7}$$

Proof. Making the change of variable $x = \mu + \sigma z$, we have

$$\mathcal{I} = \int \Phi(\zeta a(x+b)\mathcal{N}(x|\mu,\sigma^2)dx$$
$$= \int \Phi(\zeta a(\mu+\sigma z+b)) \frac{1}{(2\pi\sigma)^{\frac{1}{2}}} \exp\{-\frac{1}{2}z^2\}\sigma dz.$$

Taking the derivative with respect to μ ,

$$\begin{split} &\frac{\partial \mathcal{I}}{\partial \mu} = \frac{\zeta a}{2\pi} \int \exp\{-\frac{1}{2}z^2 - \frac{1}{2}\zeta^2 a^2 (\mu + \sigma z + b)^2\} dz \\ &= \frac{\zeta a}{2\pi} \int \exp\{-\frac{1}{2}z^2 - \frac{1}{2}\zeta^2 a^2 (\mu^2 + \sigma^2 z^2 + b^2 + 2\mu \sigma z + 2\mu b + 2\sigma z b)\} dz \\ &= \frac{\zeta a}{2\pi} \int \exp\{-\frac{1}{2}(1 + \zeta^2 a^2 \sigma^2)(z^2 + \frac{2\zeta^2 a^2 \sigma (\mu + b)}{1 + \zeta^2 a^2 \sigma^2}z + \frac{(\mu^2 + b^2 + 2\mu b)\zeta^2 a^2}{1 + \zeta^2 a^2 \sigma^2})\} dz \\ &= \frac{\zeta a}{2\pi} \int \exp\{-\frac{1}{2}(1 + \zeta^2 a^2 \sigma^2)((z + \frac{\zeta^2 a^2 \sigma (\mu + b)}{1 + \zeta^2 a^2 \sigma^2})^2 - \frac{\zeta^4 a^4 \sigma^2 (\mu + b)^2}{(1 + \zeta^2 a^2 \sigma^2)^2} + \frac{(\mu + b)^2 \zeta^2 a^2}{1 + \zeta^2 a^2 \sigma^2})\} dz \\ &= \frac{\zeta a}{2\pi} \int \exp\{-\frac{1}{2}(1 + \zeta^2 a^2 \sigma^2)((z + \frac{\zeta^2 a^2 \sigma (\mu + b)}{1 + \zeta^2 a^2 \sigma^2})^2 + \frac{1}{2}\frac{\zeta^4 a^4 \sigma^2 (\mu + b)^2}{1 + \zeta^2 a^2 \sigma^2} - \frac{1}{2}(\mu + b)^2 \zeta^2 a^2)\} dz \\ &= \frac{\zeta a}{2\pi} \int \exp\{-\frac{1}{2}(1 + \zeta^2 a^2 \sigma^2)((z + \frac{\zeta^2 a^2 \sigma (\mu + b)}{1 + \zeta^2 a^2 \sigma^2})^2 - \frac{1}{2}\frac{(\mu + b)^2 \zeta^2 a^2}{1 + \zeta^2 a^2 \sigma^2})\} dz \\ &= \frac{1}{(2\pi)^{\frac{1}{2}}} \frac{\zeta a}{(1 + \zeta^2 a^2 \sigma^2)^{\frac{1}{2}}} \exp\{-\frac{1}{2}\frac{(\mu + b)^2 \zeta^2 a^2}{1 + \zeta^2 a^2 \sigma^2}\}. \end{split}$$

Taking derivative of the right-hand side of Equation (7) also gives

$$\frac{1}{(2\pi)^{\frac{1}{2}}} \frac{\zeta a}{(1+\zeta^2 a^2 \sigma^2)^{\frac{1}{2}}} \exp\{-\frac{1}{2} \frac{(\mu+b)^2 \zeta^2 a^2}{1+\zeta^2 a^2 \sigma^2}\},$$

which means the derivatives of the left and right hand sides of Equation (7) with respect to μ are equal. When μ approaches negative infinity, the derivatives go to zero, which implies that the constant of the integration is zero. Hence Equation (7) holds.

As mentioned in the paper (with a slight abuse of notation on σ), if the sigmoid activation $v(x) = \sigma(x) = \frac{1}{1 + \exp(-x)}$ is used,

$$\mathbf{a}_{m} = \int \mathcal{N}(\mathbf{o}|\mathbf{o}_{c}, diag(\mathbf{o}_{d})) \circ \frac{1}{1 + \exp(-\mathbf{o})} d\mathbf{o}$$

$$\approx \int \mathcal{N}(\mathbf{o}|\mathbf{o}_{c}, diag(\mathbf{o}_{d})) \circ \Phi(\zeta\mathbf{o}) d\mathbf{o}. \tag{8}$$

Following Theorem 3 with a = 1 and b = 0, we have

$$\mathbf{a}_m \approx \Phi(\frac{\mathbf{o}_c}{(\zeta^{-2} + \mathbf{o}_d)^{\frac{1}{2}}})$$
$$= \sigma(\frac{\mathbf{o}_c}{(1 + \zeta^2 \mathbf{o}_d)^{\frac{1}{2}}}).$$

For the variance,

$$\mathbf{a}_{s} \approx \int \mathcal{N}(\mathbf{o}|\mathbf{o}_{c}, diag(\mathbf{o}_{d})) \circ \Phi(\zeta \alpha(\mathbf{o} + \beta)) d\mathbf{o} - \mathbf{a}_{m}^{2}$$

$$= \sigma(\frac{\alpha(\mathbf{o}_{m} + \beta)}{(1 + \zeta^{2}\alpha^{2}\mathbf{o}_{s})^{1/2}}) - \mathbf{a}_{m}^{2}.$$
(9)

Equation (9) holds due to Theorem 3 with $a = \alpha = 4 - 2\sqrt{2}$ and $b = \beta = -\log(\sqrt{2} + 1)$.

B.3.2 Hyperbolic Tangent Activation

If the tanh activation $v(x) = \tanh(x)$ is used, since $\tanh(x) = 2\sigma(2x) - 1$, we have

$$\mathbf{a}_{m} = \int \mathcal{N}(\mathbf{o}|\mathbf{o}_{c}, diag(\mathbf{o}_{d})) \circ (2\sigma(2\mathbf{o}) - 1)d\mathbf{o}$$

$$= 2 \int \mathcal{N}(\mathbf{o}|\mathbf{o}_{c}, diag(\mathbf{o}_{d})) \circ \sigma(2\mathbf{o})d\mathbf{o} - 1$$

$$\approx 2 \int \mathcal{N}(\mathbf{o}|\mathbf{o}_{c}, diag(\mathbf{o}_{d})) \circ \Phi(2\zeta\mathbf{o})d\mathbf{o} - 1$$

$$= 2\Phi(\frac{2\zeta\mathbf{o}_{c}}{(1 + 4\zeta^{2}\mathbf{o}_{d})^{\frac{1}{2}}}) - 1$$

$$= 2\sigma(\frac{\mathbf{o}_{c}}{(0.25 + \zeta^{2}\mathbf{o}_{d})^{\frac{1}{2}}}) - 1,$$
(10)

where Equation (10) is due to Theorem 3 with a = 2 and b = 0. For the variance of a:

$$\mathbf{a}_{s} = \int \mathcal{N}(\mathbf{o}|\mathbf{o}_{c}, diag(\mathbf{o}_{d})) \circ (2\sigma(2\mathbf{o}) - 1)^{2}d\mathbf{o} - \mathbf{a}_{m}^{2}$$

$$= \int \mathcal{N}(\mathbf{o}|\mathbf{o}_{c}, diag(\mathbf{o}_{d})) \circ (4\sigma(2\mathbf{o})^{2} - 4\sigma(2\mathbf{o}) + 1)d\mathbf{o} - \mathbf{a}_{m}^{2}$$

$$\approx \int \mathcal{N}(\mathbf{o}|\mathbf{o}_{c}, diag(\mathbf{o}_{d})) \circ (4\Phi(\zeta\alpha(\mathbf{o} + \beta)) - 4\sigma(2\mathbf{o}) + 1)d\mathbf{o} - \mathbf{a}_{m}^{2}$$

$$= 4\sigma(\frac{\alpha(\mathbf{o}_{c} + \beta)}{(1 + \zeta^{2}\alpha^{2}\mathbf{o}_{d})^{\frac{1}{2}}}) - \mathbf{a}_{m}^{2} - 2\mathbf{a}_{m} - 1, \tag{11}$$

where Equation (11) follows from Theorem 3 with $a = \alpha = 8 - 4\sqrt{2}$ and $b = \beta = -0.5 \log(\sqrt{2} + 1)$.

B.3.3 ReLU Activation

If the ReLU activation $v(x) = \max(0, x)$ is used, we can use the techniques in [6] to obtain the first two moments of $z = \max(z_1, z_2)$ where $z_1 \sim \mathcal{N}(\mu_1, \sigma_1^2)$ and $z_2 \sim \mathcal{N}(\mu_2, \sigma_2^2)$. Specifically,

$$E(z) = \mu_1 \Phi(\gamma) + \mu_2 \Phi(-\gamma) + \nu \phi(\gamma)$$

$$E(z^2) = (\mu_1^2 + \sigma_1^2) \Phi(\gamma) + (\mu_2^2 + \sigma_2^2) \Phi(-\gamma) + (\mu_1 + \mu_2) \nu \phi(\gamma),$$

where $\Phi(x)=\int_{-\infty}^x \mathcal{N}(\theta|0,1)d\theta,\ \phi(x)=\mathcal{N}(x|0,1),\ \nu=\sqrt{\sigma_1^2+\sigma_2^2},\ \text{and}\ \gamma=\frac{\mu_1-\mu_2}{\nu}.$ If $\mathcal{N}(\mu_1,\sigma_1^2)=\mathcal{N}(c,d)$ and $\mathcal{N}(\mu_2,\sigma_2^2)=\mathcal{N}(0,0),$ we recover the probabilistic version of ReLU. In this case,

$$E(z) = \Phi(\frac{c}{\sqrt{d}})c + \sqrt{\frac{d}{2\pi}} \exp\{-\frac{1}{2}\frac{c^2}{d}\}$$

$$D(z) = E(z^2) - E(z)^2 = \Phi(\frac{c}{\sqrt{d}})(c^2 + d) + \frac{c\sqrt{d}}{\sqrt{2\pi}} \exp\{-\frac{1}{2}\frac{c^2}{d}\} - c^2.$$

Hence we have the following equations as in the main text:

$$\begin{aligned} \mathbf{a}_{m}^{(l)} &= \Phi(\mathbf{o}_{m} \circ \mathbf{o}_{s}^{(l)^{-\frac{1}{2}}}) \circ \mathbf{o}_{m} + \frac{\sqrt{\mathbf{o}_{s}}}{\sqrt{2\pi}} \circ \exp(-\frac{\mathbf{o}_{m}^{2}}{2\mathbf{o}_{s}}) \\ \mathbf{a}_{s}^{(l)} &= \Phi(\mathbf{o}_{m} \circ \mathbf{o}_{s}^{(l)^{-\frac{1}{2}}}) \circ (\mathbf{o}_{m}^{2} + \mathbf{o}_{s}) + \frac{\mathbf{o}_{m}^{(l)} \circ \sqrt{\mathbf{o}_{s}}}{\sqrt{2\pi}} \circ \exp(-\frac{\mathbf{o}_{m}^{2}}{2\mathbf{o}_{s}}) - \mathbf{a}_{m}^{2}. \end{aligned}$$

C Mapping Function for Poisson Distributions

Since the mapping function involves Gaussian approximation to a Poisson distribution, we start with proving the connection between Gaussian distributions and Poisson distributions.

Lemma 1. Assume Y is a Poisson random variable with mean c and variance c. If $X_1, X_2, ..., X_c$ are independent Poisson random variables with mean 1, we have:

$$Y = \sum_{i=1}^{c} X_i$$

Proof. We can use the concept of moment generating functions (i.e., two distributions are identical if they have exactly the same moment generating function), which is defined as $M(t) = E(\exp(tZ))$ for a random variable Z, to prove the lemma. The moment generating function for a Poisson random variable with mean c and variance c is:

$$M_1(t) = \exp(c(\exp(t) - 1)).$$

On the other hand, the moment generating function for $\sum_{i=1}^{c} X_i$ is:

$$M_2(t) = E(\exp(t\sum_{i=1}^c X_i))$$

$$= E(\prod_{i=1}^c \exp(tX_i))$$

$$= \prod_{i=1}^c E(\exp(tX_i))$$

$$= \prod_{i=1}^c \exp(\exp(t) - 1)$$

$$= \exp(c(\exp(t) - 1))$$

$$= M_1(t),$$
(12)

where Equation (12) is due to the fact that X_1, X_2, \ldots, X_c are independent. Equation (13) is the result of using the moment generating functions of Poisson distributions. Since $\sum_{i=1}^{c} X_i$ has exactly the same moment generating function as a Poisson random variable with mean c and variance c, by definition of Y, we have:

$$Y = \sum_{i=1}^{c} X_i$$

Theorem 4. A Poisson distribution with mean c and variance c can be approximated by a Gaussian distribution $\mathcal{N}(c,c)$ if c is sufficiently large.

Proof. We first use Y to denote the random variable corresponding to the Poisson distribution with mean c and variance c. According to Lemma 1, we have $Y = \sum_{i=1}^{c} X_i$ where X_1, X_2, \dots, X_c are

independent Poisson random variables with mean 1. Hence,

$$\frac{Y-c}{\sqrt{c}} = \frac{\sum_{i=1}^{c} X_i - c}{\sqrt{c}}$$
$$= \sqrt{c} \left(\frac{1}{c} \sum_{i=1}^{c} X_i - 1\right),$$

where $\frac{1}{c}\sum_{i=1}^c X_i$ is the sample mean. By the central limit theorem, we know that if c is sufficiently large, $\sqrt{c}(\frac{1}{c}\sum_{i=1}^c X_i - 1)$ can be approximated by the Gaussian distribution $\mathcal{N}(0,1)$. Thus Y can be approximated by the Gaussian distribution $\mathcal{N}(c,c)$.

Note that although c is a nonnegative integer above, the proof can be easily generalized to the case in which c is a nonnegative real value.

During the feedforward computation of the Poisson NPN, after obtaining the mean $\mathbf{o}_m^{(l)}$ and variance $\mathbf{o}_s^{(l)}$ of the linearly transformed distribution over $\mathbf{o}^{(l)}$, we map them back to the proxy natural parameters $\mathbf{o}_c^{(l)}$. Unfortunately the mean and variance of a Poisson are the same, which is obviously not the case for $\mathbf{o}_m^{(l)}$ and $\mathbf{o}_s^{(l)}$. Here we propose to find $\mathbf{o}_c^{(l)}$ by minimizing the KL divergence of the factorized Poisson distribution $p(\mathbf{o}^{(l)}|\mathbf{o}_c^{(l)})$ and the Gaussian distribution $\mathcal{N}(\mathbf{o}_m^{(l)}, diag(\mathbf{o}_s^{(l)}))^3$.

Since the direct KL divergence involves the computation of an infinite series in the entropy term of the Poisson distribution, closed-form solutions are not available. To address the problem, we use a Gaussian distribution $\mathcal{N}(\mathbf{o}_c^{(l)}, diag(\mathbf{o}_c^{(l)}))$ as a proxy of the Poisson distribution with the mean $\mathbf{o}_c^{(l)}$ (which is justified by Theorem 4)⁴. Specifically, we aim to find a Gaussian distribution $\mathcal{N}(\mathbf{o}_c^{(l)}, diag(\mathbf{o}_c^{(l)}))$ to best approximate $\mathcal{N}(\mathbf{o}_m^{(l)}, diag(\mathbf{o}_s^{(l)}))$ and directly use $\mathbf{o}_c^{(l)}$ in the new Gaussian as the result of mapping.

For simplicity, we consider the univariate case where we aim to find a Gaussian distribution $\mathcal{N}(c,c)$ to approximate $\mathcal{N}(m,s)$. The KL divergence between $\mathcal{N}(c,c)$ and $\mathcal{N}(m,s)$

$$D_{KL}(\mathcal{N}(c,c)||\mathcal{N}(m,s)) = \frac{1}{2}(\frac{c}{s} + \frac{(c-m)^2}{s} - 1 + \log s - \log c),$$

which is convex with respect to c > 0. We set the gradient of $D_{KL}(\mathcal{N}(c,c)||\mathcal{N}(m,s))$ with respect to c as 0 and solve for c, giving

$$c = \frac{2m - 1 \pm \sqrt{(2m - 1)^2 + 8s}}{4}.$$

Since in Poisson distributions, c is always positive, there is only one solution for c:

$$c = \frac{2m - 1 + \sqrt{(2m - 1)^2 + 8s}}{4}.$$

Thus the mapping is

$$\mathbf{o}_c^{(l)} = \frac{1}{4} (2\mathbf{o}_m^{(l)} - 1 + \sqrt{(2\mathbf{o}_m^{(l)} - 1)^2 + 8\mathbf{o}_s^{(l)}}).$$

³The relationships between Poisson distributions and Gaussian distributions are described in Theorem 4. The theorem, however, cannot be directly used here since $\mathbf{o}_m^{(l)}$ and $\mathbf{o}_s^{(l)}$ are not identical. This is why we have to resort to the KL divergence.

⁴Note that for Theorem 4 to be valid, c has to be sufficiently large, which is why we do not normalize the word counts as preprocessing and why we use a large r for the activation $v(x) = r(1 - \exp(-\tau x))$.

Table 5: AUC on Three Datasets

Method	SAE	SDAE	VAE	gamma NPN	Gaussian NPN	Poisson NPN
Citeulike-a	0.915	0.917	0.929	0.938	0.951	0.956
Citeulike-t	0.891	0.920	0.922	0.936	0.940	0.934
arXiv	0.811	0.840	0.834	0.861	0.878	0.879

D AUC for Link Prediction and Different Data Splitting

In this section, we show the AUC for different models on the link prediction task. As we can see in Table 5 above, the result in AUC is consistent with that in link rank (as shown in Table 3 of the paper). NPN is able to achieve much higher AUC than SAE, SDAE, and VAE. Among different variants of NPN, the Gaussian NPN seems to perform better in datasets with fewer words like *Citeulike-t* (18.8 words per document). The Poisson NPN, as a more natural choice to model text, achieves the best performance in datasets with more words (*Citeulike-a* with 66.6 words per document and *arXiv* with 88.8 words per document).

For the link prediction task, we also try to split the data in a different way and compare the performance of different models. Specifically, we randomly select 80% of the *observed links* (rather than nodes) as the training set and use the others as the test set. The results are consistent with those for the original data-splitting method.

E Hyperparameters and Preprocessing

In this section we provide details on the hyperparameters and preprocessing of the experiments as mentioned in the paper.

E.1 Toy Regression Task

For the toy 1d regression task, we use networks with one hidden layer containing 100 neurons and ReLU activation, as in [1, 10]. For the Gaussian NPN, we use the KL divergence loss and isotropic Gaussian priors with precision 10^{-4} for the weights (and biases). The same priors are used in other experiments.

E.2 MNIST Classification

For preprocessing, following [4, 1], pixel values are normalized to the range [0, 1]. For the NPN variants, we use these hyperparameters: minibatch size 128, number of epochs 2000 (the same as BDK). For the learning rate, AdaDelta is used. Note that since NPN is dropout-compatible, we can use dropout (with nearly no additional cost) for effective regularization. The training and testing of dropout NPN are similar to those of the vanilla dropout NN.

E.3 Second-Order Representation Learning

For all models, we preprocess the BOW vectors by normalizing them into the range [0,1]. Although theoretically Poisson NPN does not need any preprocessing since Poisson distributions naturally model word counts, in practice, we find normalizing the BOW vectors will increase both stability during training and the predictive performance. For simplicity, in the Poisson NPN, r is set to 1 and $\tau=0.1$ (these two hyperparameters can be tuned to further improve performance). For the Gaussian NPN, sigmoid activation is used. The other hyperparameters of NPN are the same as in the MNIST experiments.

F Details on Variants of NPN

F.1 Gamma NPN

In gamma NPN, parameters $\mathbf{W}_c^{(l)}$, $\mathbf{W}_d^{(l)}$, $\mathbf{b}_c^{(l)}$, and $\mathbf{b}_d^{(l)}$ can be learned following Algorithm 2. Specifically, during the feedforward phase, we will compute the error E given the input $\mathbf{a}_m^{(0)} = \mathbf{x}$

Algorithm 2 Deep Nonlinear NPN

```
1: Input: The data \{(\mathbf{x}_i, \mathbf{y}_i)\}_{i=1}^N, number of iterations T, learning rate \rho_t, number of layers L.
  2: for t = 1 : T do
                 \begin{array}{l} \textbf{for } l=1:L\ \textbf{do} \\ \text{Compute } (\mathbf{o}_m^{(l)},\mathbf{o}_s^{(l)}) \text{ from } (\mathbf{a}_m^{(l-1)},\mathbf{a}_s^{(l-1)}).\ (\mathbf{o}_c^{(l)},\mathbf{o}_d^{(l)})=f^{-1}(\mathbf{o}_m^{(l)},\mathbf{o}_s^{(l)}). \end{array}
  3:
  4:
                       Compute (\mathbf{a}_m^{(l)}, \mathbf{a}_s^{(l)}) from (\mathbf{o}_c^{(l)}, \mathbf{o}_d^{(l)}).
  5:
  6:
                 end for
  7:
                 Compute the error E.
                 for l = L : 1 do

Compute \frac{\partial E}{\partial \mathbf{W}_{m}^{(l)}}, \frac{\partial E}{\partial \mathbf{W}_{s}^{(l)}}, \frac{\partial E}{\partial \mathbf{b}_{m}^{(l)}}, and \frac{\partial E}{\partial \mathbf{b}_{s}^{(l)}}. Compute \frac{\partial E}{\partial \mathbf{W}_{c}^{(l)}}, \frac{\partial E}{\partial \mathbf{W}_{d}^{(l)}}, \frac{\partial E}{\partial \mathbf{b}_{c}^{(l)}}, and \frac{\partial E}{\partial \mathbf{b}_{d}^{(l)}}.
  8:
  9:
10:
                 Update \mathbf{W}_c^{(l)}, \mathbf{W}_d^{(l)}, \mathbf{b}_c^{(l)}, and \mathbf{b}_d^{(l)} in all layers.
```

 $(\mathbf{a}_s^{(0)} = \mathbf{0})$ and the parameters $(\mathbf{W}_c^{(l)}, \mathbf{W}_d^{(l)}, \mathbf{b}_c^{(l)},$ and $\mathbf{b}_d^{(l)})$. With the mean $\mathbf{a}_m^{(l-1)}$ and variance $\mathbf{a}_s^{(l-1)}$ from the previous layer, $\mathbf{o}_m^{(l)}$ and $\mathbf{o}_s^{(l)}$ can be computed according to equations in Section 2.2 of the paper, where

$$(\mathbf{W}_{m}^{(l)}, \mathbf{W}_{s}^{(l)}) = (\mathbf{W}_{c}^{(l)} \circ \mathbf{W}_{d}^{(l)^{-1}}, \mathbf{W}_{c}^{(l)} \circ \mathbf{W}_{d}^{(l)^{-2}}), \quad (\mathbf{b}_{m}^{(l)}, \mathbf{b}_{s}^{(l)}) = (\mathbf{b}_{c}^{(l)} \circ \mathbf{b}_{d}^{(l)^{-1}}, \mathbf{b}_{c}^{(l)} \circ \mathbf{b}_{d}^{(l)^{-2}}). \quad (14)$$

After that we can get the proxy natural parameters using $(\mathbf{o}_c^{(l)}, \mathbf{o}_d^{(l)}) = (\mathbf{o}_m^{(l)} \circ \mathbf{o}_s^{(l)}^{-1}, \mathbf{o}_m^{(l)^2} \circ \mathbf{o}_s^{(l)}).$

With the proxy natural parameters for the gamma distributions over $\mathbf{o}^{(l)}$, the mean $\mathbf{a}_m^{(l)}$ and variance $\mathbf{a}_s^{(l)}$ for the nonlinearly transformed distribution over $\mathbf{a}^{(l)}$ would be obtained. As mentioned before, using traditional activation functions like $\tanh v(x) = \tanh(x)$ and $\mathrm{ReLU}\ v(x) = \max(0,x)$ could not give us closed-form solutions for the integrals. Following Theorem 2, closed-form solutions are possible with $v(x) = r(1 - \exp(-\tau x))$ (r = q and $u_i(x) = x$) where r and τ are constants. This function has a similar shape with the positive half of $v(x) = \tanh(x)$ with r as the saturation point and τ controlling the slope.

With the computation procedure for the feedforward phase, the gradients of E with respect to parameters $\mathbf{W}_c^{(l)}$, $\mathbf{W}_d^{(l)}$, $\mathbf{b}_c^{(l)}$, and $\mathbf{b}_d^{(l)}$ can be derived and used for backpropagation. Note that to ensure positive entries in the parameters we can use the function $k(x) = \log(1 + \exp(x))$ or $k(x) = \exp(x - h)$. For example, we can let $\mathbf{b}_c^{(l)} = \log(1 + \exp(\mathbf{b}_{c'}^{(l)}))$ and treat $\mathbf{b}_{c'}^{(l)}$ as parameters to learn instead of $\mathbf{b}_c^{(l)}$.

We can add the KL divergence between the learned distribution and the prior distribution on weights to the objective function to regularize gamma NPN. If we use an isotropic Gaussian prior $\mathcal{N}(0,\lambda_s^{-1})$ for each entry of the weights, we can compute the KL divergence for each entry (between Gam(c,d) and $\mathcal{N}(0,\lambda_s^{-1})$) as:

$$KL(Gam(x|c,d)||\mathcal{N}(x|0,\lambda_{s}^{-1}))$$

$$= \int Gam(x|c,d)\log Gam(x|c,d)dx - \int Gam(x|c,d)\log \mathcal{N}(x|0,\lambda_{s}^{-1})$$

$$= -\log\Gamma(c) + (c-1)\psi(c) + \log d - c + \frac{1}{2}\log(2\pi) - \frac{1}{2}\log\lambda_{s} + \frac{1}{2}\lambda_{s}\int \frac{d^{c}}{\Gamma(c)}x^{c+2-1}\exp(-dx)dx$$

$$= -\log\Gamma(c) + (c-1)\psi(c) + \log d - c + \frac{1}{2}\log(2\pi) - \frac{1}{2}\log\lambda_{s} + \frac{1}{2}\lambda_{s}\frac{\Gamma(c+2)}{\Gamma(c)}$$

$$= -\log\Gamma(c) + (c-1)\psi(c) + \log d - c + \frac{1}{2}\log(2\pi) - \frac{1}{2}\log\lambda_{s} + \frac{1}{2}\lambda_{s}c(c+1), \tag{15}$$

where $\psi(x) = \frac{d}{dx} \log \Gamma(x)$ is the digamma function.

F.2 Gaussian NPN

For details on the Bayesian nonlinear transformation, please refer to Section B.3 above. For the KL divergence between the learned distribution and the prior distribution on weights, we can compute it

as:

$$KL(\mathcal{N}(x|c,d)||\mathcal{N}(x|0,\lambda_s^{-1})) = \frac{1}{2}(\lambda_s + \lambda_s c^2 - 1 - \log \lambda_s - \log d), \tag{16}$$

As we can see, the term $-\frac{1}{2}\log d$ will help to prevent the learned variance d from collapsing to 0 (in practice we can use $\frac{1}{2}\lambda_d(d-h)^2$, where λ_d and h are hyperparameters, to approximate this term for better numerical stability) and the term $\frac{1}{2}c^2$ is equivalent to L2 regularization. Similar to BDK, we can use a mixture of Gaussians as the prior distribution.

F.3 Poisson NPN

The Poisson distribution, as another member of the exponential family, is often used to model counts (e.g., number of events happened or number of words in a document). Different from the previous distributions, it has support over nonnegative integers. The Poisson distribution takes the form $p(x|c) = \frac{c^x \exp(-c)}{x!}$ with one single natural parameter $\log c$ (we use c as the proxy natural parameter). It is this single natural parameter that makes the learning of a Poisson NPN trickier. For text modeling, assuming Poisson distributions for neurons is natural because they can model the counts of words and topics (even super topics) in documents. Here we assume a factorized Poisson distribution $p(\mathbf{o}^{(l)}|\mathbf{o}_c^{(l)}) = \prod_j p(\mathbf{o}_j^{(l)}|\mathbf{o}_{c,j}^{(l)})$ and do the same for $\mathbf{a}^{(l)}$. To ensure having positive natural parameters we use gamma distributions for the weights. Interestingly, this design of Poisson NPN can be seen as a neural analogue of some Poisson factor analysis models [26].

Following Algorithm 2, we need to compute E during the feedforward phase given the input $\mathbf{a}_m^{(0)} = \mathbf{x}$ ($\mathbf{a}_s^{(0)} = \mathbf{0}$) and the parameters ($\mathbf{W}_c^{(l)}$, $\mathbf{W}_d^{(l)}$, $\mathbf{b}_c^{(l)}$, and $\mathbf{b}_d^{(l)}$), the first step being to compute the mean $\mathbf{o}_m^{(l)}$ and variance $\mathbf{o}_s^{(l)}$. Since gamma distributions are assumed for the weights, we can compute the mean and variance of the weights as follows:

$$(\mathbf{W}_{m}^{(l)}, \mathbf{W}_{s}^{(l)}) = (\mathbf{W}_{c}^{(l)} \circ \mathbf{W}_{d}^{(l)^{-1}}, \mathbf{W}_{c}^{(l)} \circ \mathbf{W}_{d}^{(l)^{-2}}), \ (\mathbf{b}_{m}^{(l)}, \mathbf{b}_{s}^{(l)}) = (\mathbf{b}_{c}^{(l)} \circ \mathbf{b}_{d}^{(l)^{-1}}, \mathbf{b}_{c}^{(l)} \circ \mathbf{b}_{d}^{(l)^{-2}}).$$
(17)

Having computed the mean $\mathbf{o}_m^{(l)}$ and variance $\mathbf{o}_s^{(l)}$ of the linearly transformed distribution over $\mathbf{o}^{(l)}$, we map them back to the proxy natural parameters $\mathbf{o}_c^{(l)}$. Unfortunately the mean and variance of a Poisson are the same, which is obviously not the case for $\mathbf{o}_m^{(l)}$ and $\mathbf{o}_s^{(l)}$. Hence we propose to find $\mathbf{o}_c^{(l)}$ by minimizing the KL divergence of the factorized Poisson distribution $p(\mathbf{o}^{(l)}|\mathbf{o}_c^{(l)})$ and the Gaussian distribution $\mathcal{N}(\mathbf{o}_m^{(l)}, diag(\mathbf{o}_s^{(l)}))$, resulting in the mapping (see Section C for proofs and justifications):

$$\mathbf{o}_{c}^{(l)} = \frac{1}{4} (2\mathbf{o}_{m}^{(l)} - 1 + \sqrt{(2\mathbf{o}_{m}^{(l)} - 1)^{2} + 8\mathbf{o}_{s}^{(l)}}). \tag{18}$$

After finding $\mathbf{o}_c^{(l)}$, the next step in Algorithm 2 is to get the mean $\mathbf{a}_m^{(l)}$ and variance $\mathbf{a}_s^{(l)}$ of the nonlinearly transformed distribution. As is the case for gamma NPN, traditional activation functions will not give us closed-form solutions. Fortunately, the activation $v(x) = r(1 - \exp(-\tau x))$ also works for Poisson NPN. Specifically,

$$\mathbf{a}_m = r \sum_{x=0}^{+\infty} \frac{\mathbf{o}_c^x \exp(-\mathbf{o}_c)}{x!} (1 - \exp(-\tau x)) = r (1 - \exp((\exp(-\tau) - 1)\mathbf{o}_c)),$$

where the superscript (l) is dropped. Similarly, we have

$$\mathbf{a}_s = r^2(\exp((\exp(-2\tau) - 1)\mathbf{o}_c) - \exp(2(\exp(-\tau) - 1)\mathbf{o}_c)).$$

Full derivation is provided in Section B.2.

Once we go through L layers to get the proxy natural parameters $\mathbf{o}_c^{(L)}$ for the distribution over $\mathbf{o}^{(L)}$, the error E can be computed as the negative log-likelihood. Assuming that the target output \mathbf{y} has nonnegative integers as entries,

$$E = -\mathbf{1}^{T}(\mathbf{y} \circ \log \mathbf{o}_{c}^{(L)} - \mathbf{o}_{c}^{(L)} - \log(\mathbf{y}!)).$$

For y with real-valued entries, the L2 loss could be used as the error E. Note that if we use the normalized BOW as the target output, the same error E can be used as the Gaussian NPN. Besides this loss term, we can add the KL divergence term in Equation (15) to regularize Poisson NPN.

During backpropagation, the gradients are computed to update the parameters $\mathbf{W}_c^{(l)}$, $\mathbf{W}_d^{(l)}$, $\mathbf{b}_c^{(l)}$, and $\mathbf{b}_d^{(l)}$. Interestingly, since $\mathbf{o}_c^{(l)}$ is guaranteed to be nonnegative, the model still works even if we directly use $\mathbf{W}_m^{(l)}$ and $\mathbf{W}_s^{(l)}$ as parameters, though the resulting models are not exactly the same. In the experiments, we use this Poisson NPN for a Bayesian autoencoder and feed the extracted second-order representations into a Bayesian LR algorithm for link prediction.

G Derivation of Gradients

In this section we list the gradients used in backpropagation to update the NPN parameters.

G.1 Gamma NPN

In the following we assume an activation function of $v(x) = r(1 - \exp(-\tau x))$ and use $\psi(x) = \frac{d}{dx} \log \Gamma(x)$ to denote the *digamma* function. E is the error we want to minimize. $E \to \mathbf{o}^{(L)}$:

$$\frac{\partial E}{\partial \mathbf{o}_{c}^{(L)}} = \psi(\mathbf{o}_{c}^{(L)}) - \log \mathbf{o}_{d}^{(L)} - \log \mathbf{y}$$
$$\frac{\partial E}{\partial \mathbf{o}_{d}^{(L)}} = -\frac{\mathbf{o}_{c}^{(L)}}{\mathbf{o}_{d}^{(L)}} + \mathbf{y}.$$

 $\mathbf{o}^{(l)} \to \mathbf{a}^{(l-1)}$:

$$\begin{split} &\frac{\partial E}{\partial \mathbf{a}_{m}^{(l-1)}} = \frac{\partial E}{\partial \mathbf{o}_{m}^{(l)}} \mathbf{W}_{m}^{(l)^{T}} + (\frac{\partial E}{\partial \mathbf{o}_{s}^{(l)}} \mathbf{W}_{s}^{(l)^{T}}) \circ 2\mathbf{a}_{m}^{(l-1)} \\ &\frac{\partial E}{\partial \mathbf{a}_{s}^{(l-1)}} = \frac{\partial E}{\partial \mathbf{o}_{s}^{(l)}} \mathbf{W}_{s}^{(l)^{T}} + \frac{\partial E}{\partial \mathbf{o}_{s}^{(l)}} (\mathbf{W}_{m}^{(l)} \circ \mathbf{W}_{m}^{(l)})^{T} \end{split}$$

 $\mathbf{a}^{(l)} \rightarrow \mathbf{o}^{(l)}$:

$$\begin{split} \frac{\partial E}{\partial \mathbf{o}_c^{(l)}} &= \frac{\partial E}{\partial \mathbf{a}_m^{(l)}} \circ (-r(\frac{\mathbf{o}_d^{(l)}}{\mathbf{o}_d^{(l)} + \tau})^{\mathbf{o}_c^{(l)}} \circ \log(\frac{\mathbf{o}_d^{(l)}}{\mathbf{o}_d^{(l)} + \tau})) \\ &+ r^2 \frac{\partial E}{\partial \mathbf{a}_s^{(l)}} ((\frac{\mathbf{o}_d^{(l)}}{\mathbf{o}_d^{(l)} + 2\tau})^{\mathbf{o}_c^{(l)}} \circ \log(\frac{\mathbf{o}_d^{(l)}}{\mathbf{o}_d^{(l)} + 2\tau}) - 2(\frac{\mathbf{o}_d^{(l)}}{\mathbf{o}_d^{(l)} + 2\tau})^{2\mathbf{o}_c^{(l)}} \circ \log(\frac{\mathbf{o}_d^{(l)}}{\mathbf{o}_d^{(l)} + 2\tau})) \\ \frac{\partial E}{\partial \mathbf{o}_c^{(l)}} &= \frac{\partial E}{\partial \mathbf{a}_m^{(l)}} \circ (-r\mathbf{o}_c^{(l)} \circ (\frac{\mathbf{o}_d^{(l)}}{\mathbf{o}_d^{(l)} + \tau})^{\mathbf{o}_c^{(l)} - 1} \circ \frac{\tau}{(\mathbf{o}_d^{(l)} + \tau)^2}) \\ &+ r^2 \frac{\partial E}{\partial \mathbf{a}_s^{(l)}} \circ (\mathbf{o}_c^{(l)} \circ (\frac{\mathbf{o}_d^{(l)}}{\mathbf{o}_d^{(l)} + 2\tau})^{\mathbf{o}_c^{(l)} - 1} \circ \frac{2\tau}{(\mathbf{o}_d^{(l)} + 2\tau)^2} \\ &- 2\mathbf{o}_c^{(l)} \circ (\frac{\mathbf{o}_d^{(l)}}{\mathbf{o}_d^{(l)} + \tau})^{2\mathbf{o}_c^{(l)} - 1} \circ \frac{\tau}{(\mathbf{o}_d^{(l)} + \tau)^2}). \end{split}$$

$$\mathbf{o}^{(l)} \to \mathbf{W}^{(l)}, \mathbf{o}^{(l)} \to \mathbf{b}^{(l)}$$
:

The gradients with respect to the mean-variance pairs:

$$\begin{split} &\frac{\partial E}{\partial \mathbf{W}_{m}^{(l)}} = \mathbf{a}_{m}^{(l-1)^{T}} \frac{\partial E}{\partial \mathbf{o}_{m}^{(l)}} + (\mathbf{a}_{s}^{(l-1)^{T}} \frac{\partial E}{\partial \mathbf{o}_{s}^{(l)}}) \circ 2\mathbf{W}_{m}^{(l)} \\ &\frac{\partial E}{\partial \mathbf{W}_{s}^{(l)}} = \mathbf{a}_{s}^{(l-1)^{T}} \frac{\partial E}{\partial \mathbf{o}_{s}^{(l)}} + (\mathbf{a}_{m}^{(l-1)} \circ \mathbf{a}_{m}^{(l-1)})^{T} \frac{\partial E}{\partial \mathbf{o}_{s}^{(l)}} \\ &\frac{\partial E}{\partial \mathbf{b}_{m}^{(l)}} = \frac{\partial E}{\partial \mathbf{o}_{m}^{(l)}} \\ &\frac{\partial E}{\partial \mathbf{b}_{s}^{(l)}} = \frac{\partial E}{\partial \mathbf{o}_{s}^{(l)}} \end{split}$$

The gradients with respect to the proxy natural parameters:

$$\begin{split} \frac{\partial E}{\partial \mathbf{W}_{c}^{(l)}} &= \frac{\partial E}{\partial \mathbf{W}_{m}^{(l)}} \circ \frac{1}{\mathbf{W}_{d}^{(l)}} + \frac{\partial E}{\partial \mathbf{W}_{s}^{(l)}} \circ \frac{1}{\mathbf{W}_{d}^{(l)^{2}}} \\ \frac{\partial E}{\partial \mathbf{W}_{d}^{(l)}} &= -\frac{\partial E}{\partial \mathbf{W}_{m}^{(l)}} \circ \frac{\mathbf{W}_{c}^{(l)}}{\mathbf{W}_{d}^{(l)^{2}}} - 2\frac{\partial E}{\partial \mathbf{W}_{s}^{(l)}} \circ \frac{\mathbf{W}_{c}^{(l)}}{\mathbf{W}_{d}^{(l)^{3}}} \\ \frac{\partial E}{\partial \mathbf{b}_{c}^{(l)}} &= \frac{\partial E}{\partial \mathbf{b}_{m}^{(l)}} \circ \frac{1}{\mathbf{b}_{d}^{(l)}} + \frac{\partial E}{\partial \mathbf{b}_{s}^{(l)}} \circ \frac{1}{\mathbf{b}_{d}^{(l)^{2}}} \\ \frac{\partial E}{\partial \mathbf{b}_{d}^{(l)}} &= -\frac{\partial E}{\partial \mathbf{b}_{m}^{(l)}} \circ \frac{\mathbf{b}_{c}^{(l)}}{\mathbf{b}_{d}^{(l)^{2}}} - 2\frac{\partial E}{\partial \mathbf{b}_{s}^{(l)}} \circ \frac{\mathbf{b}_{c}^{(l)}}{\mathbf{b}_{d}^{(l)^{3}}} \end{split}$$

G.2 Gaussian NPN

In the following we assume the sigmoid activation function and use cross-entropy loss. Other activation functions and loss could be derived similarly. For the equations below, $\alpha = 4 - 2\sqrt{2}$, $\beta = -\log(\sqrt{2}+1)$, $\zeta^2 = \frac{\pi}{8}$, and $\kappa(x) = (1+\zeta^2x)^{-\frac{1}{2}}$. $E \to \mathbf{o}^{(L)}$:

$$\begin{split} \frac{\partial E}{\partial \mathbf{o}_m^{(L)}} &= (\sigma(\kappa(\mathbf{o}_s^{(L)}) \circ \mathbf{o}_m^{(L)}) - \mathbf{y}) \circ \kappa(\mathbf{o}_s^{(L)}) \\ \frac{\partial E}{\partial \mathbf{o}_s^{(L)}} &= (\sigma(\kappa(\mathbf{o}_s^{(L)}) \circ \mathbf{o}_m^{(L)}) - \mathbf{y}) \circ \mathbf{o}_m^{(L)} \circ (-\frac{\pi}{16}(1 + \pi \mathbf{o}_s^{(L)}/8)^{-3/2}). \end{split}$$

$$\mathbf{o}^{(l)} \rightarrow \mathbf{a}^{(l-1)}$$
:

$$\begin{split} &\frac{\partial E}{\partial \mathbf{a}_{m}^{(l-1)}} = \frac{\partial E}{\partial \mathbf{o}_{m}^{(l)}} \mathbf{W}_{m}^{(l)^{T}} + \big(\frac{\partial E}{\partial \mathbf{o}_{s}^{(l)}} \mathbf{W}_{s}^{(l)^{T}}\big) \circ 2\mathbf{a}_{m}^{(l-1)} \\ &\frac{\partial E}{\partial \mathbf{a}_{s}^{(l-1)}} = \frac{\partial E}{\partial \mathbf{o}_{s}^{(l)}} \mathbf{W}_{s}^{(l)^{T}} + \frac{\partial E}{\partial \mathbf{o}_{s}^{(l)}} \big(\mathbf{W}_{m}^{(l)} \circ \mathbf{W}_{m}^{(l)}\big)^{T}. \end{split}$$

$$\begin{split} \mathbf{a}^{(l)} &\rightarrow \mathbf{o}^{(l)} \colon \\ \frac{\partial E}{\partial \mathbf{o}_{m}^{(l)}} &= \frac{\partial E}{\partial \mathbf{a}_{m}^{(l)}} \circ dsigmoid(\kappa(\mathbf{o}_{s}^{(l)}) \circ \mathbf{o}_{m}^{(l)}) \circ \kappa(\mathbf{o}_{s}^{(l)}) \\ &+ \alpha \frac{\partial E}{\partial \mathbf{a}_{s}^{(l)}} \circ dsigmoid(\frac{\alpha(\mathbf{o}_{m}^{(l)} + \beta)}{(1 + \zeta^{2}\alpha^{2}\mathbf{o}_{s}^{(l)})^{1/2}}) \circ (1 + \zeta^{2}\alpha^{2}\mathbf{o}_{s}^{(l)})^{-1/2} \\ &- 2\mathbf{a}_{m}^{(l)} \circ \frac{\partial E}{\partial \mathbf{a}_{s}^{(l)}} \circ dsigmoid(\kappa(\mathbf{o}_{s}^{(l)}) \circ \mathbf{o}_{m}^{(l)}) \circ \kappa(\mathbf{o}_{s}^{(l)}) \\ \frac{\partial E}{\partial \mathbf{o}_{s}^{(l)}} &= \frac{\partial E}{\partial \mathbf{a}_{m}^{(l)}} \circ dsigmoid(\kappa(\mathbf{o}_{s}^{(l)}) \circ \mathbf{o}_{m}^{(l)}) \circ \mathbf{o}_{m}^{(l)} \circ (-\frac{1}{2}\zeta^{2}(1 + \zeta^{2}\mathbf{o}_{s}^{(l)})^{-3/2}) \\ &+ \frac{\partial E}{\partial \mathbf{a}_{s}^{(l)}} \circ dsigmoid(\frac{\alpha(\mathbf{o}_{m}^{(l)} + \beta)}{(1 + \zeta^{2}\alpha^{2}\mathbf{o}_{s}^{(l)})^{1/2}}) \circ (\alpha(\mathbf{o}_{m}^{(l)} + \beta)) \circ (-\frac{1}{2}\zeta^{2}\alpha^{2}(1 + \zeta^{2}\alpha^{2}\mathbf{o}_{s}^{(l)})^{-3/2}) \\ &- 2\mathbf{a}_{m}^{(l)} \circ \frac{\partial E}{\partial \mathbf{a}_{s}^{(l)}} \circ dsigmoid(\kappa(\mathbf{o}_{s}^{(l)}) \circ \mathbf{o}_{m}^{(l)}) \circ \mathbf{o}_{m}^{(l)}) \circ \mathbf{o}_{m}^{(l)} \circ (-\frac{1}{2}\zeta^{2}(1 + \zeta^{2}\mathbf{o}_{s}^{(l)})^{-3/2}), \end{split}$$

where dsigmoid(x) is the gradient of $\sigma(x)$.

$$\mathbf{o}^{(l)} \to \mathbf{W}^{(l)}, \mathbf{o}^{(l)} \to \mathbf{b}^{(l)}$$
:

$$\begin{split} \frac{\partial E}{\partial \mathbf{W}_{c}^{(l)}} &= \mathbf{a}_{m}^{(l-1)^{T}} \frac{\partial E}{\partial \mathbf{o}_{m}^{(l)}} + (\mathbf{a}_{s}^{(l-1)^{T}} \frac{\partial E}{\partial \mathbf{o}_{s}^{(l)}}) \circ 2\mathbf{W}_{c}^{(l)} \\ \frac{\partial E}{\partial \mathbf{W}_{d}^{(l)}} &= \mathbf{a}_{s}^{(l-1)^{T}} \frac{\partial E}{\partial \mathbf{o}_{s}^{(l)}} + (\mathbf{a}_{m}^{(l-1)} \circ \mathbf{a}_{m}^{(l-1)})^{T} \frac{\partial E}{\partial \mathbf{o}_{s}^{(l)}} \\ \frac{\partial E}{\partial \mathbf{b}_{c}^{(l)}} &= \frac{\partial E}{\partial \mathbf{o}_{m}^{(l)}} \\ \frac{\partial E}{\partial \mathbf{b}_{d}^{(l)}} &= \frac{\partial E}{\partial \mathbf{o}_{s}^{(l)}} \end{split}$$

Note that we directly use the mean and variance as proxy natural parameters here.

G.3 Poisson NPN

In the following we assume the activation function $v(x) = r(1 - \exp(\tau x))$ and use Poisson regression loss $E = \mathbf{1}^T(\mathbf{y} \circ \log \mathbf{o}_c^{(L)} - \mathbf{o}_c^{(L)} - \log(\mathbf{y}!))$ (the target output \mathbf{y} is a vector with nonnegative integer entries). Gamma distributions are used on weights.

$$E \to \mathbf{o}_c^{(L)}$$
:

$$\frac{\partial E}{\partial \mathbf{o}_c^{(L)}} = \frac{\mathbf{y}}{\mathbf{o}_c^{(L)}} - 1.$$

$$\mathbf{o}_c^{(l)}
ightarrow \mathbf{o}_m^{(l)}, \mathbf{o}_c^{(l)}
ightarrow \mathbf{o}_s^{(l)}$$
:

$$\frac{\partial E}{\partial \mathbf{o}_{m}^{(l)}} = \frac{\partial E}{\mathbf{o}_{c}^{(l)}} \circ (\frac{1}{2} + \frac{1}{2}((2\mathbf{o}_{m}^{(l)} - 1)^{2} + 8\mathbf{o}_{s}^{(l)})^{-\frac{1}{2}} \circ (2\mathbf{o}_{m}^{(l)} - 1))$$
$$\frac{\partial E}{\partial \mathbf{o}_{c}^{(l)}} = \frac{\partial E}{\mathbf{o}_{c}^{(l)}} \circ ((2\mathbf{o}_{m}^{(l)} - 1)^{2} + 8\mathbf{o}_{s}^{(l)})^{-\frac{1}{2}}.$$

$$\mathbf{o}^{(l)} \to \mathbf{a}^{(l-1)}$$
:

$$\begin{split} &\frac{\partial E}{\partial \mathbf{a}_{m}^{(l-1)}} = \frac{\partial E}{\partial \mathbf{o}_{m}^{(l)}} \mathbf{W}_{m}^{(l)^{T}} + (\frac{\partial E}{\partial \mathbf{o}_{s}^{(l)}} \mathbf{W}_{s}^{(l)^{T}}) \circ 2\mathbf{a}_{m}^{(l-1)} \\ &\frac{\partial E}{\partial \mathbf{a}_{s}^{(l-1)}} = \frac{\partial E}{\partial \mathbf{o}_{s}^{(l)}} \mathbf{W}_{s}^{(l)^{T}} + \frac{\partial E}{\partial \mathbf{o}_{s}^{(l)}} (\mathbf{W}_{m}^{(l)} \circ \mathbf{W}_{m}^{(l)})^{T}. \end{split}$$

$$\mathbf{a}^{(l)} \to \mathbf{o}_c^{(l)}$$
:

$$\frac{\partial E}{\partial \mathbf{o}_c^{(l)}} = -r(\exp(-\tau) - 1) \frac{\partial E}{\partial \mathbf{a}_m^{(l)}} \circ \exp((\exp(-\tau) - 1) \mathbf{o}_c^{(l)})
+ r^2 \frac{\partial E}{\partial \mathbf{a}_s^{(l)}} \circ ((\exp(-2\tau) - 1) \exp((\exp(-2\tau) - 1) \mathbf{o}_c^{(l)})
- 2(\exp(-\tau) - 1) \exp(2(\exp(-\tau) - 1) \mathbf{o}_c^{(l)}))$$

$$\mathbf{o}^{(l)} \to \mathbf{W}^{(l)}, \mathbf{o}^{(l)} \to \mathbf{b}^{(l)}$$
:

The gradients with respect to the mean-variance pairs:

$$\begin{split} \frac{\partial E}{\partial \mathbf{W}_{m}^{(l)}} &= \mathbf{a}_{m}^{(l-1)^{T}} \frac{\partial E}{\partial \mathbf{o}_{m}^{(l)}} + (\mathbf{a}_{s}^{(l-1)^{T}} \frac{\partial E}{\partial \mathbf{o}_{s}^{(l)}}) \circ 2\mathbf{W}_{m}^{(l)} \\ \frac{\partial E}{\partial \mathbf{W}_{s}^{(l)}} &= \mathbf{a}_{s}^{(l-1)^{T}} \frac{\partial E}{\partial \mathbf{o}_{s}^{(l)}} + (\mathbf{a}_{m}^{(l-1)} \circ \mathbf{a}_{m}^{(l-1)})^{T} \frac{\partial E}{\partial \mathbf{o}_{s}^{(l)}} \\ \frac{\partial E}{\partial \mathbf{b}_{m}^{(l)}} &= \frac{\partial E}{\partial \mathbf{o}_{m}^{(l)}} \\ \frac{\partial E}{\partial \mathbf{b}_{s}^{(l)}} &= \frac{\partial E}{\partial \mathbf{o}_{s}^{(l)}} \end{split}$$

The gradients with respect to the proxy natural parameters:

$$\begin{split} \frac{\partial E}{\partial \mathbf{W}_{c}^{(l)}} &= \frac{\partial E}{\partial \mathbf{W}_{m}^{(l)}} \circ \frac{1}{\mathbf{W}_{d}^{(l)}} + \frac{\partial E}{\partial \mathbf{W}_{s}^{(l)}} \circ \frac{1}{\mathbf{W}_{d}^{(l)^{2}}} \\ \frac{\partial E}{\partial \mathbf{W}_{d}^{(l)}} &= -\frac{\partial E}{\partial \mathbf{W}_{m}^{(l)}} \circ \frac{\mathbf{W}_{c}^{(l)}}{\mathbf{W}_{d}^{(l)^{2}}} - 2\frac{\partial E}{\partial \mathbf{W}_{s}^{(l)}} \circ \frac{\mathbf{W}_{c}^{(l)}}{\mathbf{W}_{d}^{(l)^{3}}} \\ \frac{\partial E}{\partial \mathbf{b}_{c}^{(l)}} &= \frac{\partial E}{\partial \mathbf{b}_{m}^{(l)}} \circ \frac{1}{\mathbf{b}_{d}^{(l)}} + \frac{\partial E}{\partial \mathbf{b}_{s}^{(l)}} \circ \frac{1}{\mathbf{b}_{d}^{(l)^{2}}} \\ \frac{\partial E}{\partial \mathbf{b}_{d}^{(l)}} &= -\frac{\partial E}{\partial \mathbf{b}_{m}^{(l)}} \circ \frac{\mathbf{b}_{c}^{(l)}}{\mathbf{b}_{d}^{(l)^{2}}} - 2\frac{\partial E}{\partial \mathbf{b}_{s}^{(l)}} \circ \frac{\mathbf{b}_{c}^{(l)}}{\mathbf{b}_{d}^{(l)^{3}}} \end{split}$$

References

- [1] A. K. Balan, V. Rathod, K. P. Murphy, and M. Welling. Bayesian dark knowledge. In NIPS, 2015.
- [2] F. Bastien, P. Lamblin, R. Pascanu, J. Bergstra, I. J. Goodfellow, A. Bergeron, N. Bouchard, and Y. Bengio. Theano: new features and speed improvements. Deep Learning and Unsupervised Feature Learning NIPS 2012 Workshop, 2012.
- [3] C. M. Bishop. Pattern Recognition and Machine Learning. Springer-Verlag New York, Inc., Secaucus, NJ, USA, 2006.
- [4] C. Blundell, J. Cornebise, K. Kavukcuoglu, and D. Wierstra. Weight uncertainty in neural network. In ICML, 2015.
- [5] T. Chen, M. Li, Y. Li, M. Lin, N. Wang, M. Wang, T. Xiao, B. Xu, C. Zhang, and Z. Zhang. Mxnet: A flexible and efficient machine learning library for heterogeneous distributed systems. *CoRR*, abs/1512.01274, 2015.
- [6] C. E. Clark. The greatest of a finite set of random variables. *Operations Research*, 9(2):145–162, 1961.
- [7] I. Goodfellow, Y. Bengio, and A. Courville. Deep Learning. Book in preparation for MIT Press, 2016.
- [8] A. Graves. Practical variational inference for neural networks. In NIPS, 2011.
- [9] R. Henao, Z. Gan, J. Lu, and L. Carin. Deep poisson factor modeling. In NIPS, 2015.
- [10] J. M. Hernández-Lobato and R. Adams. Probabilistic backpropagation for scalable learning of Bayesian neural networks. In *ICML*, 2015.

- [11] G. E. Hinton and D. Van Camp. Keeping the neural networks simple by minimizing the description length of the weights. In *COLT*, 1993.
- [12] A. Karpathy and F. Li. Deep visual-semantic alignments for generating image descriptions. In CVPR, 2015.
- [13] D. P. Kingma and M. Welling. Auto-encoding variational Bayes. CoRR, abs/1312.6114, 2013.
- [14] D. D. Lee and H. S. Seung. Algorithms for non-negative matrix factorization. In NIPS, 2001.
- [15] J. Leskovec and A. Krevl. SNAP Datasets: Stanford large network dataset collection. http://snap.stanford.edu/data, June 2014.
- [16] J. MacKay David. A practical Bayesian framework for backprop networks. Neural computation, 1992.
- [17] R. M. Neal. Learning stochastic feedforward networks. Department of Computer Science, University of Toronto, 1990.
- [18] R. M. Neal. Bayesian learning for neural networks. PhD thesis, University of Toronto, 1995.
- [19] R. Ranganath, L. Tang, L. Charlin, and D. M. Blei. Deep exponential families. In AISTATS, 2015.
- [20] R. Salakhutdinov and G. E. Hinton. Semantic hashing. Int. J. Approx. Reasoning, 50(7):969–978, 2009.
- [21] P. Vincent, H. Larochelle, I. Lajoie, Y. Bengio, and P.-A. Manzagol. Stacked denoising autoencoders: Learning useful representations in a deep network with a local denoising criterion. *JMLR*, 11:3371–3408, 2010.
- [22] C. Wang and D. M. Blei. Collaborative topic modeling for recommending scientific articles. In KDD, 2011.
- [23] H. Wang, B. Chen, and W.-J. Li. Collaborative topic regression with social regularization for tag recommendation. In *IJCAI*, 2013.
- [24] H. Wang, N. Wang, and D. Yeung. Collaborative deep learning for recommender systems. In KDD, 2015.
- [25] H. Wang and D. Yeung. Towards Bayesian deep learning: A framework and some existing methods. *TKDE*, 2016, to appear.
- [26] M. Zhou, L. Hannah, D. B. Dunson, and L. Carin. Beta-negative binomial process and poisson factor analysis. In AISTATS, 2012.