#### **Biquasiles and Dual Graph Diagrams**

Deanna Needell \* Sam Nelson<sup>†</sup>

#### Abstract

We introduce *dual graph diagrams* representing oriented knots and links. We use these combinatorial structures to define corresponding algebraic structures we call *biquasiles* whose axioms are motivated by dual graph Reidemeister moves, generalizing the Dehn presentation of the knot group analogously to the way quandles and biquandles generalize the Wirtinger presentation. We use these structures to define invariants of oriented knots and links and provide examples.

KEYWORDS: biquasiles, dual graph diagrams, checkerboard graphs 2010 MSC: 57M27, 57M25

#### 1 Introduction

The checkerboard colorings of a planar knot complement have long been used in knot theory, going back to papers such as [6]. From the undecorated checkerboard graph, one can reconstruct an unoriented alternating knot or link up to mirror image. In [5], signs are added to edges, enabling reconstruction of not necessarily alternating unoriented knots and links. In this paper, we introduce *dual graph diagrams* for oriented knots and links, a type of diagram using both of the (mutually dual) checkerboard graphs decorated with some edges having signs and others having directions, enabling recovery of arbitrary oriented knots and links. A similar graph without decorations was used in the study of the dimer model of the Alexander and twisted Alexander polynomials in [1].

Analogously to the construction of quandles and biquandles from a coloring scheme for arcs and semiarcs in oriented knot and link diagrams [3], we introduce a coloring scheme for vertices in a dual graph diagram. This coloring scheme motivates a new algebraic structure known as a *biquasile* with axioms determined by the dual graph Reidemeister moves. More precisely, the biquasile axioms are chosen so that biquasile colorings of dual graph diagrams are preserved faithfully by Reidemeister moves. This enables us to define biquasile counting invariants of knots and links and allows the introduction of enhancements of these invariants.

The paper is organized as follows. In Section 3 we introduce dual graph diagrams and the dual graph Reidemeister moves, as well as the reconstruction algorithm; a generic dual graph diagram presents a type of directed bivalent spatial graph, sometimes known as a magnetic graph [4, 7, 8]. We introduce a geometric-style oriented link invariant defined from the dual graph representation, the dual graph component number, and show that this invariant is bounded above by the braid index. In Section 4 we introduce biquasiles, deriving the biquasile axioms from the dual graph diagram Reidemeister moves and introduce biquasile counting invariants for oriented knots and links. We provide several examples illustrating the computation of the invariant and collecting results. In Section 5 we turn our focus to the case of Alexander biquasiles, a type of biquasile structure defined on modules over the three-variable Laurent polynomial ring  $L = \mathbb{Z}[d^{\pm 1}, s^{\pm 1}, n^{\pm 1}]$ . We conclude in Section 6 with some questions for future research.

<sup>\*</sup>Email: dneedell@cmc.edu. Partially supported by the Alfred P. Sloan Foundation and NSF CAREER #1348721.

<sup>&</sup>lt;sup>†</sup>Email: Sam.Nelson@cmc.edu. Partially supported by Simons Foundation collaboration grant #316709.

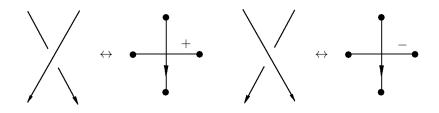
# 2 Acknowledgements

The authors would like to thank the referee for helpful comments and Jieon Kim and Philipp Korablev for catching mistakes in the first version of this paper.

### 3 Dual graph diagrams

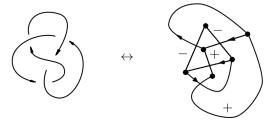
We begin with a definition.

**Definition 1.** Let *D* be an oriented knot or link diagram. The *dual graph diagram G* associated to *D* has a vertex associated to each region of the planar knot complement and edges joining vertices whose regions are opposite at crossings. The edges are given directions or +/- signs as pictured:

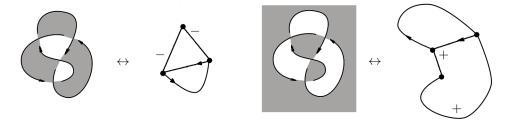


Conversely, given a pair  $G \cup G'$  of dual planar graphs (i.e., such that each region of  $S^2 \setminus G$  contains a unique vertex of G' with adjacent regions in  $S^2 \setminus G$  corresponding to adjacent vertices in G'),  $G \cup G'$  becomes a dual graph diagram when we assign either a direction or + or - sign to each edge such that each pair of crossed edges has one signed edge and one directed edge.

**Example 1.** The oriented knot diagram below has the corresponding dual graph diagram below.

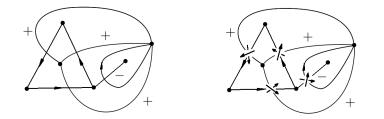


We can understand the dual graph diagram as the result of superimposing the two checkerboard graphs associated to the knot or link diagram and decorating the edges to indicate orientation and crossing information.

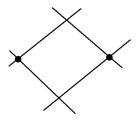


A natural question is which dual graph diagrams present oriented knots or links. Let us consider the reconstruction algorithm for obtaining the original oriented knot or link diagram from its dual graph diagram.

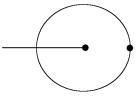
First, we note that each crossing of edges in the dual graph represents a crossing in the original link diagram, so we can start by putting a crossing at each edge-crossing with crossing information as determined by the direction and sign decorations carried by the edges:



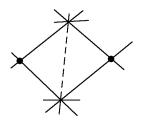
We then observe that a dual graph diagram tiles the sphere  $S^2$  with quadrilaterals with two corners given by vertices and two corners given by edge crossings as depicted:



Some such quadrilaterals may be degenerate, with boundary formed by a leaf and a loop:

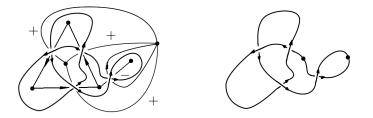


Within each quadrilateral there is a unique path (up to planar isotopy) connecting the ends of the crossings; drawing these paths completes the diagram:



We note that for some dual graph diagrams, the orientations at the ends of a strand may disagree; in these cases, we can include bivalent vertices in the interior of such an arc, obtaining a bivalent spatial graph with

source-sink orientations; such diagrams are known as magnetic graphs in [4]:

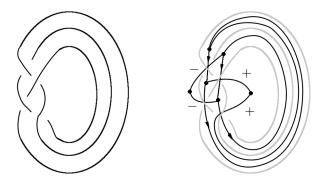


We have the following:

**Proposition 1.** Every oriented knot or link has a dual graph diagram with directed edges consisting of disjoint cycles.

*Proof.* Simply put the knot or link diagram L in closed braid form; the dual graph diagram then consists of n disjoint directed cycles (where the braid being closed to form L has n + 1 strands) running vertically between the strands of the braid overlaid by locally horizontal signed edges.

**Example 2.** The figure eight knot  $4_1$  has closed braid presentation with corresponding dual graph diagram as depicted:



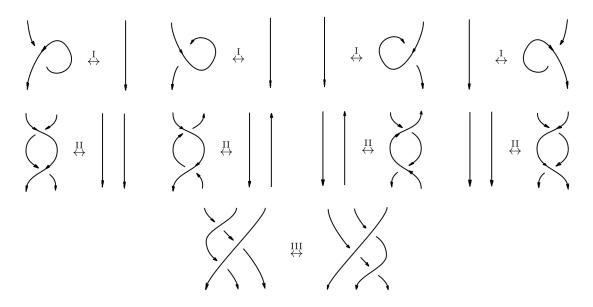
**Definition 2.** The dual graph component number of a knot or link L is the minimal number of components in the directed subgraph of a dual graph diagram D representing L, i.e. the graph obtained from D by deleting the signed edges, taken over the set of all dual graph diagrams D representing L.

In light of the proof of Proposition 1, we have the following easy observation:

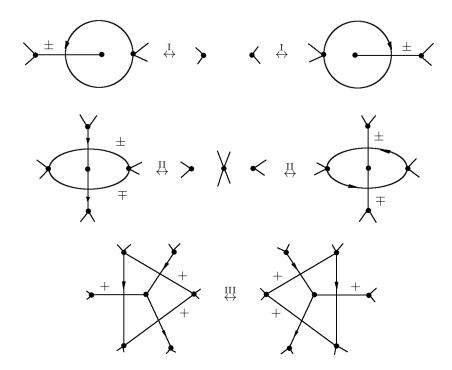
**Proposition 2.** The dual graph component number of an oriented link is bounded above by the braid index.

Recall that two oriented knot or link diagrams represent ambient isotopic knots or links if and only if

they are related by a sequence of *oriented Reidemeister moves*:



Translating these Reidemeister moves into dual-graph format, we obtain the following moves:



Note that while dual graph Reidemeister moves do allow local vertex-introducing and vertex-removing moves, they do not allow strands of the knot or link to move past bivalent vertices; thus, the larger category of dual graph diagrams modulo dual graph Reidemeister moves is a slightly different category from the usual case of directed bivalent spatial graphs. In particular, classical knots and links form Reidemeister equivalence classes of the subset of dual graph diagrams whose reconstructions do not require bivalent vertices, with moves restricted to forbid local orientation-reversing moves.

## 4 **Biquasiles**

Let X be a set. We would like to define an algebraic structure on X with operations and axioms motivated by the Reidemeister moves on dual graph diagrams in order to define knot and link invariants. Let us impose on X two binary operations,  $*: X \times X \to X$  and  $\cdot: X \times X \to X$  each defining a quasigroup structure on X, i.e., such that each operation has both a right and left inverse operation (not necessarily equal), which we will denote respectively by  $/*, /, \setminus^*$  and  $\setminus$ . More precisely, we have the following definition:

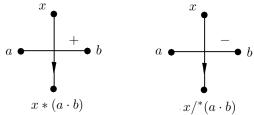
**Definition 3.** Let X be a set with binary operations  $*, \cdot, \setminus^*, /^*, \setminus, / : X \times X \to X$  satisfying

$$y \langle (y * x) = x = (x * y)/*y y \langle (y \cdot x) = x = (x \cdot y)/y.$$

Then we say X is a *biquasile* if for all  $a, b, x, y \in X$  we have

$$\begin{array}{lll} a * (x \cdot [y * (a \cdot b)]) &= & (a * [x \cdot y]) * (x \cdot [y * ([a * (x \cdot y)] \cdot b)]) & (i) \\ y * ([a * (x \cdot y)] \cdot b) &= & (y * [a \cdot b]) * ([a * (x \cdot [y * (a \cdot b)])] \cdot b) & (ii). \end{array}$$

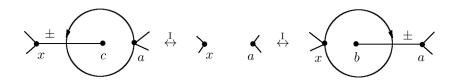
We will interpret these operations as the following vertex coloring rules at crossings in a dual graph diagram:



**Definition 4.** Let X be a biquasile and D a dual graph diagram. Then any assignment of elements of X to the vertices of D satisfying the conditions above is an X-coloring of D.

We want to establish axioms for our algebraic structure to ensure that for each valid coloring on one side of the move, there is a unique valid coloring on the other side.

Consider the two Reidemeister I moves involving positively signed crossings:



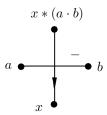
The condition we need is that for all  $x, a \in X$  there exist unique elements  $b, c \in X$  such that

$$a = a * (x \cdot c)$$
  
$$x = x * (b \cdot a).$$

That is, we must be able to solve the equations  $a = a * (x \cdot c)$  and  $x = x * (b \cdot a)$  for c and b respectively; this requires that \* has a left inverse operation  $\setminus^*$  and that  $\cdot$  has both a left and right inverse operation  $\setminus$  and /; provided that X is a quasigroup under both \* and  $\cdot$ , these conditions are satisfied, with

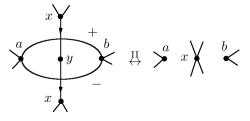
$$\begin{array}{rcl} x \backslash (a \backslash^* a) & = & c \\ (x \backslash x) / a & = & b. \end{array}$$

Since the coloring rule at negative crossings is equivalent to



the conditions arising from the Reidemeister I moves involving negatively signed crossings are the same as those arising from the moves involving positively signed crossings.

Taking the *direct* Reidemeister II moves (i.e., the type II moves with both strands oriented in the same direction)



we get the requirement that for every  $x, a, b \in X$ , there exists a unique  $y \in X$  such that

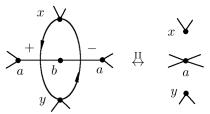
$$y = x * (a \cdot b) \quad (dii.i)$$
  
$$x = y/^*(a \cdot b) \quad (dii.ii);$$

then we have

$$[x * (a \cdot b)]/^*(a \cdot b) = x$$

as required by definition of the operations \* and /\*. The other direct II move is similar.

The *reverse* Reidemeister II moves, i.e., the type II moves in which the strands are oriented in opposite directions,



require that for every  $x, y, a \in X$  there exists a unique b such that

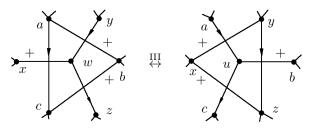
$$y = x * (a \cdot b)$$
 (rii.i)  
 $x = y/^*(a \cdot b)$  (rii.ii)

The existence of the right and left inverse operations for \* and  $\cdot$  means we can solve both equations for b, obtaining  $a \setminus (x \setminus y)$  in both cases:

$$\begin{array}{rclrcl} y &=& x*(a\cdot b) & & x &=& y/*(a\cdot b) \\ x\backslash^*y &=& a\cdot b & & \text{and} & & x*(a\cdot b) &=& y \\ a\backslash(x\backslash^*y) &=& b & & & a\cdot b &=& x\backslash^*y \\ b &=& a\backslash(x\backslash^*y) \end{array}$$

as required.

The third Reidemeister move



yields the conditions

$$w = y * (a \cdot b)$$
  $u = a * (x \cdot y)$   
 $c = a * (x \cdot w)$  and  $c = u * (x \cdot z)$   
 $z = w * (c \cdot b)$   $z = y * (u \cdot b)$ 

so we have

$$\begin{array}{rcl} c &=& a*(x\cdot [y*(a\cdot b)]) \\ z &=& (y*(a\cdot b))*(c\cdot b) \end{array} \quad \text{and} \quad \begin{array}{rcl} c &=& (a*(x\cdot y))*(x\cdot z) \\ z &=& y*([a*(x\cdot y)]\cdot b) \end{array}$$

whence

$$\begin{array}{lll} a*(x\cdot [y*(a\cdot b)]) &=& (a*[x\cdot y])*(x\cdot [y*([a*(x\cdot y)]\cdot b)]) & (i) \\ y*([a*(x\cdot y)]\cdot b) &=& (y*[a\cdot b])*([a*(x\cdot [y*(a\cdot b)])]\cdot b) & (ii) \end{array}$$

must be satisfied for all  $a, b, x, y \in X$ . We can consider these to be somewhat complicated analogues of the distributive law. We can reformulate these slightly by defining functions

$$f_{a,b}(x,y) = x * (a \cdot [b * (x \cdot y)]) \text{ and } g_{a,b}(x,y) = y * ([a * (x \cdot y)] \cdot b);$$
(1)

then (i) and (ii) are the requirements that

$$f_{a,b}(x,y) = f_{a,b}(x * (a \cdot b), y)$$
 and  $g_{a,b}(x,y) = g_{a,b}(x,y * (a \cdot b)).$  (2)

**Example 3.** (Dehn Biquasile of an abelian group) Let A be any abelian group; then A is a biquasile under the operations

$$a \cdot b = a + b$$
 and  $x * y = y - x$ ,

as we can easily verify:

$$a/b = a - b$$
,  $a \setminus b = b - a$ ,  $x/*y = y - x$ , and  $x \setminus y = x + y$ 

and

$$\begin{array}{rcl} a*(x\cdot [y*(a\cdot b)]) &=& x+b-y\\ &=& (a*[x\cdot y])*(x\cdot [y*([a*(x\cdot y)]\cdot b)])\\ y*([a*(x\cdot y)]\cdot b) &=& x-a+b\\ &=& (y*[a\cdot b])*([a*(x\cdot [y*(a\cdot b)])]\cdot b). \end{array}$$

Since the Dehn presentation relation  $ax^{-1}by^{-1} = 1$  abelianizes to  $y = a + b - x = x * (a \cdot b)$ , this type of biquasile can be understood as a generalization of the Dehn presentation of the knot group.

As with other algebraic structures, we can specify a biquasile structure on a finite set  $X = \{x_1, \ldots, x_n\}$ with a pair of matrices encoding the operation tables of the \* and  $\cdot$  operations. More precisely, the *biquasile* matrix of a biquasile  $(X, *, \cdot)$  of cardinality n is the  $n \times 2n$  block matrix with (j, k) entry  $m \in \{1, 2, \ldots, n\}$ where

$$x_m = \begin{cases} x_j * x_k & 1 \le k \le n \\ x_j \cdot x_k & n+1 \le k \le 2n \end{cases}$$

**Example 4.** Our python computations reveal 72 biquasile structures on the set  $X = \{x_1, x_2, x_3\}$  of three elements, including for instance

		$x_2$		_			$x_2$	
$x_1$	$x_3$	$\begin{array}{c} x_2 \\ x_1 \\ x_3 \end{array}$	$x_1$		$x_1$	$x_3$	$\begin{array}{c} x_1 \\ x_2 \\ x_3 \end{array}$	$x_2$
$x_2$	$x_2$	$x_1$	$x_3$		$x_2$	$x_1$	$x_2$	$x_3$
$x_3$	$x_1$	$x_3$	$x_2$		$x_3$	$x_2$	$x_3$	$x_1$

or more compactly

As with other algebraic categories, we have the following standard definitions.

**Definition 5.** A biquasile homomorphism is a map  $f : X \to Y$  between biquasiles such that f(x \* x') = f(x) \* f(x') and  $f(x \cdot x') = f(x) \cdot f(x')$  for all  $x, x' \in X$ . A bijective homomorphism is an *isomorphism*, and an isomorphism  $f : X \to X$  is an *automorphism*.

**Example 5.** There are four biquasile structures on the set  $X = \{x_1, x_2\}$ , given by

$$X_1 = \begin{bmatrix} 1 & 2 & | & 1 & 2 \\ 2 & 1 & | & 2 & 1 \end{bmatrix}, X_2 = \begin{bmatrix} 1 & 2 & | & 2 & 1 \\ 2 & 1 & | & 1 & 2 \end{bmatrix}, X_3 = \begin{bmatrix} 2 & 1 & | & 1 & 2 \\ 1 & 2 & | & 2 & 1 \end{bmatrix} \text{ and } X_4 = \begin{bmatrix} 2 & 1 & | & 2 & 1 \\ 1 & 2 & | & 1 & 2 \end{bmatrix}$$

Of these, there are two isomorphism classes,  $\{X_1, X_4\}$  and  $\{X_2, X_3\}$ . The 72 biquasiles of order three break down into 19 isomorphism classes, and our computations reveal 2880 biquasiles of order four comprising 177 isomorphism classes.

**Definition 6.** A sub-biquasile of X is a subset  $S \subset X$  which is itself a biquasile under the operations of X; for  $S \subset X$  to be a sub-biquasile we need closure of S under  $*, \cdot$  and the right and left inverse operations of both. Say a biquasile is *simple* if it has no nonempty sub-biquasiles.

**Example 6.** The biquasile structure on  $X = \{x_1, x_2, x_3\}$  with operation matrix

$$\begin{bmatrix} 3 & 2 & 1 & | & 3 & 1 & 2 \\ 2 & 1 & 3 & | & 1 & 2 & 3 \\ 1 & 3 & 2 & | & 2 & 3 & 1 \end{bmatrix}.$$

in Example 4 has one nontrivial sub-biquasile, the singleton set  $\{3\}$ . The biquasile with operation matrix

is simple since we have  $1 \cdot 1 = 2$ ,  $2 \cdot 2 = 3$  and  $3 \cdot 3 = 1$ , so the closure of every nonempty subset of  $X = \{x_1, x_2, x_3\}$  under the biquasile operations is all of X.

**Definition 7.** Let X be a set and W(X) the set defined recursively by the following rules:

- (i)  $x \in X$  implies  $x \in W(X)$ , and
- (ii)  $x, y \in W(X)$  implies the formal expressions  $x * y, x \cdot y, x/*y, x \setminus y, x/y$  and  $x \setminus y \in W(X)$ .

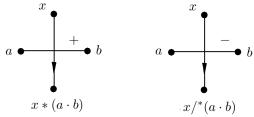
We call the elements of W(X) biquasile words in the generators X. Then we define the free biquasile on X to be the set of equivalence classes of biquasile words in X modulo the relations determined by the biquasile axioms, e.g.  $(x*y)/*y \sim x, y*([a*(x\cdot y)] \cdot b) \sim (y*[a \cdot b])*([a*(x \cdot [y*(a \cdot b)])] \cdot b)$ , etc. More generally, given a set of generators X and a set of relations R, i.e., equations of biquasile words, the biquasile presented by  $\langle X | R \rangle$  is the set of equivalence classes of biquasile words in X modulo the equivalence relation generated by the biquasile axioms together with the relations in R.

As in other universal algebraic systems, biquasiles presented by presentations related by the following *Tietze moves* are isomorphic:

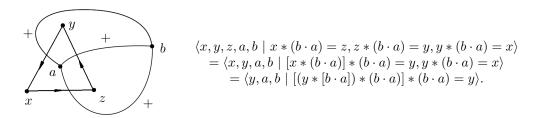
- (i) Adding or removing a generator x and relation of the form x = W where W is a word in the other generators not involving x, and
- (ii) Adding or removing a relation which is a consequence of the other relations.

An important example is the *fundamental biquasile* of an oriented knot or link, defined as follows:

**Definition 8.** Let *L* be a dual graph diagram and *X* its set of vertices. Then the *fundamental biquasile* of *L* is the biquasile with presentation  $\langle X | R \rangle$  where at each edge crossing in the dual graph diagram we have a relation as pictured.



**Example 7.** The dual graph diagram D below has the fundamental biquasile presentation listed.

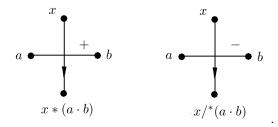


By construction, we have the following:

**Proposition 3.** The isomorphism class of the fundamental biquasile of an oriented link is a link invariant.

**Definition 9.** In light of proposition 3, we define the fundamental biquasile of an oriented knot or link L to be the fundamental biquasile of any dual graph diagram D representing L.

**Definition 10.** Let X be a biquasile and D a dual graph diagram. The biquasile counting invariant of D, denoted  $\Phi_X^{\mathbb{Z}}(D)$ , is the cardinality of the set of X-colorings of D, i.e., assignments of elements of X to vertices in D satisfying the conditions



Colorings of D by X can be interpreted as homomorphisms from the fundamental biquasile of D to X.

By construction, we have the following:

**Theorem 4.** If |X| is finite, then  $\Phi_X^{\mathbb{Z}}(D) \leq |X|^{|V|}$  where V is the set of vertices in D. If D and D' are related by Reidemeister moves, then  $\Phi_X^{\mathbb{Z}}(D) = \Phi_X^{\mathbb{Z}}(D)'$  and hence  $\Phi_X^{\mathbb{Z}}(D)$  is an oriented link invariant.

**Example 8.** The dual graph diagram D in Example 7 has nine colorings by the biquasile X from example 4, as we can find by trying all assignments of element of X to the generators y, a, b in the presentation of the fundamental biquasile of D and checking which such assignments satisfy the relation R given by  $[(y * [b \cdot a]) * (b \cdot a)] * (b \cdot a) = y$ :

y	a	b		y	a	b	R?	y	a	b	R?
1	1	1	$\checkmark$	2	1	1		3	1	1	
1	1	2		2	1	2	$\checkmark$	3	1	2	
1	1	3		2	1	3		3	1	3	$\checkmark$
1	2	1		2	2	1	$\checkmark$	3	2	1	
1	2	2		2	2	2		3	2	2	$\checkmark$
1	2	3	$\checkmark$	2	2	3		3	2	3	
1	3	1		2	3	1		3	3	1	$\checkmark$
1	3	2	$\checkmark$	2	3	2		3	3	2	
1	3	3		2	3	3	$\checkmark$	3	3	3	

Example 9. Using our Python code, we selected three biquasiles of order 5,

$$X_{1} = \begin{bmatrix} 1 & 3 & 5 & 2 & 4 & | & 1 & 5 & 4 & 3 & 2 \\ 4 & 1 & 3 & 5 & 2 & | & 3 & 2 & 1 & 5 & 4 \\ 2 & 4 & 1 & 3 & 5 & | & 5 & 4 & 3 & 2 & 1 \\ 5 & 2 & 4 & 1 & 3 & | & 2 & 1 & 5 & 4 & 3 \\ 3 & 5 & 2 & 4 & 1 & | & 4 & 3 & 2 & 1 & 5 \end{bmatrix}$$

$$X_{2} = \begin{bmatrix} 1 & 4 & 2 & 5 & 3 & | & 1 & 2 & 3 & 4 & 5 \\ 2 & 5 & 3 & 1 & 4 & | & 2 & 3 & 4 & 5 & 1 \\ 3 & 1 & 4 & 2 & 5 & | & 3 & 4 & 5 & 1 & 2 \\ 4 & 2 & 5 & 3 & 1 & | & 4 & 5 & 1 & 2 & 3 \\ 5 & 3 & 1 & 4 & 2 & | & 5 & 1 & 2 & 3 & 4 \\ 4 & 2 & 5 & 3 & 1 & | & 4 & 5 & 1 & 2 & 3 \\ 5 & 3 & 1 & 4 & 2 & | & 5 & 1 & 2 & 3 & 4 \\ \end{bmatrix}$$

$$X_{3} = \begin{bmatrix} 1 & 3 & 5 & 2 & 4 & | & 1 & 2 & 3 & 4 & 5 \\ 5 & 2 & 4 & 1 & 3 & | & 5 & 1 & 2 & 3 & 4 \\ 4 & 1 & 3 & 5 & 2 & | & 4 & 5 & 1 & 2 & 3 \\ 3 & 5 & 2 & 4 & 1 & | & 3 & 4 & 5 & 1 & 2 \\ 2 & 4 & 1 & 3 & 5 & | & 2 & 3 & 4 & 5 & 1 \end{bmatrix}$$

and computed the counting invariant for all prime knots with up to eight crossings and prime links with up to seven crossings; the results are collected below. Nontrivial values (i.e., values differing from that of the unlink of the same number of components) are listed in **bold**.

K	$3_{1}$	$4_{1}$	$5_1$	$5_2$	$6_{1}$	$6_{2}$	63	$7_{1}$	$7_{2}$	$7_{3}$	$7_4$	$7_5$
$ \Phi_{X_1}^{\mathbb{Z}}(K)  \Phi_{X_2}^{\mathbb{Z}}(K) $	25	25	25	25	125	25	25	25	125	25	25	25
$\Phi_{X_2}^{\mathbb{Z}^+}(K)$	25	125	125	25	25	25	25	25	25	25	125	25
$\Phi_{X_3}^{\mathbb{Z}^2}(K)$	25	25	25	25	25	25	25	25	25	25	25	25
K	$7_{6}$	$7_{7}$	$8_{1}$	$8_{2}$	$8_{3}$	$8_4$	85	86	87	88	$8_9$	$8_{10}$
$\Phi_{X_1}^{\mathbb{Z}}(K)$	125	25	25	25	25	25	25	25	25	125	25	25
$\Phi_{X_2}^{\mathbb{Z}^+}(K)$	25	25	25	25	25	25	25	25	25	125	125	25
$ \begin{array}{c} \Phi^{\mathbb{Z}}_{X_1}(K) \\ \Phi^{\mathbb{Z}}_{X_2}(K) \\ \Phi^{\mathbb{Z}}_{X_3}(K) \end{array} $	25	25	25	25	25	25	25	25	25	25	25	25
K	811	812	813	814	815	816	8	17	818	819 8	20 8	21
$\Phi_{X_1}^{\mathbb{Z}}(K)$	125	25	25	25	125	25	2	25	25	25 2	25 2	25
$ \begin{array}{c c} \Phi_{X_1}^{\mathbb{Z}}(K) \\ \Phi_{X_2}^{\mathbb{Z}}(K) \end{array} $	25	25	25	25	25	125	2	25	125	25 2	25 <b>12</b>	5
$\Phi_{X_3}^{\mathbb{Z}^2}(K)$	25	25	25	25	25	25	2	25	25	25 2	25 2	25

L	L2a1	L4a1	L5a1	L6a1	L6a2	L6a3	L6a4	L6a5	L6n1
$\Phi_{X_1}^{\mathbb{Z}}(K)$	25	<b>25</b>							
$ \begin{array}{c c} \Phi_{X_1}^{\mathbb{Z}}(K) \\ \Phi_{X_2}^{\mathbb{Z}}(K) \end{array} $	25	<b>25</b>	<b>25</b>	<b>25</b>	125	<b>25</b>	<b>25</b>	<b>25</b>	<b>25</b>
$\Phi_{X_3}^{\mathbb{Z}^2}(K)$	125	125	125	125	125	125	<b>25</b>	625	625
L	L7a1	L7a2	L7a3	L7a4	L7a5	L7a6	L7a7	L7n1	L7n2
$\Phi_{X_1}^{\mathbb{Z}}(L)$	25	<b>25</b>	125	<b>25</b>	125	<b>25</b>	<b>25</b>	125	<b>25</b>
$ \begin{array}{c c} \Phi_{X_1}^{\mathbb{Z}}(L) \\ \Phi_{X_2}^{\mathbb{Z}}(L) \end{array} $	25	125	<b>25</b>	<b>25</b>	<b>25</b>	<b>25</b>	<b>25</b>	125	<b>25</b>
$\Phi_{X_3}^{\mathbb{Z}^2}(L)$	125	125	125	125	125	125	625	125	125

# 5 Alexander Biquasiles

As with previous knot-coloring structures, we can consider the case of biquasile structures with linear operations, which we call *Alexander biquasiles*. We can think of Alexander biquasiles as generalizations of Dehn biquasiles.

**Proposition 5.** Let  $L = \mathbb{Z}[d^{\pm 1}, n^{\pm 1}, s^{\pm 1}]$ . An L-module X is a linear biquasile, also called an Alexander biquasile, under the operations

$$x * y = (-dsn^2)x + ny \quad \text{and} \quad x \cdot y = dx + sy.$$
(3)

*Proof.* First, we note that the invertibility of the variables d, s and n makes \* and  $\cdot$  quasigroup operations. Instate the notation of (1), where the operations are now given by (3). We seek to verify the relations in (2). One readily computes that

$$f_{a,b}(x,y) = (dn)a + (-n^3s^2d)b + (s^2n^2)y = f_{a,b}(x * (a \cdot b), y).$$

Similarly, we have

$$g_{a,b}(x,y) = (-n^3 d^2 s)a + (ns)b + (d^2 n^2)x = g_{a,b}(x, y * (a \cdot b)).$$

This verifies (2) and completes the claim.

**Example 10.** (Alexander biquasile structures on  $\mathbb{Z}_m$ ) As a special case, one can consider groups  $\mathbb{Z}_m$  and allow  $d, n, s \in \mathbb{Z}_m^{\times}$ . For example, in  $\mathbb{Z}_3$  there are seven unique (non-isomorphic) possibilities for assigning d, n, s that satisfy (2):

$\mathbf{d}$	$\mathbf{n}$	$\mathbf{s}$	$-n^2 ds$
1	1	2	1
2	1	1	1
2	2	1	1
1	1	1	2
1	2	1	2
2	1	2	2
2	2	2	2

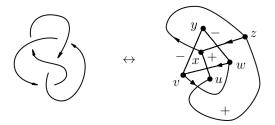
We may also be interested in the number of configurations of (d, n, s) that satisfy the conditions (2) (as well as forming a quasigroup), and how many of those configurations create non-isomorphic structures:

m	# configurations	# non-isomorphic
2	1	1
3	8	7
4	8	7
5	64	34
6	8	7
7	216	137
8	64	33
9	216	152
10	64	34

As an extension to this example, we consider a dual graph diagram K and compute the number of colorings,  $\Phi_{\mathbb{Z}_3}^{\mathbb{Z}}(K)$ , of K by the biquasile  $X = \mathbb{Z}_3$  with the operations

$$x * y = x + y, \quad x/^* y = x + 2y, \quad x \cdot y = x + 2y,$$

which correspond to the selection of d = 1, n = 1, and s = 2. Consider the following knot and corresponding dual graph diagram K, where we have labeled the nodes for reference.



This dual graph diagram yields the following four equations (along with their equivalent forms):

$z/^*(y \cdot w) = x$	$\leftrightarrow$	z + 2y + w = x
$x/^*(y \cdot v) = z$	$\leftrightarrow$	x + 2y + v = z
$w \ast (x \cdot u) = v$	$\leftrightarrow$	w + x + 2u = v
$v * (z \cdot u) = w$	$\leftrightarrow$	v + z + 2u = w.

Rewriting as homogeneous equations and putting in matrix form (with respect to the vector [u, v, w, x, y, z]), these give:

$0 \ 0 \ 1 \ 2 \ 2 \ 1$	]	1	1	0	1	2	1	
0 1 0 1 2 2	Row moves over $\mathbb{Z}_3$ ,	0	1	0	1	2	2	
$2 \ 2 \ 1 \ 1 \ 0 \ 0$	$\longrightarrow$	0	0	1	2	2	1	
$2 \ 1 \ 2 \ 0 \ 0 \ 1$	$\xrightarrow{\text{Row moves over } \mathbb{Z}_3}$	0	0	0	1	0	2	

The solution space is thus two-dimensional, and so we have  $\Phi_{\mathbb{Z}_3}^{\mathbb{Z}}(K) = 3^2 = 9$ .

**Example 11.** As in the case of quandles and biquandles [3], we can define a module-valued Alexander invariant of oriented knots and links by considering the *Alexandrization* of the fundamental biquasile of an oriented knot or link, i.e. the fundamental biquasile written as an Alexander biquasile. More precisely, the kernel of the coefficient matrix of the homogeneous system of linear equations over L is an L-module valued invariant of oriented knots and links analogous to the classical Alexander invariant; from it, we can derive polynomial-valued invariants via the Gröbner basis construction described in [2].

For instance, the knot  $4_1$  in example 10 has Alexander biquasile given by the kernel of the matrix below with entries in L:

$$\begin{bmatrix} -dsn^2 & nd & -1 & ns & 0 & 0 \\ -1 & nd & -dsn^2 & 0 & ns & 0 \\ nd & 0 & 0 & ns & -1 & -dsn^2 \\ 0 & 0 & nd & ns & -dsn^2 & -1 \end{bmatrix}$$

These invariants will be the subject of another paper.

## 6 Questions

We end with a few collected questions for future research.

- What, if anything, is the relationship between biquasiles and biquandles?
- What enhancements of the biquasile counting invariants can be defined?
- What kinds of categorifications of biquasiles and their invariants are possible?

### References

- M. Cohen, O. T. Dasbach, and H. M. Russell. A twisted dimer model for knots. Fund. Math., 225(1):57– 74, 2014.
- [2] A. S. Crans, A. Henrich, and S. Nelson. Polynomial knot and link invariants from the virtual biquandle. J. Knot Theory Ramifications, 22(4):134004, 15, 2013.
- [3] M. Elhamdadi and S. Nelson. Quandles—an introduction to the algebra of knots, volume 74 of Student Mathematical Library. American Mathematical Society, Providence, RI, 2015.
- [4] N. Kamada and Y. Miyazawa. A 2-variable polynomial invariant for a virtual link derived from magnetic graphs. *Hiroshima Math. J.*, 35(2):309–326, 2005.
- [5] L. H. Kauffman. A Tutte polynomial for signed graphs. Discrete Appl. Math., 25(1-2):105-127, 1989. Combinatorics and complexity (Chicago, IL, 1987).
- [6] C. N. Little. KNOTS, WITH A CENSUS FOR ORDER TEN. ProQuest LLC, Ann Arbor, MI, 1885. Thesis (Ph.D.)-Yale University.
- [7] Y. Miyazawa. Magnetic graphs and an invariant for virtual links. J. Knot Theory Ramifications, 15(10):1319–1334, 2006.
- [8] Y. Miyazawa. Link polynomials derived from magnetic graphs. Topology Appl., 157(1):228-246, 2010.

DEPARTMENT OF MATHEMATICAL SCIENCES CLAREMONT MCKENNA COLLEGE 850 Columbia Ave. Claremont, CA 91711