## Quantized magnetization density in periodically driven systems

Frederik Nathan<sup>1</sup>, Mark S. Rudner<sup>1</sup>, Netanel H. Lindner<sup>2</sup>, Erez Berg<sup>3</sup> and Gil Refael<sup>4</sup>

<sup>1</sup>Niels Bohr Institute, University of Copenhagen, 2100 Copenhagen, Denmark

<sup>3</sup>Department of Condensed Matter Physics, The Weizmann Institute of Science, Rehovot, 76100, Israel

<sup>4</sup>Institute for Quantum Information and Matter, Caltech, Pasadena, California 91125, USA

(Dated: September 5, 2018)

We study micromotion in two-dimensional periodically driven systems in which all bulk Floquet eigenstates are localized by disorder. We show that this micromotion gives rise to a quantized time-averaged orbital magnetization density in any region completely filled with fermions. The quantization of magnetization density has a topological origin, and reveals the physical nature of the new phase identified in Phys. Rev. X **6**, 021013 (2016). We thus establish that the topological index of this phase can be accessed directly in bulk measurements, and propose an experimental protocol to do so using interferometry in cold atom based realizations.

Periodic driving was recently introduced as a means for achieving topological phenomena in a wide variety of quantum systems. Beyond providing new ways to obtain topologically nontrivial band structures [1–15], periodic driving can give rise to wholly new types of topological phenomena without analogues in equilibrium [16–32].

In a periodically driven system, the unitary Floquet operator acts as a generator of discrete time evolution over each full driving period. As in non-driven systems, the spectrum and eigenstates of the Floquet operator can be classified according to topology [2, 4, 16]. However, in addition to the stroboscopic evolution of the system, the *micromotion* that takes place within each driving period is crucial for the topological classification of periodically driven systems [17–21, 24–28].

Here we uncover a new type of topological quantization phenomenon associated with the micromotion of periodically driven quantum systems. We focus on periodically driven two-dimensional (2D) lattice systems in which *all* bulk Floquet eigenstates are localized by disorder (see Fig. 1). We show that, within a region where all states are occupied, the time-averaged orbital magnetization density  $\langle\!\langle m \rangle\!\rangle$  is *quantized*:  $\langle\!\langle m \rangle\!\rangle = \nu/T$ , where  $\nu$  is an integer and T is the driving period. The bulk observable  $\langle\!\langle m \rangle\!\rangle$ thus serves as a topological order parameter, characterizing the topologically distinct fully-localized phases found in Ref. [22]. We propose a bulk interference measurement to probe this invariant in cold atom systems.

Topological invariants are often associated with quantized response functions. Famously, the Hall conductivity of an insulator is proportional to the Chern number [33]. Interestingly, topology in driven systems may directly give rise to quantization of time-averaged observables, such as the pumped current in the Thouless pump [34]. Similarly, the response of magnetization density to changes of chemical potential in a quantum Hall system is quantized when the chemical potential lies in an energy gap [35–37]. In contrast, here we find quantization of the magnetization density itself.

For concreteness, we consider a periodically-driven

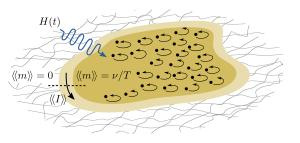


FIG. 1. Quantized magnetization density in a twodimensional periodically driven system where all Floquet eigenstates are localized. In a region where all sites are initially occupied (shaded area), the time-averaged orbital magnetization density  $\langle\!\langle m \rangle\!\rangle$  is quantized as  $\nu/T$ , where  $\nu$  is an integer and T is the driving period. A quantized average current  $\langle\!\langle I \rangle\!\rangle = \nu/T$  runs along the edge of the filled region.

two-dimensional lattice model with one orbital per site. Dynamics are governed by a time-periodic Hamiltonian H(t) = H(t + T), where T is the driving period. The periodic driving gives rise to a unitary evolution  $U(t) = \mathcal{T}e^{-i\int_0^t dt' H(t')}$ , where  $\mathcal{T}$  denotes time ordering. The spectrum of the Floquet operator U(T), given by  $U(T)|\psi_n(0)\rangle = e^{-i\varepsilon_n T}|\psi_n(0)\rangle$ , defines the Floquet eigenstates  $\{|\psi_n(t)\rangle\}$  and their quasienergies  $\{\varepsilon_n\}$ .

We characterize micromotion in this system via the orbital magnetization [38]

$$M(t) = \frac{1}{2} \left( \mathbf{r} \times \dot{\mathbf{r}}(t) \right) \cdot \hat{\mathbf{z}},\tag{1}$$

where  $\dot{\mathbf{r}}(t) = -i[\mathbf{r}, H(t)]$ . The magnetization operator (1) is equivalently expressed as the response of the Hamiltonian to an applied uniform magnetic field B:  $M(t) = -\frac{\partial H(t)}{\partial B}$ [39]. In non-driven systems, the magnetization of a state hence determines the response of its energy to the field:  $\Delta E \sim -\mathbf{M} \cdot \mathbf{B}$ . In periodically driven systems, a similar relation holds between a Floquet eigenstate's time-averaged magnetization and the response of its quasienergy to an applied magnetic field. We define  $\langle \mathcal{O} \rangle_{\tau} \equiv \frac{1}{\tau} \int_{0}^{\tau} dt \langle \psi(t) | \mathcal{O}(t) | \psi(t) \rangle$  as the time-averaged expectation value of an operator  $\mathcal{O}(t)$  in the state  $|\psi(t)\rangle$ .

<sup>&</sup>lt;sup>2</sup>Physics Department, Technion, 320003 Haifa, Israel

The single-period averaged magnetization of a (localized) Floquet eigenstate  $|\psi_n(t)\rangle$  is given by [39, 40]:

$$\langle M \rangle_T^{(n)} \equiv \frac{1}{T} \int_0^T dt \, \langle \psi_n(t) | M(t) | \psi_n(t) \rangle = -\frac{\partial \varepsilon_n}{\partial B}.$$
 (2)

Using Eqs. (1) and (2), we may associate a net magnetization with a single particle in a localized Floquet eigenstate. It is useful to define a local time-averaged magnetization density, associated with each plaquette p of the lattice, that characterizes the response of quasienergy to a magnetic flux  $\phi_p$  applied locally through plaquette p. We define the magnetization density operator as [41]:

$$m_p(t) = -\frac{\partial H(t)}{\partial \phi_p}, \quad \phi_p = \int_p d^2 r \, B(\mathbf{r}),$$
 (3)

where the integral is taken over the area of plaquette p. The total time-averaged magnetization,  $\langle M \rangle_{\tau}$ , is given by the sum of magnetization densities over all plaquettes:  $\langle M \rangle_{\tau} = \sum_{p} \langle m_{p} \rangle_{\tau} a^{2}$ , where a is the lattice constant.

The definition of magnetization density in Eq. (3) applies for both single particle and many-body systems. In particular, for a (single or many particle) Floquet eigenstate  $|\psi(t)\rangle$  with quasienergy  $\varepsilon$ , the time-averaged magnetization density is given by  $\langle m_p \rangle_T = -\frac{\partial \varepsilon}{\partial \phi_n}$ .

In the continuum, equilibrium magnetization density is related to the current density **j** through Ampere's law,  $\mathbf{j} = \nabla \times \mathbf{m}$ . For a (stationary) system on the lattice, Ampere's law relates the time-averaged magnetization densities on adjacent plaquettes p and q to the time-averaged current  $\langle I_{pq} \rangle_{\tau}$  on the bond between them [39]:

$$\langle I_{pq} \rangle_{\tau} = \langle m_p \rangle_{\tau} - \langle m_q \rangle_{\tau}. \tag{4}$$

Here we take positive current to be counterclockwise with respect to plaquette p.

Magnetization in finite droplets.— We now show that the time-averaged magnetization density is quantized in a finite "droplet," where all states in a region of linear dimension R are initially occupied while the surrounding region is completely empty (Fig. 1). Specifically, we consider the long-time average of the magnetization density for a plaquette p deep inside the droplet,  $\langle \langle m_p \rangle \rangle$ , where  $\langle \langle \mathcal{O} \rangle \rangle \equiv \lim_{\tau \to \infty} \langle \mathcal{O} \rangle_{\tau}$ . Below we show that  $\langle \langle m_p \rangle$  takes a constant value  $\bar{m}_{\infty}$ , up to exponentially small corrections [42]. We then show that  $\bar{m}_{\infty}$  is quantized.

Since all Floquet eigenstates are localized, the particle density will only evolve significantly in a strip of width  $\xi$  around the boundary of the filled region, where  $\xi$  is the single-particle localization length of the Floquet eigenstates. Hence, the droplet retains its shape up to a smearing of its boundary. At a distance  $d \gg \xi$  from this boundary, the density change remains exponentially small in  $d/\xi$  at any time. Within the droplet, all (timeaveraged) bond currents therefore vanish:  $\langle I_{pq} \rangle_{\tau} = 0$  for all  $\tau$ . The magnetization density  $\langle \langle m_p \rangle \rangle$  must therefore be the same for all plaquettes deep within the droplet. The uniform value of the magnetization density deep within the droplet may depend on the droplet's size. We note that  $\langle\!\langle m_p \rangle\!\rangle$  is given by the sum of magnetization contributions from all occupied states that overlap with plaquette p. Therefore, if the droplet size is increased by adding a section of new (filled) sites in a region far away from plaquette p,  $\langle\!\langle m_p \rangle\!\rangle$  can only change by an exponentially small amount due to the contributions of the tails of the newly added localized states. Thus, for a plaquette located a distance d from the boundary, we obtain  $\langle\!\langle m_p \rangle\!\rangle = \bar{m}_{\infty} + \mathcal{O}(e^{-d/\xi})$ , where  $\bar{m}_{\infty}$  is the value in the thermodynamic limit. As we show below,  $\bar{m}_{\infty}$  is quantized.

Interestingly, a nonzero value of  $\bar{m}_{\infty}$  implies that a current circulates around the boundary of the droplet. The magnetization density drops from the value  $\bar{m}_{\infty}$  to zero over a distance of order  $\xi$  across the droplet's boundary. Using Amperes law (4), the total time-averaged current  $\langle \langle I \rangle \rangle$  passing through a cut through this strip (see Fig. 1) is  $\langle \langle I \rangle \rangle = \bar{m}_{\infty} + \mathcal{O}(e^{-R/\xi})$ .

Quantization of magnetization density.— To prove the quantization of  $\bar{m}_{\infty}$ , we consider the total magnetization  $\langle\!\langle M \rangle\!\rangle$  of a droplet of N particles. On one hand we have  $\langle\!\langle M \rangle\!\rangle = \sum_n \langle M \rangle_T^{(n)} + \mathcal{O}(N^{1/2})$ , where the sum runs over single particle Floquet eigenstates  $|\psi_n\rangle$  with centers localized within the perimeter of the droplet. The  $\mathcal{O}(N^{1/2})$  correction accounts for the partially-occupied Floquet eigenstates near the droplet's boundary. On the other hand, since the magnetization density deep inside the droplet is constant and given by  $\bar{m}_{\infty}$ , we have  $\langle\!\langle M \rangle\!\rangle = Na^2 \bar{m}_{\infty} + \mathcal{O}(N^{1/2})$ . Here  $Na^2$  is the total area of the droplet, with the  $\mathcal{O}(N^{1/2})$  correction capturing the uncertainty of the area due to its fuzzy boundary. By equating the expressions for  $\langle\!\langle M \rangle\!\rangle$  and taking the  $N \to \infty$  limit, we identify

$$\bar{m}_{\infty} = \lim_{N \to \infty} \frac{1}{Na^2} \sum_{n} \langle M \rangle_T^{(n)}.$$
 (5)

The quantity  $\frac{1}{N} \sum_{n}^{\prime} \langle M \rangle_{T}^{(n)}$  is simply the average magnetization of Floquet eigenstates in the droplet; below, we show that this average is quantized in large, fully-localized systems. To do this, we explicitly compute the average magnetization over all Floquet eigenstates for a fully-localized system on a large torus of area  $A = L^2 a^2$ , where  $L^2$  is the number of sites.

For the system on a torus, we compute the timeaveraged magnetization  $\langle M \rangle_T^{(n)}$  of each Floquet eigenstate  $|\psi_n(t)\rangle$  using Eq. (2). To use the form  $\langle M \rangle_T^{(n)} = -\frac{\partial \varepsilon_n}{\partial B}$ , we must specify how the field *B* is introduced. Crucially, on a torus, the net magnetic flux must be an integer multiple of  $\Phi_0$  (the flux quantum) [43]; consequently, the strength of a *uniform* field cannot be varied continuously. However, for  $\xi/L \ll 1$ , we may use  $\langle M \rangle_T^{(n)} = -\frac{\partial \varepsilon_n}{\partial B} + \mathcal{O}(e^{-L/\xi})$ , where  $\varepsilon_n(B)$  is the quasienergy of state  $|\psi_n\rangle$  in the presence of a *locally* uniform magnetic field, of strength B within the support region of  $|\psi_n\rangle$ , but zero net flux through the torus. The  $\mathcal{O}(e^{-L/\xi})$  correction arises from the non-uniformity of the field, which is concentrated where the wave function is exponentially small.

To evaluate the average magnetization of localized Floquet eigenstates,  $\frac{1}{L^2} \sum_n \langle M \rangle_T^{(n)} = -\frac{1}{L^2} \sum_n \frac{\partial \varepsilon_n}{\partial B}$ , we examine the Floquet operator U(T) in the presence of a global uniform magnetic field of strength  $B_0 = 2\pi/A$ , corresponding to precisely one flux quantum piercing the torus. For large A, the quasienergy in the uniform field  $B_0$  is equal to that in the locally uniform field described above (with  $B = B_0$ ), up to an exponentially small correction in  $L/\xi$ . Moreover, for small field strengths,  $\frac{\partial \varepsilon_n}{\partial B}$  is well approximated by a finite difference, such that [44]:

$$\langle M \rangle_T^{(n)} = -[\varepsilon_n(B_0) - \varepsilon_n(0)]/B_0 + \mathcal{O}(1/A).$$
(6)

The  $\mathcal{O}(1/A)$  correction accounts for the error in discretizing the derivative.

Using Eq. (6), we can access  $\sum_{n} \langle M \rangle_{T}^{(n)}$  directly via the determinant of the system's Floquet operator [21], |U(T)|. Writing  $\log |U(T)| = \int_{0}^{T} dt \,\partial_t \log |U(t)|$ , we use the identity  $\partial_t \log |U(t)| = \text{Tr} [U^{\dagger}(t)\partial_t U(t)]$ , together with  $\partial_t U(t) = -iH(t)U(t)$ , and find [45]

$$\log |U(T)| = -i \int_0^T dt \operatorname{Tr} \left[H(t)\right].$$
(7)

When a magnetic field is introduced, the hopping amplitudes between sites of the lattice acquire additional Peierl's phases:  $H_{ab} \rightarrow H_{ab}e^{i\theta_{ab}}$ . In the position basis, the magnetic field thus only affects the *off-diagonal* elements of the Hamiltonian, and we conclude that Tr[H(t)] and hence |U(T)| are independent of magnetic field. Using  $|U(T)| = e^{-i\sum_{n} \varepsilon_n T}$ , we find

$$\sum_{n} \varepsilon_n(B_0) = \sum_{n} \varepsilon_n(0) - \frac{2\pi\nu}{T},$$
(8)

where  $\nu$  is an integer.

Recall that  $\bar{m}_{\infty}$ , the magnetization density in a filled droplet is obtained from the average magnetization of the Floquet eigenstates in the droplet, see Eq. (5). The torus geometry discussed above allows us to compute this average in the thermodynamic limit. Using Eqs. (6) and (8) we obtain  $\frac{1}{L^2} \sum_n \langle M \rangle_T^{(n)} = \frac{2\pi\nu}{L^2 B_0 T}$  [46]. Comparing to Eq. (5), we find:

$$\bar{m}_{\infty} = \frac{\nu}{T}.$$
(9)

Remarkably, this quantization has a topological origin. As we show in the SOM [39], the integer  $\nu$  is equal to the winding number invariant characterizing the Anomalous Floquet-Anderson Insulator (AFAI) phase, introduced in

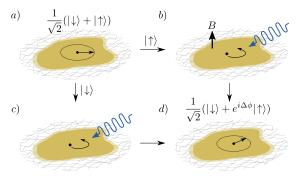


FIG. 2. Interferometric measurement of quantized orbital magnetization density in a cold-atom system. a) The system is prepared by filling a region of an optical lattice with spin-1/2 atoms fully polarized along x. The system is evolved with a spin-independent periodic driving Hamiltonian, plus a weak spin-dependent uniform synthetic magnetic field that only affects the  $|\uparrow\rangle$  component of the system's wave function (b), while the  $|\downarrow\rangle$  component is unaffected (c). d) The spin-dependent field gives rise to a phase-difference  $\Delta\phi$  between the  $|\uparrow\rangle$  and  $|\downarrow\rangle$  components of each atom's wave function. The phase shift yields a net *y*-polarization of total spin, proportional to the system's time-averaged magnetization.

Ref. [22]. The magnetization density thus serves as a bulk topological order parameter that characterizes distinct fully-localized Floquet phases. Note that the emergence of a non-zero, quantized magnetization density is a unique dynamical phenomenon, with no counterpart in non-driven systems: for static systems, Eq. (9) must hold for all values of T, which requires  $\nu = 0$  [47].

Interferometric probe of quantized magnetization.— We now outline an interferometric scheme for measuring the spatially averaged magnetization density  $\langle\!\langle \overline{m} \rangle\!\rangle =$  $\langle\!\langle M \rangle\!\rangle / A_{\text{filled}}$  of a cloud of fermionic cold atoms in an optical lattice (see Fig. 2), where  $A_{\text{filled}}$  is the area of the initially filled region. We thus offer a direct probe to measure the bulk topological invariant of the AFAI.

Consider an atom traversing a closed trajectory in the presence of a weak magnetic field B. Semiclassically, the wave-function picks up an additional phase shift  $\Delta \phi = BA_{\rm orb}$  due to the field, where  $A_{\rm orb}$  is the area enclosed by the orbit [48]. Correspondingly, a simple quantum mechanical calculation [39] shows that the phase shift acquired by an atom in Floquet eigenstate  $|\psi_n(t)\rangle$  over a full driving period is proportional to the state's magnetization,  $\Delta \phi_n = \langle M \rangle_T^{(n)} BT$ .

Using this phase shift, the magnetization of a cloud of atoms can be measured in a Ramsey-type interference experiment in a situation where the atoms have two internal ("spin") states  $|\uparrow\rangle$  and  $|\downarrow\rangle$ . First, the system should be prepared by completely filling a region of known area,  $A_{\rm filled}$ , with atoms fully spin-polarized along the "x"direction,  $|\psi(0)\rangle \propto (|\uparrow\rangle + |\downarrow\rangle)/\sqrt{2}$ , (Fig. 2a). The system should then be evolved with the driving Hamiltonian to allow the particle density to reach a steady profile [49], as in Fig. 3a. To perform the measurement, the cloud

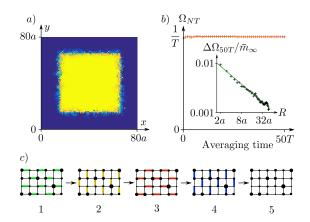


FIG. 3. a) Particle density in the system after 20 driving periods, for an initially filled  $50 \times 50$  square of sites. b) Normalized growth rate  $\Omega_{NT}$  of the average *y*-spin per atom [see text above Eq. (10)]. The long-time-averaged magnetization density  $\langle \langle \overline{m} \rangle \rangle$  is extracted from the saturation value at long times. Inset: Deviation  $\Delta \Omega_{50T}$  of  $\Omega_{50T}$  from the quantized value  $\bar{m}_{\infty}$  vs. droplet size R. The value of  $\Delta \Omega_{50T}$  is obtained as a RMS average of  $\Omega_{50T} - \bar{m}_{\infty}$  over 100 disorder realizations. c) Depiction of the tight-binding model.

of atoms is then evolved through N driving periods in the presence of a weak spin-dependent orbital effective magnetic field B (Figs. 2bc), which, e.g., acts only on the  $|\uparrow\rangle$  species. Through the evolution, the  $|\uparrow\rangle$  component of each atom's wave function gains a phase shift relative to the  $|\downarrow\rangle$  component, yielding a nonzero average y-spin per particle,  $\langle \overline{\sigma}_y \rangle$ , (Fig. 2d). For small precession angles, the average y-spin after N periods is given by  $\langle \overline{\sigma}_y(NT) \rangle \equiv \Omega_{NT} Ba^2 NT$ , with [39]

$$\Omega_{NT} = \langle\!\langle \overline{m} \rangle\!\rangle + \frac{1}{NT} \mathcal{O}\left(\frac{\xi^{3/2}}{aR^{1/2}}\right) + \mathcal{O}(B).$$
(10)

Importantly, the second term vanishes in the long time limit (and scales to zero at finite times for large systems), thus revealing the quantized magnetization density [39].

Numerical results.— We simulated the experimental protocol outlined above using a tight-binding model on a two-dimensional bipartite square lattice, with Hamiltonian  $H(t) = H_{\text{clean}}(t) + V_{\text{disorder}}$ . The Hamiltonian  $H_{\text{clean}}(t)$  was considered in Ref. [17], and is of the form

$$H_{\text{clean}}(t) = \sum_{\mathbf{r}\in A} \sum_{n=1}^{4} J_n(t) (c_{\mathbf{r}+\mathbf{b}_n}^{\dagger} c_{\mathbf{r}} + h.c.), \qquad (11)$$

where  $c_{\mathbf{r}}$  is the fermionic annihilation operator on the lattice site with coordinate  $\mathbf{r}$ , and the first sum runs over sites  $\mathbf{r}$  on sublattice A. The vectors  $\{\mathbf{b}_n\}$  are given by  $\mathbf{b}_1 = -\mathbf{b}_3 = (a, 0)$  and  $\mathbf{b}_2 = -\mathbf{b}_4 = (0, a)$ , where a is the lattice constant. The driving period is divided into five segments of equal length T/5. In the *n*th segment  $(n \leq 4), J_n(t) = J$ , while all other hopping amplitudes are set to zero; in the 5th segment all hopping amplitudes are

set to zero (see Fig. 3c). We introduce disorder through a time-independent potential  $V_{\text{disorder}} = \sum_{\mathbf{r}} w_{\mathbf{r}} c_{\mathbf{r}}^{\dagger} c_{\mathbf{r}}$ , where the sum runs over all sites, and the on-site energies  $\{w_{\mathbf{r}}\}$  are randomly drawn from a uniform distribution in the interval [-W, W]. The model has hopping amplitude J and disorder strength W both set to  $2.5\pi/T$ . This brings the system well into the AFAI phase, for which we expect  $\bar{m}_{\infty} = 1/T$  [39].

To find the magnetization density of the system, we consider a single disorder realization on a lattice of  $80 \times 80$ sites and open boundary conditions. We initially fill a region of  $50 \times 50$  sites (i.e., R = 50) centered in the middle of the lattice, and prepare the state by evolving it for 20 driving periods at zero magnetic field (see Fig. 3a). For further times ranging from 0 to 50T we evolve the system in the presence of a spin-dependent magnetic field of strength  $Ba^2 = 2\pi \cdot 10^{-4}$ . We extract the spatially averaged magnetization density  $\langle \langle \overline{m} \rangle \rangle$  from the long-time limit of the normalized growth rate  $\Omega_{NT}$  of average yspin per atom,  $\langle \overline{\sigma}_u(NT) \rangle$ .  $\Omega_{NT}$  rapidly converges (up to a finite-size correction) to the quantized value of the magnetization density, 1/T, reaching 0.9998 after 100 periods (see Fig. 3b and SOM). The inset in Fig. 3b shows the deviation of  $\Omega_{50T}$  from the quantized value  $\bar{m}_{\infty} = 1/T$  for various sizes of the droplet, taken as a root-mean-square average over 100 disorder realizations at each system size. We find a power law decay of the fluctuations with system size,  $\Delta\Omega_{50T} \sim R^{-0.55}$ .

*Discussion.*— Here we showed that the orbital magnetization density is quantized in fully-filled regions of localized Floquet systems. We then proposed an experimental scheme for measuring the quantized magnetization density in cold atomic systems.

We derived the quantization of magnetization density within a tight-binding model with one (s-type) orbital per site. This means that each on-site orbital does not carry any intrinsic magnetization. In the continuum, small non-quantized contributions to the magnetization density may arise due to mixing with higher bands. Such contributions are strongly suppressed when the driving is adiabatic with respect to the gap to higher bands, and the lattice is very deep such that the gap is large compared to the bandwidth [39].

It is natural to expect that our results will hold also in the presence of interactions, given that the system is strongly disordered and hence may be many-body localized. Recently, progress has been made in constructing interacting analogues of the AFAI [50, 51]. The fate of the magnetization in the presence of interactions remains an open direction of investigation.

Acknowledgements.— M.R. gratefully acknowledges the Villum Foundation and the People Programme (Marie Curie Actions) of the European Unions Seventh Framework Programme (FP7/2007-2013) under Research Executive Agency (REA) grant agreement PIIF-GA-2013-627838 for support. N.L. and E.B. acknowledge financial support from the European Research Council (ERC) under the European Unions Horizon 2020 research and innovation programme (grant agreement No 639172). N. L. acknowledges support from the People Programme (Marie Curie Actions) of the European Union's Seventh Framework Programme (No. FP7/2007-2013) under REA Grant Agreement No. 631696, and from the Israeli Center of Research Excellence (I-CORE) "Circle of Light". G. R. is grateful for support from the National Science Foundation (NSF) through Grant No. DMR-1410435, the Institute of Quantum Information and Matter, an National Science Foundation Frontier center funded by the Gordon and Betty Moore Foundation, and the Packard Foundation, and further thanks the Aspen Center for Physics for their hospitality.

- W. Yao, A. H. MacDonald, and Q. Niu, Phys. Rev. Lett. 99, 047401 (2007).
- [2] T. Oka and H. Aoki, Phys. Rev. B 79, 081406 (2009).
- [3] J.-i. Inoue and A. Tanaka, Phys. Rev. Lett. 105, 017401 (2010).
- [4] N. H. Lindner, G. Refael, and V. Galitski, Nat. Phys. 7, 490 (2011).
- [5] N. H. Lindner, D. L. Bergman, G. Refael, and V. Galitski, Phys. Rev. B 87, 235131 (2013).
- [6] Z. Gu, H. A. Fertig, D. P. Arovas, and A. Auerbach, Phys. Rev. Lett. 107, 216601 (2011).
- [7] T. Kitagawa, T. Oka, A. Brataas, L. Fu, and E. Demler, Phys. Rev. B 84, 235108 (2011).
- [8] P. Delplace, A. Gomez-Leon, and G. Platero, Phys. Rev. B 88, 245422 (2013).
- [9] Y. T. Katan and D. Podolsky, Phys. Rev. Lett. 110, 016802 (2013).
- [10] M. Lababidi, I. I. Satija, and E. Zhao, Phys. Rev. Lett. 112, 026805 (2014).
- [11] T. Iadecola, D. Campbell, C. Chamon, C.-Y. Hou, R. Jackiw, S.-Y. Pi, and S. V. Kusminskiy, Phys. Rev. Lett. **110**, 176603 (2013).
- [12] N. Goldman and J. Dalibard, Phys. Rev. X 4, 031027 (2014).
- [13] A. G. Grushin, A. Gómez-León, and T. Neupert, Phys. Rev. Lett. **112**, 156801 (2014).
- [14] A. Kundu, H. Fertig, and B. Seradjeh, Phys. Rev. Lett. 113, 236803 (2014).
- [15] P. Titum, N. H. Lindner, M. C. Rechtsman, and G. Refael, Phys. Rev. Lett. **114**, 056801 (2015).
- [16] T. Kitagawa, E. Berg, M. Rudner, and E. Demler, Phys. Rev. B 82, 235114 (2010).
- [17] M. S. Rudner, N. H. Lindner, E. Berg, and M. Levin, Phys. Rev. X 3, 031005 (2013).
- [18] L. Jiang, T. Kitagawa, J. Alicea, A. R. Akhmerov, D. Pekker, G. Refael, J. I. Cirac, E. Demler, M. D. Lukin, and P. Zoller, Phys. Rev. Lett. **106**, 220402 (2011).
- [19] J. K. Asboth, B. Tarasinski, and P. Delplace, Phys. Rev. B 90, 125143 (2014).
- [20] D. Carpentier, P. Delplace, M. Fruchart, and K. Gawedzki, Phys. Rev. Lett. 114, 106806 (2015).
- [21] F. Nathan and M. S. Rudner, New Journal of Physics

17, 125014 (2015).

- [22] P. Titum, E. Berg, M. S. Rudner, G. Refael, and N. H. Lindner, Phys. Rev. X 6, 021013 (2016).
- [23] V. Khemani, A. Lazarides, R. Moessner, and S. L. Sondhi, Phys. Rev. Lett. **116**, 250401 (2016).
- [24] R. Roy and F. Harper, arXiv:1602.08089 (2016).
- [25] D. V. Else and C. Nayak, Phys. Rev. B 93, 201103 (2016).
- [26] C. W. von Keyserlingk and S. L. Sondhi, Phys. Rev. B 93, 245145 (2016).
- [27] A. C. Potter, T. Morimoto, and A. Vishwanath, Phys. Rev. X 6, 041001 (2016).
- [28] R. Roy and F. Harper, arXiv:1603.06944 (2016).
- [29] C. W. von Keyserlingk and S. L. Sondhi, Phys. Rev. B 93, 245145 (2016).
- [30] C. W. von Keyserlingk, V. Khemani, and S. L. Sondhi, Phys. Rev. B 94, 085112 (2016).
- [31] D. V. Else, B. Bauer, and C. Nayak, Phys. Rev. Lett. 117, 090402 (2016).
- [32] J. Zhang, P. W. Hess, A. Kyprianidis, P. Becker, A. Lee, J. Smith, G. Pagano, I.-D. Potirniche, A. C. Potter, A. Vishwanath, et al., arXiv:1609.08684 (2016).
- [33] D. J. Thouless, M. Kohmoto, M. P. Nightingale, and M. den Nijs, Phys. Rev. Lett. 49, 405 (1982).
- [34] D. J. Thouless, Phys. Rev. B. 27, 6083 (1983).
- [35] A. H. Macdonald, Quantum coherence in mesoscopic systems (Springer, 1991), ISBN 978-0-306-43889-9.
- [36] S. A. J. Wiegers, M. Specht, L. P. Lévy, M. Y. Simmons, D. A. Ritchie, A. Cavanna, B. Etienne, G. Martinez, and P. Wyder, Phys. Rev. Lett. **79**, 3238 (1997).
- [37] This follows from the Streda formula [53].
- [38] The orbital magnetization, Eq. (1), is independent of shifts of origin  $\mathbf{r} \to (\mathbf{r} \mathbf{r}_0)$  when evaluated in stationary states with  $\langle \dot{\mathbf{r}} \rangle_{\tau} = 0$ . In a fully localized system, this implies that the magnetization of a Floquet eigenstate averaged over an integer number of driving periods is origin-independent.
- [39] See appendix, which includes Refs. [22, 52], for additional details of derivations, and additional data.
- [40] We measure magnetic field in units of [1/Area], such that the Aharonov-Bohm phase of a closed trajectory is equal to the flux enclosed by the path.
- [41] The operator  $m_p(t)$  in Eq. (3) requires a gauge specification in order to be uniquely defined. However, expectation values of  $m_p$  are gauge-independent when averaged over any time window  $\tau$  over which  $\langle \dot{\rho} \rangle_{\tau} = 0$  [39].
- [42] Although the particle density is not strictly stationary, localization implies  $\lim_{\tau\to\infty} \langle \dot{\rho} \rangle_{\tau} = 0$ . Therefore the long time average  $\langle \langle m_p \rangle \rangle$  is gauge invariant [41] and obeys Ampere's law, Eq. (4).
- [43] This follows from the Dirac quantization condition: the torus can enclose an integer number of magnetic monopoles, each with a quantized charge of  $\Phi_0$ .
- [44] The labeling of Floquet eigenstates in the presence of the uniform field  $B_0$  is defined such that  $\langle \psi_n(t, B_0) | \psi_m(t, 0) \rangle = \delta_{nm} + \mathcal{O}(1/A)$ . For large systems, this prescription holds for all but an exponentially small subset of disorder realizations.
- [45] Here we choose  $\log |U(t)|$  to be continuous in time, with  $\log |U(0)| = 0.$
- [46] On the torus,  $\sum_{n} \langle M \rangle_{T}^{(n)}$  is used mathematically to find the average magnetization of Floquet eigenstates. It does *not* represent the magnetization of a fully filled torus, which is unmeasurable.

- [47] Even if  $\nu = 0$ , a partially filled region can have a nonzero, albeit non-quantized, magnetization, depending on which states are filled. For example, a current of 1/2 particle per period that circulates on the boundary of a partially filled (gapped) periodically driven system was found in Ref. [11].
- [48] More precisely, the overlap between the wave functions evolved with and without the magnetic field given by  $1 - i\Delta\phi$  to first order in *B*.
- [49] This initial evolution step minimizes systematic tran-

sients due to the sharp boundary, see SOM.

- [50] H. C. Po, L. Fidkowski, T. Morimoto, A. C. Potter, and A. Vishwanath, arXiv:1609.00006 (2016).
- [51] F. Harper and R. Roy, arXiv:1609.06303 (2016).
- [52] M. B. Hastings and S. Michalakis, Communications in Mathematical Physics 334, 433 (2015), ISSN 1432-0916.
- [53] P. Streda, Journal of Physics C: Solid State Physics 15, L717 (1982).

# Supplementary Material: Quantized magnetization density in periodically driven systems

# MAGNETIZATION AS THE RESPONSE OF QUASIENERGY TO A MAGNETIC FIELD

Here we derive Eq. (2) in the main text, showing that the single-period averaged magnetization  $\langle M \rangle_T^{(n)}$  of a Floquet state  $|\psi_n\rangle$  with quasienergy  $\varepsilon_n$  is given by the response of its quasienergy to an applied "probing" uniform magnetic field,  $B: \langle M \rangle_T^{(n)} = -\frac{\partial \varepsilon_n}{\partial B}$ . (Note that, in addition to the probing field B, a nontrivial field  $B_0(\mathbf{r}, t)$  may already be present in the system.) Throughout this work the magnetic field is given in units of [1/Area], such that the flux quantum has value  $2\pi$ .

As a first step, we note that  $\frac{\partial \varepsilon_n}{\partial B}$  can be written as

$$\frac{\partial \varepsilon_n}{\partial B} = \frac{i}{T} \langle \psi_n | \left( U^{\dagger}(T) \frac{\partial}{\partial B} U(T) \right) | \psi_n \rangle.$$
 (12)

This relation can be checked using the spectral decomposition  $U(T) = \sum_{n} |\psi_n\rangle \langle \psi_n | e^{-i\varepsilon_n T}$ , together with the identity  $\langle \psi_n | \frac{\partial}{\partial B} |\psi_n\rangle + \frac{\partial}{\partial B} [\langle \psi_n |] |\psi_n\rangle = 0$ . Here  $\frac{\partial}{\partial B} |\psi_n\rangle$  measures the change of Floquet state  $|\psi_n\rangle$  when a uniform magnetic field *B* is introduced to the system.

We now use  $U(T) = \mathcal{T}e^{-i\int_0^T dt H(t)}$  to obtain

$$U^{\dagger}(T)\frac{\partial}{\partial B}U(T) = -i\int_{0}^{T} dt \,U^{\dagger}(t)\frac{\partial H(t)}{\partial B}U(t).$$
(13)

Hence, substituting back into Eq. (12), we get

$$\frac{\partial \varepsilon_n}{\partial B} = \frac{1}{T} \int_0^T \langle \psi_n(t) | \frac{\partial H(t)}{\partial B} | \psi_n(t) \rangle, \qquad (14)$$

where  $|\psi_n(t)\rangle = U(t)|\psi_n\rangle$  is the time-evolved Floquet eigenstate at time t.

What is the nature of the operator  $\frac{\partial H}{\partial B}$ ? By analogy to equilibrium systems, clearly it is suggestive of magnetization. However, similar to the magnetization density operator  $m_p$  discussed in the main text, the operator  $\frac{\partial H}{\partial B}$ is gauge-dependent. Nonetheless, expectation values of  $\frac{\partial H}{\partial B}$  taken in *stationary states* are in fact gauge invariant, and therefore physical (see next section). The stationarity condition is satisfied for the full-period average of  $\frac{\partial H}{\partial B}$ in a Floquet state, as appears on the right hand side of Eq. (14). Indeed this must be the case, since the quantity  $\frac{\partial \varepsilon_n}{\partial B}$  on the left hand side is itself gauge-invariant.

To obtain an expression for  $\frac{\partial H(t)}{\partial B}$ , we consider the change of the Hamiltonian when the small uniform probing magnetic field *B* is introduced. In this case, the matrix elements  $H_{ab}(t)$  of the Hamiltonian in the lattice site basis (here *a*, *b* refer to lattice site indices) acquire Peierl's phases:  $H_{ab}(t) \rightarrow H_{ab}(t)e^{i\int_{\mathbf{r}_{b}}^{\mathbf{r}_{a}} d\mathbf{r} \cdot \mathbf{A}(\mathbf{r})}$ , where the contour of integration is a straight line from site *b* to site *a* and  $\mathbf{B} = \nabla \times \mathbf{A}$ . Given that the result of Eq. (14) is gauge-independent, we work in the symmetric gauge below. This gauge choice highlights the direct relation to the magnetization defined in Eq. (1) of the main text. In the symmetric gauge, a uniform perpendicular "probing" magnetic field B is produced by the vector potential  $\mathbf{A}(\mathbf{r}) = \frac{B}{2}\hat{\mathbf{z}} \times \mathbf{r}$ . Using the identity  $A \cdot (B \times C) = B \cdot (C \times A)$ , we thus obtain the following modification of  $H_{ab}(t)$  due to the probe field B:

$$\begin{split} H_{ab}(t) &\to H_{ab}(t) \exp\left[\frac{iB}{2} \int_{\mathbf{r}_{b}}^{\mathbf{r}_{a}} d\mathbf{r} \cdot (\hat{\mathbf{z}} \times \mathbf{r})\right] \\ &= H_{ab}(t) \exp\left[\frac{iB}{2} \hat{\mathbf{z}} \cdot \left(\int_{\mathbf{r}_{b}}^{\mathbf{r}_{a}} \mathbf{r} \times d\mathbf{r}\right)\right] \\ &= H_{ab}(t) \exp\left[\frac{iB}{2} \hat{\mathbf{z}} \cdot (\mathbf{r}_{a} \times (\mathbf{r}_{a} - \mathbf{r}_{b}))\right] \end{split}$$

Here we used that  $\mathbf{r}_a \times (\mathbf{r}_a - \mathbf{r}_b) = \mathbf{r}_b \times (\mathbf{r}_a - \mathbf{r}_b)$ .

Taking the derivative of  $H_{ab}(t)$  with respect to the probe field strength B, we obtain

$$\frac{\partial H_{ab}(t)}{\partial B} = \frac{i}{2} H_{ab}(t) \left( \mathbf{r}_a \times (\mathbf{r}_a - \mathbf{r}_b) \right) \cdot \hat{\mathbf{z}}.$$
 (15)

This structure of the matrix elements of H implies that

$$\frac{\partial H(t)}{\partial B} = \frac{i}{2} \left( \mathbf{r} \times [\mathbf{r}, H(t)] \right) \cdot \hat{\mathbf{z}}.$$
 (16)

Equation (16) can be verified by taking a matrix element with  $|a\rangle$  and  $|b\rangle$  on the left and right, respectively, and comparing with Eq. (15). Comparing with Eq. (1) of the main text, and using  $\dot{\mathbf{r}}(t) = -i[\mathbf{r}, H]$ , we identify the right hand side above as minus the magnetization, -M(t). Substituting this result into Eq. (14), we obtain Eq. (2) in the main text.

## GAUGE INVARIANCE OF MAGNETIZATION DENSITY

Here we show that the magnetization density operator  $m_p(t)$ , defined in Eq. (3) of the main text, yields gaugeindependent time-averaged expectation values if and only if the density is stationary over the averaging interval  $\tau$ , i.e.,  $\langle \dot{\rho} \rangle_{\tau} = 0$ . In this case, we furthermore show that the magnetization density obeys the lattice version of Ampere's law given in Eq. (4) of the main text.

In the presence of a magnetic flux  $\phi_p$  piercing through plaquette p, the matrix elements of the Hamiltonian in the lattice site basis are given by  $H_{ab}(\phi_p) = e^{iA_{ab}(\phi_p)}H_{ab}(\phi_p = 0)$ . (Here we work in units where the lattice constant is 1). Here the vector potential  $\{A_{ab}(\phi_p)\}$  should have the following property: for a sequence of sites  $(a_1, a_2, \dots a_N)$  forming a closed counterclockwise loop on the lattice, the phase  $\sum_{n=1}^{N} A_{a_{n+1}a_n}(\phi_p)$  should equal  $\phi_p$  if the loop encloses the plaquette p, while the sum should vanish otherwise (here we set  $a_{N+1} = a_1$ ). The magnetization density operator is then given by

$$m_p(t) = -\frac{\partial H(t)}{\partial \phi_p} = -\sum_{\langle a,b\rangle} \frac{\partial H(t)}{\partial A_{ab}} \frac{\partial A_{ab}}{\partial \phi_p}, \qquad (17)$$

where the sum runs over all pairs of sites on the lattice connected by bonds.

We note that there is a gauge freedom in choosing  $A_{ab}(\phi_p)$ : if the vector potential  $\{A_{ab}(\phi_p)\}$  results in a flux  $\phi_p$  on plaquette p, then so will a vector potential  $\{A'_{ab}(\phi_p)\}$  that satisfies

$$A'_{ab}(\phi_p) = A_{ab}(\phi_p) + f_a(\phi_p) - f_b(\phi_p), \qquad (18)$$

where  $\{f_a(\phi)\}$  can be any set of scalar functions.

In order for  $\langle m_p \rangle_{\tau}$  to be gauge-invariant, the timeaveraged expectation value of the right hand side of Eq. (17) should remain unchanged if we replace  $A_{ab}$  with  $A'_{ab}$ . In order for this to be satisfied, we must have

$$\sum_{\langle a,b\rangle} \left\langle \frac{\partial H}{\partial A_{ab}} \right\rangle_{\tau} (g_a - g_b) = 0, \tag{19}$$

where  $\{g_a = \frac{\partial f_a}{\partial \phi}|_{\phi=0}\}$  are arbitrary coefficients. Equation (19) is satisfied if we require that the net current flowing into or out of every site *a* on the lattice vanishes:

$$\sum_{b\in n.n.(a)} \langle I_{ab} \rangle_{\tau} = 0, \quad I_{ab}(t) = -\frac{\partial H(t)}{\partial A_{ab}}.$$
 (20)

Here the sum runs over all sites b that are connected with a bond to site a. It is trivial to see that this condition ensures that the sum over terms proportional to  $g_a$  in Eq. (19) vanishes. The vanishing of the sum over terms proportional to  $g_b$  follows by relabeling.

The sum on the left hand side of Eq. (20) gives the net current flowing into site a, which is equal to the rate of change of density:  $\sum_{b \in n.n.(a)} I_{ab} = \dot{\rho}_a$ , where  $\rho_a$  is the density operator on site a. Therefore the gauge invariance condition for expectation values of the magnetization density, Eq. (19), is satisfied if and only if the density on every site is stationary over the time-window from 0 to  $\tau$ :  $\langle \dot{\rho}_a \rangle_{\tau} = 0$ . This condition is the lattice-analogue of the condition that the current density in the continuum must be divergence-free.

#### Ampere's law on the lattice

To prove the lattice version of Ampere's law, we first consider the case where the vector potential is given by  $A_{ab}$  on a single bond ab, in the direction from site b to site a, and zero everywhere else. In this situation the magnetic flux is zero everywhere, except for the two plaquettes p and q adjacent to the bond ab, here taken such that the direction from site b to site a is counterclockwise with respect to plaquette p. In these two neighboring plaquettes, the fluxes are given by  $\phi_p = A_{ab}$  and  $\phi_q = -A_{ab}$ , respectively. Hence, with this choice of gauge (i.e., Anonzero on a single bond),

$$\frac{\partial H(t)}{\partial A_{ab}} = \frac{\partial H(t)}{\partial \phi_p} - \frac{\partial H(t)}{\partial \phi_q}.$$
 (21)

Noting that  $\frac{\partial H(t)}{\partial A_{ab}} = -I_{ab}(t)$ , and  $m_p = -\frac{\partial H(t)}{\partial \phi_p}$ , we obtain an operator equation similar to Eq. (4) in the main text. However, this *operator equation* holds only in the specific gauge above, where A is nonzero only on the bond ab. Importantly, as shown above, the *time-averaged expectation value* of the right hand side is gauge-independent for times  $\tau$  where the density is stationary,  $\langle \dot{\rho} \rangle_{\tau} = 0$ . Therefore Eq. (21) produces meaningful physical results, and reduces to Eq. (4) of the main text, when it is used to compute time-averaged expectation values in stationary states.

### **RELATION TO WINDING NUMBER**

Here we show that the quantized value of the magnetization density for a fully-localized Floquet system on a torus,  $\bar{m}_{\infty}$ , is a topological invariant; its value is equal to W[U]/T, where W[U] is the winding number introduced in Ref. 22. Noting that the numbers W[U] and  $\bar{m}_{\infty}$  do not change when we increase the system size, provided that all Floquet states remain localized, we will consider the limit where the size L goes to infinity. In this section, we work in the Heisenberg picture.

In order to define the winding number W[U], we consider the Hamiltonian  $H(\mathbf{A}, t)$  of the system when a uniform vector potential **A** is introduced along the surface of the torus. Let  $U(\mathbf{A},t)$  be the corresponding evolution operator of the system. As an important ingredient in the computation of the winding number, we first define the effective Hamiltonian of the system,  $H_{\text{eff},\varepsilon}(\mathbf{A})$ , via:  $U(\mathbf{A},T) = e^{-iH_{\text{eff},\varepsilon}(\mathbf{A})T}$ , where the eigenvalues of  $H_{\text{eff},\varepsilon}(\mathbf{A})$  lie in the interval  $[\varepsilon, \varepsilon + 2\pi/T)$ . Here  $\varepsilon$  is chosen within one of the system's quasienergy gaps, which are present due to the finite extent of the system for any fixed L (see Ref. 22). To find the system's winding number, we define the 2*T*-periodic evolution  $U_{\varepsilon}(\mathbf{A}, t)$ , obtained by first evolving the system with Hamiltonian  $H(\mathbf{A}, t)$  in the time-interval [0, T], and then applying a static Hamiltonian  $-H_{\text{eff},\varepsilon}(\mathbf{A})$  in the time-interval [T, 2T]. The evolution operator  $\tilde{U}_{\varepsilon}(\mathbf{A},t)$  is given by  $U(\mathbf{A},t)$  in the first half of the driving, from 0 to T, and by  $e^{-iH_{\rm eff,\varepsilon}(\mathbf{A})(2T-t)}$  in

the second half of the driving. In particular, the extended evolution satisfies  $\tilde{U}_{\varepsilon}(\mathbf{A}, 2T) = 1$ .

With the definition of  $\tilde{U}_{\varepsilon}(\mathbf{A}, t)$  above, we obtain the winding number of the evolution via:

$$W[U] = \frac{1}{8\pi^2} \int_0^{2T} dt \int_0^{2\pi/L} d^2 \mathbf{A}$$
$$\operatorname{Tr} \left( \tilde{U}^{\dagger} \partial_t \tilde{U} \cdot \tilde{U}^{\dagger} \partial_{A_x} \tilde{U} \cdot \tilde{U}^{\dagger} \partial_{A_y} \tilde{U} \right) - x \leftrightarrow y. \tag{22}$$

Given that W is independent of  $\varepsilon$  (see Ref. 22), for brevity we drop the subscript  $\varepsilon$  on  $\tilde{U}$  here and below.

As a first step in our derivation, we rewrite the above formula using basic identities for the time-evolution operator. We first use the identities  $\partial_t \tilde{U} = -i\tilde{H}\tilde{U}$  and  $\partial_{A_x}\tilde{U}\cdot\tilde{U}^{\dagger} = -\tilde{U}\partial_{A_x}\tilde{U}^{\dagger}$  to obtain

$$W[U] = \frac{i\varepsilon_{\alpha\beta}}{8\pi^2} \int_0^{2T} dt \, \int_0^{2\pi/L} d^2 \mathbf{A} \operatorname{Tr}\left(\tilde{H}\partial_{A_{\alpha}}\tilde{U} \cdot \partial_{A_{\beta}}\tilde{U}^{\dagger}\right).$$

Here  $\varepsilon_{\alpha\beta}$  is the antisymmetric tensor, with  $\alpha, \beta = \{x, y\}$ . Next, we perform partial integration over  $A_{\alpha}$  and obtain

$$W[U] = \frac{i\varepsilon_{\alpha\beta}}{8\pi^2} \int_0^{2T} dt \left[ \int_0^{2\pi/L} dA_\beta \operatorname{Tr} \left( \tilde{H}\tilde{U} \cdot \partial_{A_\beta} \tilde{U}^\dagger \right)_{A_\alpha = 0}^{A_\alpha = 2\pi/L} - \int_0^{2\pi/L} d^2 \mathbf{A} \operatorname{Tr} \left( \partial_{A_\alpha} \tilde{H}\tilde{U} \cdot \partial_{A_\beta} \tilde{U}^\dagger \right) \right].$$
(23)

We now make use of the fact that we can write  $\tilde{H}(\mathbf{A} + \hat{\mathbf{e}}_{\alpha} 2\pi/L, t) = X_{\alpha}^{\dagger} \tilde{H}(\mathbf{A}, t) X_{\alpha}$ , where  $\hat{\mathbf{e}}_{\alpha}$  is the  $\alpha$ -unit vector, and  $X_{\alpha} = e^{2\pi i x_{\alpha}/L}$  (see Ref. 22 for more details). Similarly,  $\tilde{U}(\mathbf{A} + \hat{\mathbf{e}}_{\alpha} 2\pi/L, t) = X_{\alpha}^{\dagger} \tilde{U}(\mathbf{A}, t) X_{\alpha}$ . Using that  $\partial_{A_{\beta}} X_{\alpha} = 0$  when  $\alpha \neq \beta$ , together with the cyclic property of the trace, we obtain

$$\operatorname{Tr}\left(\tilde{H}\tilde{U}\cdot\partial_{A_{\beta}}\tilde{U}^{\dagger}\right)_{\mathbf{A}=\left(\frac{2\pi}{L},A_{\beta}\right)}=\operatorname{Tr}\left(\tilde{H}\tilde{U}\cdot\partial_{A_{\beta}}\tilde{U}^{\dagger}\right)_{\mathbf{A}=\left(0,A_{\beta}\right)}$$

Hence the integrand in the first term in Eq. (23) vanishes, and

$$W[U] = \frac{-i\varepsilon_{\alpha\beta}}{8\pi^2} \int_0^{2T} dt \int_0^{2\pi/L} d^2 \mathbf{A} \operatorname{Tr} \left( \partial_{A_{\alpha}} \tilde{H} \cdot \tilde{U} \partial_{A_{\beta}} \tilde{U}^{\dagger} \right).$$
(24)

Using the identity  $\partial_{A_{\beta}} \tilde{U}^{\dagger} = -\tilde{U}^{\dagger} \partial_{A_{\beta}} \tilde{U} \tilde{U}^{\dagger}$ , along with the cyclic property of the trace, we get

$$W[U] = \frac{i}{8\pi^2} \int_0^{2T} dt \, \int_0^{2\pi/L} d^2 \mathbf{A} \operatorname{Tr} \left( \tilde{U}^{\dagger} \partial_{A_{\alpha}} \tilde{H} \tilde{U} \cdot \tilde{U}^{\dagger} \partial_{A_{\beta}} \tilde{U} \right).$$

Going to the thermodynamic limit  $L \to \infty$ , we treat the integrand as constant within the **A**-interval  $[0, 2\pi/L]$ (cf. Ref. 52). Thus we arrive at the formula

$$W[U] = \frac{i}{2L^2} \int_0^{2T} dt \operatorname{Tr} \left( \tilde{U}^{\dagger} \left( \partial_{A_{\alpha}} \tilde{H} \right) \tilde{U} \cdot \tilde{U}^{\dagger} \partial_{A_{\beta}} \tilde{U} \right).$$
(25)

What we have achieved so far, with Eq. (25), is to relate the winding number to two Heisenberg picture operators,  $\tilde{U}^{\dagger}\partial_{\mathbf{A}}\tilde{U}$ , and  $\tilde{U}^{\dagger}\left(\partial_{\mathbf{A}}\tilde{H}\right)\tilde{U}$ . Below we expose the physical meaning of each of these operators, and thereby link the winding number to the system's magnetization.

#### **Displacement** operator

Having transformed the original winding number formula (22) into the form of Eq. (25), we now introduce an additional operator that will be useful in making the final connection with the magnetization. Specifically, for a system with Hamiltonian H(t), and evolution U(t), we introduce the "displacement operator"  $\Delta \mathbf{r}(t)$ :

$$\Delta \mathbf{r}(t) \equiv -iU^{\dagger}(t)\partial_{\mathbf{A}}U(t). \tag{26}$$

With this definition, we note that  $\partial_t \Delta \mathbf{r}(t) = U^{\dagger}(t) (-\partial_{\mathbf{A}} H(t)) U(t)$ . The displacement operator can be seen as the Heisenberg picture operator that measures the displacement of a particle relative to its starting point, in the sense that displacement is the time-integral of the velocity. This definition is important because the standard position operator on the torus is complicated by the necessity of imposing a branch cut due to the periodic boundary conditions. The displacement operator in Eq. (26) is insensitive to this issue.

To further elucidate the physical meaning of the displacement operator  $\Delta \mathbf{r}(t)$ , we consider the case where the system has *open boundary conditions*, where the position operator  $\mathbf{r}$  is naturally single-valued. In the lattice site basis, the Hamiltonian's matrix elements depend on the vector potential  $\mathbf{A}$  in the following way:

$$H_{ab}(\mathbf{A}) = H_{ab}e^{i\mathbf{A}\cdot(\mathbf{r}_a - \mathbf{r}_b)}.$$
(27)

Consequently,  $\frac{\partial H(t)}{\partial \mathbf{A}} = i[\mathbf{r}, H(t)]$ , and we find  $\partial_t \Delta \mathbf{r}(t) = \partial_t \mathbf{r}(t)$ , where  $\mathbf{r}(t) = U^{\dagger}(t)\mathbf{r}U(t)$  is the time-evolved position operator in the Heisenberg picture. Using the initial condition  $\Delta \mathbf{r}(0) = 0$ , we find

$$\Delta \mathbf{r}(t) = \mathbf{r}(t) - \mathbf{r}(0). \tag{28}$$

For a system with periodic boundary conditions (e.g., a torus), it is not possible to write  $\Delta \mathbf{r}(t)$  as a difference of initial and final positions, as in the above equation. However, when  $\Delta \mathbf{r}(t)$  acts on a state  $|\psi\rangle$  that stays localized within a region S that is much smaller than the size of the torus, we can ignore the boundary conditions and write

$$\Delta \mathbf{r}(t)|\psi\rangle = (\mathbf{r}_S(t) - \mathbf{r}_S)|\psi\rangle, \qquad (29)$$

where  $\mathbf{r}_S$  is a position operator defined with a branch cut outside S. (We note that the right-hand side does not depend on the exact location of the branch cut, as long as it is located far outside the region S.)

#### Relationship with magnetization density

Having defined the displacement operator, we now rewrite the winding number formula (25) in terms of this operator. Using the definition in Eq. (26), we replace  $\tilde{U}^{\dagger}\partial_{\mathbf{A}}\tilde{U}$  with  $i\Delta\tilde{\mathbf{r}}(t)$ , where  $\Delta\tilde{\mathbf{r}}(t)$  is the displacement operator for the system governed by  $\tilde{H}(t)$ . Similarly, as noted in the text below Eq. (26), we may replace  $\tilde{U}^{\dagger}(\partial_{\mathbf{A}}\tilde{H})\tilde{U}$  with  $-\partial_t\Delta\tilde{\mathbf{r}}(t)$ . Thus we obtain

$$W[U] = \frac{1}{2L^2} \int_0^{2T} dt \operatorname{Tr} \left( \Delta \tilde{\mathbf{r}}(t) \times \partial_t \Delta \tilde{\mathbf{r}}(t) \right).$$
(30)

The integrand in Eq. (30) above has a very similar form to that of the magnetization, Eq. (1) of the main text. It remains to show that this expression, which involves the displacement operator defined in Eq. (26), precisely reduces to the magnetization discussed in the main text.

Writing out the trace in terms of the (localized) Floquet eigenstates  $\{|\psi_n\rangle\}$ , and using Eq. (29), we obtain

$$W[U] = \frac{1}{2L^2} \int_0^{2T} dt \sum_n \langle \psi_n | (\tilde{\mathbf{r}}_n(t) - \mathbf{r}_n) \times \partial_t \tilde{\mathbf{r}}_n(t) | \psi_n \rangle$$

Here  $\tilde{\mathbf{r}}_n(t) \equiv \tilde{U}^{\dagger}(t)\mathbf{r}_n\tilde{U}(t)$ , where  $\mathbf{r}_n$  is a position operator, defined with a branch cut far away from the region where the state  $|\psi_n\rangle$  is localized. Using that  $\tilde{U}(2T) = 1$ , such that  $\tilde{\mathbf{r}}_n(2T) = \tilde{\mathbf{r}}_n(0) = \mathbf{r}_n$ , we find

$$W[U] = \frac{1}{2L^2} \int_0^{2T} dt \sum_n \langle \psi_n | \tilde{\mathbf{r}}_n(t) \times \partial_t \tilde{\mathbf{r}}_n(t) | \psi_n \rangle. \quad (31)$$

In the first half of the driving, i.e., for  $0 \leq t \leq T$ , the system evolves according to the original Hamiltonian H(t). Here  $\tilde{\mathbf{r}}_n(t) = \mathbf{r}_n(t) \equiv U^{\dagger}(t)\mathbf{r}_nU(t)$ , where U(t)is the corresponding evolution operator of the original system. In the second half of the driving, from T to 2T, the Hamiltonian of the system is given by  $\tilde{H}(t) =$  $-H_{\text{eff}}$ , and the time-evolution operator is given by  $\tilde{U}(t) =$  $e^{-iH_{\text{eff}}(2T-t)}$ . Using  $\tilde{\mathbf{r}}_n(t) = \tilde{U}^{\dagger}(t)\mathbf{r}_n\tilde{U}(t)$ , we then have (for  $T \leq t \leq 2T$ ):

$$\tilde{\mathbf{r}}_n(t) \times \partial_t \tilde{\mathbf{r}}_n(t) = -ie^{iH_{\rm eff}(2T-t)} \mathbf{r}_n \times [\mathbf{r}_n, H_{\rm eff}]e^{-iH_{\rm eff}(2T-t)}.$$

Using  $H_{\text{eff}} = \sum_{n} P_n \varepsilon_n$ , where  $P_n = |\psi_n\rangle \langle \psi_n|$ , we obtain

$$\langle \psi_n | \tilde{\mathbf{r}}_n(t) \times \partial_t \tilde{\mathbf{r}}_n(t) | \psi_n \rangle = -i \sum_m |\psi_n \rangle \mathbf{r}_n \times [\mathbf{r}_n, P_m] | \psi_n \rangle \varepsilon_m$$

Thus the integrand in Eq. (31) is actually constant over the interval  $T \leq t \leq 2T$ . This allows us to perform part of the integration and obtain

$$W[U] = \frac{1}{2L^2} \int_0^T dt \sum_n \langle \psi_n | \mathbf{r}_n(t) \times \partial_t \mathbf{r}_n(t) | \psi_n \rangle + \frac{iT}{2L^2} \sum_{m,n} \langle \psi_n | \mathbf{r}_n \times [\mathbf{r}_n, P_m] | \psi_n \rangle \varepsilon_m.$$
(32)

We now argue that the last term in Eq. (32) must be zero. To do this, we note that for a fully-localized system, the winding number is independent of the choice of the quasienergy zone (i.e., the position of the branch cut  $\varepsilon$ in  $H_{\text{eff},\varepsilon}$ , see Ref. 22). If we shift the quasienergy cut to the gap between  $\varepsilon_{m_0}$  and  $\varepsilon_{m_1}$ , where  $\varepsilon_{m_0}$  and  $\varepsilon_{m_1}$  are the lowest- and second lowest quasienergies, respectively, the quasienergy  $\varepsilon_{m_0}$  changes by  $2\pi/T$ , while all other quasienergies remain the same:  $\varepsilon_{m_0} \to \varepsilon_{m_0} + 2\pi/T$ . The invariance of the left-hand side of Eq. (32) under this shift of quasienergy zone implies that

$$\sum_{n} \langle \psi_n | \mathbf{r}_n \times [\mathbf{r}_n, P_{m_0}] | \psi_n \rangle = 0.$$
 (33)

Since the branch cut could be placed anywhere in the spectrum, the argument above should in fact hold for any choice of  $m_0$ . Therefore the last term in Eq. (32) must vanish, and we arrive at

$$W[U] = \frac{1}{2L^2} \int_0^T dt \sum_n \langle \psi_n | \mathbf{r}_n(t) \times \partial_t \mathbf{r}_n(t) | \psi_n \rangle.$$
(34)

Following the discussion in the main text, we identify

$$\frac{1}{2T} \int_0^T dt \, \langle \psi_n | \mathbf{r}_n(t) \times \partial_t \mathbf{r}_n(t) | \psi_n \rangle = \langle M \rangle_T^{(n)} \qquad (35)$$

as the time-averaged magnetization of Floquet eigenstate  $\boldsymbol{n}.$  Hence

$$W[U] = \frac{T}{L^2} \langle M \rangle_T, \quad \langle M \rangle_T = \sum_n \langle M \rangle_T^{(n)}, \qquad (36)$$

where  $\langle M \rangle_T$  is the total magnetization of the system when all states are occupied (on a torus). Using  $\langle M \rangle_T = L^2 \bar{m}_{\infty}$ , we finally arrive at

$$\bar{m}_{\infty} = \frac{W[U]}{T}.$$
(37)

This is what we set out to show: the magnetization density of a fully-localized Floquet system is a topological invariant, with its value equal to the winding number identified in Ref. 22, divided by the driving period, T.

#### MEASUREMENT OF MAGNETIZATION IN A COLD ATOMS EXPERIMENT

In this section, we prove Eq. (10) in the main text. We show that the time-averaged magnetization can be measured via the net *y*-component of total (pseudo)-spin of a cloud of two-component cold atoms subjected to a spin-dependent artificial magnetic field. In this section, we will work in the Heisenberg picture. For an individual atom in the experiment, the wave function before the measurement is given by

$$|\psi\rangle = \frac{1}{\sqrt{2}}|\chi\rangle \otimes (|\uparrow\rangle + |\downarrow\rangle), \qquad (38)$$

where  $|\chi\rangle$  denotes the orbital part of the atom's wave function, and the tensor product separates the orbital and spin parts of the wave function. The time evolution operator of the system for the case where the spindependent effective field acts only on the  $|\uparrow\rangle$  spin component is given by

$$\mathbb{U}(\tau) = U_B(\tau) \otimes |\uparrow\rangle \langle\uparrow| + U_0(\tau) \otimes |\downarrow\rangle \langle\downarrow|, \qquad (39)$$

where  $U_B(\tau)$  is the time-evolution operator (acting only on the system's orbital degrees of freedom) when a uniform field *B* is applied.

After an evolution time  $\tau$  in the presence of the effective field B, the atom's wave function is given by

$$|\psi(\tau)\rangle = \frac{1}{\sqrt{2}} \left( U_B(\tau) |\chi\rangle \otimes |\uparrow\rangle + U_0(\tau) |\chi\rangle \otimes |\downarrow\rangle \right).$$
(40)

Hence, at time  $\tau$ , the expectation value of the *y*-spin operator  $\sigma_y = \frac{i}{2}(|\uparrow\rangle\langle\downarrow| - |\downarrow\rangle\langle\uparrow|)$  is given by

$$\langle \sigma_y(\tau) \rangle = \frac{i}{2} \langle \chi | \left( U_B^{\dagger}(\tau) U_0(\tau) - U_0^{\dagger}(\tau) U_B(\tau) \right) | \chi \rangle.$$
 (41)

Using  $U_B(\tau) = U_0(\tau) + B \frac{\partial}{\partial B} U_B(\tau)|_{B=0} + \mathcal{O}(B^2)$ , valid in the linear response regime of weak fields, we obtain

$$\langle \sigma_y(\tau) \rangle = -iB \langle \chi | \left( U_0^{\dagger}(\tau) \frac{\partial}{\partial B} U_0(\tau) \right) | \chi \rangle + \mathcal{O}(B^2),$$
 (42)

where for brevity we write  $\frac{\partial}{\partial B}U_B(\tau)|_{B=0} \equiv \frac{\partial}{\partial B}U_0(\tau)$ . To arrive at Eq. (42), we used the identity  $\frac{\partial}{\partial B}U_0^{\dagger} \cdot U_0 = -U_0^{\dagger} \cdot \frac{\partial}{\partial B}U_0$ . Using Eq. (13) we obtain the following result, which is valid on short times where the spin precession angle remains small:

$$\langle \sigma_y(\tau) \rangle = B \int_0^\tau dt \, \langle \chi(t) | M(t) | \chi(t) \rangle + \mathcal{O}(B^2).$$
(43)

Here we have introduced the operator M(t) as a shorthand for  $-\frac{\partial H(t)}{\partial B}$ . We note that this operator, and its expectation values (for non-stationary states), in general depend on the implementation of the gauge field, see discussion below.

The above result, Eq. (43), holds for an individual atom. For a droplet of many non-interacting atoms the droplet's total y-spin  $\langle S_y \rangle$  can be obtained by summing together their individual contributions:

$$\langle S_y(NT)\rangle = BNT \sum_j \langle M \rangle_{NT}^{(j)} + \mathcal{O}(B^2),$$
 (44)

where the sum runs over all atoms j in the droplet, and  $\langle M \rangle_{\tau}^{(j)}$  denotes the time-averaged expectation value of M(t) for the atom j, taken over the interval  $0 \leq t \leq \tau$ . Importantly, for long times,  $N \to \infty$ , the particle density is stationary and  $\langle M \rangle_{NT}^{(j)}$  becomes gauge independent. In this limit,  $\sum_{i} \langle M \rangle_{NT}^{(j)} \to \langle \langle M \rangle$  and we find

$$\lim_{NT\to\infty}\frac{1}{BNT}\langle S_y(NT)\rangle = \langle\!\langle M\rangle\!\rangle + \mathcal{O}(B).$$
(45)

For a finite number of periods N, there will in general be a transient correction to the relation in Eq. (45)above. Consider a filled droplet, as described in the main text, where the many-body state is described by a single Slater determinant. Within such a state, atoms localized deep inside the bulk of the droplet (i.e., centered many localization lengths from its boundary), where all sites are filled, can be taken to be occupying Floquet eigenstates. For an atom j initialized in a Floquet eigenstate  $n, \langle M \rangle_{NT}^{(j)} = -\frac{\partial \varepsilon_n}{\partial B}$  for any integer number of periods, N. Thus atoms in the bulk do not give any transient corrections to Eq. (45). However, an atom *j* localized near the boundary of the droplet does not generically occupy a single Floquet eigenstate. In this case, the contribution of atom j to the total density is not stationary over a single period, and  $\langle M \rangle_{NT}^{(j)}$  generally depends on N. Thus the motion of atoms localized in a strip of width  $\sim \xi$ along the boundary of the droplet produces a transient deviation of  $\frac{1}{BNT}\langle S_y(NT)\rangle$  from its long-time asymptotic value  $\langle\!\langle M \rangle\!\rangle$ .

The non-universal transient depends on details of the implementation, including in particular the choice of "gauge" used for producing the effective spin-dependent magnetic field. That is, the spin rotation of an atom moving through the lattice depends explicitly on the "vector potentials"  $\mathbf{A}_{\uparrow}$  and  $\mathbf{A}_{\downarrow}$  for up and down spins, respectively, and not only on the effective magnetic fields  $\mathbf{B}_{\uparrow} = \nabla \times \mathbf{A}_{\uparrow}$  and  $\mathbf{A}_{\downarrow}$  correspond to position-dependent spin rotations of  $\mathbf{A}_{\uparrow}$  and  $\mathbf{A}_{\downarrow}$  correspond to position-dependent spin rotations around the z-axis. Since the system is initialized and measured in a fixed, spatially uniform frame, there is no symmetry under spin-dependent gauge transformations.

We now estimate the magnitude of the transient correction. To do so, we consider the case of a circular droplet of radius R, where the magnetic field is implemented in the symmetric gauge (here the origin of the coordinate system is located in the droplet's center). In the symmetric gauge, recall from Sec. that  $M(t) = -\frac{\partial H(t)}{\partial B} = \frac{1}{2} \hat{\mathbf{z}} \cdot (\mathbf{r} \times \dot{\mathbf{r}}(t))$ . For an atom at the boundary of the droplet we write  $\mathbf{r}(t) = \mathbf{R} + \delta \mathbf{r}(t)$ , where  $\mathbf{R} = \langle \langle \mathbf{r}(t) \rangle \rangle$  is a vector of length  $\sim R$  pointing from the origin to the atom's long-time-averaged position, and  $\delta \mathbf{r}(t)$  describes the motion around this point, with  $|\delta \mathbf{r}| \sim \xi$ . The time-averaged expectation value of M for an atom in the boundary region is then

$$\langle M \rangle_{NT}^{(j)} = \frac{1}{2} \hat{\mathbf{z}} \cdot \left[ \mathbf{R} \times \langle \delta \dot{\mathbf{r}} \rangle_{NT} + \langle \delta \mathbf{r} \times \delta \dot{\mathbf{r}} \rangle_{NT} \right].$$
(46)

The first term yields a contribution to  $\langle M \rangle_{NT}$  of order  $R \langle \dot{r}_{\parallel} \rangle_{NT}$ , where  $\dot{r}_{\parallel}(t)$  denotes the tangential component of the atom's velocity along the boundary. Since the atom must remain confined within a region of linear dimension  $\xi$  for all times, the N-period average of the tangential velocity takes a typical value of order  $\xi/NT$ . Therefore we expect the corresponding transient contribution to  $\langle M \rangle_{NT}^{(j)}$  to have a magnitude at most  $\sim \frac{R\xi}{NT}$ . Assuming that the atoms are initially randomly distributed within their respective localization areas (this is assured by letting particle density in the droplet reach a steady profile before the measurement begins), the *sign* of  $\langle \dot{r}_{\parallel} \rangle_{NT}$  is expected to be random. Any transient contributions to  $\langle M \rangle_{NT}^{(j)}$  from the second term in Eq. (46) involving  $\delta \mathbf{r} \times \delta \dot{\mathbf{r}}$  are expected to be relatively suppressed by a factor  $\xi/R$ , and we ignore them below.

Having estimated the scale of the transient contribution to  $\langle M \rangle_{NT}^{(j)}$  for each boundary atom, we now infer the net contribution of all atoms to the net transient deviation of  $\frac{1}{BNT} \langle S_y(NT) \rangle$  from the asymptotic value  $\langle\!\langle M \rangle\!\rangle$ . First, note that total number of atoms in the boundary region (a strip of width  $\xi$  around the perimeter of the droplet) is of order  $R\xi/a^2$ . Assuming a random sign for the contribution of each atom, we get a net transient correction with magnitude of order  $\sqrt{\frac{R\xi}{a^2}} \cdot \frac{R\xi}{NT}$ . Using  $A_{\rm loc} = \xi^2$ , and  $A_{\rm filled} \sim R^2$ , we thus obtain

$$\sum_{j} \langle M \rangle_{NT}^{(j)} = \langle\!\langle M \rangle\!\rangle + \frac{1}{NT} \mathcal{O}\left(\frac{A_{\rm loc} A_{\rm filled}}{a\sqrt{R\xi}}\right).$$
(47)

While this result was obtained for a field implemented in the symmetric gauge, analogous arguments to those above can be used for other natural implementations, e.g. the Landau gauge, to show that the transient should have the same magnitude as above.

Using Eq. (47) in Eq. (44), we see that

$$\frac{\langle S_y(NT)\rangle}{BNT} = \langle\!\langle M \rangle\!\rangle + \frac{1}{NT} \mathcal{O}\left(\frac{A_{\rm loc}A_{\rm filled}}{a\sqrt{R\xi}}\right) + \mathcal{O}(B).$$
(48)

Hence the cloud's total magnetization can be extracted from the asymptotic behaviour of the growth rate of  $\langle S_y(\tau) \rangle$  in the long-time limit. The result for the average y-spin per particle  $\langle \overline{\sigma}_y(NT) \rangle$ , in Eq.(10) in the main text, is obtained by dividing both sides of Eq. (48) with the total number of atoms,  $A_{\text{filled}}/a^2$ .

The "long time limit" in which the magnetization can be extracted should be understood as a time that is long compared with the damping of transients due to the system's initialization, but still short enough that the atoms' spin precession angle is small. The necessary separation of timescales can be guaranteed both by working at small fields, B, and by taking a large enough droplet (since the transient correction to  $\langle \overline{\sigma}_y(NT) \rangle$  decays as  $1/\sqrt{R}$ ). In practice, our numerics show that the transients can be made quite small for square droplets of only a few tens of lattice sites per side (see below and main text).

#### NUMERICAL SIMULATION

Here we provide additional details from the numerical simulations, beyond what was discussed in the main text.

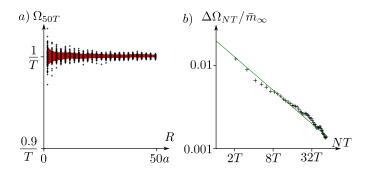


FIG. 4. Statistical behaviour of the normalized growth rate  $\Omega_{NT}$ , whose saturation value yields the long-time-averaged magnetization density. a) Normalized growth rate  $\Omega_{NT}$  as function of droplet size R, obtained for 100 disorder realizations, with parameters set as in the main text (for each R, each realization corresponds to one black cross). The red shading indicates the interval within one standard deviation from the data points' mean. b) Deviation  $\Delta\Omega_{NT}$  of the net y-spin growth rate from the expected saturation value  $\bar{m}_{\infty} = 1/T$ , as a function of the averaging time NT, taken as an rms-average over 100 disorder realizations. The data are shown in a logarithmic plot.

The magnetic field in the simulation was implemented in the Landau gauge,  $\mathbf{A} = (0, -B(x - x_0))$ , where  $x_0$  is located in the center of the lattice.

To explore the generic behavior of the system in the parameter regime used in the main text, we find and diagonalize the Floquet operator for 100 random disorder realizations, on a lattice of  $80 \times 80$  sites with periodic boundary conditions. Among all Floquet eigenstates across these 100 realizations, we find the largest localization length to be 11.7*a*, where *a* is the lattice constant. Thus we are well within the fully-localized, AFAI regime. We furthermore have compiled statistics to demonstrate how the normalized growth rate  $\Omega_{NT} \equiv \frac{1}{Ba^2NT} \langle \overline{\sigma}_y(NT) \rangle$  converges to the quantized value with system size and averaging time, which we now discuss.

In Fig. 4a we show the time-averaged magnetization density after 50 periods as function of R (the side length of the filled squared droplet) for each of the 100 realizations. For each value of R, each black cross indicates the the value obtained for a specific realization. The red area marks the interval within one standard deviation from the mean value of  $\Omega_{50T}$ , obtained from the 100 realizations. For all disorder realizations we see that  $\Omega_{50T}$ rapidly converges to the quantized value as the size of the filled region, L, is increased.

To see how the average magnetization converges to the quantized value with the averaging time, NT, we investigate the deviation  $\Delta\Omega_{NT}$  of  $\Omega_{NT}$  from the quantized value  $\bar{m}_{\infty} = 1/T$  as a function of N. The value of  $\Delta\Omega_{NT}$  is obtained as a root-mean-squared deviation, taken over the 100 realizations, in the case where a region of  $50 \times 50$  sites is initially occupied. The data are shown in a loglog plot in Fig. 4b. The linear trend indicates that the

deviation decreases with a power-law scaling behaviour. From a linear fit (green line), we find that the deviation from the quantized value decreases as  $(NT)^{-0.64}$ .

- [1] P. Titum, E. Berg, M. S. Rudner, G. Refael, and N. H. Lindner, Phys. Rev. X 6, 021013 (2016).
- [2] M. B. Hastings and S. Michalakis, Communications in Mathematical Physics 334, 433 (2015), ISSN 1432-0916.