# A Fast Factorization-based Approach to Robust PCA

Chong Peng, Zhao Kang, and Qiang Cheng

Department of Computer Science, Southern Illinois University, Carbondale, IL 62901 USA Email: {pchong,zhao.kang,qcheng}@siu.edu

Abstract-Robust principal component analysis (RPCA) has been widely used for recovering low-rank matrices in many data mining and machine learning problems. It separates a data matrix into a low-rank part and a sparse part. The convex approach has been well studied in the literature. However, state-of-the-art algorithms for the convex approach usually have relatively high complexity due to the need of solving (partial) singular value decompositions of large matrices. A non-convex approach, AltProj, has also been proposed with lighter complexity and better scalability. Given the true rank r of the underlying low rank matrix, AltProj has a complexity of  $O(r^2 dn)$ , where  $d \times n$  is the size of data matrix. In this paper, we propose a novel factorization-based model of RPCA, which has a complexity of O(kdn), where k is an upper bound of the true rank. Our method does not need the precise value of the true rank. From extensive experiments, we observe that AltProj can work only when r is precisely known in advance; however, when the needed rank parameter r is specified to a value different from the true rank, AltProj cannot fully separate the two parts while our method succeeds. Even when both work, our method is about 4 times faster than AltProj. Our method can be used as a light-weight, scalable tool for RPCA in the absence of the precise value of the true rank.

*Keywords*-robust principal component analysis; scalable; factorization; non-convex

#### I. INTRODUCTION

Principal component analysis (PCA) is a fundamental technique of exploratory data analysis and has been widely used in many data mining tasks. Given a data matrix  $X \in \mathcal{R}^{d \times n}$ , the classic PCA seeks the best rank-k approximation with complexity O(kdn). It is well known that PCA is sensitive to outliers. To combat this drawback, in the past decade, a number of approaches to robust PCA (RPCA) have been proposed, including alternating minimization [1], random sampling techniques [2, 3], multivariate trimming [4], and others [5, 6]. More recently, a new type of RPCA method has emerged and become popular [7, 8]. It assumes that X can be separated into two parts, i.e., a low-rank L and a sparse S, by solving the following problem:

$$\min_{L,S} \operatorname{rank}(L) + \lambda \|S\|_0, \quad s.t. \quad X = L + S, \qquad (1)$$

where  $\|\cdot\|_0$  is the  $\ell_0$  (pseudo) norm which counts the number of nonzero elements of a matrix, and  $\lambda > 0$  is a balancing parameter. Because minimizing the rank and the  $\ell_0$  norm in (1) is generally NP-hard, in practice, (1) is often relaxed to the following convex optimization problem [8]:

$$\min_{L,S} \|L\|_* + \lambda \|S\|_1, \quad s.t. \quad X = L + S, \tag{2}$$

where  $||L||_* = \sum_{i=1}^{\min(d,n)} \sigma_i(L)$  is the nuclear norm of L with  $\sigma_i(L)$  denoting the *i*-th largest singular value of L, and  $||S||_1 = \sum_{ij} |S_{ij}|$  is the  $\ell_1$  norm. Theoretically, under some mild conditions, (2) can exactly separate L with the true rank r from S. A number of algorithms have been developed to solve (2), including singular value thresholding (SVT) [9], accelerated proximal gradient (APG) [10], and two versions of augmented Lagrange multipliers (ALM) based approaches [11]: exact ALM and inexact ALM (IALM). Among these algorithms, the ALM based are the state-of-the-art ones for solving (2), which need to compute SVDs of  $d \times n$  matrices per iteration. To improve efficiency, another ALM based algorithm adopts PROPACK package [12], which solves only partial SVDs instead of full SVDs. However, this is still computationally costly when d and n are both large. Despite the elegant theory of the convex RPCA in (2), it has two major drawbacks: 1) When the underlying matrix has no incoherence guarantee [8], or the data get grossly corrupted, the results may be far from the underlying true ones; 2) The nuclear norm may lead to biased estimation of the rank [13]. To combat these drawbacks, [14] fixes the rank of L as a hard constraint, while [13] uses a non-convex rank approximation to more accurately approximate the rank of L, which needs to solve full SVDs. [14, 15] need only to solve partial SVDs, which significantly reduces the complexity compared to computation of full SVD; for example, AltProj has a complexity of  $O(r^2 dn)$  [15]. However, if r is not known a priori, [14, 15] may fail to recover L correctly.

To further reduce the complexity, enhance the scalability and alleviate the dependence on the knowledge of r, in this paper, we propose a factorization-based model for RPCA, where L can be decomposed as  $UCV^T$  with  $U \in \mathcal{R}^{d \times k}$ ,  $V \in \mathcal{R}^{n \times k}$ ,  $C \in \mathcal{R}^{k \times k}$ , and  $k \ll \min(d, n)$ . This model relaxes the requirement on a priori knowledge of the rank of L, assuming only that it is upper bounded by k. Scalable algorithms are developed to optimize our models efficiently. After acceptance of this paper, it came to our attention that [16] also proposed a factorization-based approach for such a problem. However, our model is distinct from [16]. Our model has two variants, one of which uses an explicit rank constraint by a matrix factorization in the case that the ground truth rank is known, while the other uses non-convex rank approximation in the case that the ground truth rank is unknown. Both variants of our model differ starkly from [16], which only considers the second case and simply uses the nuclear norm.

We summarize the contributions of this paper as follows: We propose a factorization-based model for RPCA, allowing the recovery of the low-rank component with or without a priori knowledge of its true rank. In the absence of true rank, a non-convex rank approximation is adopted, which can approximate the rank of a matrix more accurately than the nuclear norm. Efficient ALM-type optimization algorithms are developed with scalability in both d and n. This is contrasted to AltProj whose cost is  $O(r^2 dn)$ . This difference is important when d and n are large. Empirically, extensive experiments testify to the effectiveness of our model and algorithms both quantitatively and qualitatively in various applications.

#### II. RELATED WORK

The convex RPCA (2) has been thoroughly studied [9]. To exploit the example-wise sparsity of the sparse component,  $\ell_{2,1}$  norm has been adopted [17, 18]:

$$\min_{L,S} \|L\|_* + \lambda \|S\|_{2,1}, \quad s.t. \quad X = L + S, \tag{3}$$

where  $\|\cdot\|_{2,1}$  is defined to be the sum of  $\ell_2$  norms of column vectors of a matrix. When a matrix has large singular values, the nuclear norm may be far from an accurate approximation of the rank. Non-convex rank approximations have been considered in a number of applications, such as subspace clustering [19, 20]. A non-convex rank approximation has also been used in RPCA [13], which replaces the nuclear norm in (3) by a non-convex rank approximation  $\|L\|_{\gamma} = \sum_{i} \frac{(1+\gamma)\sigma_i(L)}{\gamma+\sigma_i(L)}$ , with  $\gamma > 0$ , and  $\sigma_i(L)$  being the *i*-th largest singular value of L. The above approaches usually need to solve SVDs. When the matrix involved is large, the complexity of RPCA, several approaches have been attempted. For example, AlgProj [15] uses non-convex alternating minimization techniques in RPCA and admits  $O(r^2 dn)$  complexity. [16] uses a factorization approache:

$$\min_{U,V,S} \|V\|_* + \lambda \|S\|_1, \quad s.t.X = UV^T + S, U^T U = I,$$
(4)

which solves SVDs of thin matrices and hence admits scalability, where I is identity matrix with proper size.

### III. FAST FACTORIZATION-BASED RPCA

In this section, we formulate the Fast Factorization-based RPCA (FFP). We model the data as  $X = UCV^T + S$ , where S is a sparse component and  $L = UCV^T$  is a low-rank approximation of X with  $C \in \mathcal{R}^{k \times k}$  being the core matrix,  $U \in \mathcal{R}^{d \times k}$ ,  $V \in \mathcal{R}^{n \times k}$  satisfying  $U^T U = V^T V = I$  with I being an identity matrix of a proper size. It is seen

that the factorization provides a natural upper bound for the rank of the low-rank component of X. The upper bound, which is k, can be used to relax the stringent requirement on the knowledge of the true rank by AltProj algorithm. To capture the sparse structure of S, we adopt  $\ell_1$  norm to obtain sparsity. Thus, we consider the following objective function:

$$\min_{S,C,U^T U = I, V^T V = I} \|S\|_1 \quad s.t. \quad X = U C V^T + S.$$
(5)

For many applications, the true rank of L, which is r, is known. In the presence of this prior knowledge, we let k = r in 5. However, when this information on r is not present, 5 may lack the desired capability of recovering L with a (unknown) rank of r while an arbitrary k used. In this situation, we propose to marry the advantages of the convex and fixed-rank RPCA approaches, yielding the following optimization problem:

$$\min_{\substack{S,C,U,V\\ s.t.}} \|S\|_1 + \lambda \|UCV^T\|_*$$
s.t.  $X = UCV^T + S, \quad U^T U = I, \quad V^T V = I,$ 
(6)

where  $\lambda > 0$  is a balancing parameter. Even in the case that knowledge of the precise value of r is not available, a proper  $k \ge r$  can still be chosen because, in the worst case, we may let  $k = \min(d, n)$ . Oftentimes, with domain information on the application at hand, an upper bound  $k \ll \min(d, n)$  can be obtained. It has been shown that the nuclear norm can not approximate the true rank well if there are dominant singular values in a matrix, and nonconvex rank approximations may help improve learning performance [13]. Here, we adopt a log-determinant rank approximation [20],  $||Y||_{ld} = \log \det(I + (Y^TY)^{\frac{1}{2}})$ , to obtain the following RPCA model:

$$\min_{\substack{S,C,U,V\\ s.t.}} \|S\|_1 + \lambda \|UCV^T\|_{ld}$$
(7)
(7)
(7)

Due to the fact that

$$\|UCV^{T}\|_{ld} = \log \det(I + (VC^{T}U^{T}UCV^{T})^{\frac{1}{2}})$$
  
=  $\log \det(I + (C^{T}C)^{\frac{1}{2}}) = \|C\|_{ld},$  (8)

model 7 can be reduced to the following model:

$$\min_{\substack{S,C,U,V\\s.t.}} \|S\|_1 + \lambda \|C\|_{ld}$$
s.t.  $X = UCV^T + S$ ,  $U^TU = I$ ,  $V^TV = I$ .
$$(9)$$

We name models (5) and (9) Fixed Rank FFP (F-FFP) and Unfixed Rank FFP (U-FFP), respectively.

# IV. OPTIMIZATION

The augmented Lagrange functions of (5) and (9) are

$$\min_{S,C,U^T U = V^T V = I} \|S\|_1 + \frac{\rho}{2} \|X - UCV^T - S + \Theta/\rho\|_F^2,$$
(10)

and

$$\min_{\substack{S,C,U,V\\ s.t. \quad U^T U = I, V^T V = I,}} \|S\|_1 + \lambda \|C\|_{ld} + \frac{\rho}{2} \|X - UCV^T - S + \frac{1}{\rho} \Theta\|_F^2$$
(11)

respectively. The derivations for optimization are similar to those in [20]. We summarize the optimization in Algorithm 1. Here, we define  $\mathcal{P}(\cdot)$  and  $\mathcal{Q}(\cdot)$  to be the left and right singular vectors of a matrix from thin SVD, and define the operator  $\mathcal{D}_{\tau}(D) = \mathcal{P}(D) \operatorname{diag} \{\sigma_i^*\} (\mathcal{Q}(D))^T$ , with

$$\sigma_i^* = \begin{cases} \xi, & \text{if } f_i(\xi) \le f_i(0) \text{ and } (1 + \sigma_i(D))^2 > 4\tau, \\ 0, & \text{otherwise,} \end{cases}$$
(12)

with  $f_i(x) = \frac{1}{2}(x - \sigma_i(D))^2 + \tau \log(1 + x)$ , and  $\xi = \frac{\sigma_i(D) - 1}{2} + \sqrt{\frac{(1 + \sigma_i(D))^2}{2} - \tau}$ .

# Algorithm 1 F-FFP for Solving 5 (and, U-FFP for Solving 9)

```
1: Input: X, k, \lambda, \rho, \kappa > 1, t_{max}

2: Initialize: S, U, V, \Theta, \rho, and t = 0.

3: repeat

4: S_{ij} = (|[X - UCV^T + \Theta/\rho]_{ij} - 1/\rho|) \operatorname{sgn}([X - UCV^T + \Theta/\rho]_{ij})

5: V = \mathcal{P}((X - S + \Theta/\rho)^T UC)(\mathcal{Q}((X - S + \Theta/\rho)^T UC))^T

6: U = \mathcal{P}((X - S + \Theta/\rho)VC^T)(\mathcal{Q}((X - S + \Theta/\rho)VC^T))^T

7: (For F-FFP)C = U^T(X - S + \Theta/\rho)V

8: (For U-FFP)C = \mathcal{D}_{\lambda/\rho}(U^T(X - S + \Theta/\rho)V)

9: \Theta = \Theta + \rho(X - UCV^T - S), \rho = \rho\kappa

10: until t \ge t_{max} or convergence

11: Output: S, U, V, C
```

### A. Complexity Analysis

Given that  $k \ll \min(d, n)$ , both F-FFP and U-FFP have complexity O(ndk).

#### V. EXPERIMENTS

To evaluate the proposed model and algorithms, we consider three important applications: foreground-background separation, shadow removal from face images, and anomaly detection. We compare our algorithms with the state-of-theart methods, including IALM<sup>1</sup> [8] and AltProj<sup>2</sup>, both of which make use of the PROPACK package [12] to solve SVDs for efficiency. All experiments in this section are conducted using Matlab on a dual-core Intel Xeon E3-1240 V2 3.40 GHz Linux Server with 8 GB memory. For purpose of reproductivity, we provide our codes on the website<sup>3</sup>.

# A. Foreground-background separation

Foreground-background separation is to detect moving objects or interesting activities in a scene, and remove background(s) from a video sequence. For this task, we use 15 datasets, as listed in the first column of Table I, among which the first 11 contain a single background while the rest 4 have 2 backgrounds<sup>4</sup>. In this case, we have r = 1 and 2 for the first 11 and last 4 datasets, respectively. For each dataset, the data matrix is constructed by treating all vectorized frames as columns<sup>5</sup>. In the following, we test F-FFP and U-FFP in two cases according to whether r is known.

1) Case 1 (r is known): We set k = r for F-FFP and AltProj. We terminate all methods after 200 iterations or when  $\frac{||X-L-S||_F}{||X||_F} \leq 10^{-3}$  is reached. For IALM, we fix  $\rho = 0.0001$  and  $\kappa = 1.5$  for all these data sets for fast convergence and good visual quality. The balancing parameter is chosen as the theoretical one [8]. For Altproj, the default parameters are used. For F-FFP, we use the same  $\rho$  and  $\kappa$  as IALM. Without specification, the parameter settings remain the same throughout this paper.

The numerical results are reported in Table I. It is observed that IALM separates S more sparsely but fails to recover L with low rank, while F-FFP and AltProj recover L properly. F-FFP generates more sparse S than AltProj for most of the datasets. All these methods have competitive fitting error. However, it is possible for F-FFP to obtain more accurate fitting if the same iterations or time is provided as IALM or AltProj. Furthermore, F-FFP needs the least amount of time on all these datasets.

2) Case 2 (r is unknown): k is specified as a tight upper bound of r based on domain knowledge on the video. In this test, we set k = 5 on all datasets and compare U-FFP with AltProj and IALM<sup>6</sup>. For U-FFP,  $\lambda$  is chosen from  $1e\{6, 7, 8, 9\}$ . We show the numerical results in Table II. It is observed that U-FFP is still able to recover L with the true rank, whereas AltProj fails in this case. Besides, the time cost of U-FFP increases slightly by less than 1 second for most of the datasets while the time cost of AltProj increases by about 10-20 seconds.

We also show some video frames in Figure 1 and the visual results in Figure 2. It is observed that the backgrounds recovered by IALM still have shadows; AltProj separates foreground and background well with k known, but the backgrounds are not clean when k is unknown; both F-FFP and U-FFP can successfully separate foreground and background from the video.

### B. Shadow removal from face images

Learning face is an important topic in pattern recognition; however, shadows make it more challenging. There are often shadows on face images due to varying lighting conditions [21]. Therefore, it is crucial to handle shadows, peculiarities

http://perception.i2r.a-star.edu.sg/bk\_model/bk\_index.html

<sup>&</sup>lt;sup>1</sup>http://perception.csl.illinois.edu/matrix-rank/sample\_code.html#RPCA.

<sup>&</sup>lt;sup>2</sup>http://www.personal.psu.edu/nsa10/codes.html.

<sup>&</sup>lt;sup>3</sup>https://www.researchgate.net/publication/308174615\_codes\_icdm2016

<sup>&</sup>lt;sup>4</sup>Datasets used in this subsection can be found at:

http://limu.ait.kyushu-u.ac.jp/dataset/en/

http://wordpress-jodoin.dmi.usherb.ca/dataset2012/

http://research.microsoft.com/en-us/um/people/jckrumm/wallflower/testimages.htm. <sup>5</sup>For computational ease, down-sampling is performed on Camera Parameter, Highway, Office, Shopping Mall, Pedestrian, and Time of Day data sets.

<sup>&</sup>lt;sup>6</sup>Here the results of IALM are not shown since they are the same as Case 1.

Table I: Results on Different Datasets with r Known

D	1.1.1	$\mathbf{D} = 1 \langle \mathbf{I} \rangle$		$  X-L-S  _F$		# 6 GM /D	ar:
Data	Method	Rank(L)	$\ S\ _0/(dn)$	$  X  _F$	# of Iter.	# of SVDs	Time
Highway	AltProj	1	0.9331	2.96e-4	37	38	49.65
	IALM	539	0.8175	6.02e-4	12	13	269.10
	F-FFP	1	0.8854	5.74e-4	24	24	14.83
	AltProj	1	0.8018	9.40e-4	51	52	84.43
Office	IALM	374	0.7582	9.46e-4	11	12	230.53
	F-FFP	1	0.8761	5.33e-4	24	24	19.92
	AltProj	1	0.8590	5.20e-4	35	36	44.64
PETS2006	IALM	293	0.8649	5.63e-4	12	13	144.26
	F-FFP	1	0.8675	5.61e-4	24	24	14.33
Shopping	AltProj	1	0.9853	3.91e-5	45	46	45.35
Mall	IALM	328	0.8158	9.37e-4	11	12	123.99
Ivian	F-FFP	1	0.9122	7.70e-4	23	23	11.65
	AltProj	1	0.5869	9.32e-4	41	42	37.90
Pedestrian	IALM	35	0.8910	5.69e-4	11	12	36.18
Pedestrian	F-FFP	1	0.6023	9.98e-4	22	22	10.53
Destatase	AltProj	1	0.9747	1.17e-4	44	45	107.15
Bootstrap	IALM	1146	0.8095	6.27e-4	12	13	1182.92
	F-FFP	1	0.9288	7.71e-4	23	23	25.38
W.	AltProj	1	0.8890	3.97e-4	47	48	27.27
Water	IALM	224	0.7861	5.32e-4	12	13	51.00
Surface	F-FFP	1	0.8355	9.91e-4	23	23	5.68
	AltProj	1	0.9790	9.50e-5	41	42	54.1
Campus	IALM	488	0.8136	9.30e-4	11	12	242.59
1	F-FFP	1	0.9378	6.26e-4	23	23	12.85
	AltProj	1	0.8280	7.46e-4	40	41	102.41
Curtain	IALM	834	0.7398	6.84e-4	12	13	747.36
	F-FFP	1	0.8680	6.28e-4	24	24	27.51
	AltProj	1	0.9113	2.91e-4	50	51	23.90
Fountain	IALM	102	0.8272	4.91e-4	12	13	25.62
	F-FFP	1	0.8854	4.89e-4	24	24	5.00
	AltProj	1	0.9152	2.29e-4	40	41	110.75
Escalator	IALM	957	0.7744	7.76e-4	11	12	1,040.91
Airport	F-FFP	1	0.8877	5.45e-4	23	23	30.78
	AltProj	2	0.9243	1.88e-4	39	41	47.32
Lobby	IALM	223	0.8346	6.19e-4	12	13	152.54
Lobby	F-FFP	223	0.8524	6.42e-4	24	24	15.20
	AltProj	2	0.9050	2.24e-4	47	49	87.35
Light Switch-2	IALM	591	0.7921	7.93e-4	12	13	613.98
	F-FFP	2	0.8323	7.54e-4	24	24	24.12
Camera Parameter	AltProj	2	0.8806	5.34e-4	47	49	84.99
	IALM	607	0.8800	6.86e-4	12	13	433.47
	F-FFP	2	0.8684	6.16e-4	24	24	22.25
	AltProj	2	0.8646	4.72e-4	44	46	61.63
Time Of Day	IALM	351	0.8646	4.72e-4 6.12e-4	13	14	265.87
	F-FFP	2	0.8441	6.81e-4	25	25	18.49
	г-ггр	2	0.8441	0.816-4	23	23	18.49

For IALM and AltProj, (partial) SVDs are for  $d \times n$  matrices. For F-FFP, SVDs are for  $n \times k$  matrices, which are computationally far less expensive than those required by IALM and AltProj.



Figure 1: (1) is a frame from Highway and (2)-(3) are two frames from Light Switch-2.

and saturations on face images, so as to improve the learning capability on face image data. This can be handled with RPCA, because clean images reside in a low-rank subspace while the shadows correspond to sparse components. Following [8, 13], we use Extended Yale B (EYaleB) dataset [22] for this test. Out of 38 persons in this dataset, we choose the first two subjects. For each subject, there are 64 heavily

Table II: Results on Datasets with r Unknown

Data	Method	Rank(L)	$\ S\ _0/(dn)$	$\frac{\ X-L-S\ _{F}}{\ X\ _{F}}$	# of Iter.	# of SVDs	Time
Highway	AltProj	5	0.9007	3.66e-4	43	48	75.60
	U-FFP	1	0.8854	5.75e-4	24	24+24+24	18.02
Office	AltProj	5	0.7159	8.61e-4	47	52	98.54
Office	U-FFP	1	0.8761	5.40e-4	24	24+24+24	24.40
	AltProj	5	0.8543	6.15e-4	39	43	63.33
PETS2006	U-FFP	1	0.8675	5.61e-4	24	24+24+24	17.29
Shopping	AltProj	5	0.9611	9.82e-5	41	46	63.34
Mall	U-FFP	1	0.9122	7.70e-4	23	23+23+23	14.37
	AltProj	5	0.6202	6.37e-4	44	49	58.10
Pedestrian	U-FFP	1	0.6714	5.65e-4	23	23+23+23	12.40
Bootstrap	AltProj	5	0.9875	3.02e-4	47	52	169.06
	U-FFP	1	0.9288	7.70e-4	23	23+23+23	31.03
Water	AltProj	5	0.9090	2.38e-4	46	50	33.78
Surface	U-FFP	1	0.8355	9.77e-4	23	23+23+23	7.27
Commun	AltProj	5	0.9482	3.18e-5	46	51	92.90
Campus	U-FFP	1	0.9377	6.26e-4	23	23+23+24	16.29
Curtain	AltProj	5	0.8079	8.82e-4	36	39	101.79
Curtain	U-FFP	1	0.8680	6.28e-4	24	24+24	34.33
Fountain	AltProj	5	0.7435	7.55e-4	48	52	32.24
rountain	U-FFP	1	0.8852	4.91e-4	24	24+24+24	6.26
Escalator	AltProj	5	0.8474	8.43e-4	43	48	162.49
Airport	U-FFP	1	0.8877	5.45e-4	23	23+23+23	39.70
Labbra	AltProj	5	0.9176	1.71e-4	40	44	61.50
Lobby	U-FFP	2	0.8523	6.42e-4	24	24+24+24	17.91
Light	AltProj	5	0.8507	4.29e-4	37	41	80.37
Switch-2	U-FFP	2	0.8329	7.57e-4	24	24+24+24	28.53
Camera	AltProj	5	0.7311	8.34e-4	50	55	147.28
Parameter	U-FFP	2	0.8689	6.26e-4	24	24+24+24	26.35
Time Of	AltProj	5	0.8651	4.61e-4	46	51	73.35
Day	U-FFP	2	0.8425	7.20e-4	25	25+25+25	21.83

For AltProj, (partial) SVDs are performed on  $d \times n$  matrices. For U-FFP, SVDs are for  $d \times k$ ,  $n \times k$ , and  $k \times k$  matrices, which are computationally far less expensive than those required by AltProj.

corrupted images of size  $192 \times 168$  taken under varying lighting conditions. Each image is vectorized into a column of a  $32,256 \times 64$  data matrix. It is natural to assume that the face images of the same person reside in a rank one space, hence we have r = 1.

First, we consider the case where r is known. Following [8, 13], IALM, AltProj, and F-FFP are applied to each subject and the quantitative and visual results are shown in Table III and Figure 3, respectively. It is observed from Figure 3 that AltProj and F-FFP can successfully remove shadows from face images. The majority of shadows can be removed by IALM, but some still remain. From Table III, we can see that AltProj and F-FFP can recover the lowrank component with exactly rank 1, while IALM recovers L which has a higher rank. Then, we consider the case where ris unknown. Following the setting in V-A, we set k = 5 and apply AltProj and U-FFP to each subject. The quantitative and visual results are shown in Table IV and Figure 4, respectively. It is observed from Table IV that U-FFP has similar visual results as F-FFP while AltProj appears unable to remove shadows completely. Quantitatively as shown in Table IV, AltProj gives an L that has a higher rank while U-FFP gives an L that has the true rank. Besides, the proposed U-FFP is the fastest among all these methods.




Figure 2: Foreground-background separation in the Highway and Light Switch-2 videos corresponding to (1)-(3) in Figure 1, respectively. From left to right are results of IALM, AltProj (with k), F-FFP, AltProj (with r = 5), and U-FFP, respectively. For every two panels that are grouped together, the top and bottom are recovered background and foreground, respectively.

Table III: Recovery Results of Face Data with k = 1

	Data	Method	$\operatorname{Rank}(Z)$	$  S  _0/(dn)$	$\frac{\ X-Z-S\ _F}{\ X\ _F}$	# of Iter.	# of SVDs	Time
	Subject 1	AltProj	1	0.9553	8.18e-4	50	51	4.62
		IALM	32	0.7745	6.28e-4	25	26	2.43
		F-FFP	1	0.9655	8.86e-4	36	36	1.37
	Subject 2	AltProj	1	0.9755	2.34e-4	49	50	5.00
		IALM	31	0.7656	6.47e-4	25	26	2.66
		F-FFP	1	0.9492	9.48e-4	36	36	1.37

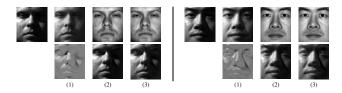


Figure 3: Shadow removal results for subjects 1 and 2 from EYaleB data. For each of the two parts, the top left is the original image and the rest are recovered clean images (top) and shadows (bottom) by (1) IALM, (2) AltProj, and (3) F-FFP, respectively.

Table IV: Recovery Results of Face Data with k = 5

	Data	Method	$\operatorname{Rank}(Z)$	$\ S\ _0/(dn)$	$\frac{\ X-Z-S\ _F}{\ X\ _F}$	# of Iter.	# of SVDs	Time
Subject Subject	Subject 1	AltProj	5	0.9309	3.93e-4	51	55	6.08
		U-FFP	5	0.9647	8.40e-4	36	36+36+36	1.69
	Subject 2	AltProj	5	0.8903	6.40e-4	54	58	7.92
	Subject 2	U-FFP	1	0.9651	5.72e-4	37	37+37+37	1.74

### C. Anomaly Detection

Given a number of images from one subject, they form a low-dimensional subspace. Any image significantly different from the majority of the images can be regarded as an outlier; besides, fewer images from another subject can be

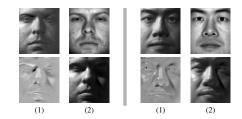


Figure 4: Shadow removal results for subjects 1 and 2 from EYaleB data. The top panel are the recovered clean images and the bottom panel are the shadows by (1) AltProj and (2) U-FFP, respectively.  $\lambda = 2e4$  for U-FFP.



Figure 5: Selected '1's and '7's from USPS dataset.

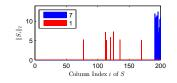


Figure 6:  $\ell_2$ -norms of the rows of S.

11 11 11 777777777777777

Figure 7: Outliers including some unusual '1's and all '7's identified by F-FFP.

regarded as outliers. Anomaly detection is to identify such kinds of outliers. USPS dataset contains 9,298 images of hand-written digits of size  $16 \times 16$ . Following [13], among these images, we select the first 190 images of '1's and the last 10 of '7's and construct a data matrix of size  $256 \times 200$ by regarding each vectorized image as a column. Since the number of '1's is far greater than '7's, the former is the dominant digit, while the images of the latter are outliers. The true rank of L should be 1. Some examples of these selected images are shown in Figure 5. It is observed that besides '7's, some '1's are quite different from the majority. Therefore, anomaly detection, in this case, is to detect not only the '7's, but also the anomaly of '1's. After applying F-FFP, the columns in S that correspond to anomalies contain relatively larger values. We use  $\ell_2$  norm to measure every column of S and show the values in Figure 6. These outliers can be identified by finding the columns with the highest bars. For ease of visualization, we vanish all those values that are smaller than 5 in Figure 6. The corresponding digits are shown in Figure 7 as outliers, which include all '7's and several unusual '1's.

#### D. Scalability

To numerically illustrate the scalability of F-FFP and U-FFP, we test the time cost versus the values of n and d,

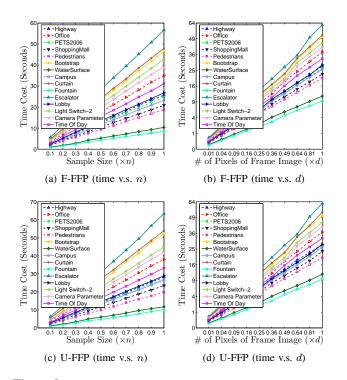


Figure 8: Plots of time cost of F-FFP and U-FFP as functions of data size and dimension.

respectively. To test how the computation time increases with n, we uniformly sample a partition of the frames with the sampling rate in  $\{0.1, 0.2, \dots, 1.0\}$  and keep all pixels for each frame. To test the relationship of time with respect to d, we use all frames and down-sample each frame with different rates varying over  $\{0.1^2, 0.2^2, \dots, 1.0^2\}$ , to keep the spatial information of each frame. We run F-FFP and U-FFP with 50 iterations in 10 repeated runs and we report the average time in Figure 8. It is observed that the time cost increases essentially linearly with both n and d for both F-FFP and U-FFP.

# VI. CONCLUSION

In this paper, we propose a new, factorization-based RPCA model. Non-convex rank approximation is used to minimize the rank when the ground truth is unknown. ALM-type optimization is developed for solving the model. Our model and algorithms admit scalability in both data dimension and sample size, suggesting a potential for real world applications. Extensive experiments testify to the effectiveness and scalability of the proposed model and algorithms both quantitatively and qualitatively.

### ACKNOWLEDGMENT

Qiang Cheng is the corresponding author. This work is supported by National Science Foundation under grant IIS-1218712, National Natural Science Foundation of China, under grant 11241005, and Shanxi Scholarship Council of China 2015-093.

#### REFERENCES

- Q. Ke and T. Kanade, "Robust l<sub>1</sub> norm factorization in the presence of outliers and missing data by alternative convex programming," in *Computer Vision and Pattern Recognition*, 2005. CVPR 2005. IEEE Computer Society Conference on, vol. 1. IEEE, 2005, pp. 739–746.
- [2] R. Maronna, D. Martin, and V. Yohai, *Robust statistics*. John Wiley & Sons, Chichester. ISBN, 2006.
- [3] F. De La Torre and M. J. Black, "A framework for robust subspace learning," *International Journal of Computer Vision*, vol. 54, no. 1-3, pp. 117–142, 2003.
- [4] R. Gnanadesikan and J. R. Kettenring, "Robust estimates, residuals, and outlier detection with multiresponse data," *Biometrics*, pp. 81– 124, 1972.
- [5] L. Xu and A. L. Yuille, "Robust principal component analysis by self-organizing rules based on statistical physics approach," *Neural Networks, IEEE Transactions on*, vol. 6, no. 1, pp. 131–143, 1995.
- [6] C. Croux and G. Haesbroeck, "Principal component analysis based on robust estimators of the covariance or correlation matrix: influence functions and efficiencies," *Biometrika*, vol. 87, no. 3, pp. 603–618, 2000.
- [7] J. Wright, A. Ganesh, S. Rao, Y. Peng, and Y. Ma, "Robust principal component analysis: Exact recovery of corrupted low-rank matrices via convex optimization," in *Advances in neural information processing systems*, 2009, pp. 2080–2088.
- [8] E. J. Candès, X. Li, Y. Ma, and J. Wright, "Robust principal component analysis?" *Journal of the ACM (JACM)*, vol. 58, no. 3, p. 11, 2011.
- [9] J.-F. Cai, E. J. Candès, and Z. Shen, "A singular value thresholding algorithm for matrix completion," *SIAM Journal on Optimization*, vol. 20, no. 4, pp. 1956–1982, 2010.
- [10] K.-C. Toh and S. Yun, "An accelerated proximal gradient algorithm for nuclear norm regularized linear least squares problems," *Pacific Journal of Optimization*, vol. 6, no. 615-640, p. 15, 2010.
- [11] Z. Lin, M. Chen, and Y. Ma, "The augmented lagrange multiplier method for exact recovery of corrupted low-rank matrices," arXiv preprint arXiv:1009.5055, 2010.
- [12] X. Ding, L. He, and L. Carin, "Bayesian robust principal component analysis," *Image Processing, IEEE Transactions on*, vol. 20, no. 12, pp. 3419–3430, 2011.
- [13] Z. Kang, C. Peng, and Q. Cheng, "Robust pca via nonconvex rank approximation," in *Data Mining (ICDM), 2015 IEEE International Conference on.* IEEE, 2015, pp. 211–220.
- [14] W. K. Leow, Y. Cheng, L. Zhang, T. Sim, and L. Foo, "Background recovery by fixed-rank robust principal component analysis," in *Computer Analysis of Images and Patterns*. Springer, 2013, pp. 54–61.
- [15] P. Netrapalli, U. Niranjan, S. Sanghavi, A. Anandkumar, and P. Jain, "Non-convex robust pca," in *Advances in Neural Information Pro*cessing Systems, 2014, pp. 1107–1115.
- [16] G. Liu and S. Yan, "Active subspace: Toward scalable low-rank learning," *Neural computation*, vol. 24, no. 12, pp. 3371–3394, 2012.
- [17] H. Xu, C. Caramanis, and S. Sanghavi, "Robust pca via outlier pursuit," in Advances in Neural Information Processing Systems, 2010, pp. 2496–2504.
- [18] M. McCoy, J. A. Tropp *et al.*, "Two proposals for robust pca using semidefinite programming," *Electronic Journal of Statistics*, vol. 5, pp. 1123–1160, 2011.
- [19] C. Peng, Z. Kang, H. Li, and Q. Cheng, "Subspace clustering using log-determinant rank approximation," in *Proceedings of the 21th ACM SIGKDD International Conference on Knowledge Discovery and Data Mining.* ACM, 2015, pp. 925–934.
- [20] C. Peng, Z. Kang, M. Yang, and Q. Cheng, "Feature selection embedded subspace clustering," *IEEE Signal Processing Letters*, vol. 23, no. 7, pp. 1018–1022, July 2016.
- [21] R. Basri and D. W. Jacobs, "Lambertian reflectance and linear subspaces," *Pattern Analysis and Machine Intelligence, IEEE Transactions on*, vol. 25, no. 2, pp. 218–233, 2003.
- [22] A. S. Georghiades, P. N. Belhumeur, and D. J. Kriegman, "From few to many: Illumination cone models for face recognition under variable

lighting and pose," Pattern Analysis and Machine Intelligence, IEEE Transactions on, vol. 23, no. 6, pp. 643–660, 2001.