## arXiv:1609.04627v1 [cond-mat.str-el] 15 Sep 2016

## Non-Abelian fermion parity interferometry of Majorana bound states in a Fermi sea

D. Dahan,<sup>1</sup> M. Tanhayi Ahari,<sup>2</sup> G. Ortiz,<sup>2,3</sup> B. Seradjeh,<sup>2</sup> and E. Grosfeld<sup>1</sup>

<sup>1</sup>Department of Physics, Ben-Gurion University of the Negev, Beer-Sheva 8410501, Israel

<sup>3</sup>Department of Physics, University of Illinois, 1110 W Green Street, Urbana, Illinois 61801, USA

(Dated: June 30, 2022)

We study the quantum dynamics of Majorana and regular fermion bound states coupled to a onedimensional lead. The dynamics following the quench in the coupling to the lead exhibits a series of dynamical revivals as the bound state propagates in the lead and reflects from the boundaries. We show that the nature of revivals for a single Majorana bound state depends uniquely on the presence of a resonant level in the lead. When two spatially separated Majorana modes are coupled to the lead, the revivals depend only on the phase difference between their host superconductors. Remarkably, the quench in this case effectively performs a fermion-parity interferometry between Majorana bound states, revealing their unique non-Abelian braiding. Using both analytical and numerical techniques, we find the pattern of fermion parity transfers following the quench, study its evolution in the presence of disorder and interactions, and thus, ascertain the fate of Majorana in a rough Fermi sea.

Introduction.—One of the most intriguing features of a topological phase is the emergence of low-energy quasiparticles with fractional quantum numbers. Two examples of this fractionalization are solitons with fractional charge [1, 2] and Majorana bound states (MBS) with non-Abelian exchange statistics [3, 4]. The MBSs are of particular interest due to their potential application in topological quantum computation [5]. While the existence of these fractional excitations has been proposed theoretically in many systems [6-15], the experimental effort for their realization and detection is still the subject of vigorous current research. Recently, a number of groups have reported observing signatures of MBSs [16–20]. However, these experiments are spectroscopic in nature and, thus, do not provide evidence of their non-Abelian statistics. In order to do so, one needs to perform a suitable interferometry [21–25], which is typically harder to do.

In this paper, we propose a fermion-parity interferometry based on the quantum dynamics of bound states after a quench couples them to a metallic lead. The dynamics of the ground state after such a quench shows revivals [26, 27] at integer multiples of return time  $\tau =$  $2L/v_F$ , where L is the length and  $v_F$  the Fermi velocity of the lead. Some aspects of such quench dynamics have been recently studied [28–36]. In our case, after the quench the bound state leaks out to the lead on a timescale  $1/\Gamma = 2v_F/\lambda^2$  where  $\lambda$  is the strength of the quenched coupling [29]. The resulting wavepacket then propagates in the lead at a velocity  $\sim v_F$  and returns to the original position at time  $\tau$ . At this time it tunnels back to the original bound state, simultaneously balanced with the leakout process, thus partially reviving the original state. For  $\Gamma \tau \gg 1$ , the revivals are the main aspect of the dynamics as the bound states shuttle back and forth along the lead. Thus, they may be intuitively expected to provide a setting for such an interferometry on the bound states and reveal their exchange statistics.

Motivated by this observation, we consider a lead coupled to one or two such bound states and study the quantum dynamics after a quench in the tunneling amplitudes. Remarkably, we find a unique pattern of fermion parity transfers accompanying the revivals of MBSs, due to their nonlocal encoding of fermion parity. For regular fermion bound states (including Andreev bound states), fermion parity is encoded locally and no fermion parity transfers occur. We present analytical solutions for an effective low-energy theory of the quench dynamics of Majorana and regular fermion bound states. We also report numerical solutions to a full lattice model, which allow us to study the effects of potential disorder and local interactions in the lead.

In all cases, we find unique dynamical signatures of MBSs. The quench dynamics of MBSs in the lead effectively performs a fermion-parity interferometry, revealing their non-Abelian braiding. In the presence of disorder and interactions in the lead, this pattern is eventually washed out after several return cycles. Nevertheless, the pattern of fermion parity transfers remains robust, thus providing a smoking gun for MBS detection.

Low-energy effective theory.—Our interferometer is composed of a system (s) in a gapped phase hosting regular or Majorana bound states, and a metallic lead (l) joined after a quench in a tunneling region (t), with the time-dependent Hamiltonian  $H(t) = H_{\rm s} + H_{\rm l} + H_{\rm t}(t)$ . The MBS  $\gamma_{\sigma a}$  ( $\gamma_{\sigma a}^2 = \frac{1}{2}$ ) at endpoint *a* of superconductor  $\sigma$  contributes to the mode expansion of the electron operator the term  $u_a(x)\gamma_{\sigma a}$ , where the eigenfunction  $u_a(x) \propto e^{-x/\xi_{\sigma}} e^{i(\phi_{\sigma}+\eta_a)/2}$  with *x* the position,  $\xi_{\sigma}$  the coherence length,  $\phi_{\sigma}$  the phase of the superconductor, and  $\eta_a = 0(\pi)$  at the right (left) endpoint, a = R(L).

For simplicity, we model the lead with spinless fermions, neglecting any spin dynamics. In the case of MBS arising in spin-filtered nanowires [6, 11, 12], this is a good approximation as long as there are no mag-

<sup>&</sup>lt;sup>2</sup>Department of Physics, Indiana University, Bloomington, Indiana 47405, USA

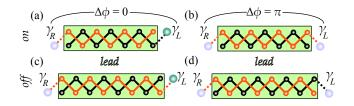


FIG. 1. (color online) Coupling of Majorana bound states to the lead, shown in its Majorana basis as two independent Majorana chains. The resonant lead (on) with odd number of sites in (a) and (b) and the off-resonant lead (off) with even number of sites in (c) and (d) couples to Majorana bound states  $\gamma_R$  and  $\gamma_L$  in superconductors with phase difference  $\Delta \phi = 0$  in (a) and (c) and  $\Delta \phi = \pi$  in (b) and (d).

netic impurities in the lead. In our low-energy theory, the lead degrees of freedom are the right- and leftmoving modes,  $\psi_R$  and  $\psi_L$ , with Hamiltonian (setting  $\hbar = 1$ )  $H_1 = -iv_F \int_0^L (\psi_R^{\dagger} \partial_x \psi_R - \psi_L^{\dagger} \partial_x \psi_L) dx$ . We now "unwrap" the lead coordinate  $x \in [0, L] \mapsto [-L, L]$  by mapping  $\psi_R(x) \mapsto \psi(x), \psi_L(x) \mapsto \psi(-x)$  to find  $H_1 = -iv_F \int_{-L}^{L} \psi^{\dagger} \partial_x \psi \, dx$ . Equivalently, in the Majorana basis,  $\psi = \frac{1}{\sqrt{2}} (\gamma_1 + i\gamma_2)$ , we have  $H_1 = -\frac{i}{2} v_F \int_{-L}^{L} (\gamma_1 \partial_x \gamma_1 + \gamma_2 \partial_x \gamma_2) \, dx$ . Thus, the lead is composed of two independent Majorana chains. In this low-energy theory, the existence of a resonant zero-energy level is accounted for in the boundary condition  $\psi(x + 2L) = \zeta \psi(x)$ , where  $\zeta = +1 (-1)$  when there is a (no) resonant level.

Since the system phase is gapped, at low energies we need only consider the contribution of the bound states to the tunneling Hamiltonian. For regular fermions,  $d_{\sigma a}$ ,  $H_{\rm t}(t) = \sum_{\sigma a} \lambda_{\sigma a}(t) d^{\dagger}_{\sigma a} \psi(x_a) + {\rm h.c.}$ , where  $x_a$  is the tunneling site in the lead and  $\lambda_{\sigma a}$  the corresponding tunneling amplitude. For the MBS  $\gamma_{\sigma a}$ , the tunneling term  $H_{\rm t}(t)$  in the lead Majorana basis is

$$i\lambda_{\sigma a}(t) \left[ \sin \frac{\phi_{\sigma} + \eta_a}{2} \gamma_1(x_a) - \cos \frac{\phi_{\sigma} + \eta_a}{2} \gamma_2(x_a) \right] \gamma_{\sigma a}.$$
(1)

The quench is assumed to be sudden,  $\lambda_{\sigma a}(t) = \lambda_{\sigma a}\theta(t)$ .

The phase  $\phi_{\sigma} + \eta_a$  of one of the superconductors at one of its contact points can always be gauged away by mapping  $\psi \mapsto e^{-i(\phi_{\sigma}+\eta_a)/2}\psi$ . Thus, the dynamics only depends on the relative phase  $\Delta\phi$  between the superconductors and on the relative configuration of the endpoints in contact with the lead. Moreover, the dynamics may depend on whether or not there is a resonant zero-energy level in the lead. As illustrated in Fig. 1, for a resonant lead coupled to two superconductors, the MBSs couple to the opposite (same) Majorana chains in the lead for  $\Delta\phi = 0(\pi)$ . By contrast, for an off-resonant lead, the situation is reversed. Thus, there are two cases to consider, in which one or two MBSs couple to a single lead Majorana chain. We shall now study these cases in detail.

MBS parity transfer.—First, let us consider the lead coupled at x = 0 to a single MBS,  $\gamma$ , with tunneling

amplitude  $\lambda$ . The tunneling Hamiltonian is found by setting  $\phi_s + \eta_\ell = 0$  in Eq. (1) to be  $i\lambda\gamma\gamma_2(0)$ . Thus,  $\gamma_1$ is a free mode, and the other equations of motion are

$$i\partial_t \gamma_2(x,t) = -iv_F \partial_x \gamma_2(x,t) - i\lambda\gamma(t)\delta(x), \qquad (2)$$

$$i\partial_t \gamma(t) = i\lambda \gamma_2(0, t). \tag{3}$$

In order to account for revivals we model the scattering off the bound state as a time-periodic perturbation. This is consistent with the linear continuum model since in this approximation all the lead modes propagate at the Fermi velocity, so they all scatter in regular intervals of return time. Thus, at  $x = 0^-$  and for  $0 < t < \tau$ , we have a free field  $\gamma_2(0^-, t) = \sum_{\omega} e^{-i\omega t} \gamma_{20}(\omega) \equiv \gamma_{20}(t)$ , where  $\gamma_{20}(\omega)$ are the modes of the unperturbed lead with energy  $\omega$ . The solution is given by

$$\gamma(t) = f_{\lfloor t/\tau \rfloor}(t;\tau) \,\gamma(0) + F[\gamma_{20}], \tag{4}$$

where F is a functional of  $\gamma_{20}$  only. For the first three cycles, the envelope functions  $f_0(t;\tau) = e^{-\Gamma t}, f_1(t;\tau) = -2\zeta\Gamma(t-\tau)e^{-\Gamma(t-\tau)}, f_2(t;\tau) = -2\Gamma(t-2\tau)[1-\Gamma(t-2\tau)]e^{-\Gamma(t-2\tau)}$ , where for  $f_1$  and  $f_2$  we assume  $\Gamma \tau \gg 1$ .

The fermion parity of the host superconductor is  $P(t) \equiv \langle 2i\gamma'\gamma(t)\rangle$ , where  $\gamma'$  is the spatially separated MBS partner of  $\gamma$ , which remains static. For  $0 < t < \tau$ ,  $P(t) = e^{-\Gamma t}P(0)$ , and is revived for  $\tau < t < 2\tau$  as

$$P(t)/P(0) = -2\zeta\Gamma(t-\tau)e^{-\Gamma(t-\tau)}, \quad \Gamma\tau \gg 1.$$
 (5)

The maximum revival value is  $|P(\tau+1/\Gamma)/P(0)| = 2/e \approx 0.73$ . Remarkably, the sign of the fermion-parity revival depends on  $\zeta$ : in a resonant lead it reverses. This pattern continues following each revival with the sign of the maximum parity switching at odd multiples of  $\tau$ .

For a regular fermion bound state, d, the equations of motion are found by replacing  $\gamma_2 \rightarrow \psi$ ,  $\gamma \rightarrow id$  in (2) and (3). Similarly, the solution is  $d(t) = f(t) d(0) - iF[\psi_0]$ with a free field  $\psi_0(t)$ . Thus, the occupation of the bound state  $N(t) \equiv \langle d^{\dagger}(t)d(t) \rangle = e^{-2\Gamma t}N(0)$  decays for  $0 < t < \tau$ , and is revived for  $\tau < t < 2\tau$  as  $N(t) \approx 4\Gamma^2(t - \tau)^2 e^{-2\Gamma(t-\tau)}$  with a maximum value  $N(\tau + 1/\Gamma)/N(0) = 4/e^2 \approx 0.54$ , irrespective of  $\zeta$ . The fermion parity of the host system, P(t) = 1 - 2N(t), is independent of  $\zeta$ .

Therefore, the pattern of fermion parity transfers between the MBS and the lead upon revivals is a unique signature of MBSs. This is our first main result.

MBS fermion parity interferometry.—It may appear too difficult to observe such a pattern of fermion parity transfers since tuning a lead level to be resonant requires a high degree of resolution. However, as we now show, the fermion parity transfers between two MBSs coupled to the lead is a robust signature of their non-Abelian exchange regardless of the nature of the lead.

For simplicity, we will assume here the phase difference between the host superconductors  $\Delta \phi = 0$  or  $\pi$  as in Fig. 1. For  $\Delta \phi = 0$  in a resonant lead ( $\zeta = +1$ ), and for

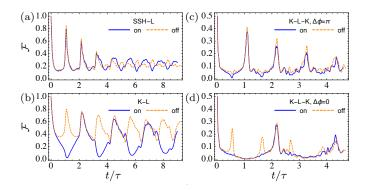


FIG. 2. (color online) Fidelity after the quench for a resonant (on) or off-resonant (off) lead coupled to a single SSH (a), Kitaev (b), and two Kitaev chains with  $\Delta \phi = \pi$  (c) and  $\Delta \phi = 0$  (d). The disorder strength W = 0.2w and the results are averaged over 20 disorder realizations.

 $\Delta \phi = \pi$  in the off-resonant lead ( $\zeta = -1$ ), the two MBSs  $\gamma_R$  and  $\gamma_L$  couple to different lead Majorana modes,  $\gamma_1$  and  $\gamma_2$ . Thus, our previous analysis shows that fermion parity is switched at return time  $\tau$  only when  $\zeta = +1$ .

The new cases are when both MBSs are coupled to the same lead Majorana mode,  $\gamma_2$ , i.e.  $\Delta \phi = 0$  in the offresonant lead, and  $\Delta \phi = \pi$  in the resonant lead. Then the equations of motion are

$$i\partial_t \gamma_2 = -iv_F \partial_x \gamma_2 - i\lambda_R \gamma_R \delta(x) - i\lambda_L \gamma_L \delta(x - L), \quad (6)$$

and  $i\partial_t \gamma_R = i\lambda_R \gamma_2(0)$ ,  $i\partial_t \gamma_L = i\lambda_L \gamma_2(L)$ . To proceed, we need to modify our previous calculation slightly to account for the scattering off the second MBS at odd multiples of  $\tau/2$ . This can be done straightforwardly, and for the simple case  $\lambda_R = \lambda_L = \lambda$ , the result is a decay for  $0 < t < \tau/2$ ,  $\gamma_a(t) = f_0(t; \tau/2) \gamma_a(0) + F[\gamma_{20}]$ , followed by a revival for  $\tau/2 < t < \tau$  (assuming  $\Gamma \tau \gg 1$ ),

$$\gamma_R(t) = f_1(t; \tau/2) \gamma_L(0) + F[\gamma_{20}], \tag{7}$$

$$\gamma_L(t) = \zeta f_1(t; \tau/2) \,\gamma_R(0) + F[\gamma_{20}]. \tag{8}$$

Thus, the relative sign of exchange depends on  $\zeta$ . Projected to the subspace spanned by  $\gamma_{R,L}$ , the effective evolution operator for  $\zeta = -1$  is  $\sqrt{|f_1|}U_-$ , where  $U_- = e^{\frac{\pi}{2}\gamma_L\gamma_R}$  is the non-Abelian Ising braid operator [37, 38]. Hence, the state of MBSs at  $\tau/2$  is a superposition of two states in which both MBS fermions parities are unchanged or switched. By contrast, for  $\zeta = +1$ , the projected evolution operator is  $\sqrt{|f_1|}U_+$ , where  $U_+ = \gamma_L + \gamma_R$  satisfies  $U_+^2 = 1$  as in an Abelian braiding. In this case, the state of MBSs at  $\tau/2$  is a superposition of two states in which one or the other MBS switches its fermion parity. Proceeding to  $\tau < t < 3\tau/2$ , we find  $\gamma_a(t) = \zeta f_2(t; \tau/2) \gamma_a(0) + F$ : upon revival, fermion parities switch only for  $\zeta = -1$ .

We conclude that at odd multiples of return time, the fermion parities of  $\gamma_R$  and  $\gamma_L$  are (not) switched, regardless of the details of the lead, when  $\Delta \phi = 0$  ( $\pi$ ). This is our second main result.

Numerics and effects of disorder and interactions.— In order to confirm and extend our results beyond the clean, non-interacting low-energy limit, we now study the quench dynamics of the many-body system in a lattice model numerically.

We model the system as a one-dimensional chain with Hamiltonian  $H_s = \sum_s \left( w_s d_s^{\dagger} d_{s+1} + \Delta d_s d_{s+1} + \text{h.c.} \right)$ , where  $d_s^{\dagger}$  is the system fermionic creation operator at site  $s, w_s = w + (-1)^s m$  is the hopping amplitude with m the bond modulation, and  $\Delta = |\Delta| e^{i\phi}$  is the superconducting pairing. This Hamiltonian includes the Su-Schrieffer-Heeger (SSH) model [1] with  $m \neq 0, \Delta = 0$ , which supports regular fermion bound states (solitons), and the Kitaev model [6] with  $m = 0, \Delta \neq 0$ , which supports MBSs, at the chain's endpoints. The lead Hamiltonian is

$$H_{l} = w \sum_{r=1}^{N-1} \left( c_{r}^{\dagger} c_{r+1} + \text{h.c.} \right) + \sum_{r=1}^{N} V_{r} \left( n_{r} - \frac{1}{2} \right) + U \sum_{r=1}^{N-1} \left( n_{r} - \frac{1}{2} \right) \left( n_{r+1} - \frac{1}{2} \right), \qquad (9)$$

where  $c_r^{\dagger}$  is the lead fermionic creation operator at site r, the number operator  $n_r = c_r^{\dagger}c_r$ , U is the interaction strength, and  $V_r$  is the potential disorder with a uniform distribution over [-W/2, W/2] and disorder strength W. The lead is (off-)resonant for (even) odd N. The tunneling Hamiltonian is  $H_t(t) = \sum_{rs} \lambda_{rs}(t) d_s^{\dagger}c_r + \text{h.c.}$ , with  $\lambda_{rs}(t)$  the quenched tunneling amplitude between the system site s and the lead site r. Note that, in our units, the lattice spacing  $\mathfrak{a} = 1$ .

As a first measure of the quench dynamics, we compute the dynamical fidelity, or the Loschmidt echo [39–41],  $\mathcal{F}(t) = |\langle \Psi(0) | \Psi(t) \rangle|^2$ , where  $|\Psi(t) \rangle$  is the many-body ground state of the system. For this calculation, we set U = 0 and diagonalize the Hamiltonian exactly. The ground state overlaps can then be calculated using the Onishi formula [42, 43].

A sampling of our results are shown in Fig. 2 for a disorder strength W = 0.2w. For a single soliton, Fig 2(a), the fidelity is revived at integer multiples of  $\tau$ . However, for a single MBS and a resonant lead, Fig. 2(b), the fidelity exhibits a dip at odd multiples of  $\tau$ . This is in agreement with the pattern of fermion parity transfers, since fermion parities are switched.

For two MBSs, Fig. 2(c,d), our numerics again confirm the even-odd effect at return time: in contrast to  $\Delta \phi = \pi$ , the parities are switched at odd multiples of  $\tau$  for  $\Delta \phi = 0$ and, instead of a maximum, the fidelity shows a dip. We can also explain the structure around  $\tau/2$  based on our analytical solutions. As discussed under Eqs. (7) and (8), for MBSs with  $\Delta \phi = \pi$  coupled to a resonant lead, the total fermion parity is switched at  $\tau/2$  and, thus, we expect fidelity to show a dip. However, for MBSs with  $\Delta \phi = 0$ coupled to an off-resonant lead, the state at  $\tau/2$  has an

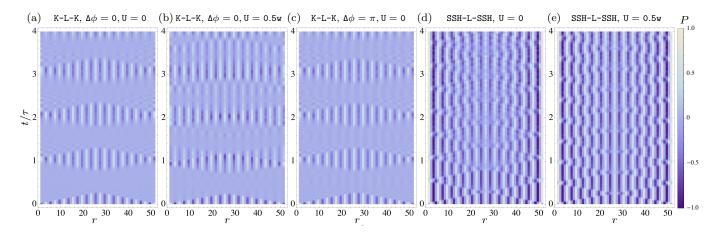


FIG. 3. (color online) Parity transfer between two topological phases. The parity P(r, t) is shown to the left of a cut at position r in a lead of size N = 50, coupled to two Kitaev chains (a-c) with  $\Delta \phi = 0$  (a,b),  $\Delta \phi = \pi$  (c), and in a lead coupled to two SSH chains in (d,e). The interaction strength U = 0.5w in (b) and (e).

amplitude  $\sqrt{|f_1|/2}$  to be in the original state, yielding a maximum fidelity 1/e, consistent with our numerics. The agreement is particularly good given the presence of moderate disorder in our numerics. We note that, MBSs are more robust against potential disorder than the SSH solitons. We have confirmed that the revival pattern of MBSs in fidelity remains robust over several return cycles for relatively high disorder strengths,  $W \leq 0.5w$ .

Indeed the pattern of fermion parity transfers can be directly observed in our numerics. As a second measure, we calculate the fermion parity,  $P(r,t) = \langle \Psi(t) | (-1)^{N_r} | \Psi(t) \rangle$ , where  $N_r$  is the total number operator to the left of a cut at site r in the lead. Since the total fermion parity is conserved,  $P(r_a, t)$  for the case with two tunneling contacts at endpoints  $r_a$  directly measures the fermion parity of the systems hosting the bound states at endpoint a. For this calculation we use the time-dependent density-matrix renormalization group method [44, 45], which allows us to study the effects of disorder and interactions. For a single bound state, we have checked that the fermion parity is switched at odd multiples of  $\tau$  only for the single MBS coupled to the resonant lead.

Fig. 3 summarizes our numerical results for fermion parity transfer for two bound states. In agreement with our analytical solutions, the fermion parity of the MBSs is switched at odd multiples of  $\tau$  when  $\Delta \phi = 0$  and not so when  $\Delta \phi = \pi$  regardless of the nature of the lead. By contrast, the fermion parity of the SSH solitons does not switch. For U = 0.5w, the pattern of fermion parity transfer for the MBSs decoheres over a few return cycles. The SSH solitons, on the other hand, are much less affected. This is consistent with the idea that the fermion parity transfers manifest subtle interference paths of MBSs, which are more prone to decoherence by local interactions. We note, however, that the same switching pattern is observed as in the noninteracting case, albeit in an increasingly incoherent fashion.

Concluding remarks.—Our fermion parity interferometry can distinguish MBSs from other fermionic bound states, including Andreev bound states. To see this, note that fermion parity transfers occur due to the nonlocal encoding of fermion parities in spatially separated MBSs. For an Andreev bound state  $\gamma_E$  at energy E, the fermion parity  $1 - 2\rho_E \langle \gamma_E^{\dagger} \gamma_E \rangle$  ( $\rho_E$  is the density of states) is local. Thus, like regular fermions, Andreev bound states would not show fermion parity transfers in our scheme. We have indeed confirmed this numerically.

Even spatially separated MBSs have an energy splitting  $\epsilon \sim e^{-L/\xi}$  and a tunneling time  $1/\epsilon$ . Thus, the fermion parity interferometry we propose here should work for  $1/\Gamma \ll \tau \ll 1/\epsilon$ . The upper limit does not pose a significant challenge since high ratios of  $L/\xi$  are available. Restoring the units of L in micron,  $v_F$  in eVÅ,  $\lambda$  in meV, and  $\mathfrak{a}$  in Å, the timescales of the quench dynamics are  $1/\Gamma \sim (v_F/\lambda^2 \mathfrak{a}) \times 10^{-9}$ s and  $\tau \sim (L/v_F) \times 10^{-11}$ s. Clearly, the actual values can vary significantly depending on the realization scheme. For example, for typical solid-state values,  $\lambda \gtrsim 10$ meV is required. The situation is improved for lower  $v_F$ . In cold-atom realizations [46, 47], with  $v_F \sim 10^{-2}$ cm/s,  $\mathfrak{a} \sim 100$ nm, and  $\lambda \sim 1$ kHz, we have  $\tau \sim 10^{-2}$ s and  $1/\Gamma \sim 10^{-4}$ s.

We have investigated the quench dynamics of a topological system coupled to a Fermi sea. We have found that the lead can serve as an interference medium revealing the non-Abelian exchange statistics of MBSs through a unique pattern of fermion parity transfers. Remarkably, this pattern remains the same in the presence of moderate interactions and disorder in the lead. These findings can lead to viable interferometers for the smoking-gun detection of Majorana bound states.

We thank E. Fradkin for useful discussions. EG acknowledges support from the Israel Science Foundation under grant No. 401/12 and 1626/16, and

the European Union's Seventh Framework Programme (FP7/2007-2013) under grant No. 303742. EG and BS acknowledge support from the Binational Science Foundation through grant No. 2014345. This work is supported in part by the NSF CAREER grant DMR-1350663 as well as the College of Arts and Sciences at Indiana University (MTA and BS). We also thank the hospitality of Aspen Center for Physics, supported by National Science Foundation grant PHY-1066293, where parts of this work were performed.

- W. P. Su, J. R. Schrieffer, and A. J. Heeger, Phys. Rev. Lett. 42, 1698 (1979).
- [2] R. Jackiw and C. Rebbi, Phys. Rev. D 13, 3398 (1976).
- [3] J. Alicea, Rep. Prog. Phys. 75, 76501 (2012).
- [4] S. R. Elliott and M. Franz, Rev. Mod. Phys. 87, 137 (2015).
- [5] A. Yu. Kitaev, Ann. Phys. **303**, 2 (2003).
- [6] A. Yu. Kitaev, Phys.-Usp. 44, 131 (2001).
- [7] C. Weeks, G. Rosenberg, B. Seradjeh, and M. Franz, Nature Phys. 3, 796 (2007).
- [8] C.-Y. Hou, C. Chamon, and C. Mudry, Phys. Rev. Lett. 98, 186809 (2007),
- [9] B. Seradjeh, C. Weeks, and M. Franz, Phys. Rev. B 77, 033104 (2008).
- [10] L. Fu and C. L. Kane, Phys. Rev. Lett. 100, 096407 (2008).
- [11] R. M. Lutchyn, J. D. Sau, and S. Das Sarma, Phys. Rev. Lett. 105, 077001(2010).
- [12] Y. Oreg, G. Refael, and F. von Oppen, Phys. Rev. Lett. 105, 177002 (2010).
- [13] B. Seradjeh and E. Grosfeld, Phys. Rev. B 83, 174521 (2011).
- [14] S. Deng, L. Viola, and G. Ortiz, Phys. Rev. Lett. 108, 036803 (2012).
- [15] B. Seradjeh, Phys. Rev. B 86, 121101(R) (2012).
- [16] V. Mourik, K. Zuo, S. M. Frolov, S. R. Plissard, E. P. a. M. Bakkers, and L. P. Kouwenhoven, Science **336**, 1003 (2012).
- [17] A. Das, Y. Ronen, Y. Most, Y. Oreg, M. Heiblum, and H. Shtrikman, Nature Phys. 8, 887 (2012).
- [18] A. D. K. Finck, D. J. Van Harlingen, P. K. Mohseni, K. Jung, and X. Li, Phys. Rev. Lett. **110**, 126406 (2013).
- [19] S. Nadj-Perge, I. K. Drozdov, J. Li, H. Chen, S. Jeon, J. Seo, A. H. MacDonald, B. A. Bernevig, and A. Yaz-

dani, Science 346, 602 (2014).

- [20] S. M. Albrecht, A. P. Higginbotham, M. Madsen, F. Kuemmeth, T. S. Jespersen, J. Nygård, P. Krogstrup, and C. M. Marcus, Nature 531, 206 (2016).
- [21] A. R. Akhmerov, J. Nilsson, and C. W. J. Beenakker, Phys. Rev. Lett. **102**, 216404 (2009).
- [22] D. J. Clarke and K. Shtengel, Phys. Rev. B 82, 180519(R) (2010).
- [23] E. Grosfeld, B. Seradjeh, and S. Vishveshwara, Phys. Rev. B 83, 104513 (2011).
- [24] F. Hassler, a. R. Akhmerov, C. Y. Hou, and C. W. J. Beenakker, New J. Phys. 12, 1 (2010).
- [25] E. Grosfeld and A. Stern, Proc. Natl. Acad. Sci. 108, 11810 (2011).
- [26] H. T. Quan, Z. Song, X. F. Liu, P. Zanardi, and C. P. Sun, Phys. Rev. Lett. 96, 140604 (2006).
- [27] J. Cardy, Phys. Rev. Lett. **112**, 220401 (2014).
- [28] B. Hsu, E. Grosfeld, and E. Fradkin, Phys. Rev. B 80, 235412 (2009).
- [29] R. Vasseur, J. P. Dahlhaus, and J. E. Moore, Phys. Rev. X 4, 041007 (2014).
- [30] A. Rajak and A. Dutta, Phys. Rev. E 89, 042125 (2014).
- [31] A. Rajak, T. Nag, and A. Dutta, Phys. Rev. E 90, 042107 (2014).
- [32] F. Andraschko and J. Sirker, Phys. Rev. B 89, 125120 (2014).
- [33] S. Hegde, V. Shivamoggi, S. Vishveshwara, and D. Sen, N. J. Phys. **17**, 053036 (2015).
- [34] F. Setiawan, K. Sengupta, I. B. Spielman, and J. D. Sau, Phys. Rev. Lett. 115, 190401 (2015).
- [35] Y. He and C.-C. Chien, Phys. Rev. B 94, 024308 (2016).
- [36] P. D. Sacramento, Phys. Rev. E 93, 062117 (2016).
- [37] N. Read and D. Green, Phys. Rev. B 61, 10267 (2000).
- [38] D. A. Ivanov, Phys. Rev. Lett. 86, 268 (2001).
- [39] R. A. Jalabert and H. M. Pastawski, Phys. Rev. Lett. 86, 2490 (2001).
- [40] T. Gorin, T. Prosen, T. H. Seligman, and M. Žnidarič, Phys. Rep. 435, 33 (2006).
- [41] S.-J. Gu, Int. J. Mod. Phys. B 24, 4371 (2010).
- [42] N. Onishi and S. Yoshida, Nucl. Phys. 80, 367 (1966).
- [43] R. Balian and E. Brezin, Il Nuovo Cim. B 64, 37 (1969).
- [44] S. R. White, Phys. Rev. Lett. **69**, 2863 (1992).
- [45] S. R. White and A. E. Feiguin, Phys. Rev. Lett. 93, 076401 (2004).
- [46] A. Micheli, A. J. Daley, D. Jaksch, and P. Zoller, Phys. Rev. Lett. 93, 140408 (2004).
- [47] C. V. Kraus, S. Diehl, P. Zoller, and M. A. Baranov, N. J. Phys. 14, 113036 (2012).