THREADED-FIELD-LINE MODEL FOR THE LOW SOLAR CORONA POWERED BY THE ALFVÉN WAVE TURBULENCE

IGOR V. SOKOLOV,¹ BART VAN DER HOLST,¹ WARD B. MANCHESTER,¹ DOGA CAN SU OZTURK,¹ JUDIT SZENTE,¹ ALEKSANDRE TAKTAKISHVILI,² GÁBOR TÓTH,¹ MENG JIN,³ AND TAMAS I. GOMBOSI¹

¹Climate and Space Sciences and Engineering, University of Michigan, 2455 Hayward St, Ann Arbor, MI 48109, USA ²Community Coordinated Modeling Center, NASA Goddard Space Flight Center, Greenbelt, MD 20771, USA ³Lockheed Martin Solar and Astrophysics Lab, Palo Alto, CA 94304, USA

Submitted to ApJ

ABSTRACT

We present an updated global model of the solar corona, including the transition region. We simulate the realistic tree-dimensional (3D) magnetic field using the data from the photospheric magnetic field measurements and assume the magnetohydrodynamic (MHD) Alfvén wave turbulence and its non-linear dissipation to be the only source for heating the coronal plasma and driving the solar wind. In closed field regions the dissipation efficiency in a balanced turbulence is enhanced. In the coronal holes we account for a reflection of the outward propagating waves, which is accompanied by generation of weaker counter-propagating waves. The non-linear cascade rate degrades in strongly imbalanced turbulence, thus resulting in colder coronal holes.

The distinctive feature of the presented model is the description of the low corona as almoststeady-state low-beta plasma motion and heat flux transfer along the magnetic field lines. We trace the magnetic field lines through each grid point of the lower boundary of the global corona model,

Corresponding author: Igor Sokolov igorsok@umich.edu

chosen at some heliocentric distance, $R = R_b \sim 1.1 R_{\odot}$ well above the transition region. One can readily solve the plasma parameters along the magnetic field line from 1D equations for the plasma motion and heat transport together with the Alfvén wave propagation, which adequately describe physics within the heliocentric distances range, $R_{\odot} < R < R_b$, in the low solar corona. By interfacing this threaded-field-lines model with the full MHD global corona model at $r = R_b$, we find the global solution and achieve a faster-than-real-time performance of the model on ~ 200 cores.

Keywords: Sun: corona — Sun: transition region — Sun: EUV radiation

1. INTRODUCTION

Observations from Hinode and Solar Dynamics Observatory (SDO) (*De Pontieu et al.* (2007) and *McIntosh et al.* (2011)) raised the estimate for the Alfvén wave energy in the solar corona (SC). About $10 \div 20\%$ of this outward propagating energy is adequate to heat the SC and accelerate the solar wind in inner heliosphere (IH). Therefore, several three-dimensional (3-D) solar wind (*Usmanov et al.* (2000), *Suzuki and Inutsuka* (2005), *Verdini et al.* (2010), *Osman et al.* (2011), *Lionello et al.* (2014a, 2014b)) and coronal heating (*Tu and Marsch* (1997), *Hu et al.* (2000), *Dmitruk et al.* (2002), *Li and Habbal* (2003) and *Cranmer* (2010)) models that included, or were exclusively driven by, Alfvén wave turbulence became increasingly popular and paved the road for the development of even more advanced Alfvén wave driven models.

Although popular, this physics-based approach to modeling the solar environment is not the only way to model the solar corona and the solar wind. Semi-empirical descriptions of the solar wind, like the widely used Wang-Sheeley-Arge (WSA) model (*Arge and Pizzo* 2000) is also attractive because of their simplicity and ability to predict the solar wind speed in the IH. In addition, the WSA formulae can be easily incorporated into global 3-D models for the SC and IH (see *Cohen et al.* 2007) via a varying polytropic index distribution as proposed by *Roussev et al.* (2003). Similarly, instead of the Alfvén wave turbulence dissipation mechanism to heat the corona, one can use well established models with semi-empirical heating functions, such as those presented by *Lionello et al.* (2001, 2009), *Riley et al.* (2006), *Titov et al.* (2008) and *Downs et al.* (2010). This method leads to reasonably good agreements with observations in EUV, X-rays and white light. The agreement looks particularly impressive for the PSI predictions about the solar eclipse image.

An important limitation of the semi-empirical models is that they depend on free parameters that need to be determined for various solar conditions. This fact makes it complicated to use them in an integrated modeling approach describing the SC and IH system with very few free parameters. In the presented research, the Alfvén wave turbulence is treated as the only energy source to heat the SC and to power and accelerate the solar wind.

Sokolov et al.

From the model for the quiet-time SC and IH the *ad hoc* elements were eliminated by *Sokolov et al.* (2013). In the Alfvén-Wave-driven Solar atmosphere Model (AWSoM) the plasma is heated by the dissipation of the Alfvén wave turbulence, which, in turn, is generated by the nonlinear interaction between oppositely propagating waves (*Hollweg* 1986). Within the coronal holes there are no closed magnetic field lines, hence, there are no oppositely propagating waves. Instead, a weak reflection of the outward propagating waves locally generate sunward propagating waves as quantified by *van der Holst et al.* (2014). The small power in these locally generated (and almost immediately dissipated) inward propagating waves leads to a reduced turbulence dissipation rate in coronal holes, naturally resulting in the bimodal solar wind structure. Another consequence is that coronal holes look like cold black spots in the EUV and X-rays images, the closed field regions are hot and bright, and the brightest are active regions, near which the wave reflection is particularly strong (see *Sokolov et al.* (2013), *Oran et al.* (2013) and *van der Holst et al.* (2014)).

The described global models simulate the steady state of the solar terrestrial environments, which serves as a background for *space weather*. Space weather describes the dynamic state of the Earth's magnetosphere-ionosphere system, which is driven by the solar wind and solar ionizing radiation. The greatest disturbances in space weather are geomagnetic storms, the most severe of which are caused by coronal mass ejections (CMEs) (see *Gosling* (1993)). To simulate the evolution of such "transient" from Sun to 1 AU requires significant computational resources.

Here we present the development of the AWSoM. A distinctive feature of the presented model is the description of the low SC as almost-steady-state low-beta plasma motion along the magnetic field lines, the heat fluxes also being aligned with the magnetic field. The Low Solar Corona model which ranges from the upper chromosphere to the heliocentric distances about ~ 1.1 R_{\odot} and includes the transition region at $R_{\odot} < R < 1.03 R_{\odot}$, is the heart of the global models. In the low SC the Alfvén waves pass from the chromosphere to the solar corona, the plasma temperature increases by two orders of magnitude (from ten thousand to million K), and this is also a place where the solar wind originates. The multi-wavelength observations (in EUV and X-rays) from several satellite locations (SDO, STEREO A,B) may be used to validate the simulation model. Therefore, any global model must account for the processes in this region. On the other hand, for the simulation model to explain the space weather and also have a predictive capability, it should be capable of simulating the dynamic processes faster than they proceed in real time, and the low SC appears to be a bottleneck limiting the computational efficiency and performance.

In numerical simulations of the solar corona, both for the ambient state and especially for dynamical processes, the greatest number of computational resources is spent for maintaining the numerical solution in the low SC and in the transition region, where the temperature gradients are sharp and the magnetic field topology is complicated. The degraded computational efficiency is caused by the need for the highest resolution as well as the use of a fully three-dimensional implicit solver for electron heat conduction. The need to find a numerical method, which would allow us to gain in the computational efficiency, motivates the research presented here.

We benefit from the observation that although the simulations of the low SC are computationally intense, the physical nature of the processes involved is rather simple as long as the heat fluxes and slow plasma motional velocities are mostly aligned with the magnetic field. The Alfvén wave turbulence, is characterized by the wave Poynting flux, which is also aligned with the magnetic field. Therefore, the plasma state at any point within the low SC is controlled by the plasma, particle, and Alfvén wave transport along the magnetic field line, which passes through this point. This physical property is typical for a variety of magnetized plasmas in different astrophysical and laboratory environments and may be used as the base of a new numerical method, which solves the state of plasma in each grid point in the computational domain depth in the following way: (1) by passing the magnetic field line ('thread') through this point and connecting it with the domain boundaries (e.g., with chromosphere and with the global solar corona domain, once the method is applied to the low SC) and (2) by solving a set of one-dimensional transport equations to relate the grid point value to the boundary conditions.

We trace the magnetic field lines through all grid points of the lower boundary of the global coronal model chosen at some heliocentric distance $R = R_b \sim 1.1 R_{\odot}$ well above the transition region. One can readily solve the plasma parameters along the magnetic field line from effectively 1D equations for the plasma motion and heat transfer together with the Alfvén wave propagation, which adequately describe physics within the heliocentric distance range, $R_{\odot} < R < R_b$, i.e. in the low solar corona. By interfacing this Threaded-Field-Line Model (TFLM) for the low corona with full MHD global corona model at $R = R_b$ we find the global solution and achieve faster-than-realtime performance of the model with moderate computational resources. Due to the latter feature we call the newly developed model AWSoM-R (AWSoM-Realtime).

2. MHD EQUATIONS FOR THE TRANSITION REGION, SOLAR CORONA AND INNER HELIOSPHERE

2.1. Full 3D Governing Equations of the Global Model

The global model within the range of heliocentric distances, $R_b < R < 1 \div 3$ AU, $R_b \sim 1.1 R_{\odot}$ employs the standard MHD equations (non-specified denotations are as usually):

$$\frac{\partial \rho}{\partial t} + \nabla \cdot (\rho \mathbf{u}) = 0, \tag{1}$$

$$\frac{\partial \mathbf{B}}{\partial t} + \nabla \cdot (\mathbf{u}\mathbf{B} - \mathbf{B}\mathbf{u}) = 0, \qquad (2)$$

$$\frac{\partial(\rho \mathbf{u})}{\partial t} + \nabla \cdot \left(\rho \mathbf{u} \mathbf{u} - \frac{\mathbf{B} \mathbf{B}}{\mu_0}\right) + \nabla \left(P_i + P_e + \frac{B^2}{2\mu_0} + P_A\right) = -\frac{GM_{\odot}\rho \mathbf{R}}{R^3},\tag{3}$$

(herewith, $B = |\mathbf{B}|$), with the full energy equations applied separately to ions

$$\frac{\partial}{\partial t} \left(\frac{P_i}{\gamma - 1} + \frac{\rho u^2}{2} + \frac{\mathbf{B}^2}{2\mu_0} \right) + \nabla \cdot \left[\left(\frac{\rho u^2}{2} + \frac{\gamma P_i}{\gamma - 1} + \frac{B^2}{\mu_0} \right) \mathbf{u} - \frac{\mathbf{B}(\mathbf{u} \cdot \mathbf{B})}{\mu_0} \right] =$$
$$= -\mathbf{u} \cdot \nabla \left(P_e + P_A \right) + \frac{N_e N_i k_B}{\gamma - 1} \left(\frac{\nu_{ei}}{N_i} \right) \left(T_e - T_i \right) + f_p \left(\Gamma_- w_- + \Gamma_+ w_+ \right) - \frac{G M_\odot \rho \mathbf{R} \cdot \mathbf{u}}{R^3}, \qquad (4)$$

and to electrons:

$$\frac{\partial \left(\frac{P_e}{\gamma - 1}\right)}{\partial t} + \nabla \cdot \left(\frac{P_e}{\gamma - 1}\mathbf{u}\right) + P_e \nabla \cdot \mathbf{u} = \\
= \nabla \cdot \left(\kappa \cdot \nabla T_e\right) + \frac{N_e N_i k_B}{\gamma - 1} \left(\frac{\nu_{ei}}{N_i}\right) \left(T_i - T_e\right) - Q_{\text{rad}} + \left(1 - f_p\right) \left(\Gamma_- w_- + \Gamma_+ w_+\right), \quad (5)$$

where, for a hydrogen plasma, $N_e = N_i = \rho/m_p$, m_p being the proton mass. In addition to the standard effects, the above equations account for the radiation energy loss from an optically thin

plasma, $Q_{\rm rad} = N_e N_i \Lambda_R(T_e)$, a possible difference in the electron and ion temperatures, $T_{e,i}$, the electron heat conduction parallel to the magnetic field lines equals:

$$\kappa = \mathbf{b}\mathbf{b}\kappa_{\parallel}, \quad \kappa_{\parallel} = 3.2 \frac{6\pi}{\Lambda_C} \sqrt{\frac{2\pi}{m_e}} \left(\frac{\varepsilon_0}{e^2}\right)^2 (k_B T_e)^{5/2} k_B, \qquad \mathbf{b} = \mathbf{B}/B, \tag{6}$$

where m_e and e are the electron mass and charge correspondingly, Λ_C being the Coulomb logarithm. Eq. 6 is applied only at lower heliocentric distances, $R < 6R_{\odot}$. Above this region, at $R > 6R_{\odot}$, we apply "collisionless" heat conduction in the manner described by *van der Holst et al.* (2014).

The energy exchange between electron and ions is parameterized via the energy exchange rate, $\frac{\nu_{ei}}{N_i} = \frac{2\sqrt{m_e}\Lambda_C(e^2/\varepsilon_0)^2}{3m_p(2\pi k_B T_e)^{3/2}}$, as this is usually done. The Alfvén wave turbulence pressure, $P_A = (w_- + w_+)/2$, and dissipation rate, $\Gamma_- w_- + \Gamma_+ w_+$, are applied in the above equations. Herewith, w_{\pm} are the energy densities for the turbulent waves propagating along the magnetic field vector (w_+) or in the opposite direction (w_-) . The turbulence energy dissipation (see Eqs.4-5) is split into electron and ion heating. The ion heating fraction, f_p , is quantified using the physics-based model for partitioning energy between ions and electrons (see *van der Holst et al.* (2014) and the papers cited therein). At higher densities as in the low corona, we assume $T_e = T_i$ and use the single-temperature energy equation for electron and ions, to improve the computational efficiency:

$$\frac{\partial}{\partial t} \left(\frac{P}{\gamma - 1} + \frac{\rho u^2}{2} + \frac{\mathbf{B}^2}{2\mu_0} \right) + \nabla \cdot \left[\left(\frac{\rho u^2}{2} + \frac{\gamma P}{\gamma - 1} + \frac{B^2}{\mu_0} \right) \mathbf{u} - \frac{\mathbf{B}(\mathbf{u} \cdot \mathbf{B})}{\mu_0} \right] = \\ = -\mathbf{u} \cdot \nabla P_A + \nabla \cdot (\kappa \cdot \nabla T) - Q_{\text{rad}} + \Gamma_- w_- + \Gamma_+ w_+ - \frac{GM_{\odot}\rho \mathbf{r} \cdot \mathbf{u}}{r^3}, \tag{7}$$

where $P = P_e + P_i = 2N_ik_BT$. We use the equation of state, $P_{e,i} = N_{e,i}k_BT_{e,i}$ for the coronal plasma with the polytropic index, $\gamma = \frac{5}{3}$. To complete the model, the equation describing propagation, reflection and dissipation of turbulent waves has been derived in *van der Holst et al.* (2014) following the approach as adopted in *Velli* (1993) *Tu and Marsch* (1995), *Dmitruk et al.* (2002), *Chandran et al.* (2009) and *Chandran and Hollweg* (2009)):

$$\frac{\partial w_{\pm}}{\partial t} + \nabla \cdot \left[(\mathbf{u} \pm \mathbf{V}_A) w_{\pm} \right] + \frac{w_{\pm}}{2} (\nabla \cdot \mathbf{u}) = \mp \mathcal{R} \sqrt{w_- w_+} - \Gamma_{\pm} w_{\pm} \tag{8}$$

where $\Gamma_{\pm} = \frac{2}{L_{\perp}} \sqrt{\frac{w_{\pm}}{\rho}}$ (note that the definition of L_{\perp} and, accordingly the expression for Γ_{\pm} used both here and in *van der Holst et al.* (2014) are by a factor of 2 different from those used in *Sokolov et al.*

Sokolov et al.

(2013)). The reflection coefficient has been constructed as follows:

$$\mathcal{R} = \min\left[\sqrt{\left(\mathbf{b} \cdot \left[\nabla \times \mathbf{u}\right]\right)^2 + \left[\left(\mathbf{V}_A \cdot \nabla\right) \log V_A\right]^2, \max(\Gamma_{\pm})\right]} \times \left[\max\left(1 - \frac{I_{\max}}{\sqrt{w_+/w_-}}, 0\right) - \max\left(1 - \frac{I_{\max}}{\sqrt{w_-/w_+}}, 0\right)\right],$$
(9)

where $I_{\text{max}} = 2$ is the maximum "imbalance degree". If the "plus" wave strongly dominates, so that $\sqrt{w_+/w_-} > I_{\text{max}}$, the multiplier in the second line tends to +1, in the opposite limiting case of the dominant "minus" wave, it tends to -1. In both these cases the reflection reduces the dominant wave and amplifies the minor one. Otherwise, if the both amplitude ratios do not exceed I_{max} , the turbulence is treated as "balanced" and the reflection coefficient turns to zero. The reflection model used by (*Matthaeus et al.* 1999) was similar to ours.

An important distinction is that we don't introduce the incompressible-to-compressible mode conversion term proportional to $\mathbf{u} \cdot \nabla \log V_A$ into our model, although it is sometimes accounted for by other authors. The reason for this omission is that this term would break the energy conservation in the model, because it describes the conversion to the compressible MHD turbulence, which is not included (for more detail see *van der Holst et al.* (2014)).

The boundary condition for the Poynting flux at the top of chromosphere, S_A is given by $\frac{(S_A)_{R_{\odot}}}{B_{R_{\odot}}} = \text{const} = \left\{\frac{S_A}{B}\right\}$. Herewith, we denote with braces the constant parameters of the model, equal to a product or ratio of physical variables. The estimate of the *constant* Pointing-flux-to-field ratio at the solar surface may be found in *Sokolov et al.* (2013), *Oran et al.* (2013) and *van der Holst et al.* (2014): $\left\{\frac{S_A}{B}\right\} \approx 1.1 \cdot 10^6 \frac{\text{W}}{\text{m}^2\text{T}}$, where the boundary condition for the wave energy density should be applied to the outgoing wave only. The estimate is very close to that which follows from *Pevtsov et al.* (2003), *Suzuki* (2006), *Abbett* (2007), *Downs et al.* (2010) and *Cranmer* (2010). To close the model we chose, following *Hollweg* (1986), the scaling law for the transverse correlation length:

$$L_{\perp} \propto B^{-1/2}, \qquad 100 \,\mathrm{km} \,\mathrm{T}^{1/2} \le \{L_{\perp} \sqrt{B}\} \le 300 \,\mathrm{km} \,\mathrm{T}^{1/2}.$$
 (10)

2.1.1. Alternative 3D equations for Alfvén Wave Dynamics

Eq.(8) has a form close to the conservation law, which is well suited for solving it numerically within the framework of the global coronal model. However, both for using in the TFLM model and for analytical solution, an alternative form of this equation may be derived based on the substitution, $w_{\pm} = \{S_A/B\} \sqrt{\mu_0 \rho} a_{\pm}^2$. Using the mass conservation law, one obtains:

$$\frac{\partial a_{\pm}^2}{\partial t} + \nabla \cdot (\mathbf{u}a_{\pm}^2) \pm (\mathbf{V}_A \cdot \nabla)a_{\pm}^2 = \mp \mathcal{R}a_- a_+ - 2\sqrt{\frac{\{S_A/B\}\mu_0 V_A}{\{L_\perp \sqrt{B}\}^2}} a_{\mp} a_{\pm}^2.$$
(11)

The plasma heating function, $\Gamma_+ w_+ + \Gamma_- w_-$, in these variables equals

$$\Gamma_{+}w_{+} + \Gamma_{-}w_{-} = 2(a_{+} + a_{-})a_{+}a_{-}\{S_{A}/B\}B\sqrt{\frac{\{S_{A}/B\}\mu_{0}}{\{L_{\perp}\sqrt{B}\}^{2}V_{A}}}.$$
(12)

The dimensionless amplitude, a_{\pm} , of the outgoing wave at the lower boundary of the model equals unity. In Eqs.(11) the dimensionless wave amplitudes depend on the plasma dynamical profile only via the plasma velocity as well as the Alfvén speed. In the inner heliosphere, the Alfvén speed is negligible compared to the solar wind speed. Assuming steady state radial solar wind motion with the constant speed (i.e. independent on the heliocentric distance), the dimensionless amplitudes, mass density and the total turbulence energy density decay with the heliocentric distance as follows: $(a_{+}^2 + a_{-}^2) \propto 1/R^2$, $\rho \propto 1/R^2$, and $(w_{+}+w_{-}) \propto 1/R^3 \propto \rho^{3/2}$, the latter relationship being in agreement with the polytropic index of 3/2, for the Alfvén wave turbulence. In the low SC the Alfvén wave turbulence dynamics is more complicated and discussed below.

2.2. Equations of the Threaded-Field-Line Model

Now, the governing AWSoM equations may be applied to simulate the transition region and Low Solar Corona domain at $R_{\odot} < R < R_b$. We present both the simplified 1D model equations for this domain and the way how the model may be interfaced both to the chromosphere at $R = R_{\odot}$ and to the global corona model at $R = R_b$.

2.2.1. Magnetic field

The realistic model for the 3D solar magnetic field includes the boundary condition for the coronal magnetic field taken from the full disc magnetogram incorporating the current and past observation results. The potential magnetic field provides the minimum of magnetic free energy for given boundary condition, therefore, in the "ambient" solution for the solar wind the magnetic field is approximately equal to the potential one in the close proximity of the Sun. Following Ogino and Walker, (1984) and Tanaka (1994) (see also Powell et al. (1999) and Gombosi et al, (2002)) we split the total magnetic field $\mathbf{B} = \mathbf{B}_0 + \mathbf{B}_1$, in such way that the potential \mathbf{B}_0 field dominates at $R = R_{\odot}$. If the observable is the radial component of the magnetic field at the photospheric level, then the potential \mathbf{B} field may be recovered from the observed magnetogram using the Potential Field Source Surface Method (PFSSM) had been for the first time described in Altschuler et al (1977). The Laplace equation for scalar magnetic potential is solved at $R_{\odot} < R < R_{SS} = 2.5R_{\odot}$ with the given radial gradient of the potential (the observed radial field) at $R = R_{\odot}$ and with vanishing magnetic potential (i.e. purely radial magnetic field) at $R = R_{SS}$, using the development into a series of spherical harmonics. Accordingly, non-potential \mathbf{B}_1 field within the original split field approach (used, particularly, in Sokolov et al. (2013), Oran et al. (2013) and van der Holst et al. (2014)) satisfies zero boundary condition for the radial field component, $(\mathbf{B}_1)_R = 0$, at $R = R_{\odot}$, as long as the observed field is fully included into the potential field.

The distinction of the approach presented here is that we neglect non-potential \mathbf{B}_1 field in the Low Corona and assume that $\mathbf{B}_1 \equiv 0$ at $R_{\odot} < R < R_b$. Accordingly, the boundary condition, $(\mathbf{B}_1)_R = 0$, is accepted within the global model at $R = R_b$. In this way we benefit in easily bridging the field observed at $R = R_{\odot}$ to the model starting at $R = R_b$. Second, the lines of the potential, \mathbf{B}_0 , field at $R_{\odot} < R < R_b$ give us the *threads* which allow us to bridge the boundary conditions for all other physical quantities from the top of chromosphere to the global model boundary at $R = R_b$.

2.2.2. Magnetic thread and the conservation laws on it.

Now, we introduce a key concept of the Threaded-Field-Line Model (TFLM) - a thread. The boundary conditions for the global model are to be applied at each grid point of the global model boundary at $R = R_b$. The *potential* magnetic field line, "thread", starting at the grid point can be traced through the Low Corona domain, $R_{\odot} < R < R_b$ toward the Sun. To reduce the 3D governing equations to effectively 1D equations, one can integrate Eqs.(1,3,7) over a magnetic flux tube element of a length of ds bounded by two close cross sections of the flux tube, dS_1 and dS_2 , and a bundle of magnetic field lines about the considered thread, which all pass through the contours of these cross sections. The equation, $\nabla \cdot \mathbf{B} = 0$ gives: BdS = const along the flux tube, which allows us to relate the change in the cross-section area along the thread to the magnetic field magnitude. The conservation laws are greatly simplified due to the fact that the velocity of low-beta plasma motion is aligned with the magnetic field, $\mathbf{u} = u\mathbf{b}$, where u is a scalar aligned velocity. Particularly, the continuity equation (1) for a steady-state flow along the flux tube gives: $\rho uS = \text{const}$, so that the ratio of constant mass flux to the constant magnetic flux gives $\frac{\partial}{\partial s} \left(\frac{\rho u}{B}\right) = 0$ and

$$\left\{\frac{\rho u}{B}\right\} = m_p \left\{\frac{N_i u}{B}\right\} = \text{const},\tag{13}$$

where $\frac{\partial}{\partial s} = (\mathbf{b} \cdot \nabla)$. Herewith we denote with braces the combinations of variables, which are constant along the thread (above we did this only for the model parameters, $\{S_A/B\}$ and $\{L_{\perp}\sqrt{B}\}$). As long as the velocity is not solved within the TFLM, the constant ratio in Eq.(13) is found from the Global Corona Model (GCM) side: $\left(\frac{u}{B}\right)_{TFLM} = \lim_{R \to R_b \to 0} \left((\mathbf{B} \cdot \mathbf{u})/B^2\right)_{GCM}$.

In the momentum equation we neglect u^2 relative to the speed of sound squared, $\gamma P/\rho$ and omit $\mathbf{j} \times \mathbf{B}$ force, vanishing in the potential magnetic field ($\mathbf{j} \propto \nabla \times \mathbf{B}_0 = 0$), which gives us the hydrostatic equilibrium equation:

$$\frac{\partial P}{\partial s} = -\frac{b_R G M_{\odot} \rho}{R^2}.$$
(14)

The latter can be integrated, if desired, for the given profile of temperature giving the barometric formula, $P = P_{TR} \exp\left[\int_{R_{TR}}^{R} \frac{d(GM_{\odot}m_{p}/R)}{2k_{B}T}\right]$, the values of variables on top of the transition region (TR) are discussed below.

In Eq.(7) we keep the time derivative of temperature as long as the electron heat conduction is a comparatively slow process:

$$\frac{2N_{i}k_{B}}{B(\gamma-1)}\frac{\partial T}{\partial t} + \frac{2k_{B}\gamma}{(\gamma-1)}\left\{\frac{N_{i}u}{B}\right\}\frac{\partial T}{\partial s} = \\ = \frac{\partial}{\partial s}\left(\frac{\kappa_{\parallel}}{B}\frac{\partial T}{\partial s}\right) + \frac{\Gamma_{-}w_{-} + \Gamma_{+}w_{+} - N_{e}N_{i}\Lambda_{R}(T)}{B} + \left\{\frac{\rho u}{B}\right\}\frac{\partial(GM_{\odot}/r)}{\partial s}.$$
(15)

Note, that we neglect the Alfvén wave pressure gradients in Eqs.(14,15). Practically in the Low Corona this pressure is small, being proportional to a square root of high density, while the thermal

Sokolov et al.

pressure is proportional to the density. Theoretically, keeping this term in Eq.(15) would be inconsistent. Comparing with the Alfvén wave energy deposition (see below) it involves the small ratio of the plasma speed to the Alfvén wave speed, and all such terms are neglected in deriving Eq.(16) below.

2.2.3. Alfvén wave 1D dynamics.

The physical property of the Alfvén waves to have the energy flux aligned with the magnetic field allows us to reduce 3D differential operators in the governing equations to the advective derivatives along the magnetic field lines. In addition, the 1D governing equations, which are obtained in this way, may be further simplified for the low corona environments. Indeed, in the low SC the plasma velocity in Eqs.(11) is negligible compared to the Alfvén wave speed. The steady-state solutions for a_{\pm} may be sought for, as long as the non-stationary perturbations propagate with the large Alfvén wave speed across the low corona and quickly converge to an equilibrium, so that Eqs(11) once divided by V_A may be written as follows: $\pm (\mathbf{b} \cdot \nabla)a_{\pm}^2 = \mp \frac{\mathcal{R}}{V_A}a_-a_+ - 2\sqrt{\frac{\{S_A/B\}\mu_0}{\{L_{\perp}\sqrt{B}\}^2V_A}}a_{\mp}a_{\pm}^2$. This equation may be further simplified by substituting $d\xi = ds\sqrt{\frac{\{S_A/B\}\mu_0}{\{L_{\perp}\sqrt{B}\}^2V_A}}$:

$$\pm \frac{da_{\pm}}{d\xi} = \mp \frac{ds}{d\xi} \frac{\mathcal{R}}{2V_A} a_{\mp} - a_- a_+.$$
(16)

As long as the plasma speed is small relative to the Alfvén speed, the velocity curl in the expression for the reflection coefficient is negligible compared with the contribution from the Alfvén speed gradient, hence:

$$\frac{ds}{d\xi}\frac{\mathcal{R}}{2V_A} = \min\left(\frac{|d\log V_A/d\xi|}{2a_{\max}}, 1\right) \left(\max\left(a_{\max} - 2a_{-}, 0\right) - \max\left(a_{\max} - 2a_{+}, 0\right)\right),$$
(17)

 $a_{\max} = \max(a_{-}, a_{+})$. The formulation of the boundary-value-problem assumes that at the starting point of the magnetic field line, i.e. at minimal $\xi = \xi_{-}$, the boundary value a_{+0} should be given for a_{+} wave, propagating in the direction of increasing ξ : $a_{+}(\xi = \xi_{-}) = a_{+0}$. For the oppositely propagating wave the boundary value, a_{-0} , should be given at the right end point $\xi = \xi_{+}$, of the magnetic field line section, $[\xi_{-}, \xi_{+}]$: $a_{-}(\xi = \xi_{+}) = a_{-0}$. For the case of the closed magnetic field line, starting and ending at the solar surface, $a_{+0} = a_{-0} = 1$ because of our choice of the Boundary Condition (BC) for the Poynting flux. A few examples of the problem formulation for Eq.(16) are delegated to Section 3.

In Eq.(15) one can express $(\Gamma_-w_- + \Gamma_+w_+)/B = 2(a_- + a_+)a_-a_+d\xi/ds\{S_A/B\} = d(a_-^2 - a_+^2)/ds\{S_A/B\}$ and on dividing Eq.(15) by $\{S_A/B\}$, it can be rewritten as follows:

$$\frac{2N_ik_B}{\{S_A/B\}B(\gamma-1)}\frac{\partial T}{\partial t} + \frac{\partial}{\partial s}\left[\left\{\frac{N_iu}{\{S_A/B\}B}\right\}\frac{2k_B\gamma T}{(\gamma-1)} - \frac{\kappa_0 T^{5/2}}{\{S_A/B\}B}\frac{\partial T}{\partial s}\right] = \\ = -\frac{N_eN_i\Lambda_R(T)}{\{S_A/B\}B} + \frac{\partial}{\partial s}\left[a_-^2 - a_+^2 + \left\{\frac{N_iu}{\{S_A/B\}B}\right\}\frac{GM_{\odot}m_p}{R}\right]$$
(18)

In application to the TFLM it is convenient to denote with "+" and "-" subscripts the waves propagating outward and inward correspondingly and assume that the variable s along the thread equals zero at the solar surface and is positive at $R_{\odot} < R < R_b$. These assumptions require to re-define the BCss at the interface $R = R_b$ between the TFLM and GC models as follows:

$$b_{R}|_{R=R_{b}} > 0: \left(\frac{u}{B}\right)_{TFLM} = \left(\frac{(\mathbf{B} \cdot \mathbf{u})}{B^{2}}\right)_{GCM}, (a_{-})_{TFLM} = (a_{-})_{GCM}, (a_{+})_{GCM} = (a_{+})_{TFLM}$$
$$b_{R}|_{R=R_{b}} < 0: \left(\frac{u}{B}\right)_{TFLM} = -\left(\frac{(\mathbf{B} \cdot \mathbf{u})}{B^{2}}\right)_{GCM}, (a_{-})_{TFLM} = (a_{+})_{GCM}, (a_{-})_{GCM} = (a_{+})_{TFLM}$$
$$2.2.4. BCs for temperature and density$$

The temperature is governed by Eq.(18) which is of the second order with respect to the spatial coordinate. Hence, at the interface between TFLM and GCM both temperature and its gradient should be continuous, so that the BC for temperature within the TFLM may be taken from the GCM: $T_{TFLM} = T_{GCM}$ at $R = R_b$. Accordingly, once the TFLM equations have been solved with the given temperature at $R = R_b$ and the BC at $R = R_{\odot}$ as discussed below, the gradient, $\left(\frac{\partial T}{\partial s}\right)_{TFLM}$, at $R = R_b$ is known and can be used to set the radial temperature gradient within the GCM. Assuming the radial component of the temperature gradient to be dominant, one has: $\left(\frac{\partial T}{\partial s}\right)_{GCM} \approx \left(\frac{\partial T}{\partial R}\right)_{GCM}$. Hence, the equation, $\left(\frac{\partial T}{\partial R}\right)_{GCM} = \left(\frac{\partial T}{\partial s}\right)_{TFLM} / |b_R|$, may be used to close the boundary value problem in the GCM by setting the heating flux through the interface between TFLM and GCM.

The density at the discussed interface is controlled by the direction of u. If u > 0, then $\left\{\frac{N_i u}{B}\right\}_{TFLM} = (N_i)_{TFLM} \left(\frac{u}{B}\right)_{GCM}$, otherwise $\left\{\frac{N_i u}{B}\right\}_{TFLM} = \left(\frac{N_i u}{B}\right)_{GCM}$. All we need now in order

to get well-posed problem for the listed 1D governing equations is to close the model with the boundary condition at "low boundary". A good opportunity is to set the boundary conditions on top of the Transition Region (TR), which may be matched with the chromosphere via an analytical model of the transition region. This model has been presented by *Lionello et al.* (2001) (see also *Lionello et al.* (2009) and *Downs et al.* (2010)).

To use this model, we choose at each magnetic thread a short section of the length of, $L_{TR} = \int_{R_{\odot}}^{R_{TR}} ds \sim 1$ Mm to be a width of the TR along the magnetic field line. This is an important distinction from previous works, in which the temperature on top of the TR had been set, rather than the TR width. In the steady-state version of Eq.(18) we keep only the terms which dominate within the TR, i.e. at high density and abrupt temperature gradients:

$$-\frac{\partial}{\partial s}\left(\kappa_0 T^{5/2} \frac{\partial T}{\partial s}\right) = -N_e N_i \Lambda_R(T).$$
⁽¹⁹⁾

On multiplying Eq.(19) by $\kappa_0 T^{5/2} (\partial T/\partial s)$ and by integrating from the interface to chromosphere to a given point at a temperature, T, one can obtain:

$$\frac{1}{2}\kappa_0^2 T^5 \left(\frac{\partial T}{\partial s}\right)^2 |_{T_{ch}}^T = \{N_i T\}^2 \int_{T_{ch}}^T \kappa_0 T_1^{1/2} \Lambda_R(T_1) dT_1.$$
(20)

Here the product, $\{N_iT\}$ is assumed to be constant, therefore, it is separated from the integrand, since the temperature gradient scale within the TR is much shorter than the barometric scale: $T/(\partial T/\partial s) \ll k_B T/(GM_{\odot}m_p/R_{\odot}^2)$. On the left hand side of the equation the half of the heat flux squared should be taken at the temperature, T, with the positive sign and at temperature T_{ch} with negative sign. We can neglect the contribution from the latter term at the lower boundary of this transition region, if we postulate that the transition region is heated solely by the heat transfer from the corona and the lower boundary of the transition region is where the heat flux from the corona turns to zero. For given $T_{ch} \sim (1 \div 2) \cdot 10^4$ K and L_{TR} one can solve $\{N_iT\}$ in terms of the radiation loss integral:

$$\{N_i k_B T\} = \frac{1}{L_{TR}} \int_{T_{ch}}^{T_{TR}} \frac{\kappa_0 T_1^{5/2} dT_1}{U_{\text{heat}}(T_1)}, \qquad U_{\text{heat}}(T) = \sqrt{\frac{2}{k_B^2} \int_{T_{ch}}^T \kappa_0(T')^{1/2} \Lambda_R(T') dT'}, \tag{21}$$

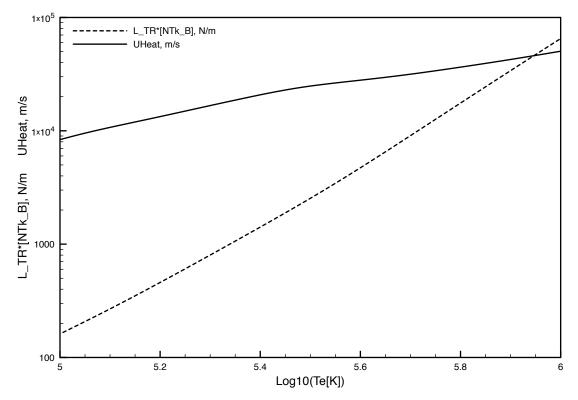


Figure 1. Preprocessed CHIANTI table for radiative cooling, which allows us to formulate the boundary condition at the solar surface, for the TFLM. For a known width, L_{TR} , of the internal transition region and for the input temperature, T, the constant product, $\{NTk_B\}$ may found using the dashed curve. Then, the heat flux into the transition region, $U_{\text{heat}}\{NTk_B\}$, may be found using also the solid curve.

which also allows us to find the heat flux into the TR from the Low Corona:

$$\kappa_0 T_{TR}^{5/2} \left(\frac{\partial T}{\partial s}\right)_{T=T_{TR}} = \{N_i k_B T\} U_{\text{heat}}(T_{TR}).$$
(22)

Here, U_{heat} is a quantity with the dimension of speed, such that $2L_{TR}/((\gamma - 1)U_{\text{heat}}(T_{TR}))$ is a typical temperature relaxation time in the TR.

We arrive at nonlinear boundary conditions on top of the TR, which for the known width L_{TR} , of the TR and for a given temperature, T_{TR} , on top of the TR allow us to find the heat flux and pressure there using Eqs.(21,22). Note, that the BCs, which set neither temperature nor its gradient, however, relate the temperature and its gradient at the boundary, are unusual, but mathematically legitimate. These BCc may be easily implemented if the temperature functions in the right hand side of Eqs.(21,22) as well as the function, $\Lambda_R(T)$, are all tabulated using the CHIANTI database (*Landi* et al. 2013) (see Fig. 1). Now, the TFLM is fully described and designed to be solved numerically. There is still a minor uncertainty in the way to distinguish the TR from the top of chromosphere, originating from the fact, that we do not include a consistent chromosphere model. Particularly, the TR solution at some point should be merged to the chromosphere solution with no jump in pressure, at the location, which depends both on $\{N_I k_B T\}_{TR}$ and on the pressure barometric distribution in the chromosphere. However, the uncertainty in this location, which also results in some uncertainty in L_{TR} , is negligible, because the barometric scale in the chromosphere is small.

3. ANALYTICAL SOLUTIONS AND SCALING LAWS FOR THE ALFVÉN WAVE TURBULENCE IN THE LOW SOLAR CORONA

As has been demonstrated above, the main point of the developed approach is to achieve efficient and realistic modeling of the solar atmosphere. On the other hand, the analytical solutions, discussed in the present Section are over-simplified and are relevant only for analyzing the equations describing the Alfvén wave dynamics. Although these solutions are not directly usable for doing simulations, they may give hints on dependencies between the different model parameters. Of a particular interest is the question, which model parameters should be modified to achieve a better agreement with the observations of the solar wind parameters at 1 AU. Therefore, we provide here some solutions describing the wave turbulence in the different regions (closed vs open field lines, lower vs global SC etc).

3.1. Solution for Coronal Holes - Weak Reflection

Here, we consider an open magnetic field line, by assuming as we did above, that the wave of amplitude, a_+ , propagates outward the Sun. First, consider the case when the reflection due to a gradual change in the Alfvén speed magnitude (the latter is assumed to exponentially decay outward the Sun, $V_A = V_{A0} \exp(-s/L_{V_A})$) is small compared with the characteristic dissipation rate: $\frac{1}{2} \frac{ds}{d\xi} \frac{|\mathcal{R}|}{V_A} = \frac{1}{2} \frac{d\log V_A}{d\xi} \ll a_+$. This assumption is valid at sufficiently high altitudes much above the transition region (where, to the contrary the abrupt density gradients cause large reflection as we discuss below). As the result of a weak reflection, the amplitude of the wave reflected back and propagating toward the

Sun is small: $a_{-} \ll a_{+}$. The governing equations in this limiting case read:

$$\frac{da_+}{d\xi} = \frac{1}{2} \frac{d\log V_A}{d\xi} a_- - a_- a_+, \qquad \frac{da_-}{d\xi} = \frac{1}{2} \frac{d\log V_A}{d\xi} a_+ + a_- a_+$$
(23)

For the exponentially decaying profile of the Alfvén speed, by introducing a constant small parameter:

$$C_{\rm refl} = -\frac{1}{2} \frac{d \log V_A}{d\xi} \sqrt{\frac{V_{A0}}{V_A}} = \frac{1}{2} \sqrt{\frac{\{L_\perp \sqrt{B}\}^2 V_{A0}}{L_{V_A}^2 \{S_A/B\} \,\mu_0}} = 0.09 \frac{\{L_\perp \sqrt{B}\}}{150 \,\rm km \, T^{1/2}} \frac{R_\odot}{L_{V_A}} \sqrt{\frac{V_{A0}}{10^3 \rm km/s}} \frac{1.1 \cdot 10^6 \frac{\rm W}{\rm m^2 T}}{\{S_A/B\}},$$

one can easily find the solution of Eqs.(23), tending to zero at infinity:

$$a_+ = \sqrt{\frac{V_A}{V_{A0}}}, \qquad a_- = \frac{C_{\text{refl}}}{1 + C_{\text{refl}}} a_+ \approx C_{\text{refl}} a_+$$

We found that, for the exponential profile of the Alfvén speed, the small ratio of the amplitude of the incoming wave to that for the outgoing wave is constant. This observation, in principle, allows us to calculate the dissipation rate for the dominant wave without calculating the amplitude of the reflected wave, since $\Gamma_{+} = \frac{2}{L_{\perp}} \sqrt{\frac{w_{-}}{\rho}} \approx C_{\text{reff}} \frac{2}{L_{\perp}} \sqrt{\frac{w_{+}}{\rho}}$. The latter comment, although valid only for a particular case of exponentially decaying V_A , allows us to link the current model to that described in *Sokolov et al.* (2013), where we also parameterized the turbulence dissipation within the coronal holes using small dimensionless C_{reff} . The WKB approximation we used in that paper predicted no inward propagating waves originating from the open magnetic field lines ($w_{-} = 0$). Therefore, we assumed therein a small but finite (due to reflection) amplitude of the inward propagating wave to be parameterized as $w_{-} = C_{\text{reff}}^2 w_{+}$, so that:

$$\frac{\partial w_{\pm}}{\partial t} + \nabla \cdot \left[(\mathbf{u} + \mathbf{V}_A) w_{\pm} \right] + \frac{w_{\pm}}{2} (\nabla \cdot \mathbf{u}) = -\frac{2}{L_{\perp}} \sqrt{\frac{\max(w_{\mp}, C_{\text{refl}}^2 w_{\pm})}{\rho}} w_{\pm}.$$
 (24)

In Sokolov et al. (2013) we did not discuss the reflection mechanism, so that C_{refl} was an arbitrary and uncertain free parameter. In the model developed here we calculate the reflection coefficient \mathcal{R} for realistic distribution of the magnetic field and plasma parameters, to greatly reduce the model uncertainty, however, we see that the choice of $C_{\text{refl}} = \text{const} \approx 0.01 \div 0.1$ in Sokolov et al. (2013) was reasonable and might be derived analytically.

In a general case of an arbitrary (not necessarily exponential) profile of the Alfvén wave speed, Eqs.(23) still can be solved at small (not necessarily constant) value of C_{refl} . Indeed, the total of two Eqs.(23) is a linear and easy-to-integrate equation, which gives: $(a_+ + a_-) \propto \sqrt{V_A}$, so that $a_+ \approx \sqrt{V_A/V_{A0}}$ as long as $a_- \ll a_+$, with constant V_{A0} , for a given thread being a characteristic value of the Alfvén wave speed at low altitude. Then, in the second of Eqs.(23) the left hand side is quadratic in small C_{refl} , as the small $(\propto C_{\text{refl}})$ derivative of a smaller amplitude, $a_- \sim C_{\text{refl}}a_+$. Therefore, the two linear in C_{refl} terms on the right hand side should cancel each other, which requirement gives: $a_- \approx -\frac{1}{2}\frac{d\log V_A}{d\xi}$. In this way, we arrive at a simple and transparent estimate for the wave energy density within the coronal holes, which linearly scales with the magnetic field: $w_+ = \{S_A/B\}\sqrt{\mu_0\rho}a_+^2 = \{S_A/B\}B/V_{A0} \propto B$. From Eq.(12), we can now derive the following expressions for the heating function: $(\Gamma_+w_+ + \Gamma_-w_-) \approx a_+^2 a_- \left(2\{S_A/B\}B/\sqrt{\frac{\{S_A/B\}\mu_0}{\{L_\perp\sqrt{B}\}^2V_A}}\right) \approx \{S_A/B\}B/\frac{d\log V_A}{ds} \mid = \mathcal{R}w_+ \propto B^2/(L_{V_A}\sqrt{\rho}).$

Note also that for the Alfvén speed profile gradually increasing in the outward direction, the solution for the dominant wave energy density is: $w_+ = \{S_A/B\} \sqrt{\mu_0 \rho} V_{A0}/V_A \propto \rho/B$. The heating function is: $(\Gamma_+ w_+ + \Gamma_- w_-) \approx \{S_A/B\} B \frac{V_{A0}}{V_A} \left| \frac{d \log V_A}{ds} \right| = \mathcal{R} w_+ \propto \sqrt{\rho}/L_{V_A}$.

Now, we arrive at an important conclusion. Within the coronal holes both the distribution of the turbulence energy and the heating function do not depend on the dissipation length, L_{\perp} , as long as the minor wave amplitude and the dissipation rate are fully controlled by the wave reflection. The latter, in turn, is fully controlled by the field and plasma profile. The model of a self-consistent plasma state within the coronal hole, which is controlled by the heating function dependent only on the plasma state itself, seems to be reasonable and physics-based.

3.2. Coronal Holes: Strong Reflection

In the case of strong reflection, in which case the reflection coefficient in Eq.(9) is bounded with the cascade rate the governing equations for the wave dimensionless amplitude read:

$$\frac{da_+}{d\xi} = -a_-(a_+ - 2a_-) - a_-a_+, \qquad \frac{da_-}{d\xi} = -a_+(a_+ - 2a_-) + a_-a_+$$

Their exact analytical solution for the coronal hole, which should tend to zero at $\xi \to \infty$ has a constant amplitude ratio, $a_-/a_+ = q < 1/2$. This ratio can be easily found by requiring that $d(a_-/a_+)/d\xi = 0$, so that $q = 1 - \sqrt{2}/2 \approx 0.29$, $a_+ = 1/[1 + 2q(1-q)\xi] \approx 1/(1 + 0.42\xi)$, $a_- = q/[1 + 2q(1-q)\xi] \approx 1/(1 + 0.42\xi)$.

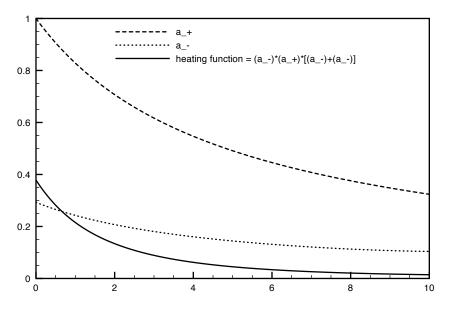


Figure 2. Dimensionless amplitudes of the Alfvén wave turbulence in a coronal hole with a strong wave reflection, $a_{\pm} = \sqrt{w_{\pm}/\left(\{S_A/B\}\sqrt{\mu_0\rho}\right)}$, (dashed/dotted lines) and the dimensionless heating function, $\sum \Gamma_{\pm} w_{\pm}/\left(2\{S_A/B\}B\sqrt{\frac{\{S_A/B\}\mu_0}{\{L_{\perp}\sqrt{B}\}^2 V_A}}\right)$ (solid line) are presented as functions of the effective magnetic field line length, $\xi(s) = \int_0^s \sqrt{\frac{\{S_A/B\}\mu_0}{\{L_{\perp}\sqrt{B}\}^2 V_A(s')}} ds'$.

 $0.29/(1+0.42\xi)$. These functions and the product, $a_-a_+(a_-+a_+)$ representing the heating function, $\sum \Gamma_{\pm} w_{\pm} / \left[2 \frac{B^{1/2} \rho^{1/4} \mu_0^{3/4}}{\{L_{\perp} \sqrt{B}\}} \{S_A/B\}^{3/2} \right]$, are plotted in Fig. 2. The heating function is maximal near the solar surface and decays with the heliocentric distance as $\propto B^{1/2} \rho^{1/4} / (1+0.42\xi)^3$.

3.3. Scaling Laws for the TFLM

The weakness of any model relying on the solar magnetogram is uncertainty of the solar magnetic field observations. We introduce the parameter of the model, $\{S_A/B\} \approx 1.1 \cdot 10^6 \text{W}/(\text{m}^2\text{T})$ with one digit after a decimal period - is this legitimate? How accurate is the observed magnitude of the solar magnetic field to be multiplied by this model parameter? Numerous observatories provide different values for the measured field. The region in the solar wind which is determined by the polar coronal holes may be large and any realistic model of the solar wind should account these holes, however, the solar magnetic field measured in these holes, by many reasons, may be unrealistically low.

Sokolov et al.

To mitigate the effect of too low and, probably, underestimated magnetogram field, we apply some scaling factor $B_{\text{scale}} \geq 1$ in our simulations, so that the observed solar magnetic field multiplied by B_{scale} (which is ≈ 3 for GONG magnetograms) is used as the boundary condition of the model: $B_{\text{TFLM}}|_{R=R_{\odot}} = B_{\text{scale}} \cdot B_{\text{observed}}|_{R=R_{\odot}}$. We note that the TFLM equations are not affected by this scaling if in accordance with increasing the magnetic field we also decrease the model parameters:

$$B \to B \cdot B_{\text{scale}}, \qquad \{S_A/B\} \to \{S_A/B\}/B_{\text{scale}}, \qquad \{L_\perp \sqrt{B}\} \to \{L_\perp \sqrt{B}\}/B_{\text{scale}}, \qquad (25)$$

because the magnetic field in the TFLM equations is present only in combinations, $\{S_A/B\}B$ and $\{S_A/B\}/(B\{L_{\perp}\sqrt{B}\}^2)$.

4. SIMULATION RESULTS AND DISCUSSION

All simulations were performed with the Space Weather Modeling Framework (SWMF - see *Toth* et al. (2004, 2005, 2007, 2012). The SWMF included the models (components) to simulate the Solar Corona and Inner Heliosphere, both models accounting for the contributions from the Alfvén wave turbulence as we described in *Sokolov et al.* (2013), *Oran et al.* (2013) and *van der Holst et al.* (2014) (the AWSoM model). The most important distinction in the current simulations is that we apply the AWSoM model only to the GCM, while the transition region and lower corona are described using the TFLM.

In this way we benefit from saving the computational resources which otherwise should be spent to resolve the true structure of the transition region using a highly refined grid. We start from the observation that the gain in computational efficiency is achieved with no degrade in the accuracy and quality of the numerical results. In Fig. 3 we show a comparison of the numerical results obtained with the ASWoM model (see *Sokolov et al.* (2013), *Oran et al.* (2013) and *van der Holst et al.* (2014)) and presented in the left panel, with the new result obtained with the TFLM (the AWSoM-R model). The grid for the AWSoM run requires much finer grid cells to resolve the transition region. In addition, in time-dependent runs these finest grid cells control and severely reduce the time step making it as short as a few ms. At the same time, in the AWSoM-R result (the right panel) there is no noticeable difference from that obtained with AWSoM, except that it may be obtained much faster and with the time step about one second, which is equivalent to a gain by a factor of several hundreds in the computational efficiency. The capability to do simulations significantly faster than the real time on a couple 100 CPU cores is the main advantage of the AWSoM-R with TFLM.

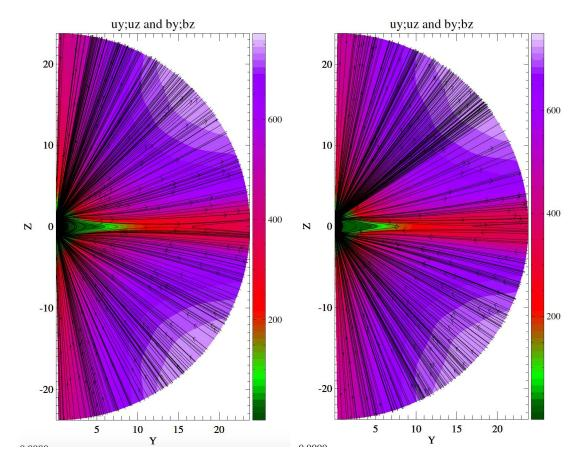


Figure 3. Steady-state solar corona with the dipole field, after 18000 iterations. Solar wind speed is shown with a color scale, black lines are the magnetic field lines. Left panel: simulation with the AWSoM model with the inner boundary at $R = R_{\odot}$. Right panel: simulation with TFLM+GCM, the interface to GCM is at $R = 1.1R_{\odot}$. The results in the GCM are practically identical with those in the AWSoM.

The evolution of the solar magnetic field is comparatively slow, therefore, it is usually believed that the steady-state solution with the time independent boundary condition such as those shown in Figure 3 should be a good approximation (see, for example, steady-state solutions in *Oran et al.* (2013)). However, it appears that, depending on the resolution in different parts of the computational domain, a good convergence in the places of interest may or may not be achieved for the numerical steady-state solution at moderate number of iterations (less than $\approx 20,000$ for the case presented in

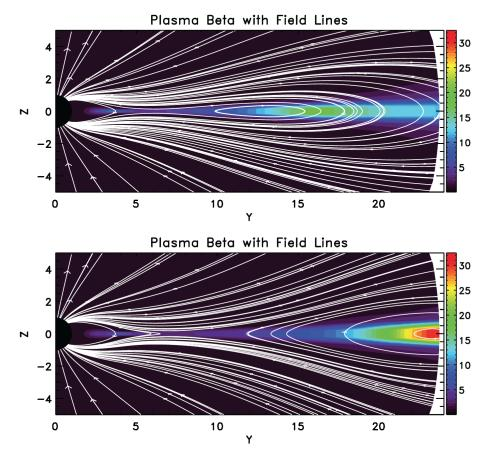


Figure 4. Variation of plasma beta and magnetic field lines along XY plane in HGR coordinates taken 6 hours 40 minutes apart. As plasma pressure increases, it stretches out the field lines (upper panel) and the reconnected field lines move anti- Sunward (lower panel)

Figure 3): note a reduced solar wind speed at the pole, where due to small grid size the convergence is slowest. With the larger number of iterations, the magnetic reconnection occurs near the top of helmet streamer (at $y \approx 5R_{\odot}$) occurs, thus preventing us to achieve a better steady-state solution. The advantage of time-dependent solution as we advocate here is in the capability to describe the time-dependent processes that occur even with the steady-state boundary condition for the magnetic field.

To demonstrate this capability we simulated 10 days of evolution in the Solar Corona with the steady-state dipole magnetic filed. Such simulation reveals a dynamic helmet streamer structure, which periodically produces plasmoids known as "streamer blobs" (*Wang et al.* 2000). Our investi-

gation shows that these blobs form as a result of pressure imbalance mainly because of increased ion temperatures at the streamer top. (see Fig.4).

To find a typical time of the blob formation, we choose a radial line in the equatorial plane rotating with the Sun (as an example we used y-axis of the HelioGraphic Rotating (HGR) coordinate system, in which longitude is defined as the Carrington longitude) and visualize the distribution of plasma beta along this line as a function of time (x-axis) and radial coordinate(y-axis) as shown in Fig.5. The plasma beta starts increasing at the heliocentric distance of $\approx 9R_s$ implying the start of the disconnection event and the disconnected blob moves anti-Sunward. These intermittent detachment events occur with a periodicity of about 40 hours (six times within 10 days), which is in a good agreement with the observations. We, thus, show that in the self-consistent Alfvén Wave Turbulence based model the slow solar wind is intermittent even if the solar magnetic field is steady-state and perfectly symmetric.

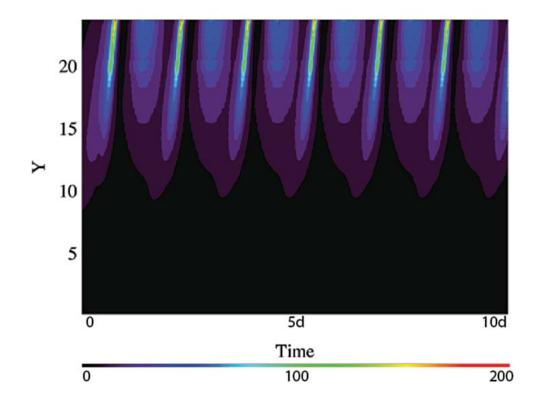


Figure 5. Plasma beta variation in the Solar Corona from the inner boundary to 25 Rs along the y-axis of the HGR coordinate system obtained from the simple dipole simulation for 10 days of physical time.

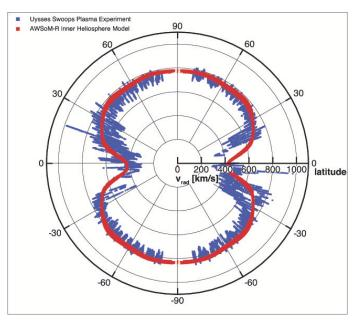


Figure 6. Polar scatterplot of the radial velocity (radius) versus latitudinal location of the spacecraft Ulysses (angle). Blue denotes Ulysses SWOOPS data from between 1990 and 1997. Red shows the model result; the data points were sampled at the same radial distances as Ulysses passing during this period.

We did a much longer simulation to test the AWSoM-R model for the inner heliosphere. Specifically, using a simple dipole magnetic field as the boundary condition for the radial magnetic field component, we simulated over 47 days of physical time with the AWSoM-R model. We sampled plasma parameters at the same distances where the Ulysses spacecraft had passed. Figure 6 shows the comparison of radial velocity distribution along different latitudes between the SWOOPS (Bame et al. 1992) plasma measurements (blue) and the simulation results (red). We selected observations of the time frame between the years 1990 and 1997 so that we cover the complete range of latitudes. The observations are during the declining phase of the solar cycle. The solar wind distribution shows the clear difference between slow and fast solar wind regions. Both these wind speeds as well as the transition latitudes are captured by the AWSoM-R model.

5. CONCLUSION

The AWSoM-R model presented here extends the earlier developed AWSoM (*Sokolov et al.* (2013) and *van der Holst et al.* (2014)) with the TFLM description for the transition region and Low Solar Corona. It allows us to simulate the Solar-Earth environments on realistic 3D grids faster than real time and with no loss in the results quality.

6. ACKNOWLEDGMENT

The collaboration between the CCMC and University of Michigan was supported by the NSF SHINE grant 1257519 (PI Aleksandre Taktakishvili). The work performed at the University of Michigan was partially supported by National Science Foundation grants AGS-1322543 and PHY-1513379, NASA grant NNX13AG25G, the European Union's Horizon 2020 research and innovation program under grant agreement No 637302 PROGRESS. This work was also supported by a NASA Heliophysics DRIVE Science Center (SOLSTICE) at the University of Michigan under grant NASA 80NSSC20K0600. We would also like to acknowledge high-performance computing support from: (1) Cheyenne sponsored by the National Science Foundation, and (2) Pleiades operated by NASA?s Advanced Supercomputing Division.

REFERENCES

- Abbett, W. P., The Magnetic Connection between the Convection Zone and Corona in the Quiet Sun, Astrophys. J., 665, 1469–1488, August 2007.
- Altschuler, M. D.,R. H. Levine, M.Stix, J.Harvey, High Resolution Mapping of the Magnetic Field of the Solar Corona, *Solar Physics*, 51, 345-375 (1977).
- Arge, C. N., and V. J. Pizzo, Improvement in the Prediction of Solar Wind Conditions Using Near-Real Time Solar Magnetic Field Updates, J. Geophys. Res., 105, 10,465–10,480, (2000).
- Bame, S. J., McComas, D. J., Barraclough, B. L., et al. A&AS, 92, 237 (1992)
- Chandran, B. D. G., and J. V. Hollweg, Alfvén wave reflection and turbulent heating in the solar wind from 1 solar radius to 1 au: An analytical treatment, *The Astrophysical Journal*, 707(2), 1659, (2009).
- Chandran, B. D. G., E. Quataert, G. G. Howes,
 Q. Xia, and P. Pongkitiwanichakul,
 Constraining low-frequency alfvénic turbulence
 in the solar wind using density-fluctuation
 measurements, *The Astrophysical Journal*, 707(2), 1668, (2009).

- Cohen, O., I. V. Sokolov, I. I. Roussev, C. N. Arge, W. B. Manchester, T. I. Gombosi, R. A. Frazin, H. Park, M. D. Butala, F. Kamalabadi, and M. Velli, A Semiempirical Magnetohydrodynamical Model of the Solar Wind, Astrophys. J. Lett., 654, L163–L166, (2007).
- Cohen, O., I. V. Sokolov, I. I. Roussev, and T. I. Gombosi, Validation of a Synoptic Solar Wind Model, J. Geophys. Res. (Space Physics), 113(A12), A03104, (2008).
- Cranmer, S. R., An Efficient Approximation of the Coronal Heating Rate for use in Global Sun-Heliosphere Simulations, Astrophys. J., 710, 676–688, (2010).
- De Pontieu, B., S. W. McIntosh, M. Carlsson,
 V. H. Hansteen, T. D. Tarbell, C. J. Schrijver,
 A. M. Title, R. A. Shine, S. Tsuneta,
 Y. Katsukawa, K. Ichimoto, Y. Suematsu,
 T. Shimizu, and S. Nagata, Chromospheric
 Alfvénic Waves Strong Enough to Power the
 Solar Wind, Science, 318, 1574-, (2007).
- Dmitruk, P., W. H. Matthaeus, L. J. Milano, S. Oughton, G. P. Zank, and D. J. Mullan, Coronal Heating Distribution Due to Low-Frequency, Wave-driven Turbulence, *Astrophys J.*, 575, 571–577, (2002).

Downs, C., Roussev, I.I., van der Holst, B., Lugaz,N., Sokolov, I.V., Gombosi, T.I., Toward aRealistic ThermodynamicMagnetohydrodynamic Model of the Global

Solar Corona, Astrophys. J., 712, 1219 (2010).

- Gombosi, T. I., G. Tóth, D. L. DeZeeuw, K. C. Hansen, K. Kabin and K. G. Powell, J. Comput. Phys., 177, 176, (2002)
- Gosling, J.T., The solar flare myth, J. Geophys. Res., 98, 18937 (1993).
- Groth, C. P. T., D. L. DeZeeuw, T. I. Gombosi, and K. G. Powell, Global Three-Dimensional MHD Simulation of a Space Weather Event: CME Formation, Interplanetary Propagation, and Interaction with the Magnetosphere, J. Geophys. Res., 105, 25,053–25,078, (2000).
- Hollweg, J. V., Transition Region, Corona and Solar Wind in Coronal Holes, J. Geophys. Res., 91, 1411–1425, (1986).
- Hu, Y. Q., R. Esser, and S. R. Habbal, A four-fluid turbulence-driven solar wind model for preferential acceleration and heating of heavy ions, J. Geophys. Res., 105, 5093–5112, (2000).
- Landi, E., P. R. Young, K. P. Dere, G. Del Zanna, and H. E. Mason, CHIANTI - An Atomic Database for Emission Lines. XIII. Soft X-Ray Improvements and Other Changes, ApJ, 763, 86, February 2013.
- Li, X., and S. R. Habbal, Coronal Loops Heated by Turbulence-driven Alfvén Waves, Astrophys J.l, 598, L125–L128, (2003).

- Lionello, R., J. A. Linker, and Z. Mikić, Including the Transition Region in Models of the Large-Scale Solar Corona, Astrophys. J., 546, 542–551, (2001).
- Lionello, R., J. A. Linker, and Z. Mikić, Multispectral Emission of the Sun During the First Whole Sun Month: Magnetohydrodynamic Simulations, Astrophys. J., 690, 902–912, (2009).
- Lionello, R., M. Velli, C. Downs, J.A. Linker, and Z. Mikić, Application of a solar wind model driven by turbulence dissipation to a 2d magnetic field configuration. *The Astrophysical Journal*, 796(2), 111, (2014a).
- Lionello, R., M. Velli, C. Downs, J.A. Linker, Z. Mikić, A. Verdini, Validating a time-dependent turbulence-driven model of the solar wind. *The Astrophysical Journal*, 784(2), 120, (2014b).
- Matthaeus, W. H., G. P. Zank, S. Oughton, D. J. Mullan, and P. Dmitruk, Coronal heating by magnetohydrodynamic turbulence driven by low-frequency waves, *The Astrophysical Journal Letters*, 523(1), L93, (1999).
- McIntosh, S. W., B. de Pontieu, M. Carlsson, V. Hansteen, P. Boerner, and M. Goossens, Alfvénic waves with sufficient energy to power the quiet solar corona and fast solar wind, *Nature*, 475, 477–480, (2011).
- Ogino, T. , and Walker R. J., *Geophys. Res.* Lett, 11, 1018, 1984.

- Oran, R., B. van der Holst, E. Landi, M. Jin, I. V.
 Sokolov, and T. I. Gombosi, A Global
 Wave-Driven MHD Solar Model with a Unified
 Treatment of Open and Closed Magnetic Field
 Topologies, Astroph. J., 778, 176, (2013).
- Osman, K. T., W. H. Matthaeus, A. Greco, and S. Servidio, Evidence for Inhomogeneous Heating in the Solar Wind, Astrophys. J. Lett., 727(1), 2011.
- Pevtsov, A. A., G. H. Fisher, L. W. Acton, D. W. Longcope, C. M. Johns-Krull, C. C. Kankelborg, and T. R. Metcalf, The Relationship Between X-Ray Radiance and Magnetic Flux, *Astrophys. J.*, 598, 1387–1391, (2003).
- Powell, K. G., P. L. Roe, T. J. Linde, T. I. Gombosi, and D. L. De Zeeuw, A Solution-Adaptive Upwind Scheme for Ideal Magnetohydrodynamics, J. Comp. Phys., 154, 284–309, (1999).
- Riley, P., J. A. Linker, Z. Mikić, R. Lionello, S. A. Ledvina, and J. G. Luhmann, A Comparison between Global Solar Magnetohydrodynamic and Potential Field Source Surface Model Results, Astrophys. J., 653, 1510–1516, (2006).
- Roussev, I. I., T. I. Gombosi, I. V. Sokolov,
 M. Velli, W. Manchester, D. L. DeZeeuw,
 P. Liewer, G. Tóth, and J. Luhmann, A
 Three-Dimensional Model of the Solar Wind
 Incorporating Solar Magnetogram Observations,
 Astrophys. J. Lett., 595, L57–L61, (2003b).

- Sokolov, I. V., I. I. Roussev, T. I. Gombosi, M. A. Lee, J. Kóta, T. G. Forbes, W. B. Manchester, and J. I. Sakai, A New Field-Line-Advection Model for Solar Particle Acceleration, *Astrophys. J. Lett.*, 616, L171–L174, (2004).
- Sokolov, I. V., B. van der Holst, R. Oran,
 C. Downs, I. I. Roussev, M. Jin, W. B.
 Manchester, IV, R. M. Evans, and T. I.
 Gombosi, Magnetohydrodynamic Waves and
 Coronal Heating: Unifying Empirical and MHD
 Turbulence Models, Astrophys J., 764, 23, (2013).
- Suzuki, T. K., and S.-i. Inutsuka, Making the Corona and the Fast Solar Wind: A Self-consistent Simulation for the Low-Frequency Alfvén Waves from the Photosphere to 0.3 AU, Astrophys. J. Lett., 632, L49–L52, (2005).
- Suzuki, T. K., Forecasting Solar Wind Speeds, Astrophys. J. Lett., 640, L75–L78, (2006).
- Tanaka, T., J. Comput. Phys., 111, 381, 1994.
- Titov, V. S. and P. Démoulin, Basic Topology of Twisted Magnetic Configurations in Solar Flares, Astron. & Astrophys., 351, 707-720 (1999)
- Titov, V. S., Z. Mikic, J. A. Linker, and
 R. Lionello, 1997 May 12 Coronal Mass
 Ejection Event. I. A Simplified Model of the
 Preeruptive Magnetic Structure, Astrophys. J., 675, 1614–1628, (2008).

- Torok, T. & Kliem, B., Confined and Ejective Eruptions of Kink-unstable Flux Ropes, Astrophys. J., 630, L97 (2005).
- Tóth, G., O. Volberg, A. J. Ridley, T. I. Gombosi,
 D. L. DeZeeuw, K. C. Hansen, D. Chesney,
 Q. F. Stout, K. G. Powell, K. Kane, and
 R. Oehmke, A Physics-Based Software
 Framework for Sun-Earth Connection Modeling,
 In Lui, A. T. Y., Y. Kamide, and G. Consolini,
 editors, *Proc. of the Conf. on the Sun-Earth Connection: Multi-scale Coupling of Sun-Earth Processes.* Elsevier Publ. Co.: Amsterdam, The
 Netherlands, (2004).
- Tóth, G., I. V. Sokolov, T. I. Gombosi, D. R.
 Chesney, C. R. Clauer, D. L. De Zeeuw, K. C.
 Hansen, K. J. Kane, W. B. Manchester, R. C.
 Oehmke, K. G. Powell, A. J. Ridley, I. I.
 Roussev, Q. F. Stout, O. Volberg, R. A. Wolf,
 S. Sazykin, A. Chan, B. Yu, and J. Kóta, Space
 Weather Modeling Framework: A New Tool for
 the Space Science Community, J. Geophys.
 Res., 110, 12,226–12,237, (2005).
- Toth, G., De Zeeuw, D.L., Gombosi, T.I.,
 Manchester, W.B., Ridley, A.J., Sokolov, I.V.,
 & Roussev, I.I., Sun-to-thermosphere
 simulation of the 28-30 October 2003 storm
 with the Space Weather Modeling Framework,
 Space Weather, 5, 6003 (2007).

- Tóth, G., van der Holst, B., Sokolov, I.V., De Zeeuw, D.L., Gombosi, T.I., Fang, F.,
 Manchester, W.B., Meng, X., Najib, D., Powell,
 K.G., Stout, Q.F., Glocer, A., Ma, Y.-J., & Opher, M., Adaptive numerical algorithms in space weather modeling, J. Comp. Phys., 231, 870 (2012).
- Tu, C.-Y., and E. Marsch, MHD structures, waves and turbulence in the solar wind: Observations and theories, Space Sci. Rev., 73, 1–210, (1995).
- Tu, C.-Y., and E. Marsch, Two-Fluid Model for Heating of the Solar Corona and Acceleration of the Solar Wind by High-Frequency Alfvén Waves, Solar Phys., 171, 363–391, (1997).
- Usmanov, A. V., M. L. Goldstein, B. P. Besser, and J. M. Fritzer, A Global MHD Solar Wind Model with WKB Alfvén Waves: Comparison with Ulysses Data, J. Geophys. Res., 105, 12,675–12,696, (2000).
- van der Holst, B., W. B. Manchester, IV, R. A. Frazin, A. M. Vásquez, G. Tóth, and T. I. Gombosi, A Data-driven, Two-temperature Solar Wind Model with Alfvén Waves, *Astrophys. J.*, 725, 1373–1383, (2010).
- van der Holst, B., Igor V. Sokolov, Xing Meng,
 Meng Jin, W. B. Manchester, IV, G. Tóth, and
 T. I. Gombosi, Alfvén Wave Solar Model
 (AWSoM): Coronal Heating, Astrophys. J.,
 782, 81, (2014).

Velli, M., On the propagation of ideal, linear Alfvén waves in radially stratified stellar atmospheres and winds,

Astronomy&Astrophysics, 270, 304–314, (1993).

Verdini, A., M. Velli, W. H. Matthaeus,
S. Oughton, and P. Dmitruk, A
Turbulence-Driven Model for Heating and
Acceleration of the Fast Wind in Coronal Holes,
Astrophys. J. Lett., 708, L116–L120, (2010).
Wang, Y. M., Sheeley, N. R., Socker, D. G.,
Howard, R. A., Rich, N. B., The dynamical
nature of coronal streamers, Journal of

Geophysical Research 105, 133-142, (2000)