Practical quasi parton distribution functions

Tomomi Ishikawa,^a Yan-Qing Ma,^{b,c,d} Jian-Wei Qiu^{e,f} and Shinsuke Yoshida ^{1g,e}

^aRIKEN BNL Research Center, Brookhaven National Laboratory, Upton, New York 11973, USA ^bSchool of Physics and State Key Laboratory of Nuclear Physics and Technology, Peking University, Beijing 100871, China ^cCenter for High Energy physics, Peking University, Beijing 100871, China ^d Collaborative Innovation Center of Quantum Matter. Beijing 100871, China ^e Physics Department, Brookhaven National Laboratory, Upton, New York 11973, USA ^fC.N. Yang Institute for Theoretical Physics and Department of Physics and Astronomy, Stony Brook University, Stony Brook, NY 11794-3840, USA ^g Theoretical Research Division, Nishina Center, RIKEN, Wako, Ibaraki, 351-0198, Japan *E-mail:* tomomi@quark.phy.bnl.gov, yqma@pku.edu.cn, jqiu@bnl.gov, yoshida@nt.sc.niigata-u.ac.jp

ABSTRACT: A completely new strategy to calculate parton distoribution functions on the lattice has recently been proposed. In this method, lattice calculable observables, called quasi distributions, are related to normal distributions. The quasi distributions are known to contain power-law UV divergences arise from a Wilson line in the non-local operator, while the normal distributions only have logatithmic UV divergences. We propose possible method to subtract the power divegence to make the matching of the quasi with the normal distributions well-defined. We also demonstrate the matching of the quasi quark distribution between continuum and lattice implementing the power divergence subtraction. The matching calculations are carried out by one-loop perturbation.

KEYWORDS: Lattice QCD, Hadron Structure

¹Present address: Theoretical Division, Los Alamos National Laboratory, Los Alamos, NM 87545, USA.

Contents

1	Introduction				
2	Comments on extracting the parton distribution functions from the lattice QCD				
	2.1	Basic matching strategy	4		
	2.2	IR consistency	6		
	2.3	UV inconsistency	6		
3	Power divergence subtracted quasi distributions				
	3.1	Quasi quark distribution functions	7		
	3.2	First look at the one-loop amplitude of the non-local matrix element	7		
	3.3	Renormalization of Wilson line and subtraction of linear UV divergence	10		
4	Per	turbative matching between continuum and lattice	12		
	4.1	Matching procedure in coordinate space	12		
	4.2	One-loop amplitude in continuum with three dimensional UV cutoff	13		
	4.3	One-loop amplitude in continuum with two dimensional UV cutoff	14		
	4.4	Implementation of the one-loop matching between continuum and lattice	15		
5	Lat	Lattice perturbation and results of the matching factor – naïve fermion			
	case		17		
	5.1	Mean-field improvement	17		
	5.2	Link smearing for the Wilson line	18		
	5.3	Numerical results of the matching coefficient at one-loop level	18		
6	Sun	nmary and outlook	21		
A	Fey	nman rules for lattice perturbation	21		
	A.1	Fourier transform of fields and some definitions	22		
	A.2	Gluon propagator (Plaquette with Covariant gauge $(\partial_{\mu}A_{\mu} = 0))$	22		
	A.3	Quark propagator (Naive fermion)	22		
	A.4	Quark-gluon vertex (Naive fermion)	22		
	A.5	Non-local quark bilinear operator (covariant gauge)	23		
	A.6	Gluon link smearing	24		
В	One	e-loop correction on the lattice	2 4		
	B.1	Vertex correction	24		
	B.2	Wave function	25		

1 Introduction

Quantum chromodynamics (QCD) is described by a simple Lagrangian, but has remarkably wide coverage of scales from its elementary degrees of freedom, quarks and gluons, to emergence of hadrons, such as pions and protons, as their composite states. QCD makes our universe complex and rich in physical phenomena and enables our intelligence to appear. Parton distribution functions (PDFs) are important quantities in both nuclear and elementary particle physics, where QCD plays a leading role. In the high-energy scattering process, one of the key concepts is the so-called "QCD collinear factorization theorem" [1, 2]: Infrared (IR) collinear divergences can be absorbed into nonperturbative distribution functions and thus the scattering cross sections can be factorized into perturbative hard parts and nonperturbative parton distributions. The PDFs are universal, which means once they are extracted from some scattering processes, they can be used for other processes to be calculated. This fact gives QCD a huge predictive power.

The PDFs has been obtained by global QCD analyses, in which experimental data are used being combined with the perturbative calculation of hard parts and with fitting assumptions for PDFs. The attempts have been successful to some extent, but there are still large uncertainties in many parameter regions. While there have been future experiment plans to tackle extracting the PDFs more accurately, such as Electron Ion Collider (EIC) [3], they may not cover whole range of Bjorken-x, the longitudinal momentum fraction x of a parton in the nucleon. The lattice QCD could provide a framework to calculate the PDFs nonperturbatively from the first principle, it has an intrinsic difficulty, though: Lattice QCD cannot handle "real time". The quark distribution functions are written in operator description in the light-cone coordinates as

$$q(x,\mu) = \int \frac{d\xi^-}{4\pi} e^{-ix\xi^- P^+} \langle \mathcal{N}(P) | \overline{\psi}(\xi^-) \gamma^+ \exp\left(-ig \int_0^{\xi^-} d\eta^- A^+(\eta^-)\right) \psi(0) | \mathcal{N}(P) \rangle,$$
(1.1)

where an operator in the hadronic matrix element with nucleon momentum along the zdirection, $P = (P^0, 0, 0, P^z)$, is stretched in ξ^- direction, μ is the renormalization scale. We here define $\xi^{\pm} = (t \pm z)/\sqrt{2}$ as the light-cone coordinate. While it is time-dependent and therefore cannot be treated in the lattice QCD directly, one way to avoid this inaccessibility is computing moments of the distribution functions, instead, and recovering the full distributions by inverse of the Mellin transformation. Although several calculations of the moments have been carried out [4, 5], it turns out that higher Mellin moments are hard to obtain and the attempts in this direction have not been successful so far.

Recently, Ji introduced, so-called, "quasi" distributions [6]:

$$\widetilde{q}(\widetilde{x},\mu,P_z) = \int \frac{dz}{4\pi} e^{-iz\widetilde{x}P_z} \langle \mathcal{N}(P_z) | \overline{\psi}(z) \gamma^3 \exp\left(-ig \int_0^z dz' A_3(z')\right) \psi(0) | \mathcal{N}(P_z) \rangle, \quad (1.2)$$

for quark distributions, where the non-local operator is stretched in z-direction, purely spatial direction. Ji's observation is that the normal distributions (1.1) can be recovered from the quasi distributions (1.2) by taking the $P_z \to \infty$ limit,

$$\widetilde{q}(\widetilde{x},\mu,P_z) \xrightarrow{P_z \to \infty} q(x,\mu),$$
(1.3)

because the PDFs are boost invariant. While the quasi distributions do not contain "realtime" any more, there is a trade-off: an infinite hadron momentum, which cannot be realized in the actual lattice QCD simulations. To make this accessible, Ji introduced the large momentum effective theory and the quasi distribution with finite P_z , which is calculable on the lattice, is matched to the one with infinite P_z , therefore normal distributions, as:

$$\widetilde{q}(x,\Lambda,P_z) = Z\left(x,\frac{\Lambda}{P_z},\frac{\mu}{P_z}\right) \otimes q(x,\mu) + \mathcal{O}\left(\frac{\Lambda_{\text{QCD}}^2}{P_z^2},\frac{M^2}{P_z^2}\right),\tag{1.4}$$

where \otimes represents a convolution with respect to x and M is a nucleon mass. As $P_z \rightarrow \infty$, the matching factor Z goes to one and $\mathcal{O}(1/P_z^2)$ corrections are dropped off. It is claimed [7] that since the difference between quasi and normal distributions is just whether the longitudinal momentum is finite or infinite, they could have the common IR structure, which should not be changed by moving from one frame to the other. The matching factor Z, therefore, could be IR divergence free and perturbatively calculable.

The fact that the matching factor in Ji's approach is IR-safe reminds us of the QCD collinear factorization. As mentioned earlier, in the high-energy scattering process with large momentum scale Q, the scattering cross section can be factorized into hard parts and nonperturbative functions such as PDFs and fragmentation functions up to an uncertainty of $\mathcal{O}(\Lambda_{\rm QCD}^2/Q^2)$. All collinear divergences are absorbed into the nonperturbative functions, the remaining hard part is, therefore, IR-safe and perturbatively calculable. Inspired by Ji's idea and extending it to more familiar picture based on the collinear factorization, two of authors of the present paper introduced a concept of the collinear factorization into the lattice calculable parton distribution functions [8, 9]. In this approach, we start with finding "lattice cross sections" which can be factorized into hard parts and targeted nonperturbative functions, along with the analogy of the collinear factorization in the high-energy scattering process. This factorization is schematically expressed as

$$\widetilde{\sigma}(x,\widetilde{\mu}^2,P_z) = \sum_{\alpha = \{q,\overline{q},g\}} H_\alpha\left(x,\frac{\widetilde{\mu}}{P_z},\frac{\widetilde{\mu}}{\mu}\right) \otimes f_\alpha(x,\mu^2) + \mathcal{O}\left(\frac{\Lambda_{\rm QCD}^2}{\widetilde{\mu}^2}\right),\tag{1.5}$$

where the left-hand side is lattice calculable cross sections and it is factorizable into hard parts H_{α} and nonperturbative functions f_{α} in the right-hand side. Depending on the cross section in the left-hand side, quark (q), anti-quark (\bar{q}) and gluon (g) distributions could be involved. In the analogy with usual scatterings, $\tilde{\mu}$ and P_z correspond to the momentum transfer (resolution) and the collision energy (parameter), respectively. As several kinds of high-energy scattering cross section give common distribution functions (universality), we could design bunch of types of lattice calculable cross sections to give desired nonperturbative functions. From this view, the quasi distribution (1.2), introduced by Ji, is a special case of the lattice cross section and the quasi quark distributions are factorized into hard parts and normal distributions.

Several exploratory studies of the lattice computation for the quasi distributions have been carried out since Ji's original proposal of the method [10-12]. When the quasi distributions or lattice calculable cross sections are computed on the lattice, the matching to continuum counterparts is necessary, because their ultraviolet (UV) renormalizations are generally different with each other. One of the purpose of this paper is to demonstrate this matching by one-loop perturbation, aiming at clarifying the matching strategy and the future development for the nonperturbative method.

Another important aspect to be addressed in this program is power-law UV divergences which quasi distributions contain. The power divergence basically originates from a Wilson line operator in the non-local operator. On the other hand, in the normal distribution case, the power divergence does not exist and there are only logarithmic UV divergences, meaning the UV behavior is completely different between normal and quasi distributions. Because the left-hand sides of eqs. (1.2) and (1.5) are measured quantities, that is, nonperturbative quantities, the treatment of the power divergence should be nonperturbatively performed, otherwise the perturbative expansion does not make any sense. In this paper, we propose a subtraction method for the power divergences so that the perturbative calculation of hard parts is justified.

The paper is organized as follows. In section 2 we present a global matching strategy to extract PDFs from quasi PDFs concentrating on quark distribution functions. The discussion here is based on the collinear factorization approach and we clarify possible steps for the extraction and systematics entering into this method through lattice QCD simulations. The subtraction of the power-law UV divergence is discussed in section 3. We first show the existence of the linear divergence in the quasi quark distributions through a simple one-loop perturbative calculation and then introduce its subtraction scheme. The technicalities necessary in the matching between continuum and lattice are presented in section 4, where we explain the matching procedure and introduce UV cutoff scheme in two and three dimension to regulate UV divergences. In section 5 some details in the lattice perturbation including the mean-field improvement are explained and we give the one-loop perturbative results of coefficients for the matching between continuum and lattice using the naive lattice fermion and the plaquette gluon action for simplicity. A summary and outlook are given in section 6. Appendices are devoted to Feynman rules for the lattice perturbation (appendix A) and actual expressions of the one-loop corrections on the lattice for the matching (appendix B).

2 Comments on extracting the parton distribution functions from the lattice QCD

It is beneficial to see the basic strategy and problems for extracting the PDFs from the lattice QCD simulation and possible systematic uncertainties come in.

2.1 Basic matching strategy

In this subsection, we discuss possible strategy for calculating the quark distributions on the lattice through the quasi distribution, especially using the collinear factorization approach [8]. The matching in the collinear factorization picture is expressed as

$$\widetilde{q}_{\text{LATT}}(x, a^{-1}, P_z) = Z(x, aP_z, a\widetilde{\mu}) \otimes \widetilde{q}(x, \widetilde{\mu}, P_z) + \mathcal{O}_{\text{LATT}}\left(\Lambda_{\text{QCD}}^2 a^2\right) = Z(x, aP_z, a\widetilde{\mu}) \otimes H\left(x, \frac{P_z}{\widetilde{\mu}}, \frac{\mu}{\widetilde{\mu}}\right) \otimes q(x, \mu) + \mathcal{O}_{\text{LATT}}\left(\Lambda_{\text{QCD}}^2 a^2\right) + \mathcal{O}_{\text{TWIST}}\left(\frac{\Lambda_{\text{QCD}}^2}{\widetilde{\mu}^2}\right).$$
(2.1)

The basic work-flow could be:

- 1. Generate lattice quasi distribution data $\tilde{q}_{\text{LATT}}(x, a^{-1}, P_z)$ at several lattice spacings a. The lattice spacings should be reasonably small and the hadron momentum in z-direction, P_z , is expected to be sensibly large.
- 2. Match perturbatively the lattice data to its continuum counter part $\tilde{q}(x, \tilde{\mu}, P_z)$ at some matching scale $\tilde{\mu}$. The matching scale could be around the inverse of the lattice spacings, $\tilde{\mu} \sim a^{-1}$, to avoid large logarithms in the perturbative matching factor $Z(x, aP_z, a\tilde{\mu})$. If this matching can be carried out nonperturbatively and the step scaling technique [13] can be employed, the matching scale could be set to be higher than a^{-1} , making uncertainties in the continuum side small.
- 3. Take a continuum limit to eliminate lattice artifacts of $\mathcal{O}_{\text{LATT}}\left(\Lambda^2_{\text{QCD}}a^2\right)$, where we assume current standards for the lattice setting and then $\mathcal{O}_{\text{LATT}}\left(\Lambda_{\text{QCD}}a\right)$ error is absent. After this step, we obtain continuum value of the quasi distribution at a scale $\tilde{\mu}$, which is independent of the lattice action we employ.
- 4. Extract distribution functions $q(x,\mu)$ at a factorization scale $\mu \sim \tilde{\mu}$ by combining with perturbative hard part calculation $H(x, P_z/\tilde{\mu}, \mu/\tilde{\mu})$. The best results would have an uncertainty of $\mathcal{O}_{\text{TWIST}}(\Lambda^2_{\text{QCD}}/\tilde{\mu}^2)$, unless higher twist effects are not taken into account. In this process, a condition $P_z \sim \tilde{\mu}$ would also be important to make the perturbative uncertainty in the hard part small. This condition, in turn, leads to the fact that the finiteness of P_z affects to the higher twist uncertainty.
- 5. The factorization scale μ is evolved to some reference scale μ₀ by using DGLAP equation [14–17], where we fit the obtained data q(x, μ) to parameters of distribution functions such as in the global QCD analysis (with experimental data). ¹ The existence of several values of μ ~ μ̃ could discriminate higher twist effects \$\mathcal{O}_{TWIST}(\Lambda^2_{QCD}/\mu^2)\$. When the higher twist effects is significant, the evolved distribution functions by the DGLAP equation could give different value depending on the initial scale μ ~ μ̃. To provide several values of μ for the analysis, we need lattice calculations with largely separated several set of lattice spacings or performing the step scaling to obtain several different μ̃.

If both the lattice artifacts and the higher twist effects are compromised to exist, the step 1, 2 and 5 above could be simplified to skip our effort as:

¹In the DGLAP evolution of the factorization scale μ , distributions of other flavors are generally mixed.

- 1' Generate lattice quasi distribution data $\tilde{q}_{LATT}(x, a^{-1}, P_z)$ at a lattice spacing a,
- 2' Match perturbatively or nonperturbatively the lattice data to its continuum counter part at a matching scale $\tilde{\mu} = a^{-1}$,
- 5' The scale μ is evolved to some reference scale μ_0 by using the DGLAP equation, where we fit the obtained data to parameters of distribution functions.

This leads a reduced relation:

$$\widetilde{q}_{\text{LATT}}(x, a^{-1}, P_z) = Z(x, aP_z, 1) \otimes H(x, aP_z, a\mu) \otimes q(x, \mu) + \mathcal{O}\left(\Lambda_{\text{QCD}}^2 a^2\right).$$
(2.2)

In this case, we always have $\mathcal{O}(\Lambda_{\rm QCD}^2 a^2)$ uncertainties, mixed effects from both lattice artifacts and higher twists. The large $P_z \sim a^{-1}$ is still required to make perturbative uncertainty from the hard part small.

2.2 IR consistency

It has been shown that the quasi quark distributions have the same IR structure as that in the normal quark distributions [7, 8]. All the soft IR divergences cancel in both normal and quasi distribution. While the collinear divergences do not vanish, they are the same between the two distributions, meaning the quasi quark distributions can be factorized into perturbative hard parts and nonperturbative quark distributions.

The lattice theories are designed to share the same IR behavior with its continuum counterpart and their difference is only in UV region, meaning the lattice quasi distributions can also be factorized into the hard part and the continuum quasi distributions.

2.3 UV inconsistency

As originally argued in ref. [6], quasi distributions are power UV divergent, while normal distributions are only logarithmically UV divergent. To compensate these differences, the perturbative hard part must include these UV divergences. Although the notorious power-law UV divergence does not arise in the dimensional regularization as in the $\overline{\text{MS}}$ scheme, we have to use lattice regularization, which corresponds to UV cutoff regularization, to extract the quasi distributions, where the power UV divergence is manifest. The power divergences can ruin the perturbative accuracy. From the viewpoint of lattice QCD, there is no continuum limit when the matching is perturbatively carried out. To deal with the power divergence, its subtraction is essential. The subtraction should be nonperturbative, otherwise, again, cutoff of the perturbative expansion at some order could ruin the perturbative accuracy. The nonperturbative subtraction method for the power divergence is to be discussed in the next section.

3 Power divergence subtracted quasi distributions

The quasi PDFs are Fourier transform of non-local operators which include a Wilson line operator, where it is well-known that the Wilson lines generate notorious "power-law UV divergences". The subtraction of the power divergences is essential to extract physically meaningful results and it must be carried out nonperturbatively. Although the subtraction of the divergences has been discussed frequently since old days, it would be beneficial to repeat the logic in this section.

3.1 Quasi quark distribution functions

We here again write the quasi quark distribution function denoted by eq. (1.2):

$$\widetilde{q}(\widetilde{x}, P_z) = \int \frac{d\delta z}{2\pi} e^{-i\widetilde{x}P_z \delta z} \langle \mathcal{N}(P_z) | O_{\delta z} | \mathcal{N}(P_z) \rangle, \qquad (3.1)$$

where the non-local operator elongated in z-direction is defined as

$$O_{\delta z} = \int_{x} \overline{\psi}(x + \hat{\mathbf{3}}\delta z)\gamma_{3}U_{3}(x + \hat{\mathbf{3}}\delta z; x)\psi(x), \qquad (3.2)$$

with a straight Wilson line operator

$$U_3(x \pm \hat{\mathbf{3}}|\delta z|; x) = P \exp\left(-ig \int_0^{|\delta z|} dz' A_3(x \pm \hat{\mathbf{3}}z')\right).$$
(3.3)

where P denotes the path-ordering symbol meaning increasing z' from right to left. The essential part of the quasi distribution is a nonperturbative matrix element, which we call non-local matrix element, and we define

$$\mathcal{M}_{\delta z}(P_z) = \langle \mathcal{N}(P_z) | O_{\delta z} | \mathcal{N}(P_z) \rangle. \tag{3.4}$$

In the matrix element, nucleon states have momentum in z-direction, P_z , which we write as $|\mathcal{N}(P_z)\rangle$. This matrix element is calculable using the lattice QCD simulation since it is not time-dependent. In the following, our calculations are performed in Euclidean space.

3.2 First look at the one-loop amplitude of the non-local matrix element

In this subsection, we take a glance at the structure of the non-local matrix element $\mathcal{M}_{\delta z}(P_z)$ up to one-loop order to clarify the UV and IR divergence contained in it.

We first present Feynman rules for the non-local operator $O_{\delta z}$ (eq. (3.2)) in covariant gauge. The rules up to $\mathcal{O}(g^2)$ are

$$O_{\delta z}^{(0)}(p,q) = \gamma_3 \delta(p-q) e^{-ip_3 \delta z}, \qquad (3.5)$$

$$O_{\delta z}^{(1)\mu,A}(p,q,k) = igT^A \gamma_3 \delta^{\mu 3} \delta(k-p+q) e^{-ip_3 \delta z} \frac{1-e^{ik_3 \delta z}}{ik_3},$$
(3.6)

$$O_{\delta z}^{(2)\mu\nu,AB}(p,q,k) = -g^2 \{T^A, T^B\} \gamma_3 \delta^{\mu 3} \delta^{\nu 3} \delta(p-q) e^{-ip_3 \delta z} \left(\frac{1-e^{ik_3 \delta z}}{k_3^2} - \frac{\delta z}{ik_3}\right), \quad (3.7)$$

where their diagrammatic expressions are shown in figure 1. (See appendix A.5 for the derivation.) We note that there is no IR pole structure in eqs. (3.6) and (3.7), but a term proportional to δz in eq. (3.7) brings us a UV linear divergence, which is to be shown soon. When the seemingly convenient axial gauge $(A_3(x) = 0)$ is taken, $O_{\delta z}^{(1)\mu,A}(p,q,k)$ and $O_{\delta z}^{(2)\mu\nu,AB}(p,q,k)$ vanish, making the Feynman rules for the non-local operator simple.

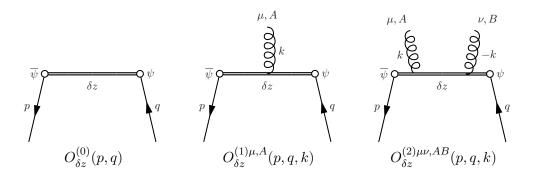


Figure 1. Diagrammatic expression of Feynman rules for non-local quark bilinear operator relevant to one-loop perturbative calculation. For $O_{\delta z}^{(2)\mu\nu,AB}(p,q,k)$ (right), two gluon lines have a common momentum k with opposite sign, where this setting is sufficient for the perturbative calculation at one-loop level.

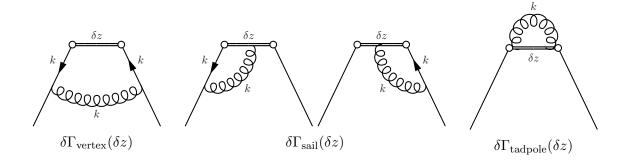


Figure 2. One-loop diagrams for $\delta\Gamma$ s.

However we would have a drawback: complications come into gluon propagators. While the gluon propagator with the axial gauge has the similar structure appears in $O_{\delta z}^{(1)\mu,A}(p,q,k)$ and $O_{\delta z}^{(2)\mu\nu,AB}(p,q,k)$ above, there is spurious IR poles and then some pole prescription is required. We concentrate on the covariant gauge through out this paper.

We consider a case with zero external momentum, $P_3 = 0$, and take the Feynman gauge ($\alpha = 1$) for simplicity. (In this paper, the matching between continuum and lattice is carried out before δz is integrated. The introduction of the external momentum would not be necessary in this matching, because they would share the same IR structure.) At oneloop level in this gauge, there are three types of diagrams to be calculated (vertex, sail and operator tadpole-type) shown in figure 2, whose contributions to the one-loop amplitude are depicted as:

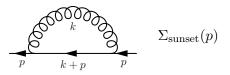


Figure 3. Sunset diagram for quark wave-function renormalization.

$$\delta\Gamma_{\text{vertex}}(\delta z) = \int_{k} G^{AB}_{\mu\nu}(k) V^{B}_{\nu}(0,k) S_{q}(k) O^{(0)}_{\delta z}(k,k) S_{q}(k) V^{A}_{\mu}(k,0)$$

$$\equiv \left(\frac{g}{4\pi}\right)^{2} C_{F} \gamma_{3} I_{\text{vertex}}(\delta z), \qquad (3.8)$$

$$\delta\Gamma_{\text{sail}}(\delta z) = \int_{k} \left\{ G^{AB}_{\mu3}(k) O^{(1)3,B}_{\delta z}(0,k) S_{q}(k) V^{A}_{\mu}(k,0) + V^{A}_{\mu}(0,k) S_{q}(k) O^{(1)3,B}_{\delta z}(k,0) G^{BA}_{3\mu}(k) \right\}$$

$$= \left(\frac{g}{2}\right)^{2} C_{E} \gamma_{2} L_{ez}(\delta z)$$
(3.9)

$$\equiv \left(\frac{1}{4\pi}\right)^{-C_{F}\gamma_{3}I_{\text{sail}}(\delta z)},$$

$$\delta\Gamma_{\text{tadpole}}(\delta z) = \int_{k} G_{33}^{AB}(k) O_{\delta z}^{(2)33,BA}(0,0,k)$$

$$\equiv \left(\frac{g}{4\pi}\right)^{2} C_{F}\gamma_{3}I_{\text{tadpole}}(\delta z),$$
(3.10)

where $G^{AB}_{\mu\nu}(k)$, $S_q(k)$ and $V^A_{\mu}(k,l)$ are gluon propagator, quark propagator and quark-gluon vertex, respectively, whose definitions are seen in appendix A. C_F is the quadratic Casimir operator of the fundamental representation of $SU(N_c)$, which is $C_F = (N_c^2 - 1)/(2N_c)$. We first integrate out a loop-momentum k_3 introducing IR cutoff on the loop momentum in perpendicular directions to z, $k_{\perp z}$, and obtain:

$$I_{\text{vertex}}(\delta z) = (4\pi)^2 \frac{d-2}{8} \int_{k_{\perp z}} \left(\frac{1}{k_{\perp z}^3} + \frac{|\delta z|}{k_{\perp z}^2} + \frac{|\delta z|^2}{k_{\perp z}} \right) e^{-k_{\perp z}|\delta z|}, \quad (3.11)$$

$$I_{\text{sail}}(\delta z) = (4\pi)^2 \frac{1}{2} \int_{k_{\perp z}} \left[\frac{1}{k_{\perp z}^3} - \left(\frac{1}{k_{\perp z}^3} + \frac{|\delta z|}{k_{\perp z}^2} \right) e^{-k_{\perp z}|\delta z|} \right],$$
(3.12)

$$I_{\text{tadpole}}(\delta z) = (4\pi)^2 \frac{1}{2} \int_{k_{\perp z}} \left[\frac{1}{k_{\perp z}^3} - \frac{|\delta z|}{k_{\perp z}^2} - \frac{1}{k_{\perp z}^3} e^{-k_{\perp z}|\delta z|} \right], \qquad (3.13)$$

where d is the dimension of Euclidean space and eventually is set to be d = 4. Wave function renormalizations are also required, it is, however, not different from the usual case, in which there is not δz dependence, and obtained just by calculating quark self-energy $\Sigma_{\text{sunset}}(p)$ from a sunset diagram (figure 3):

$$Z_{\psi} = 1 - \left. \frac{\partial \Sigma_{\text{sunset}}(p)}{\partial i \not p} \right|_{p=0} \equiv 1 + \left(\frac{g}{4\pi} \right)^2 C_F F + \mathcal{O}(g^4).$$
(3.14)

We make up a total one-loop amplitude,

$$\mathcal{M}_{\delta z}(P_3=0) = \left[1 + \left(\frac{g}{4\pi}\right)^2 C_F \mathcal{A}(\delta z) + \mathcal{O}(g^4)\right] \left[\mathcal{M}_{\delta z}(P_3=0)\right]^{\text{tree}},\qquad(3.15)$$

where $[\mathcal{M}_{\delta z}(P_3)]^{\text{tree}}$ denotes the tree-level amplitude and

$$\mathcal{A}(\delta z) = I_{\text{vertex}}(\delta z) + I_{\text{sail}}(\delta z) + I_{\text{tadpole}}(\delta z) + F.$$
(3.16)

When $\delta z = 0$, a local operator case, contributions from the sail- and tadpole-type diagrams vanish, and $\delta\Gamma_{\text{vertex}}$ gives logarithmic UV and IR divergences in d = 4 as in usual situation. In the non-local case, $\delta\Gamma_{\text{vertex}}$ is UV finite, because the loop integral is regulated by $\delta z \neq 0$, whilst $\delta\Gamma_{\text{sail}}$ and $\delta\Gamma_{\text{tadpole}}$ are not finite in d = 4. Especially, $\delta\Gamma_{\text{tadpole}}$ has a linear UV divergence which originates from a Wilson line in the non-local operator. More specifically, this power-law divergence structure is generated from the second term in eq. (3.7), which is proportional to δz . This linear UV divergence should be subtracted nonperturbatively in the renormalization. A perturbative subtraction makes no sense, because the observed non-local matrix element itself is nonperturbative and the truncation at some order in the coupling expansion would not absorb correctly the UV inconsistency between normal and quasi distributions. One viable option for the nonperturbative subtraction is to use a static $q\bar{q}$ potential as explained in the next subsection.

3.3 Renormalization of Wilson line and subtraction of linear UV divergence

In order to subtract the linear divergence caused by the Wilson line, a counter term needs to be introduced. To prepare the counter term to all-order in g systematically, we use an observable which share the same power-law divergence structure as in the non-local operator. One of natural choices for the observable is a static $q\bar{q}$ potential, in which the power divergence also originates from Wilson lines.

The renormalization of the non-local operator has long been known since the 1980s [18– 21] and has also been discussed in the context of static heavy quarks, where the static heavy quark propagator is represented by a straight Wilson line in temporal direction [22–25]. (The renormalization of the non-local quark bilinear operator is also well summarized in ref. [26].) We here quote their conclusions. A Wilson line along a (smooth) contour C, W_C , is renormalized as

$$W_{\mathcal{C}} = Z_z e^{\delta m \ell(\mathcal{C})} W_{\mathcal{C}}^{\text{ren}},\tag{3.17}$$

where a superscript "ren" indicates the operator is renormalized, $\ell(\mathcal{C})$ denotes length along the contour \mathcal{C} , δm is mass renormalization of a test particle moving along the contour \mathcal{C} . The renormalization factor Z_z arises from end points of the Wilson line, where the subscript "z" indicates an auxiliary field (z-field) to represent a Wilson line, as appears in, for instance, ref. [27]. (Recall that a static heavy quark propagator is represented just by a straight Wilson line and the δm corresponds to an additive static heavy quark mass shift. The renormalization pattern (3.17) is manifest in the picture of z-field or static heavy quark.) The power-law divergence is contained in the δm in the exponential factor, leaving only logarithmic divergences in Z_z . For the non-local quark bilinears $O_{\mathcal{C}}$, which we are interested in, the renormalization pattern has also known to be

$$O_{\mathcal{C}} = Z_{\psi,z} e^{\delta m \ell(\mathcal{C})} O_{\mathcal{C}}^{\text{ren}}, \qquad (3.18)$$

where the factor $Z_{\psi,z}$ contains the quark and z-field field renormalization as well as the quark-z-field vertex renormalization. Again, $Z_{\psi,z}$ does not include the power divergence and δm in the exponential factor, which corresponds to that in eq. (3.17), takes all the

responsibility for the power divergence. ² Knowing the renormalization pattern of the non-local operator (3.18), we wish to define

$$\mathcal{M}_{\delta z}^{\mathrm{S}}(P_z) = e^{-\delta m |\delta z|} \mathcal{M}_{\delta z}(P_z), \qquad (3.19)$$

as a completely power divergence free matrix element, 3 and hence we propose "power divergence subtracted" quasi quark distribution functions by

$$\widetilde{q}^{\mathrm{S}}(\widetilde{x}, P_z) = \int \frac{d\delta z}{2\pi} e^{-i\widetilde{x}P_z\delta z} \mathcal{M}^{\mathrm{S}}_{\delta z}(P_z), \qquad (3.20)$$

which would make the theory well-defined.

To determine δm , we follow a strategy introduced in ref. [26], in which a static $q\bar{q}$ potential is adopted. The static $q\bar{q}$ potential with finite separation R, V(R), can be defined using an $R \times T$ Wilson loop:

$$W_{R \times T} \propto e^{-V(R)T}$$
 (T \rightarrow large). (3.21)

By taking into account the renormalization of the Wilson loop:

$$W_{R\times T} = e^{\delta m (2R+2T)+4\nu} W_{R\times T}^{\text{ren}}, \qquad (3.22)$$

where ν represents a renormalization constant from corners of the $R \times T$ rectangle, it is concluded that the renormalization of the potential is written as

$$V^{\rm ren}(R) = V(R) + 2\delta m. \tag{3.23}$$

There is a degree of freedom to determine δm in eq. (3.23), we therefore need to fix δm by imposing a renomalization condition:

$$V^{\rm ren}(R_0) = V_0 \longrightarrow \delta m = \frac{1}{2} \left(V_0 - V(R_0) \right). \tag{3.24}$$

The choice of R_0 and, hence, V_0 in eq. (3.24) is arbitrary (scheme).

In the lattice simulation, the subtraction of the linear divergence should be nonperturbatively carried out. In our scheme, the Wilson loop has to be measured to extract the static potential and set the mass renormalization δm by eq. (3.24). In the continuum quasi distribution calculation and also the perturbative matching between continuum and lattice, the perturbative expression of V(R) is used. Its continuum one-loop perturbative expression is known to be:

$$V(R) = -g^2 C_F \frac{1}{4\pi R} + g^2 C_F \int_{k_{\perp 0}} \frac{1}{k_{\perp 0}^2} + \mathcal{O}(g^4), \qquad (3.25)$$

²As far as we recognize, the perturbative renormalizability up to two-loop level has been known by the analogy to the static heavy-light currents. All-order perturbative renormalizability should be addressed in the future. Nonperturbative renormalizability is believed to exist, because the existence of the continuum limit of the heavy-light system has been numerically checked (e.g. ref. [28]).

³On the lattice, the exponential factor for the liner divergence subtraction should be $e^{-\ln(1+\delta m)|\delta z|}$.

where $k_{\perp 0}^2 = k_1^2 + k_2^2 + k_3^2$, and leads to an one-loop amplitude

$$\mathcal{M}_{\delta z}^{\mathrm{S}}(P_3=0) = \left[1 + \left(\frac{g}{4\pi}\right)^2 C_F\left(\mathcal{A}^{\mathrm{subt}}(\delta z) - \frac{2\pi|\delta z|}{R_0}\right) + O(g^4)\right] \left[\mathcal{M}_{\delta z}^{\mathrm{S}}(P_3=0)\right]^{\mathrm{tree}},\tag{3.26}$$

in which $\mathcal{A}^{\text{subt}}(\delta z)$ is defined so that a linear divergence in the tadpole-type diagram is subtracted as

$$I_{\text{tadpole}}^{\text{S}}(\delta z) = I_{\text{tadpole}}(\delta z) + (4\pi)^2 \frac{T_{d-1}}{2} |\delta z|, \qquad (3.27)$$

with d-1 dimensional tadpole integral

$$T_{d-1} = \int_{k_{\perp z}} \frac{1}{k_{\perp z}^2}.$$
(3.28)

We make a comment about matching procedure in the momentum space. Throughout this article, we use the coordinate space, where the matching is carried out before integrating out δz in eq. (1.2). We especially demonstrate the matching of the quasi distribution between continuum and lattice in the coordinate space. However, the matchings between normal and quasi distributions have been done in the momentum space, where the integration of δz in eq. (1.2) is performed first (refs. [6, 7]). The power divergence subtraction introduced here could affect the matching calculation in the momentum space. While we can choose any renormalization condition for δm in eq. (3.24), non-zero value of V_0 would change the tree-level amplitude. With the subtraction choosing $V_0 \neq 0$, the tree-level does not give a delta function, which forces the matching calculation to be complicated and quite different from the usual one.

4 Perturbative matching between continuum and lattice

In this section, we present a calculation strategy for the perturbative matching between continuum and lattice. The actual numerical value of the matching factor is shown in section 5.

4.1 Matching procedure in coordinate space

We have two choices for the matching; matching by quasi distributions or non-local matrix elements:

$$[\widetilde{q}(\widetilde{x}, P_z)]^{\text{cont}} \longleftrightarrow [\widetilde{q}(\widetilde{x}, P_z)]^{\text{latt}} \quad [\text{ in momentum space }], \tag{4.1}$$

$$\left[\mathcal{M}_{\delta z}(P_z)\right]^{\text{cont}} \longleftrightarrow \left[\mathcal{M}_{\delta z}(P_z)\right]^{\text{latt}} \quad [\text{ in coordinate space }], \tag{4.2}$$

in other words, the matching "in momentum space" or "in coordinate space". The first one is naive, in which the matching procedure is similar to the continuum matching between normal and quasi distributions done in the original context [6]. In this way δz is first integrated out, thus z-component of incoming and outgoing momentum at the non-local operator are fixed to be $\tilde{x}P_z$. The matching factor would depend on both \tilde{x} and P_z and the matching can be written in convolution. On the other hand, we take the second direction in this paper, which is rather simple from the point of view of the non-local operator itself.

The matching is carried out at each distance scales δz in the non-local operator, hence the matching factor could depend on δz . One might think that the renormalization pattern of the non-local operator could be convolution type, because the power-law UV divergence exists and then different length scales could be mixed up. However, we already know that the renormalization obeys eqs. (3.17) and (3.18), that is, the renormalization is multiplicative, meaning there could be no mixings between different length scales. In summary, the orchestration in the renormalization shown in eqs. (3.17) and (3.18) controls the matching pattern to be

$$\left[\mathcal{M}_{\delta z}^{\mathrm{S}}(P_{z})\right]^{\mathrm{cont}} = Z(\delta z) \left[\mathcal{M}_{\delta z}^{\mathrm{S}}(P_{z})\right]^{\mathrm{latt}},\tag{4.3}$$

where the factor is P_z -independent and there is no mixing between different length of δz . Because the matching factor is independent of external momenta in the coordinate space strategy, we set the external momenta to be zero in our matching calculation below.

In this paper, we introduce a UV cutoff to regulate UV divergence in the continuum side, which is originally used in Ji's paper [6]. Although we concentrate on the UV cutoff scheme, the dimensional regularization can also be used after the power divergence subtraction. We here mention the dimensionality of the UV cutoff. As we sit in Euclidean space and the non-local operator is elongated only in one direction (z-direction), it is natural to think the system is decomposed into 3+1, thus three dimensional UV cutoff could be straightforward. In practice, we can easily obtain analytic forms for the one-loop amplitude using the three dimensional UV cutoff. While this choice itself is fine to regulate the UV divergence, two dimensional cutoff is more suitable to match to normal distributions, where the two dimension is chosen to be perpendicular both to t and z-directions. Two dimensional UV cutoff was actually introduced in ref. [6] and has been used for the matching. In our calculation, we can also introduce the two dimensional UV cutoff, the expressions, however, cannot be written in simple analytic forms as we see soon.

4.2 One-loop amplitude in continuum with three dimensional UV cutoff

We partly showed the one-loop amplitude for the quasi non-local matrix element in eq. (3.15) and its power divergence subtracted one obtained just by replacing $I_{\text{tadpole}}(\delta z)$ with $I_{\text{tadpole}}^{\text{S}}(\delta z)$ (3.27). We proceed further calculations using the three dimensional UV cutoff scheme in this subsection.

We set the UV cutoff in perpendicular direction to $z, k_{\perp z} \leq \mu$. One-loop coefficients for the vertex corrections are analytically obtained:

$$I_{\text{vertex}}(\delta z) = 2 \left(\text{Ei}(-k_{\perp z}) - (2 + k_{\perp z}) e^{-k_{\perp z}} \right) \Big|_{k_{\perp z} = \lambda |\delta z|}^{\mu |\delta z|}, \tag{4.4}$$

$$I_{\text{sail}}(\delta z) = 4\ln\frac{\mu}{\lambda} + 4\left(-\text{Ei}(-k_{\perp z}) + e^{-k_{\perp z}}\right)\Big|_{k_{\perp z} = \lambda|\delta z|}^{\mu|\delta z|},\tag{4.5}$$

$$I_{\text{tadpole}}^{\text{S}}(\delta z) = 4 \ln \frac{\mu}{\lambda} - 4 \text{Ei}(-k_{\perp z})|_{k_{\perp z} = \lambda |\delta z|}^{\mu |\delta z|}, \qquad (4.6)$$

where $\operatorname{Ei}(x)$ is the exponential integral defined by

$$\operatorname{Ei}(x) = -\int_{-x}^{\infty} dt \frac{e^{-t}}{t},$$
(4.7)

which has asymptotic behavior, $\operatorname{Ei}(-x) \xrightarrow[x \to \infty]{x \to \infty} 0$ and $\operatorname{Ei}(-x) \xrightarrow[x \to 0]{x \to 0} \ln x + \gamma_E$, where γ_E is the Euler-Mascheroni constant. $\delta z \to 0$ limit:

$$I_{\text{vertex}}(\delta z) \xrightarrow[\delta z \to 0]{} 2 \ln \frac{\mu}{\lambda}, \quad I_{\text{sail}}(\delta z) \xrightarrow[\delta z \to 0]{} 0, \quad I_{\text{tadpole}}^{\text{S}}(\delta z) \xrightarrow[\delta z \to 0]{} 0, \quad (4.8)$$

reproduces the local operator result. The UV and IR structure of the each diagrams at finite δz is:

$$I_{\text{vertex}}(\delta z) \xrightarrow[\text{UV}]{\text{UV}} 0, \qquad I_{\text{sail}}(\delta z) \xrightarrow[\text{UV}]{\text{UV}} \log \operatorname{div}, \quad I_{\text{tadpole}}^{\text{S}}(\delta z) \xrightarrow[\text{UV}]{\text{UV}} \log \operatorname{div}, \quad (4.9)$$

$$I_{\text{vertex}}(\delta z) \xrightarrow{}_{\text{IR}} \log \text{div}, \quad I_{\text{sail}}(\delta z) \xrightarrow{}_{\text{IR}} \text{finite}, \quad I_{\text{tadpole}}^{\text{S}}(\delta z) \xrightarrow{}_{\text{IR}} \text{finite}, \quad (4.10)$$

where we note that the vertex type diagram is protected from the UV singularity by finite quark field separation $\delta z \neq 0$.

The wave function part is trivial for the covariant gauge. The quark self-energy with external momentum p at one-loop is described by a usual sunset diagram (figure 3), which gives

$$\Sigma_{\text{sunset}}(p) = \int_{k} G^{AB}_{\mu\nu}(k) V^{B}_{\nu}(p, k+p) S_{q}(k+p) V^{A}_{\mu}(k+p, p)$$
$$= -2ig^{2}C_{F} \not p \int_{0}^{1} d\eta \int_{k} \frac{1-\eta}{[k^{2}+\eta(1-\eta)p^{2}]^{2}}, \qquad (4.11)$$

and

$$\frac{\partial \Sigma_{\text{sunset}}(p)}{\partial \not p} \Big|_{p=0} = -ig^2 C_F \int_k \frac{1}{k^4}.$$
(4.12)

By introducing UV and IR regulator in $\perp z$ direction, we obtain

$$F = -2\ln\frac{\mu}{\lambda}.\tag{4.13}$$

The obtained result in the continuum is summarized showing total $O(g^2)$ part:

$$\mathcal{A}^{\mathrm{S}}(\delta z) = 2\left(3\ln\frac{\mu}{\lambda} - 3\mathrm{Ei}(-\mu|\delta z|) + 3\mathrm{Ei}(-\lambda|\delta z|) - \mu|\delta z|e^{-\mu|\delta z|} + \lambda|\delta z|e^{-\lambda|\delta z|}\right).$$
(4.14)

The $\delta z \to 0$ limit again reproduce a local vector current result, which is zero, because it is a conserved current.

4.3 One-loop amplitude in continuum with two dimensional UV cutoff

We now turn onto the two dimensional UV cutoff case. The directions for the cutoff are set to be perpendicular to t and z, which we simply call \perp direction.

2 dimensional cutoff		3 dimensional cutoff
$G_1^{\rm 2dim}(x) = \frac{1}{2} \int_{-\infty}^{\infty} dk_0 x e^{-\sqrt{k_0^2 + 1} x }$	\Leftrightarrow	$G_1^{3\dim}(x) = (x +1)e^{- x }$
$G_2^{\text{2dim}}(x) = \frac{1}{2} \int_{-\infty}^{\infty} dk_0 \frac{e^{-\sqrt{k_0^2 + 1} x }}{\sqrt{k_0^2 + 1}}$	\iff	$G_2^{3\dim}(x) = e^{- x } - \operatorname{Ei}[- x]$
$G_3^{2\dim}(x) = \frac{1}{2} \int_{-\infty}^{\infty} dk_0 x \operatorname{Ei} \left[-\sqrt{k_0^2 + 1} x \right]$	\iff	$G_3^{3\dim}(x) = -e^{- x }$

 Table 1. Correspondence of functions appear in the one-loop amplitude between two and three dimensional cutoff.

We first integrate out k_3 and successively carry out the k_{\perp} integration introducing UV and IR cutoff, μ and λ , then we obtain for $\delta z = 0$:

$$I_{\text{vertex}}(\delta z = 0) = 2 \ln \frac{\mu}{\lambda}, \quad I_{\text{sail}}(\delta z = 0) = 0, \quad I_{\text{tadpole}}^{\text{S}}(\delta z = 0) = 0, \quad (4.15)$$

and for $\delta z \neq 0$:

$$I_{\text{vertex}}(\delta z \neq 0) = -\int_{-\infty}^{\infty} dk_0 \left(k_{\perp} + \frac{1}{\sqrt{k_0^2 + 1}}\right) e^{-\sqrt{k_0^2 + 1}k_{\perp}} \Big|_{k_{\perp} = \lambda|\delta z|}^{\mu|\delta z|}, \qquad (4.16)$$

$$I_{\text{sail}}(\delta z \neq 0) = 4 \ln \frac{\mu}{\lambda} + 2 \int_{-\infty}^{\infty} dk_0 \left. \frac{e^{-\sqrt{k_0^2 + 1}k_\perp}}{\sqrt{k_0^2 + 1}} \right|_{k_\perp = \lambda |\delta z|}^{\mu |\delta z|},\tag{4.17}$$

$$I_{\text{tadpole}}^{\text{S}}(\delta z \neq 0) = 4 \ln \frac{\mu}{\lambda} + 2 \int_{-\infty}^{\infty} dk_0 \left(\frac{e^{-\sqrt{k_0^2 + 1}k_\perp}}{\sqrt{k_0^2 + 1}} + k_\perp \text{Ei} \left[-\sqrt{k_0^2 + 1}k_\perp \right] \right) \Big|_{k_\perp = \lambda |\delta z|}^{\mu |\delta z|}.$$
(4.18)

By comparing with the three dimensional cutoff case, we find a correspondence of functions presented in table 1, whose functional behavior is shown in figure 4. While they show similar dependences on x between the two cutoff schemes, slight deviations are observed.

The total $O(g^2)$ part amounts to

$$\mathcal{A}^{S}(\delta z) = 2\left(3\ln\frac{\mu}{\lambda} - G_{1}^{2\dim}(\mu|\delta z|) + G_{1}^{2\dim}(\lambda|\delta z|) + 3G_{2}^{2\dim}(\mu|\delta z|) - 3G_{2}^{2\dim}(\lambda|\delta z|) + 2G_{3}^{2\dim}(\mu|\delta z|) - 2G_{3}^{2\dim}(\lambda|\delta z|)\right),$$
(4.19)

which is the two dimensional cutoff counterpart of eq. (4.14).

4.4 Implementation of the one-loop matching between continuum and lattice

In this paper we set a common choice of $V_0 = V(R_0)$ between continuum and lattice in the matching, making the matching factor is irrelevant to both V_0 and R_0 . We use UV cutoff

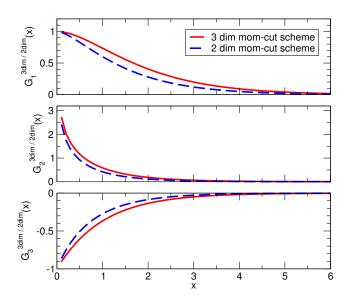


Figure 4. Comparison of functions in table 1 between two dimensional and three dimensional cutoff scheme.

scheme, in which the scale is set to be μ . Instead, we can also use dimensional regularization in the continuum part, if necessary.

The one-loop perturbative matching is carried out between a scale μ in the continuum and a^{-1} in the lattice side, and can be written in general by

$$Z(\delta z; \mu \leftrightarrow a^{-1}) = 1 + \left(\frac{g}{4\pi}\right)^2 C_F\left(\left[\mathcal{A}^{\mathrm{S}}(\delta z; \mu)\right]^{\mathrm{cont}} - \left[\mathcal{A}^{\mathrm{S}}(\delta z; a^{-1})\right]^{\mathrm{latt}}\right) + \mathcal{O}(g^4), (4.20)$$

with power divergence subtracted one-loop coefficients in continuum and lattice:

$$\left[\mathcal{A}^{S}(\delta z;\mu)\right]^{\text{cont}} = (4\pi)^{2} \int_{-\infty}^{\infty} \frac{d^{4}k}{(2\pi)^{4}} \left[\mathcal{F}^{S}(\delta z)\right]^{\text{cont}} = (4\pi)^{2} \int_{-\infty}^{\infty} \frac{d^{4}k}{(2\pi)^{4}} \left[\mathcal{F}(\delta z)\right]^{\text{cont}} + (4\pi)^{2} \frac{T_{3}}{2} |\delta z|, \qquad (4.21)$$
$$\left[\mathcal{A}^{S}(\delta z;a^{-1})\right]^{\text{latt}} = (4\pi)^{2} \int_{-\infty}^{\pi/a} \frac{d^{4}k}{(2\pi)^{4}} \left[\mathcal{F}^{S}(\delta z)\right]^{\text{latt}}$$

$$\mathcal{A}^{\rm S}(\delta z; a^{-1})]^{\rm latt} = (4\pi)^2 \int_{-\pi/a}^{\pi/a} \frac{d^4k}{(2\pi)^4} \left[\mathcal{F}^{\rm S}(\delta z)\right]^{\rm latt} = (4\pi)^2 \int_{-\pi/a}^{\pi/a} \frac{d^4k}{(2\pi)^4} \left[\mathcal{F}(\delta z)\right]^{\rm latt} + (4\pi)^2 \frac{T_3^{\rm latt}}{2} |\delta z|, \qquad (4.22)$$

where T_3 is a three dimensional tadpole integral depicted in eq. (3.28), T_3^{latt} is a lattice counterpart of T_3 and integrals in continuum are assumed to have three dimensional (sphere) or two dimensional (circle) UV cutoff with a scale μ .

The implementation of the calculation for the matching factor is not only one way, while the final results should be unique. We here take a following decomposition for the integrals:

$$\left[\mathcal{A}^{\mathrm{S}}(\delta z;\mu)\right]^{\mathrm{cont}} - \left[\mathcal{A}^{\mathrm{S}}(\delta z;a^{-1})\right]^{\mathrm{latt}} = \mathcal{B}^{(1)}(\delta z) - \mathcal{B}^{(2)}(\delta z) + \mathcal{B}^{(3)}(\delta z), \qquad (4.23)$$

with definitions for three dimensional cutoff:

$$\mathcal{B}^{(1)}(\delta z) = (4\pi)^2 \int_{-\infty}^{\infty} \frac{d^4k}{(2\pi)^4} \left[\mathcal{F}^{\rm S}(\delta z) \right]^{\rm cont} \theta(\mu^2 - k_0^2 - k_1^2 - k_2^2) \theta(k_0^2 + k_1^2 + k_2^2 - \lambda^2), (4.24)$$

$$\mathcal{B}^{(2)}(\delta z) = (4\pi)^2 \int_{-\pi/a}^{\pi/a} \frac{d^4k}{(2\pi)^4} \left\{ \left[\mathcal{F}^{\rm S}(\delta z) \right]^{\rm latt} - \left[\mathcal{F}^{\rm S}(\delta z) \right]^{\rm cont} \theta(\lambda^2 - k_0^2 - k_1^2 - k_2^2) \right\}, \quad (4.25)$$

$$\mathcal{B}^{(3)}(\delta z) = (4\pi)^2 \int_{-\infty}^{\infty} \frac{d^4k}{(2\pi)^4} \left[\mathcal{F}^{\rm S}(\delta z) \right]^{\rm cont} \theta(\lambda^2 - k_0^2 - k_1^2 - k_2^2) \theta(k_3^2 - (\pi/a)^2), \tag{4.26}$$

and for two dimensional cutoff:

$$\mathcal{B}^{(1)}(\delta z) = (4\pi)^2 \int_{-\infty}^{\infty} \frac{d^4k}{(2\pi)^4} \left[\mathcal{F}^{\rm S}(\delta z) \right]^{\rm cont} \theta(\mu^2 - k_1^2 - k_2^2) \theta(k_1^2 + k_2^2 - \lambda^2), \qquad (4.27)$$

$$\mathcal{B}^{(2)}(\delta z) = (4\pi)^2 \int_{-\pi/a}^{\pi/a} \frac{d^4k}{(2\pi)^4} \left\{ \left[\mathcal{F}^{\rm S}(\delta z) \right]^{\rm latt} - \left[\mathcal{F}^{\rm S}(\delta z) \right]^{\rm cont} \theta(\lambda^2 - k_1^2 - k_2^2) \right\}, \quad (4.28)$$

$$\mathcal{B}^{(3)}(\delta z) = (4\pi)^2 \int_{-\infty}^{\infty} \frac{d^4k}{(2\pi)^4} \left[\mathcal{F}^{\rm S}(\delta z) \right]^{\rm cont} \theta(\lambda^2 - k_1^2 - k_2^2) \\ \times \theta(k_0^2 - (\pi/a)^2) \theta(k_3^2 - (\pi/a)^2).$$
(4.29)

In the above expression, $\mathcal{B}^{(1)}(\delta z)$ is obtained analytically in eq. (4.14) for three dimensional cutoff and numerically in eq. (4.19) for two dimensional cutoff. $\mathcal{B}^{(2)}(\delta z)$ and $\mathcal{B}^{(3)}(\delta z)$ need numerical integrations. Note that the left-hand side of eq. (4.23) is completely independent of λ , that is, the λ dependence in the right-hand side should be canceled out between $\mathcal{B}^{(1)}(\delta z)$, $\mathcal{B}^{(2)}(\delta z)$ and $\mathcal{B}^{(3)}(\delta z)$.

5 Lattice perturbation and results of the matching factor – naïve fermion case

In this section, we demonstrate calculations of the matching factor using the lattice perturbation theory. We follow the implementation described in subsection 4.4 and employ the naive fermion action for lattice fermions and the standard plaquette action for lattice gluons. The naive fermion, of course, has a doubling problem and thus is not practical. We, however, use it for simplifying the discussion. The extension to more practical lattice fermions, such as Wilson fermion and domain-wall fermion, is trivial task, but just increases a level of complication.

5.1 Mean-field improvement

To make the convergence of the lattice perturbation better, the mean-field (MF) improvement [29] is often employed. Starting point of the MF improvement is replacing the gluon links U_{μ} with U_{μ}/u_0 where u_0 denotes MF value of U_{μ} . In this paper, we choose the fourthroot of the expectation value of the plaquette P as the definition of u_0 . The perturbative expansion of u_0 is written as

$$u_0 = P^{1/4} = 1 - g^2 C_F \frac{T_{\rm MF}}{2} + \mathcal{O}(g^4), \qquad (5.1)$$

where the MF factor $T_{\rm MF} = 1/8$ for the plaquette gluon action. The MF improvement can be carried out by replacements:

$$\frac{1}{g^2} \longrightarrow \frac{P}{g^2},\tag{5.2}$$

$$\frac{1}{g_{\overline{\rm MS}}^2} \longrightarrow \frac{1}{g_{\overline{\rm MS}}^2} + 2C_F T_{\rm MF},\tag{5.3}$$

$$\psi \longrightarrow u_0^{1/2} \psi, \tag{5.4}$$

$$f^{\text{latt}} \longrightarrow f^{\text{latt}} - (4\pi)^2 \frac{T_{\text{MF}}}{2},$$
 (5.5)

where $g_{\overline{\text{MS}}}$ is the continuum $\overline{\text{MS}}$ coupling. One might think more replacements are required because the non-local operator contains a Wilson line with finite length. They are, however, not needed in our power divergence subtraction scheme as the effects from the MF improvement are completely canceled out.

5.2 Link smearing for the Wilson line

Link smearing is a widely used technique in lattice QCD simulations to reduce noise and also power divergences contained in the Wilson line. In this paper, we consider a 3-step hyper-cubic blocking type smearing [30], especially parameter choices, HYP1 [30] and HYP2 [31]. The smearing changes the Feynman rules and we use a procedure described in refs. [32, 33] to include the smearing into the one-loop perturbation, in which original gluon fields $A_{\mu}(x)$ are replaced by smeared ones as

$$A_{\mu}(x) \longrightarrow B_{\mu}(x) = \sum_{\nu} h_{\mu\nu}(x) A_{\nu}(x), \qquad (5.6)$$

where the function $h_{\mu\nu}(x)$ depends on the smearing, and this leads to a modification to Feynman rules for the non-local operator (Appendix A.6). In general the link smearing could change the MF improvement procedure. However, we do not need the change after subtracting the power divergence, if the smearing is carried out only on the Wilson line in the non-local operator.

5.3 Numerical results of the matching coefficient at one-loop level

The Feynman rules for the lattice perturbation and the expressions of integrals for the numerical evaluations are presented in appendices. In this subsection, we show the numerical values of the matching coefficients.

We use UV cutoff scheme for the continuum, whose cutoff scale is set to be $\mu = a^{-1}$. When we subtract the linear UV divergence, the effects, which depends on the choice of subtraction condition (3.24), come into eq. (3.26) and their counter parts in the lattice side. However, the terms are canceled out in the matching between continuum and lattice, we thus do not need to care about the choice of the subtraction in this matching.

The numerical value of one-loop matching coefficients is presented in figure 5, where contributions from each individual diagrams, quark self-energy (figure 3), vertex-type (figure 2, left), sail-type (figure 2, middle two) and tadpole-type (figure 2, right), are separately

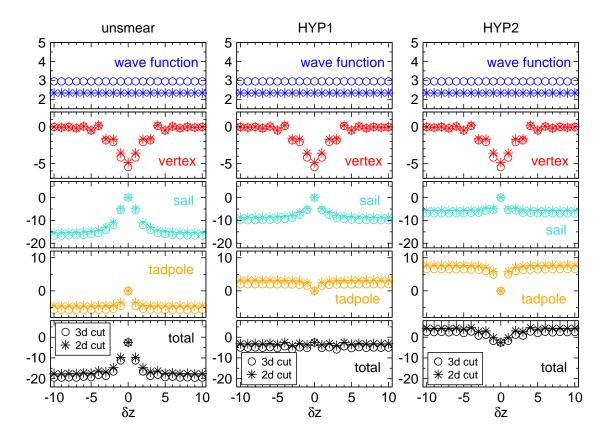


Figure 5. One-loop matching coefficients for each individual diagrams: quark self-energy, vertextype, sail-type and tadpole-type, as well as their total contribution. The linear divergence is subtracted and the MF improvement is used. Three cases of gluon link smearing are considered for a Wilson line in the non-local operator: unsmear (left), HYP1 [30] (center) and HYP2 [31] (right). Both three dimensional (circle symbols) and two dimensional (star symbols) UV cutoff cases are shown.

shown, as well as their total coefficients. The linear UV divergences are subtracted, and the MF improvement is used, which only affects to the value for the wave function. The one-loop contributions from the wave function and the vertex-type do not depend on link smearings on the Wilson line (unsmear, HYP1 and HYP2), whilst the sail-type and tadpole-type do. We put comments on the results:

- The δz dependent behavior is restricted in the small δz region. This is because the difference of the continuum and the lattice sits only on UV structure. (For the tadpole-type, this notion is valid only after the power divergence is subtracted.)
- For the vertex-type, the value is non-zero at $\delta z = 0$, because we use the local vector current on the lattice.
- The vertex-type contribution at large δz becomes zero, because long gluon lines are suppressed. For the sail- and tadpole-type, contributions remain finite at the large

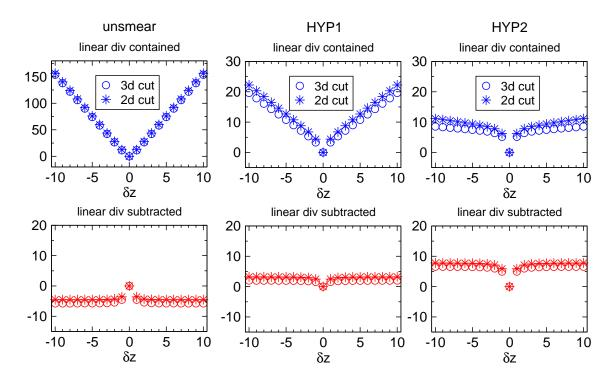


Figure 6. Tadpole-type diagram contributions to one-loop matching coefficients. The linear divergence is contained in the upper figures, while it is subtracted in the bottom figures. MF improvement is not used here.

 δz , where the difference in the short distance between continuum and lattice is seen.

• The unsmeared case shows the same sign between sail- and tadpole-type, resulting in huge value of total one-loop coefficients at larger δz , while the smeared cases give these contributions opposite sign, which leads a good cancellation. The link smearing would be important from the view of perturbative accuracy in the matching.

Finally, we would like to mention the effectiveness of the link smearing on especially tadpole-type contribution and power divergence subtraction. Figure 6 shows the tadpole-type contribution with (lower figures) and without (upper figures) the linear divergence subtraction. In the upper figures, the linearly increasing behavior in δz is observed due to existence of the power divergence, showing that the perturbation does not make sense at all at large δz . ⁴ After the divergence subtraction, the linearly increasing behavior is completely removed (lower figures). If we do not smear the Wilson line (left figure), the power divergence is so intense, however the link smearings make the divergence mild. Especially, by using HYP2 smearing, the power divergence vanishes in large part before the subtraction.

 $^{^{4}}$ While it would be better to implement the MF improvement for the tadpole-type contribution, we here do not use it believing this does not lose any essence of the discussion.

6 Summary and outlook

The lattice QCD calculation of the parton distribution functions on the lattice had been impossible, however, recent proposals [6, 8] opened a possibility to enable us to overcome the difficulty. So far, our reach in this method is not at quantitative level and more refinements are necessary for this approach giving us valuable information to our understanding for the nature of nuclear physics. The improvements are demanded in both continuum and lattice side. For the continuum side, more rigid matching procedure between normal and quasi distributions is significant. We proposed the power divergence subtraction for making the matching well-defined. In this paper, we concentrated on the quasi parton distributions, which was introduced Ji's original paper [6] using the large momentum effective theory. We would also be able to introduce other type of observables to extract our target distribution functions by the context of the collinear factorization approach [8], where the new measurable observables could be designed to have more simplicity and better accessibility. For the lattice side, more rigorous treatment is required toward more quantitative information, such as matching to the continuum, which we demonstrated perturbatively in this paper. While nonperturbative matching would be preferable in the end, this perturbative work gives a good baseline for those future study. Although the perturbative matching factor was calculated only for impractical naïve lattice fermion action in this paper, the extension to the practical lattice actions would be trivial. Another technical challenge is accessibility to large hadron momenta on the lattice, where large statistical errors could ruin the accuracy of the numerical simulation, while the large hadron momenta make the perturbative error in the hard part small. There have recently been some proposals to this issue, such as refs. [34–36], in which quark field smearings suitable to the high hadron momenta are discussed.

Apparently, our quest is not only to parton distribution functions, but also to transversemomentum dependent parton densities (TMDs) and generalized parton distributions (GPDs) for the three dimensional full scan of nucleon structure. Future experiments such as EIC focus on the search for the full image of the structure to reveal the nucleon spin, and again the lattice QCD could provide complementary valuable information. The extension of the method we discussed here to the TMDs and GPDs needs more refinements, it is, however, essential to explore the three dimensional structure of the nucleon.

Acknowledgments

The authors benefited from discussions with Taku Izubuchi and Andreas Schäfer. S. Y. is supported by JSPS Strategic Young Researcher Overseas Visits Program for Accelerating Brain Circulation (No.R2411).

A Feynman rules for lattice perturbation

In this appendix, we present our definitions for the lattice perturbative calculation. We mostly follow definitions in ref. [37].

A.1 Fourier transform of fields and some definitions

$$\psi(x) = \int_{-\pi/a}^{\pi/a} \frac{d^d k}{(2\pi)^d} e^{ik \cdot x} \psi(k), \quad \psi(k) = a^d \sum_x e^{-ik \cdot x} \psi(x), \tag{A.1}$$

$$\overline{\psi}(x) = \int_{-\pi/a}^{\pi/a} \frac{d^d k}{(2\pi)^d} e^{-ik \cdot x} \overline{\psi}(k), \quad \overline{\psi}(k) = a^d \sum_x e^{ik \cdot x} \overline{\psi}(x), \tag{A.2}$$

$$A_{\mu}(x) = \int_{-\pi/a}^{\pi/a} \frac{d^d k}{(2\pi)^d} e^{ik \cdot x} A_{\mu}(k), \quad A_{\mu}(k) = a^d \sum_{x} e^{-ik \cdot x} A_{\mu}(x), \tag{A.3}$$

$$\delta_{xy} = a^d \int_{-\pi/a}^{\pi/a} \frac{d^d k}{(2\pi)^d} e^{ik \cdot (x-y)}, \quad \delta^{(d)}(k) = \frac{a^d}{(2\pi)^d} \sum_x e^{-ik \cdot x}, \tag{A.4}$$

$$U_{\mu}(x) = e^{igaA_{\mu}(x+\hat{\mu}/2)}, \quad U_{\mu}^{\dagger}(x) = e^{-igaA_{\mu}(x+\hat{\mu}/2)}, \tag{A.5}$$

$$\hat{k}_{\mu} = 2\sin\frac{ak_{\mu}}{2}, \quad \hat{k} = \sum_{\mu} \gamma_{\mu} \hat{k}_{\mu}, \quad \hat{k}^2 = \sum_{\mu} \hat{k}_{\mu}^2.$$
 (A.6)

A.2 Gluon propagator (Plaquette with Covariant gauge $(\partial_{\mu}A_{\mu} = 0)$)

$$G^{AB}_{\mu\nu}(k) = \delta^{AB} \frac{a^2}{\hat{k}^2} \left(\delta_{\mu\nu} - (1-\alpha) \frac{\hat{k}_{\mu} \hat{k}_{\nu}}{\hat{k}^2} \right) \xrightarrow[a \to 0]{} \delta^{AB} \frac{1}{k^2} \left(\delta_{\mu\nu} - (1-\alpha) \frac{k_{\mu} k_{\nu}}{k^2} \right), \quad (A.7)$$

where α is a gauge fixing parameter. In this paper, we take $\alpha = 1$, Feynman gauge.

A.3 Quark propagator (Naive fermion)

Quark propagator with quark mass m using naive fermion can be written as:

$$S_q(k) = a \frac{-i \sum_{\mu} \gamma_{\mu} \sin ak_{\mu} + am}{\sum_{\mu} \sin^2 ak_{\mu} + (am)^2} \xrightarrow[a \to 0]{} \frac{-i \not k + m}{k^2 + m^2}.$$
 (A.8)

This fermion possesses the chiral symmetry, while has doublers. In this paper, the naive fermion is employed just for simplicity.

A.4 Quark-gluon vertex (Naive fermion)

Quark-quark-gluon:

$$V^{A}_{\mu}(p,q) = -gT^{A}i\gamma_{\mu}\cos\frac{a(p+q)_{\mu}}{2} \xrightarrow[a\to 0]{} -igT^{A}\gamma_{\mu}.$$
(A.9)

Quark-quark-gluon-gluon:

$$V^{AB}_{\mu\nu}(p,q) = \frac{1}{2}ag^2 \delta_{\mu\nu} \left\{ T^A, T^B \right\} i\gamma_\mu \sin \frac{a(p+q)_\mu}{2} \xrightarrow[a \to 0]{} 0.$$
 (A.10)

A.5 Non-local quark bilinear operator (covariant gauge)

In this appendix we provide a derivation of the Feynman rule for the quasi quark PDF non-local operator defined by eq. (3.2). We here do not assume $A_3 = 0$ gauge, which gives trivial rule for the non-local operator. In the derivation, we first consider the lattice discretization, and then take continuum limit.

The lattice discretized version of the Wilson line operator is

$$U_{3}(x+\hat{\mathbf{3}}|\delta z|;x) = U_{3}^{\dagger}(x+\hat{\mathbf{3}}(N-1)a)U_{3}^{\dagger}(x+\hat{\mathbf{3}}(N-2)a)\cdots U_{3}^{\dagger}(x+\hat{\mathbf{3}}a)U_{3}^{\dagger}(x), \quad (A.11)$$
$$U_{3}(x-\hat{\mathbf{3}}|\delta z|;x) = U_{3}(x-\hat{\mathbf{3}}Na)U_{3}(x-\hat{\mathbf{3}}(N-1)a)\cdots U_{3}(x-\hat{\mathbf{3}}2a)U_{3}(x-\hat{\mathbf{3}}a), \quad (A.12)$$

where we define $|\delta z| = aN$. By expanding the gauge link in $A_3(x)$,

$$\begin{aligned} U_{3}(x \pm \hat{\mathbf{3}}|\delta z|;x) &= 1 \mp iga \sum_{n=0}^{N-1} A_{3} \left(x \pm \hat{\mathbf{3}} \left(n + \frac{1}{2} \right) a \right) - \frac{(ga)^{2}}{2} \sum_{n=0}^{N-1} A_{3} \left(x \pm \hat{\mathbf{3}} \left(n + \frac{1}{2} \right) a \right)^{2} \\ &- (ga)^{2} \sum_{m=0}^{N-2} \sum_{n=m+1}^{N-1} A_{3} \left(x \pm \hat{\mathbf{3}} \left(n + \frac{1}{2} \right) a \right) A_{3} \left(x \pm \hat{\mathbf{3}} \left(m + \frac{1}{2} \right) a \right) + \mathcal{O}(g^{3}) \\ &= 1 - iga \int_{-\pi/a}^{\pi/a} \frac{d^{4}k}{(2\pi)^{4}} A_{3}(k) e^{ik \cdot x} \frac{e^{\pm ik_{3}aN} - 1}{i\hat{k}_{3}} \\ &\mp \frac{(ga)^{2}}{2} \int_{-\pi/a}^{\pi/a} \frac{d^{4}k}{(2\pi)^{4}} \int_{-\pi/a}^{\pi/a} \frac{d^{4}l}{(2\pi)^{4}} A_{3}(k) A_{3}(l) e^{i(k+l) \cdot x} \frac{e^{\pm i(k_{3}+l_{3})aN} - 1}{i(\widehat{k_{3}}+l_{3})} \\ &- (ga)^{2} \int_{-\pi/a}^{\pi/a} \frac{d^{4}k}{(2\pi)^{4}} \int_{-\pi/a}^{\pi/a} \frac{d^{4}l}{(2\pi)^{4}} A_{3}(k) A_{3}(l) e^{i(k+l) \cdot x} e^{\pm i\frac{(k_{3}+l_{3})a}{2}} \frac{e^{\pm ik_{3}a}}{e^{\pm ik_{3}a} - 1} \\ &\times \left(\frac{e^{\pm ik_{3}a(N-1)} - e^{\pm i(k_{3}+l_{3})a(N-1)}}{1 - e^{\pm il_{3}a}} - \frac{1 - e^{\pm i(k_{3}+l_{3})a(N-1)}}{1 - e^{\pm i(k_{3}+l_{3})a}} \right) + \mathcal{O}(g^{3}), (A.13) \end{aligned}$$

we obtain rules for the non-local operator on lattice and then continuum:

$$\begin{split} O_{\delta z}^{(0)}(p,q) &= \gamma_{3}\delta(p-q)e^{-ip_{3}\delta z} \\ \xrightarrow{a\to 0} &\gamma_{3}\delta(p-q)e^{-ip_{3}\delta z}, \end{split} \tag{A.14} \\ O_{\delta z}^{(1)\mu,A}(p,q,k) &= igaT^{A}\gamma_{3}\delta^{\mu3}\delta(p-q-k)e^{-ip_{3}\delta z}\frac{1-e^{ik_{3}\delta z}}{i\hat{k}_{3}} \\ \xrightarrow{a\to 0} & igaT^{A}\gamma_{3}\delta^{\mu3}\delta(p-q-k)e^{-ip_{3}\delta z}\frac{1-e^{ik_{3}\delta z}}{ik_{3}}, \end{aligned} \tag{A.15} \\ O_{\delta z}^{(2)\mu\nu,AB}(p,q,k) &= -g^{2}\{T^{A},T^{B}\}\gamma_{3}\delta^{\mu3}\delta^{\nu3}\delta(p-q)e^{-ip_{3}\delta z}\left(a^{2}\frac{1-e^{ik_{3}\delta z}}{\hat{k}_{3}^{2}}-a\frac{\delta z}{i\hat{k}_{3}}e^{\frac{\delta z}{|\delta z|}i\frac{k_{3}a}{2}}\right) \\ &-\frac{g^{2}a}{2}\{T^{A},T^{B}\}\gamma_{3}\delta^{\mu3}\delta^{\nu3}\delta(p-q)e^{-ip_{3}\delta z}|\delta z| \\ \xrightarrow{a\to 0} & -g^{2}\{T^{A},T^{B}\}\gamma_{3}\delta^{\mu3}\delta^{\nu3}\delta(p-q)e^{-ip_{3}\delta z}\left(\frac{1-e^{ik_{3}\delta z}}{k_{3}^{2}}-\frac{\delta z}{ik_{3}}\right), \end{aligned} \tag{A.16}$$

where $O_{\delta z}^{(2)\mu\nu,AB}(p,q,k)$ is obtained by setting k+l=0 in eq. (A.13), which is enough for the one-loop calculation.

A.6 Gluon link smearing

For the Wilson line in the non-local operator, we use link smearing. This smearing changes the Feynman rules [32, 33]. In this case the rules of the non-local operator are modified as

$$O_{\delta z}^{(1)\mu,A}(p,q,k) \longrightarrow \tilde{h}_{\mu\mu'}(k)O_{\delta z}^{(1)\mu',A}(p,q,k), \tag{A.17}$$

$$O_{\delta z}^{(2)\mu\nu,AB}(p,q,k) \longrightarrow \tilde{h}_{\mu\mu'}(k) O_{\delta z}^{(2)\mu'\nu',AB}(p,q,k) \tilde{h}_{\nu'\nu}(k), \tag{A.18}$$

where

$$\tilde{h}_{\mu\nu}(k) = \delta_{\mu\nu} \left[1 - \frac{\alpha_1}{6} \sum_{\rho} \hat{k}_{\rho}^2 \Omega_{\mu\rho}(k) \right] + \frac{\alpha_1}{6} \hat{k}_{\mu} \hat{k}_{\nu} \Omega_{\mu\nu}(k),$$
(A.19)

$$\Omega_{\mu\nu}(k) = 1 + \alpha_2(1+\alpha_3) - \frac{\alpha_2}{4}(1+2\alpha_3)(\hat{k}^2 - \hat{k}_{\mu}^2 - \hat{k}_{\nu}^2) + \frac{\alpha_2\alpha_3}{4} \prod_{\eta \neq \mu,\nu} \hat{k}_{\eta}^2, \quad (A.20)$$

with HYP smearing parameters $(\alpha_1, \alpha_2, \alpha_3)$. We use parameter choices:

$$(\alpha_1, \alpha_2, \alpha_3) = \begin{cases} (0.75, 0.6, 0.3) &: \text{HYP1 [30]} \\ (1.0, 1.0, 0.5) &: \text{HYP2 [31]}. \end{cases}$$
(A.21)

B One-loop correction on the lattice

We show the one-loop expression of the vertex correction and the quark self-energy obtained by the lattice perturbation.

B.1 Vertex correction

For the vertex correction, one-loop coefficients for each diagrams are expressed as

$$I_{\text{vertex}}^{\text{latt}}(\delta z) = (4\pi)^2 \int_{-\pi/a}^{\pi/a} \frac{d^4k}{(2\pi)^4} \mathcal{F}_{\text{vertex}}^{\text{latt}},$$
(B.1)

$$I_{\text{sail}}^{\text{latt}}(\delta z) = (4\pi)^2 \int_{-\pi/a}^{\pi/a} \frac{d^4k}{(2\pi)^4} \mathcal{F}_{\text{sail}}^{\text{latt}},$$
(B.2)

$$I_{\text{tadpole}}^{\text{latt}}(\delta z) = (4\pi)^2 \int_{-\pi/a}^{\pi/a} \frac{d^4k}{(2\pi)^4} \mathcal{F}_{\text{tadpole}}^{\text{latt}},\tag{B.3}$$

where

$$\mathcal{F}_{\text{vertex}}^{\text{latt}} = \frac{a^4}{\hat{k}^2} \frac{1}{(\sum_{\mu} \sin^2(ak_{\mu}))^2} \left\{ \sum_{\mu} \sin^2(ak_{\mu}) - 2\sin^2(ak_3) \right\}$$
(B.4)

$$\times \left\{ \sum_{\mu} \cos^2\left(\frac{ak_{\mu}}{2}\right) - 2\cos^2\left(\frac{ak_3}{2}\right) \right\} \cos(k_3\delta z) \xrightarrow[ak\ll 1]{} 2\left(\frac{1}{k^4} - \frac{2k_3^2}{k^6}\right) \cos(k_3\delta z),$$

$$\mathcal{F}_{\text{sail}}^{\text{latt}} = \frac{2a^4}{\hat{k}^2} \frac{1}{\sum_{\mu} \sin^2(ak_{\mu})} \cos^2\left(\frac{ak_3}{2}\right) (1 - \cos(k_3\delta z)) \xrightarrow[ak\ll 1]{} \frac{2}{k^4} (1 - \cos(k_3\delta z)), \quad (B.5)$$

$$\mathcal{F}_{\text{tadpole}}^{\text{latt}} = \frac{a^4}{\hat{k}^2} \frac{\cos(k_3 \delta z) - 1}{\hat{k}_3^2} \xrightarrow[ak\ll 1]{} \frac{1}{k^2} \frac{\cos(k_3 \delta z) - 1}{k_3^2}.$$
(B.6)

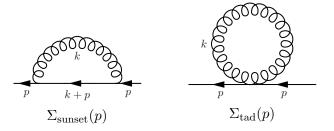


Figure 7. Sunset (left) and tadpole (right) diagram for quark wave-function renormalization on the lattice.

B.2 Wave function

The sunset and tadpole diagram (figure. 7) produce one-loop correction to quark self-energy $\Sigma_{\text{sunset}}^{\text{latt}}(p)$ and $\Sigma_{\text{tad}}^{\text{latt}}(p)$, respectively, and give one-loop coefficient of the wave function:

$$F^{\text{latt}} = \left(\left(\frac{g}{4\pi} \right)^2 C_F \right)^{-1} \left(\frac{\partial \Sigma_{\text{sunset}}^{\text{latt}}(p)}{\partial i \not{p}} \Big|_{p=0} + \frac{\partial \Sigma_{\text{tad}}^{\text{latt}}(p)}{\partial i \not{p}} \Big|_{p=0} \right)$$
$$= (4\pi)^2 \int_{-\pi/a}^{\pi/a} \frac{d^4k}{(2\pi)^4} \mathcal{F}_{\Sigma_{\text{sunset}}}^{\text{latt}} + (4\pi)^2 \int_{-\pi/a}^{\pi/a} \frac{d^4k}{(2\pi)^4} \mathcal{F}_{\Sigma_{\text{tad}}}^{\text{latt}}, \tag{B.7}$$

where

$$\mathcal{F}_{\Sigma_{\text{sunset}}}^{\text{latt}} = -\frac{1}{4} \frac{a^4}{\hat{k}^2} \frac{\sum_{\mu} \cos(ak_{\mu})}{(\sum_{\nu} \sin^2(ak_{\nu}))^2} \\ \times \left(2\sin^2(ak_{\mu}) - \sum_{\nu} \sin^2(ak_{\nu})\right) \left(2\cos^2\left(\frac{ak_{\mu}}{2}\right) - \sum_{\nu} \cos^2\left(\frac{ak_{\nu}}{2}\right)\right) - \frac{a^4}{4} \frac{1}{\hat{k}^2} \\ \xrightarrow[ak\ll 1]{} -\frac{1}{k^4} \tag{B.8}$$

$$\mathcal{F}_{\Sigma_{\text{tad}}}^{\text{latt}} = \frac{a^4}{2} \frac{1}{\hat{k}^2} \xrightarrow[ak\ll 1]{} \frac{a^2}{2} \frac{1}{k^2}.$$
(B.9)

An integral included in the expressions above gives a numerical value:

$$T_4^{\text{latt}} = \int_{-\pi/a}^{\pi/a} \frac{d^4k}{(2\pi)^4} \frac{a^4}{\hat{k}^2} = 0.154933, \tag{B.10}$$

where IR divergences are absent.

References

- J. C. Collins, D. E. Soper and G. F. Sterman, "Factorization of Hard Processes in QCD," Adv. Ser. Direct. High Energy Phys. 5, 1 (1989) [hep-ph/0409313].
- [2] J. C. Collins and D. E. Soper, "Parton Distribution and Decay Functions," Nucl. Phys. B 194, 445 (1982).

- [3] A. Accardi *et al.*, "Electron Ion Collider: The Next QCD Frontier Understanding the glue that binds us all," arXiv:1212.1701 [nucl-ex].
- [4] D. Dolgov et al. [LHPC and TXL Collaborations], "Moments of nucleon light cone quark distributions calculated in full lattice QCD," Phys. Rev. D 66, 034506 (2002) [hep-lat/0201021].
- [5] M. Gockeler *et al.* [QCDSF Collaboration], "A Lattice determination of moments of unpolarised nucleon structure functions using improved Wilson fermions," Phys. Rev. D 71, 114511 (2005) [hep-ph/0410187].
- [6] X. Ji, "Parton Physics on a Euclidean Lattice," Phys. Rev. Lett. 110, 262002 (2013) [arXiv:1305.1539 [hep-ph]].
- [7] X. Xiong, X. Ji, J. H. Zhang and Y. Zhao, "One-loop matching for parton distributions: Nonsinglet case," Phys. Rev. D 90, no. 1, 014051 (2014) [arXiv:1310.7471 [hep-ph]].
- [8] Y. Q. Ma and J. W. Qiu, "Extracting Parton Distribution Functions from Lattice QCD Calculations," arXiv:1404.6860 [hep-ph].
- Y. Q. Ma and J. W. Qiu, "QCD Factorization and PDFs from Lattice QCD Calculation," Int. J. Mod. Phys. Conf. Ser. 37, 1560041 (2015) [arXiv:1412.2688 [hep-ph]].
- [10] H. W. Lin, J. W. Chen, S. D. Cohen and X. Ji, "Flavor Structure of the Nucleon Sea from Lattice QCD," Phys. Rev. D 91, 054510 (2015) [arXiv:1402.1462 [hep-ph]].
- [11] J. W. Chen, S. D. Cohen, X. Ji, H. W. Lin and J. H. Zhang, "Nucleon Helicity and Transversity Parton Distributions from Lattice QCD," arXiv:1603.06664 [hep-ph].
- [12] C. Alexandrou, K. Cichy, V. Drach, E. Garcia-Ramos, K. Hadjiyiannakou, K. Jansen, F. Steffens and C. Wiese, "Lattice calculation of parton distributions," Phys. Rev. D 92, 014502 (2015) [arXiv:1504.07455 [hep-lat]].
- [13] M. Luscher, P. Weisz and U. Wolff, "A Numerical method to compute the running coupling in asymptotically free theories," Nucl. Phys. B 359, 221 (1991).
- [14] V. N. Gribov and L. N. Lipatov, "Deep inelastic e p scattering in perturbation theory," Sov. J. Nucl. Phys. 15, 438 (1972) [Yad. Fiz. 15, 781 (1972)].
- [15] L. N. Lipatov, "The parton model and perturbation theory," Sov. J. Nucl. Phys. 20, 94 (1975) [Yad. Fiz. 20, 181 (1974)].
- [16] G. Altarelli and G. Parisi, "Asymptotic Freedom in Parton Language," Nucl. Phys. B 126, 298 (1977).
- [17] Y. L. Dokshitzer, "Calculation of the Structure Functions for Deep Inelastic Scattering and e+ e- Annihilation by Perturbation Theory in Quantum Chromodynamics.," Sov. Phys. JETP 46, 641 (1977) [Zh. Eksp. Teor. Fiz. 73, 1216 (1977)].
- [18] V. S. Dotsenko and S. N. Vergeles, "Renormalizability of Phase Factors in the Nonabelian Gauge Theory," Nucl. Phys. B 169, 527 (1980).
- [19] I. Y. Arefeva, "Quantum Contour Field Equations," Phys. Lett. B 93, 347 (1980).
- [20] N. S. Craigie and H. Dorn, "On the Renormalization and Short Distance Properties of Hadronic Operators in QCD," Nucl. Phys. B 185, 204 (1981).
- [21] H. Dorn, "Renormalization of Path Ordered Phase Factors and Related Hadron Operators in Gauge Field Theories," Fortsch. Phys. 34, 11 (1986).

- [22] P. Boucaud, L. C. Lung and O. Pene, "B Meson Decay Constant on the Lattice and Renormalization," Phys. Rev. D 40, 1529 (1989).
- [23] E. Eichten and B. R. Hill, "Renormalization of Heavy Light Bilinears and F(B) for Wilson Fermions," Phys. Lett. B 240, 193 (1990).
- [24] L. Maiani, G. Martinelli and C. T. Sachrajda, "Nonperturbative subtractions in the heavy quark effective field theory," Nucl. Phys. B 368, 281 (1992).
- [25] G. Martinelli and C. T. Sachrajda, "Computation of the b quark mass with perturbative matching at the next-to-next-to-leading order," Nucl. Phys. B 559, 429 (1999) [hep-lat/9812001].
- [26] B. U. Musch, P. Hagler, J. W. Negele and A. Schafer, "Exploring quark transverse momentum distributions with lattice QCD," Phys. Rev. D 83, 094507 (2011) [arXiv:1011.1213 [hep-lat]].
- [27] J. L. Gervais and A. Neveu, "The Slope of the Leading Regge Trajectory in Quantum Chromodynamics," Nucl. Phys. B 163, 189 (1980).
- [28] M. Della Morte, A. Shindler and R. Sommer, "On lattice actions for static quarks," JHEP 0508, 051 (2005) [hep-lat/0506008].
- [29] G. P. Lepage and P. B. Mackenzie, "On the viability of lattice perturbation theory," Phys. Rev. D 48, 2250 (1993) [hep-lat/9209022].
- [30] A. Hasenfratz and F. Knechtli, "Flavor symmetry and the static potential with hypercubic blocking," Phys. Rev. D 64, 034504 (2001) [hep-lat/0103029].
- [31] M. Della Morte, A. Shindler and R. Sommer, "On lattice actions for static quarks," JHEP 0508, 051 (2005) [hep-lat/0506008].
- [32] W. j. Lee, "Perturbative improvement of staggered fermions using fat links," Phys. Rev. D 66, 114504 (2002) [hep-lat/0208032].
- [33] T. A. DeGrand, "One loop matching coefficients for a variant overlap action: And some of its simpler relatives," Phys. Rev. D 67, 014507 (2003) [hep-lat/0210028].
- [34] D. S. Roberts, W. Kamleh, D. B. Leinweber, M. S. Mahbub and B. J. Menadue, "Accessing High Momentum States In Lattice QCD," Phys. Rev. D 86, 074504 (2012) [arXiv:1206.5891 [hep-lat]].
- [35] M. Della Morte, B. Jaeger, T. Rae and H. Wittig, "Improved interpolating fields for hadrons at non-zero momentum," Eur. Phys. J. A 48, 139 (2012) [arXiv:1208.0189 [hep-lat]].
- [36] G. S. Bali, B. Lang, B. U. Musch and A. SchÄdder, "Novel quark smearing for hadrons with high momenta in lattice QCD," Phys. Rev. D 93, no. 9, 094515 (2016) [arXiv:1602.05525 [hep-lat]].
- [37] S. Capitani, "Lattice perturbation theory," Phys. Rept. 382, 113 (2003) [hep-lat/0211036].