$m{R}$ esearch in $m{A}$ stronomy and $m{A}$ strophysics

Astronomical Data Fusion Tool Based on PostgreSQL *

Bo Han¹, Yanxia Zhang², Shoubo Zhong^{1,2}, Yongheng Zhao²

- ¹ International School of Software, Wuhan University, Wuhan, 430072, P.R.China;
- ² Key Laboratory of Optical Astronomy, National Astronomical Observatories, Chinese Academy of Sciences, 20A Datun Road, Chaoyang District, 100012, Beijing, P.R.China zyx@bao.ac.cn

Received 2015 June 12; accepted

Abstract With the application of advanced astronomical technologies, equipments and methods all over the world, astronomy covers from radio, infrared, visible light, ultraviolet, X-ray and gamma ray band, and enters into the era of full wavelength astronomy. How to effectively integrate data from different ground- and space-based observation equipments, different observers, different bands, different observation time, requires the data fusion technology. In this paper we introduce the cross-match tool that is developed by the Python language and based on the PostgreSQL database and uses Q3C as the core index, facilitating the cross-match work of massive astronomical data. It provides four different cross-match functions, namely: I) cross-match of custom error range; II) crossmatch of catalog error; III) cross-match based on the elliptic error range; IV) cross-match of the nearest algorithm. The cross-match result set provides good foundation for subsequent data mining and statistics based on multiwavelength data. The most advantage of this tool is a user-oriented tool applied locally by users. By means of this tool, users may easily create their own databases, manage their own data and cross-match databases according to their requirements. In addition, this tool is also able to transfer data from one database into another database. More importantly, the tool is easy to get started and used by astronomers without writing any code.

Key words: astronomical databases: miscellaneous, catalogs, surveys

1 INTRODUCTION

In astronomy, the data fusion technology is the foundation of multiwavelength astronomical research. Through the catalog fusion, we can integrate multiple independent catalogs or images, databases or data sets by positions or object names and other information into a whole, so as to deepen the understanding of the celestial bodies and promote the discovery of new objects or new physical phenomena. For example, Metchev et al. (2008) reported new L and T dwarfs in a cross-match of SDSS and 2MASS. Maselli et al. (2015) found new blazars by cross-matching the recent multi-frequent catalogs. Multiwavelength data obtained are of great significance for further statistical analysis and data mining (e.g. Zhang & Zhao, 2003, 2004; Gao et al. 2009; Zhang et al. 2013). However, for the catalog fusion technology, the most important step is the calculation of cross-match, which refers to finding the corresponding entry in a catalog to each source in another catalog by means of the source location as the center. In general, the observation has errors due to various factors, which causes difficulty for cross-match. Any source in different catalogs has one or more counterparts within a certain error radius.

^{*} Supported by the National Natural Science Foundation of China.

In recent years, there are many studies focusing on the development of cross-match tools. Thus cross-match tools are in bloom.

VizieR (http://vizier.u-strasbg.fr/), operated at CDS, Strasbourg, France, provides access to the most complete library of published astronomical catalogs and data tables available on line organized in a self-documented database. Query tools allow the user to select relevant data tables and to extract and format records matching given criteria. But the cross-match work only supports a small number of records.

SIMBAD (http://simbad.u-strasbg.fr/simbad/) is an astronomical database operated at CDS, Strasbourg, France, which provides basic data, cross-identifications, bibliography and measurements for astronomical objects outside the solar system (Wenger et al. 2000). SIMBAD has many kinds of query modes, such as object name, coordinates and various criteria. SIMBAD also provides links to some other on-line services. Users may submit lists of objects and scripts to query. Similar to VizieR, the number of lists cannot be large.

The NASA Extragalactic Database (NED, http://www.ned.ipac.caltech.edu/), managed by NASA, contains names, positions, and a variety of other data for extragalactic objects, as well as bibliographic references to published papers, and notes from catalogs and other publications. NED may be searched for objects in many ways, including by name, position, redshift, type, or by object classifications. NED also offers a number of other tools and services. If users want to query a large number of objects, users may submit a NED Batch Job, and retrieve the results at Pick Up Batch Job Results. NED provides another batch query, i.e. one RA and Dec position or object name per line, maximum 500 positions and/or object names per request.

The Tool for OPerations on Catalogues And Tables (TOPCAT, http://www.star.bris.ac. uk/~mbt/topcat/) is an interactive graphical viewer and editor for tabular data (Taylor 2005). It offers a variety of ways to view and analyze tables, including a browser for the cell data themselves, viewers for information about table and column metadata, and facilities for sophisticated interactive 1-, 2-, 3- and higher-dimensional visualization, calculating statistics and joining tables using flexible matching algorithms. It is developed in Java language and limited by computer memory when running. When cross-matching very large tables or tables with lots of columns, the computer is inclined to be out of memory. TOPCAT's sister package is STILTS (The Starlink Tables Infrastructure Library Tool Set), which is based on STIL, the Starlink Tables Infrastructure Library. STILTS offers many of the same functions as TOPCAT and forms the command-line counterpart of the GUI table analysis tool TOPCAT. STILTS is robust, fully documented, and designed for efficiency, especially with very large datasets.

The CDS cross-match service (http://cdsxmatch.u-strasbg.fr/xmatch/) is a new data fusion and data management tool, which is used to efficiently cross-identify sources between very large catalogs (all VizeR tables, SIMBAD) or between a user-uploaded list of positions and a large catalog (Boch et al. 2012). About the xMatch algorithm, please refers to Pineau et al. (2011). Users interact with the CDS xMatch service through a Web application. Due to narrow network bandwidth, it has some limitations, for example, long jobs are aborted if computation exceeds 100 minutes while short jobs are aborted if computation exceeds 15 minutes; the search radius is maximized to 120 arcsec for a simple crossmatch; the cone radius is no more than 15 degrees for a cone search; results are saved no more than 7 days following their submission. Moreover the total size of uploaded tables is limited to 100 MB for anonymous users, and 500 MB for registered users.

2MASS catalog server kit, developed by Yamauchi (2011), realizes a high-performance database server for the 2MASS Point Source Catalog and several all-sky catalogs. This kit uses the open-source PostgreSQL, adopts an orthogonal xyz coordinate system as the database index and applies other techniques (table partitioning, composite expression index, and optimization in stored functions) to enable high-speed search and cross-match of huge catalogs.

Pei (2011) and Pei et al. (2011) had developed a high-efficient large-scale catalogue oriented fusion toolset based on MySQL database and HTM index. Zhang et al. (2012) had developed the toolkit for automated database creation and cross-match task, with which users may create their own databases and easily cross-match catalogs. Although the cross-match speed is quick, it costs a long time to retrieve the cross-matched result. In other words, the second operation of matched result is necessary before application.

TAPVizieR is a new way to access the VizieR database using the ADQL language and the TAP protocol (Landais et al. 2013). The database is based on PostgreSQL and the sky indexation depends on HEALPix. TAPVizieR provides query and cross-match functions. The result access is only limited to the owner recognized by the IP address and saved no more than 5 days. The execution time of an ADQL query is limited to 5 hours.

The Large Survey Database (LSD, http://research.majuric.org/trac/wiki/LargeSurvey Database) is a framework for storing, cross-matching, querying, and rapidly iterating through large survey datasets (catalogs of $>10^9$ rows, >1 TB) on multi-core machines. It is implemented in Python, written and maintained by Mario Juric. LSD applies nested butterfly HEALPix pixelization and the catalogs are partitioned into cells in space and time. LSD employs LSD/MapReduce as the high-performance programming model.

To some extent, all cross identification tools strongly promote the study of multiwavelength astronomy and provide strong cross-match function. Nevertheless these tools are almost for large data managers; some are for astronomers; some are difficult to learn; some are accessed by network and limited by network bandwidth, so users can't upload too large catalogs. Considering all factors, we develop a user-oriented cross-match tool based on PostgreSQL database with the sky-indexing Q3C, and continuously improve the system efficiency of identification, making the amount of cross-match records increase to tens of millions of lines and even higher. At the same time, we also develop the auxiliary tool of data exchange between different databases, helping astronomers better manage data.

2 METHODS AND IMPLEMENTATION

We develop a cross-match tool based on PostgreSQL database and Q3C index. This tool has a friendly user interface for convenient use. Moreover we design an auxiliary tool applied for data exchange between different databases (MySQL, PostgreSQL). The detailed development scheme of the cross-match tool is described in the following.

2.1 Database architecture

The PostgreSQL (http://www.postgresql.org/) database has rich functions and a very stable version, and its default security configuration gets quite a lot of security personnel's praise. The consistency of the SQL specification and data integrity only allow interacting with the database through rigorous way, which has the very good guarantee for high quality of data. PostgreSQL is "object/relation" database management system, and it has the characteristics of open-source, multi-platform support and free use etc. From the academic opinions, it has very advanced and creative characteristics, and very rich third party libraries. It focuses on academic study. It also has very good support in astronomy, for example, the third party libraries PGSphere and Q3C developed for astronomy play a very good promotion for the study of astronomy. We choose Q3C index in the PostgreSQL database, and then use the psycopg2 interface program based on the Python language to interact with the PostgreSQL database and operate the data.

2.2 Q3C

Quad Tree Cube (Q3C, http://code.google.com/p/q3c/) is the plugin for PostgreSQL database and developed for dealing with large astronomical catalogs or any catalog of objects on the sphere. Q3C provides some functions, for example, fast circular, elliptical or polygonal searches on the sphere, fast positional cross-match and nearest neighbor queries (Koposov & Bartunov 2006). The base of this scheme is the cube inscribed in the sphere, each face of the cube is a quad tree structure. The quad tree structure establishes the mapping of 2D coordinates in the square to the bitmask. There are six faces, so the 3 bits pointing to the face number are generated. Therefore the mapping of the cube to the integer numbers are created. Each point of sphere has a corresponding integer value, which is called as IPIX value. There are many adjacent IPIX values around the center, which can realize quick search for the surface of sphere

by creating indexes with the IPIX values. In order to effectively make use of each index, each spatial query will be split in the pixel. And each pixel represents a continuous range of IPIX values. It should be easy and rapid retrieval from the database for part of the data of the sphere.

2.3 Support of system environment

These tools are coded by Python language. It is recommended to use the Linux operating system. Users need to install the Python (the general distribution of Linux will bring the Python program with itself), and need the following database system (remote or local) and third party libraries as support. 1) PostgreSQL (9.0+): support for the latest SQL grammar, higher functional integrity. 2) MYSQL (5.1+): the performance is very efficient. 3) Q3C: the plugin for PostgreSQL database. The good virtual terminal is also embedded in these tools, so the user can correct the run error of the program, according to the feedback of the virtual terminal, making the program operate perfectly.

2.4 The scheme of cross-match tool

The cross-match tool based on Q3C partition scheme requires two catalog tables (same or different) saved on the database server (local or remote). But the database must be PostgreSQL which deploys the Q3C index; otherwise the program will not work normally. Users should ensure that the database supports remote access when choosing the remote server. The operation process is shown in Figure 1.

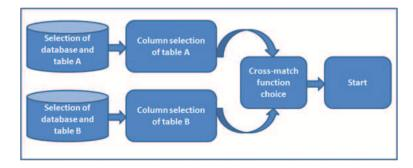


Fig. 1 The scheme of cross-match tool

2.5 Graphical user interface

For convenient application of the cross-match tool, we develop a Graphical User Interface (GUI) indicated in Figure 2. Users can directly click the program code to run GUI with mouse, or can also manually use the command in the command line to run GUI. GUI is separated from the main program, which assists users to adjust the parameters according to a certain standard that is used for the main program. That is to say, the main program do not depend on GUI, the user can manually select the related file to run the main program. As shown in Figure 2, this cross-match tool provides four different cross-match functions: I) cross-match with custom error range; II) cross-match with catalog error; III) cross-match based on the elliptic error range; IV) cross-match by the nearest algorithm. The matched result may output only the matched records or all results. When default setting of parameter list is adopted, the matched result will give all parameters of matched sources from table A and table B as well as distance between the matched sources. In addition, users may choose the parameters they need. If all the required data exist in the database, users can apply the tools to do the cross-match work. After the cross-match work is finished, users can find a matched result folder in the local directory, then the result set exists in

the folder, which saves all matched results or the conflict doesn't happen. According to the start time of the cross-match work, users may choose what they want.

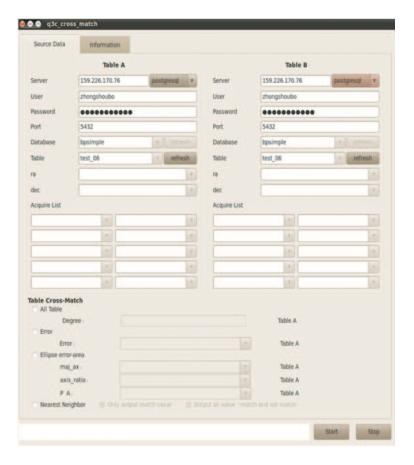


Fig. 2 The operation interface of cross-match tool

In the process of developing the cross-match tool, we also develop an auxiliary tool, which realizes the data exchange between different databases MySQL and PostgreSQL, and automatically create the required index, so that the astronomers can directly exchange data between different databases and do not need to do extra work to migrate data. It is convenient for astronomers to manage the data. The user interface is shown in Figure 3.

3 THE EXPERIMENTAL RESULTS

In order to confirm the reliability of the tool, we make a simulation experiment. We randomly select the part of the Sloan Digital Sky Survey (SDSS) database to do the experiment, a total of 10,000,000 rows as the source catalog, and we respectively set the matching radius as 2.5 arcsec, 3 arcsec and 5 arcsec to perform the catalog cross-match with itself. Our test platform is using two computers: one is a local database and program running platform, and another is the platform for the remote database that is accessed through fast ethernet. The specific configurations are shown in Table 1.

The identification result is shown in Table 2. Table 2 indicates that all data can match successfully, and no matter whether the matching radius is 2.5 arcsec, 3 arcsec or 5 arcsec, the identification rate is

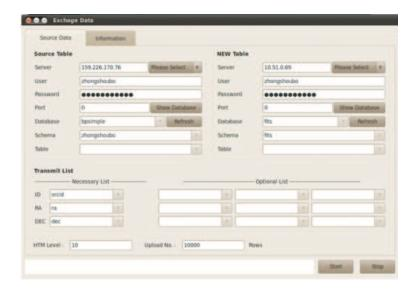


Fig. 3 The operation interface of data exchange program

Table 1 The configuration of experiment platform software and hardware

Platform	CPU	Memory	OS	Core	HDD(rpm)	Software
Database	Inter(R)Xeon(E5-4607)	8G	Red Hat Enterprise Linux	Linux version	10,000	Mysql5.6 Postgresql9.3
	six-core at 2.20GHz			2.6.9-22.ELsmp		
Program	Inter(R)Xeon(E5630)	8G	Ubuntu 10.04	Linux version	7,200	Python 2.6.2 MySQL5.6
	quad-cores at 2.53GHz			2.6.28-15-generic		PostgreSQL8.4

100% and the number of wrong matched records is 0, so we can draw a conclusion that the cross-match program is fairly reliable.

Table 2 The results of simulation experiment

Matching radius (arcsec)	No. of identification results	Matched rate	Wrong matched No.
2.5	10,000,000	100.0%	0
3.0	10,000,000	100.0%	0
5.0	10,000,000	100.0%	0

In order to prove effectiveness of our tool, we compare our tool with the tool of Pei (2011) and Pei et al. (2011). Under the hardware configuration is fixed, the performance of cross-match is mainly related to the size of catalog A and not to that of catalog B. We choose different amounts of catalog A to do experiments. Selecting 100,000, 4,000,000 and 10,000,000 records respectively from SDSS database as catalog A and 10,000,000 records from the Wide-field Infrared Survey Explorer (WISE) database as catalog B, the time spent on cross-match is listed in Table 3. The time of Pei et al.'s tool used for cross-match consists of two parts: one part for cross-match and another for getting parameters from both catalog A and catalog B. Taking cross-match between 10,000,000 rows of SDSS and 10,000,000 rows of WISE for example, the time cost on cross-match is 665 seconds and the time spent on getting parameters is 2,980 seconds. The total time is 3,645 seconds. With the same data, our tool performs

cross-match and getting parameters at the same time and the spent time is 1,040 seconds. Obviously, our tool is much faster than that of Pei et al. (2011). The CPU occupation of Pei et al. (2011) and ours is 70% and 92%, respectively.

Table 3 Time spent on cross-match

Method	No. of catalog A	No. of catalog B	Time(s)	CPU
our tool	100,000	10,000,000	4	88.0%
	4,000,000	10,000,000	420	90.0%
	10,000,000	10,000,000	1040	92.0%
Tool of Pei et al.	100,000	10,000,000	185	72%
	4,000,000	10,000,000	435	73%
	10,000,000	10,000,000	665	70%

We also compare our tool with the more popular cross-match tools, such as CDS x-Match service and TOPCAT. By means of the CDS x-Match service, the UKIRT Infrared Deep Sky Survey (UKIDSS) DR9 (82,655,526 rows) database is cross-matched with itself, the running time spends 24 minutes. A small table uploaded by users is very quickly cross-matched with those large tables provided by the CDS x-Match service in a few minutes and it is very fast to download the result. Although the crossmatch speed of the CDS x-Match service is the fastest, the time to download cross-matched result is very long especially for large sky survey database due to internet bandwidth. Users only cross-match their own tables with the tables provided by this service. Moreover the total size of uploaded tables is limited to 100 MB for anonymous users, and 500 MB for registered users. In addition, if there are some cross-match tasks on the service, users should wait in queue. With TOPCAT in our computer, we select the UKIDSS DR9 to cross-match with itself, the time reading data costs about 46 minutes and the time on cross-match spends about 36 minutes. The advantages of TOPCAT are easy use and direct getting the result without second processing, while the amount of tables to cross-match is limited by the memory of the user's computer due to pure JAVA program for TOPCAT. Only in terms of crossmatch speed, our tool is slower than the CDS x-Match service and TOPCAT. As far as ease of use and convenience, the CDS x-Match service and TOPCAT are worthy of reference and learning. Compared to all these tools, our tool is a user-oriented cross-match tool, by which users may manage and cross-match the catalogs they need, moreover transfer data from one database (MySQL or PostgreSQL) to another database (PostgreSQL or MySQL). By means of the Graphical User Interface (GUI), users may be very easy to apply this tool to perform cross-match. The merits of our tool are that users may automatedly create their own databases and cross-match the tables according to their requirements, the tables may be stored in their own computers or servers, the cross-matched result can be also easily input to the database for ease management and later use.

In terms of hardware, the performance of cross-match is affected by many factors: CPU, network, hard disk drive (HDD). Therefore network bandwidth and a hard drive spin directly influence the speed of cross-match with the same computation platform, and then the upgrading of network and HDD accelerate cross-match. From the above experiments, the CPU occupation is very high. When the data are large enough, especially the amount of data adds up to 10,000,000, the CPU occupation is 92%. If the number of cross-match data further increases, our tool runs unstably based on our present personal computer. As a result, we put forward a solution that the huge table should be split into a number of smaller tables when the rows of a table is larger than 10,000,000. One advantage of PostgreSQL is to permit users a seamless access to the split tables. The creation of child tables adopts CHECK constraints of PostgreSQL. For much larger tables with more than 10,000,000 records, our tool automatically splits them into child tables according to source positions, and then users may choose child tables to crossmatch one by one.

At present, the bottleneck of any cross-match task is still on the I/O limit not on computation. With the number of survey data increases, the I/O problem apparently comes out. The improvement of I/O

speed is the key of cross-match. Pineau et al. (2015) put forward some techniques to strengthen crossmatch performance, for instance, large tasks are split into smaller independent pieces for scalability, matching speed accelerates due to multi-threading, sequential reads and several tree data-structures. LSST project adopt a new kind of database, the Large Survey Database (LSD), which is a framework for storing, cross-matching, querying, and rapidly iterating through large survey datasets on multi-core machines and it is implemented in Python. The new techniques developed in the computer field may be borrowed into astronomy. Therefore the key problem faced in cross-match task will be solved. In general, the cross-match refers to the spacial cross-match only considering the position information, in fact, there are many factors to judge which one is the true corresponding one. Budavari & Szalay (2008) presented a Bayesian approach for object matching by means of not only spatial information, but also physical properties, such as colors, redshift, and luminosity. They provided a practical recipe to implement an efficient recursive algorithm to evaluate the Bayes factor over a set of catalogs with known circular errors in positions. Rots et al. (2009) also applied a Bayesian method to cross identify the Chandra Source Catalog (CSC) with the SDSS DR7 source catalog, which takes into account the positions, position errors, as well as the detailed footprints of the catalogs, and provided a Bayesian Factor and an associated probability for each match. In terms of cross-match accuracy, there is still much work worth studying. In the present version, our tool hasn't performed the parallel computing and distributed storage, and only implements spacial cross-match. In the future, our tool may improve from all these respects, and thus the speed and accuracy of cross-match task both improve with the help of new developing approaches.

4 CONCLUSION

This paper is devoted to the development of efficient and easy-to-use catalog cross-match tool. According to the astronomical data characteristics of large-scale, multiband and distributiveness, we analyze the international existing cross-match tools and develop a simple and efficient data fusion tool according to the actual needs. It could be used for the tens of millions of lines of data, or even larger, and we adopt the method of process pool to fully use CPU, which ensures the efficiency of cross-match. Users can arbitrarily choose the cross-match functions to obtain the final multiband cross-match result according to their own needs. Given high identification speed and good accuracy, the tool is a booster to large scale catalog cross-match. Moreover it is easy to learn and use for astronomers. It has been of very important significance for the subsequent data mining and statistical analysis work, Nevertheless, there are still lots of functions needed to be improved in the future. For example, this tool is limited to system environment, only in the use of the environment based on PostgreSQL database system. For the matched result set, users may choose less than 10 columns of data in each table except the right ascension RA and declination Dec, or all columns are output when setting default. If users want to get more than 12 columns, they need adopt the default setting. In the following work, the cross-match services can be fully deployed on Web servers, letting users input data into our database server, using our platform to do the cross-match work, which will greatly reduce the workload of astronomical work. Meanwhile the user can give feedback to us through the network service in the use process, so our program will be more robust. In the program itself, we can further improve the high efficiency of program using the multiprocessing module to realize the parallel program. The benefit is that it does not produce potential errors but high efficiency, the direct operation of process usually will be more efficient than the use of a good package library. So we can consider using the Python subprocess module to initiate multiple processes, but in this case each process will get their own unique results set, then we still need secondary processing to get the final result set. Database performance improvements can directly improve the running efficiency of the program, when a tabular data quantity is large enough, the memory reaches a bottleneck, even if using the index, the query work can still be very slow. Here it is very necessary for us to do the table division operation, dividing the large table into a plurality of small tables to do the cross-match work, so that the efficiency will be improved a lot. Moreover, if the database is arranged by distributed cluster layout method, the program robustness will be much higher. So in the future, we will take many better ways (e.g. MapReduce, Spark) to improve the efficiency of the program and apply new data mining methods to perform not only spacial cross-match, but also physical matching. Altogether the development of new computer technologies, new types of databases and database index methods oriented to big data is of great importance for today's multiwavelength observations and the time domain science of the upcoming survey telescopes.

Acknowledgment

We are very grateful to the referee for his insightful comments. This paper is funded by National Key Basic Research Program of China 2014CB845700, National Natural Science Foundation of China under grants NO.61272272, No.11178021, No.11033001, NSFC-Texas A&M University Joint Research Program No.11411120219. We acknowledgment SDSS, WISE and UKIDSS databases.

References

Boch, T., Pineau, F., Derriere, S., in ASP Conf. Ser.461, Astronomical Data Analysis Software and Systems XXI, ed. P. Ballester, D. Egret, and N.P.F. Lorente (San Franciso: ASP), 2012, 291-294 Budavari, T., & Szalay, A. S., 2008, ApJ, 679(1), 301

Gao, D., Zhang, Y., Zhao, Y., 2009, Research in Astronomy and Astrophysics, 9(2), 220

Koposov, S., & Bartunov, O., in ASP Conf. Ser. 351, Astronomical Data Analysis Software and Systems XV, ed. C. Gabriel, C. Arviset, D. Ponz, & E. Solano (San Franciso: ASP), 2006, 735-738

Landais, G., Ochsenbein, F., & Simon, A., in ASP Conf. Ser. 475, Astronomical Data Analysis Software and Systems XXII, ed. Douglas N. Friedel (San Franciso: ASP), 2013, 227-230

Maselli, A., Massaro, F., D'Abrusco, R., Cusumano, G., La Parola, V., Segreto, A., Tosti, G., 2015, Ap&SS, 357(2), 7pp

Metchev, S. A., Kirkpatrick, J. D., Berriman, G. B., Looper, D., 2008, ApJ, 676(2), 1281

Rots, A., Budavari, T., Szalay, A., Hagler, Joan, Proceedings of Chandra's First Decade of Discovery, ed. Scott Wolk, Antonella Fruscione, and Douglas Swartz, abstract #188

Pei, Tong, Master Thesis, Beijing: National Astronomical Observatories, Chinese Academy of Sciences, 2011.

Pei, T., Zhang, Y., Peng, N., Zhao, Y. 2011, SCPMA, 41, 102

Pineau, F., Boch, T., & Derriere, E., in ASP Conf. Ser. 442, Astronomical Data Analysis Software and Systems XX, ed. Ian N. Evans, Alberto Accomazzi, Douglas J. Mink, and Arnold H. Rots (San Franciso: ASP), 2011, 85-88

Pineau, F., Boch, T., Derriere, S., Arches Consortium, Proceedings of Astronomical Data Analysis Software an Systems XXIV (ADASS XXIV), ed. A. R. Taylor and E. Rosolowsky (San Francisco: ASP), 2015, 61-64

Taylor, M. B. in ASP Conf. Ser. 347, Astronomical Data Analysis Software and Systems XV, ed. P. Shopbell, M. Britton, & R. Ebert (San Franciso: ASP), 2005, 29-33

Wenger, M., Ochsenbein, F., Egret, D., et al. 2000, A&AS, 143, 9

Yamauchi, C. 2011, PASP, 123, 1324

Zhang, Y., Zheng, H., Pei, T., Zhao, Y., 2012, Software and Cyberinfrastructure for Astronomy II. Proceedings of the SPIE, Volume 8451, article id. 84511Z, 7 pp

Zhang, Y., & Zhao, Y., 2003, PASP, 115, 1006

Zhang, Y., & Zhao, Y., 2004, A&A, 422, 1113

Zhang, Y., Zhou, X., Zhao, Y., Wu, X., 2013, AJ, 145(2), article id. 42, 13 pp