Full-counting statistics of time-dependent conductors

Mónica Benito,¹ Michael Niklas,² and Sigmund Kohler¹

¹Instituto de Ciencia de Materiales de Madrid, CSIC, 28049 Madrid, Spain

²Institut für Theoretische Physik, Universität Regensburg, 93040 Regensburg, Germany

(Dated: November 9, 2021)

We develop a scheme for the computation of the full-counting statistics of transport described by Markovian master equations with an arbitrary time dependence. It is based on a hierarchy of generalized density operators, where the trace of each operator yields one cumulant. This direct relation offers a better numerical efficiency than the equivalent number-resolved master equation. The proposed method is particularly useful for conductors with an elaborate time-dependence stemming, e.g., from pulses or combinations of slow and fast parameter switching. As a test bench for the evaluation of the numerical stability, we consider time-independent problems for which the full-counting statistics can be computed by other means. As applications, we study cumulants of higher order for two time-dependent transport problems of recent interest, namely steady-state coherent transfer by adiabatic passage (CTAP) and Landau-Zener-Stückelberg-Majorana (LZSM) interference in an open double quantum dot.

PACS numbers: 05.60.Gg, 42.50.Lc, 73.23.Hk

I. INTRODUCTION

Current fluctuations, while probably disturbing in technical applications, can be useful for understanding quantum mechanical transport processes [1]. For instance, an open transport channel with transmission close to unity leads to sub Poissonian noise, while super Poissonian noise may hint on bistabilities [2]. External driving fields enable the control of the noise level via the driving amplitude and frequency [3]. Particular examples of such driven conductors with low current noise are pumps that transport a fixed charge per cycle [4–6]. Moreover, noise measurements may provide evidence for the correct operation of protocols that induce a steady-state version [7] of coherent transport by adiabatic passage [8–10].

Current fluctuations can be characterized by the lowfrequency limit of the current correlation function which corresponds to the variance of the transported charge [11]. This allows one to introduce the Fano factor as a dimensionless measure for the noise level using the Poisson process as reference [2]. Going beyond the variance, one may consider the full counting statistics of the transported electrons [2, 12–15] or the related waiting-time distribution of consecutive transport events [16].

For master equation descriptions of *time-independent* transport, the calculation of the full counting statistics can be formulated as a non-Hermitian eigenvalue problem with a subsequent computation of derivatives with respect to a counting variable [14]. For systems with very few degrees of freedom, this may provide all cumulants analytically [14, 15]. For a numerical treatment, however, one likes to avoid the probably unstable computation of higher-order derivatives, which can be achieved by an iterative scheme based on Rayleigh-Schrödinger perturbation theory [17, 18].

These eigenvalue based methods are generally not applicable for conductors with an arbitrary *timedependence*, so that one has to seek for alternatives. One option is a number-resolved master equation in which the number of transported electrons is introduced as an additional degree of freedom [19–21]. However, the distribution of this number may be rather broad and, thus, the computational effort may become tremendous. A more efficient approach is based on a density operator like object that contains information about the second moment of the transported charge [22]. A numerical solution of the corresponding equations of motion provides the current and its variance with moderate numerical effort. With the present work we generalize this idea and derive a propagation method for computing current cumulants up to a given order.

Our paper is structured as follows. In Sec. II, we introduce a master equation description of the full-counting statistics and derive our iteration scheme. In Sec. III, we explore the numerical stability of our method for two time-independent test cases and finally in Sec. IV study cumulants of higher order for two driven models of recent interest, namely steady-state CTAP and LZSM interference.

II. GENERALIZED MASTER EQUATION

We consider transport problems that can be captured by a master equation of the form

$$\dot{\rho} = -\frac{i}{\hbar} [H(t), \rho] + \sum_{\ell} \mathcal{L}_{\ell}(t) \rho \equiv \mathcal{L}(t) \rho, \qquad (1)$$

where H(t) accounts for the coherent quantum dynamics of a central conductor such as a quantum dot array driven by time-dependent gate voltages. The conductor is coupled to two or more electron reservoirs that allow for incoherent electron tunneling from and to the reservoirs. These processes are described by the generally also time-dependent super operators \mathcal{L}_{ℓ} which contain the forward and backward current super operators \mathcal{J}_{ℓ}^+ and \mathcal{J}_{ℓ}^- , respectively. For a specific example of these super operators, see Sec. III.

A. Counting variable

The electron transport can be considered as a stochastic process with the random variable N_{ℓ} , the net number of electrons transported to lead ℓ or, equivalently, the electron number in that lead (to achieve a compact notation, we henceforth suppress the lead index ℓ and the time argument). Its statistical properties can be captured by the moment generating function

$$Z(\chi) = \langle e^{i\chi} \rangle = \sum_{k=0}^{\infty} \frac{(i\chi)^k}{k!} \mu_k, \qquad (2)$$

with the moments $\mu_k = \langle N^k \rangle = (\partial/\partial i\chi)^k Z|_{\chi=0}$, while their irreducible parts, the cumulants κ_k , are generated from $\log Z(\chi)$ [23]. For Markovian time-independent transport problems, the cumulants eventually grow linearly in time [14] which motives the definition of the *current cumulants* as the time derivatives $c_k = \dot{\kappa}_k$, which are our main quantities of interest. Their generating function reads

$$\phi(\chi) = \frac{d}{dt} \log Z(\chi) = \sum_{k=1}^{\infty} \frac{(i\chi)^k}{k!} c_k, \qquad (3)$$

which implies $c_k = (\partial/\partial i\chi)^k \phi|_{\chi=0}$.

While the master equation (1) contains the full information about the central conductor, the leads degrees of freedom have been traced out in course of its derivation. To nevertheless keep track of the electron number in lead ℓ , one multiplies the full density operator by a counting factor $e^{i\chi N}$ for the lead electrons to obtain the generalized density operator $R(\chi)$. It relates to the moment generating function (2) via tr $R(\chi) = Z(\chi)$ and obeys the generalized master equation [14]

$$\dot{R}(\chi) = [\mathcal{L} + \mathcal{J}(\chi)]R(\chi).$$
(4)

The additional term

$$\mathcal{J}(\chi) = (e^{i\chi} - 1)\mathcal{J}^+ + (e^{-i\chi} - 1)\mathcal{J}^-$$
(5)

is composed of the forward and the backward current operators \mathcal{J}^{\pm} mentioned above.

B. Hierarchy of master equations

The generalized master equation (4) together with the generating functions (2) and (3) in principle already provides the current cumulants c_k . The direct numerical evaluation of these expressions, however, is hindered by two obstacles. First, the numerical computation of derivatives becomes increasingly difficult with the order.

Second, the relation between cumulants and moments is known only implicitly via the Taylor series for $Z(\chi)$ and $\phi(\chi)$. Therefore we have to bring the generalized master equation to a form that is more suitable for extracting information about the c_k .

We start by writing the current cumulant generating function in terms of the generalized density operator $R(\chi)$. From the definitions $\phi = \log \dot{Z}$ and $Z = \operatorname{tr} R(\chi)$ together with the generalized master equation (4) follows straightforwardly

$$\phi(\chi) = \frac{1}{Z(\chi)} \operatorname{tr} \mathcal{J}(\chi) R(\chi) = \operatorname{tr} \mathcal{J}(\chi) X(\chi) \qquad (6)$$

(notice that $\operatorname{tr} \mathcal{L} \dots = 0$) with the auxiliary operator

$$X(\chi) = \frac{1}{Z(\chi)} R(\chi).$$
(7)

Moreover, we find the equation of motion

$$\dot{X}(\chi) = \mathcal{L}X(\chi) + [\mathcal{J}(\chi) - \phi(\chi)]X(\chi).$$
(8)

We continue by substituting the dependence on the continuous counting variable χ by the Taylor coefficients X_k and \mathcal{J}_k which we define via the series $X(\chi) = \sum_{k=0}^{\infty} (i\chi)^k X_k/k!$ and $\mathcal{J}(\chi) = \sum_{k=1}^{\infty} (i\chi)^k \mathcal{J}_k/k!$. Notice that $\mathcal{J}(0) = 0$ such that $\mathcal{J}_0 = 0$ while for k > 0, $\mathcal{J}_k = \mathcal{J}^+ + (-1)^k \mathcal{J}^-$. Finally, we obtain from Eqs. (3) and (8) the hierarchy of equations

$$c_k = \sum_{k'=0}^{k-1} \binom{k}{k'} \operatorname{tr} \mathcal{J}_{k-k'} X_{k'}, \qquad (9)$$

$$\dot{X}_{k} = \mathcal{L}X_{k} + \sum_{k'=0}^{k-1} \binom{k}{k'} (\mathcal{J}_{k-k'} - c_{k-k'}) X_{k'}.$$
 (10)

It constitutes the central formal achievement of this paper and forms the basis of the numerical results presented below.

Two features are worth being emphasized. First, in the limit $\chi \to 0$, $X(\chi)$ becomes the reduced density operator, i.e., for k = 0, Eq. (10) is identical to the master equation (1). Second, as an important consequence of $\mathcal{J}_0 = 0$ and $c_0 = 0$, the summations on the r.h.s. of these equations terminate at k' = k - 1, which implies that X_k and c_k depend only on terms of lower order. This enables the truncation at arbitrary order and, thus, the iterative computation of the current cumulants.

The numerical effort of our scheme can be estimated as follows. Let us assume that (if necessary after a full or a partial [24] rotating-wave approximation) the Liouvillian \mathcal{L} can be written as a $d \times d$ -matrix and that its smallest decay rate is γ_{\min} . Then to compute the first k_{\max} cumulants, we have to propagate $k_{\max}d$ scalar equations for a time $\tau \approx 3/\gamma_{\min}$, where one is typically interested in the first $k_{\max} = 5-10$ cumulants.

To highlight the efficiency of our method, we compare this effort with that of the number-resolved master equation [19–21], for which the density operator is extended by a variable $n = 0, \ldots, n_{\text{max}}$ that accounts for the number of transported electrons. In the Markovian case, coherences between different n do not play a role, such that one essentially has to replace ρ by the $n_{\rm max} + 1$ density operators $\rho^{(n)}$, where tr $\rho^{(n)}$ is the probability that n electrons have arrived at a certain lead. During the time τ , on average $I\tau$ electrons flow, so that one would have to employ a number-resolved master equation with $n_{\rm max} \approx 2I\tau = 6I/\gamma_{\rm min}$, i.e., one has to integrate ~ $6Id/\gamma_{\rm min}$ scalar equations. This means that whenever $I \gtrsim \gamma_{\min}$, our method outperforms this alternative significantly. This is for example the case when the system infrequently switches between two states with different conductance [15, 25, 26]. A further advantage of our method is that it provides direct access to the cumulants, such that the detour via the moments can be avoided.

C. Relation to the iterative scheme for time-independent transport

Equations (9) and (10) resemble the iterative scheme derived in Refs. [17, 18] for the cumulants of *timeindependent* transport problems. Let us therefore establish a connection between both methods. If \mathcal{L} is time-independent, the original master equation possesses a stationary solution ρ_{∞} which for k = 0 also solves Eq. (10). For k > 0, we make use of the fact that $\operatorname{tr} X(\chi) = 1$ which implies $\operatorname{tr} X_k = \delta_{k,0}$. Consequently, Eq. (10) possesses also for k > 0 a stationary solution. Formally it can be written with the help of the pseudoinverse of the Liouvillian \mathcal{Q}/\mathcal{L} , where $\mathcal{Q} = \mathbf{1} - \rho_{\infty} \operatorname{tr}$ projects to the subspace in which \mathcal{L} is regular. Therefore, the condition $\dot{X}_k = 0$ together with $\operatorname{tr} X_k = \delta_{k,0}$ results in

$$X_k = \frac{\mathcal{Q}}{\mathcal{L}} \sum_{k'=0}^{k-1} \binom{k}{k'} (\mathcal{J}_{k-k'} - c_{k-k'}) X_{k'}, \qquad (11)$$

while $X_0 = \rho_{\infty}$. Equations (9) and (11) represent the time-independent Markovian limit of the known iteration scheme for cumulants [17, 18].

III. TIME-INDEPENDENT MODELS AS TEST CASES

Before addressing time-dependent transport problems, let us start with two time-independent systems which can be solved either analytically or with the iteration scheme of Ref. [17]. This allows us to draw conclusions about the numerical stability of our method. To this end, we consider the cumulant ratio

$$F_k = c_{k+1}/c_k,\tag{12}$$

where F_1 is the Fano factor.

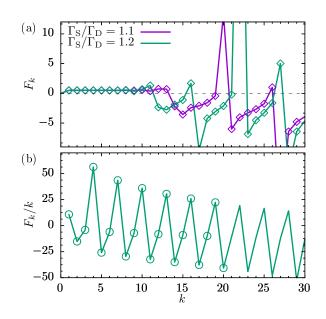


FIG. 1. Cumulant ratios $F_k = c_{k+1}/c_k$ for time-independent test cases. The symbols are obtained with our propagation method, while the lines interpolate the results of the iteration scheme based on Eq. (11). (a) Asymmetric single-electron transistor for large bias and various dot-lead rates $\Gamma_{S/D}$. (b) Triple quantum dot in ring configuration with $\Gamma_S = \Gamma_D =$ 0.1Δ , where dot 2 is detuned by $\epsilon = 10\Delta$. For graphical reasons, we plot F_k/k .

Despite the general validity of our formalism, in all applications, we consider an array of n quantum dots with the first dot coupled to an electron source S, while the last site is coupled to a drain D. Then the dot-lead tunnelings can be written as $\mathcal{L}_{dot-lead} = \Gamma_S \mathcal{D}(c_1^{\dagger}) + \Gamma_D \mathcal{D}(c_n)$ with the Lindblad form $\mathcal{D}(x)\rho = x\rho x^{\dagger} - \frac{1}{2}x^{\dagger}x\rho - \frac{1}{2}\rho x^{\dagger}x$ and the tunnel rates $\Gamma_{S/D}$. We evaluate the current at the source, $\ell = S$, such that the forward current operator becomes $\mathcal{J}_S^+ \rho \equiv \mathcal{J}_S^+ = \Gamma_S c_1^{\dagger} \rho c_1$, while the backward current operator \mathcal{J}_S^- vanishes.

1. Single-electron transistor

One of the simplest transport setups is the singleelectron transistor which consists of a resonant level between two strongly biased leads. It can be occupied by at most one electron so that the Liouvillian and the forward current operator read

$$\mathcal{L} = \begin{pmatrix} -\Gamma_S & \Gamma_D \\ \Gamma_S & -\Gamma_D \end{pmatrix}, \qquad \mathcal{J}^+ = \begin{pmatrix} 0 & 0 \\ \Gamma_S & 0 \end{pmatrix}, \qquad (13)$$

respectively. For the symmetric case, $\Gamma_S = \Gamma_D \equiv \Gamma$, the cumulants of the single-electron transistor are known analytically as $c_k = 2^{-k}\Gamma$ [14], which makes this system an ideal test case. Consequently, all cumulant ratios $F_k =$ 1/2 are identical to the Fano factor. For any $\Gamma_S \neq \Gamma_D$, the cumulants cannot be written in a closed form, but exhibit a generic behavior: While cumulants of low order reflect the nature of the transport process, high-order cumulants oscillate in a universal manner [27]. Therefore the symmetric case with its constant $F_k = 1/2$ is rather special and should be sensitive to numerical errors.

By solving Eqs. (9) and (10) numerically, we have found that for $\Gamma_S = \Gamma_D \equiv \Gamma$, the first $\gtrsim 30$ cumulant ratios agree with the analytical prediction with a precision $\lesssim 1\%$ (not shown). For slight asymmetries, we compare in Fig. 1(a) our results with those obtained by the traditional iteration scheme. Both agree rather well also for orders at which the cumulants exhibit universal oscillations.

2. Triple quantum dot in a ring configuration

As a further test case, we consider a ring of three quantum dots, where dots 1 and 3 are is coupled to source and drain, respectively, while dot 2 is detuned by a onsite energy ϵ . The corresponding single-particle Hamiltonian reads

$$H = \begin{pmatrix} 0 & \Delta & \Delta \\ \Delta & \epsilon & \Delta \\ \Delta & \Delta & 0 \end{pmatrix}.$$
 (14)

Transport may thus occur by direct tunneling from the first to the last dot or via dot 2. For strong detuning, $\epsilon \gg \Delta$, the latter path has the effective tunnel matrix element $\Delta^2/\epsilon \ll \Delta$. Thus in the limit of strong Coulomb repulsion, the situation is that of a slow and a fast channel which block one another. This typically leads to bunching visible in a super Poissonian Fano factor [15]. The triple quantum dot ring combines several difficulties such as different time scales, quantum interference, and cumulants that grow exponentially with their index [28]. The corresponding stiff differential equations represent challenging test cases for propagation methods.

In Fig. 1(b) we again compare the results of our method with those of the iteration of Eq. (11). As for the double quantum dot, we find that for the first 20 cumulants, the results of both methods are practically indistinguishable. Owing to the mentioned difficulties, however, calculations for more than roughly 15 cumulants require a rather high numerical precision and, thus, are time consuming. Nevertheless, we can conclude that for the experimentally relevant orders, our scheme is still efficient and numerically stable.

IV. APPLICATIONS

To demonstrate the practical use of our timedependent iteration scheme, we apply it to various physical situations that have been studied recently, i.e., we generalize previous calculations of the current or the Fano factor to cumulants of higher order.

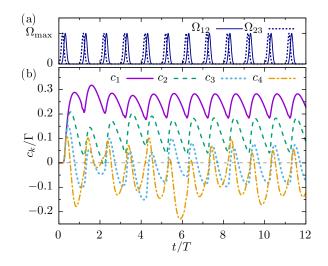


FIG. 2. (a) Pulsed tunnel matrix elements defined in Eq. (16) which lead to an adiabatic passage of electrons from dot 1 to dot 3. Each pulse has a width $\sigma = T/16$. The delay within a double pulse is $\Delta t = T/8$, while the time between the pairs is $T = 40/\Omega_{\text{max}}$. (b) Corresponding time evolution of the current cumulants c_k , $k = 1, \ldots, 4$, for the dot-lead rates $\Gamma_S = \Gamma_D = 0.05\Omega_{\text{max}}$ [29].

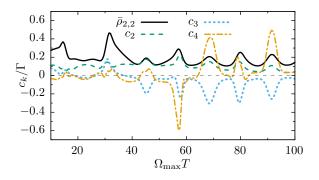


FIG. 3. Time-averaged population of the central dot for steady-state CTAP as a function of the driving period T together with the cumulants c_k for k = 2, 3, 4. All other parameters are as in Fig. 2.

A. Steady-state coherent transfer by adiabatic passage

Let us consider a triple quantum dot described by the single-particle Hamiltonian

$$H(t) = \begin{pmatrix} 0 & \Omega_{12}(t) & 0\\ \Omega_{12}(t) & 0 & \Omega_{23}(t)\\ 0 & \Omega_{23}(t) & 0 \end{pmatrix}.$$
 (15)

If the tunnel couplings Ω_{ij} are switched adiabatically slowly, the system may follow the adiabatic eigenstate $\propto (\Omega_{23}, 0, -\Omega_{12})^T$. In this way, it is possible to transfer an electron from the first dot to the last dot without populating the middle dot [8], an effect known as CTAP. This non-local version of an optical Lambda transition [30] has also been predicted for atoms in multi-stable traps [9, 10].

Experimental evidence of the direct tunneling from the first to the last dot is hindered by the backaction of a population measurement, which creates decoherence [31] and, thus, may induce the effect that one wishes to demonstrate. To circumvent this problem, is has been suggested [7] to contact the triple quantum dot to an electron source and drain and to employ the sequence of double Gauss pulses

$$\Omega_{12/23}(t) = \sum_{n=0}^{\infty} \Omega_{\max} \exp\left[-\frac{(t \mp \Delta t/2 - nT)^2}{2\sigma^2}\right]$$
(16)

with width σ , delay Δt , and repetition time T, as is sketched in Fig. 2(a). Notice the so-called counter intuitive order of the pulses in which the tunnel matrix element Ω_{23} is active before Ω_{12} . In the ideal case, this sequence will lead to the transport of one electron per double pulse and, thus, induce a current with a low Fano factor which may serve as experimental verification of CTAP.

While in Ref. [7] only the second current cumulant have been considered, we here focus on cumulants of higher order. We again assume that Coulomb repulsion inhibits the occupation with more than one electron. Then we have to add the empty state to the Hamiltonian (15), while the dissipative parts of the Liouville equation and the current operator remain the same as in the last section.

Figure 2(b) shows the time evolution of the first four current cumulants. After a transient stage of roughly 10T, the dynamics assumes its long time limit, from which we compute the steady state values of the cumulants as the average over the driving period. The time evolution illustrates that generally the duration of the transient stage increases with the cumulant order.

The central issue of verifying CTAP via noise measurements is the correlation between the Fano factor and the population of the middle dot as a function of the driving period T. By contrast, the current correlates only weakly with the population and cannot serve as indicator [7]. Notice that a non-trivial value for the correlation coefficient requires a non-monotonic variation of both curves, which indeed is the case. Going beyond this, we plot in Fig. 3 the corresponding cumulants of higher order averaged over one driving period in the long-time limit. We find that the third cumulant also correlates with the occupation, while for the fourth cumulant only the absolute value behaves in this way. Interestingly enough, the profile of c_3 and c_4 cumulant is even sharper than that of the zero-frequency noise c_2 considered in Ref. [7]. Thus, the measurement of further cumulants will strengthen the evidence for the correct operation of a steady-state CTAP protocol.

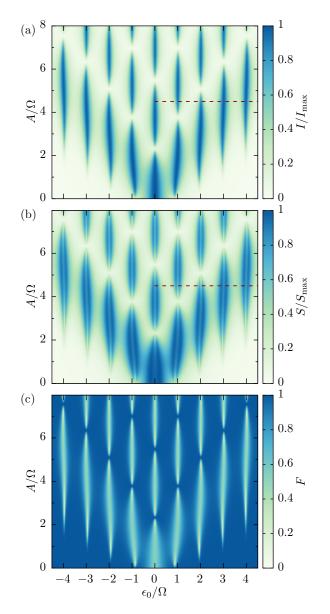


FIG. 4. Average current c_1 (a), zero-frequency noise c_2 (b), and Fano factor c_2/c_1 (c) for a strongly biased driven double quantum dot as a function of the detuning ϵ and the driving amplitude A. The driving frequency and the dot-lead tunnel rates are $\Omega = 2\Delta$ and $\Gamma_S = \Gamma_D = 0.15\Delta$, respectively. The dashed horizontal lines mark the amplitude considered in Fig. 5.

B. Landau-Zener interference

A paradigmatic example for time-dependent quantum mechanics is a two-level system with the single-particle Hamiltonian

$$H(t) = \frac{1}{2} \begin{pmatrix} \epsilon(t) & \Delta \\ \Delta & -\epsilon(t) \end{pmatrix}, \qquad (17)$$

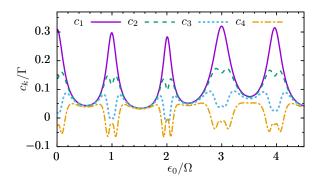


FIG. 5. First four cumulants c_k for the LZSM interference patterns for the driving amplitude $A = 4.5\Omega$ marked in Fig. 4(a) by a horizontal line.

the tunnel matrix element Δ , and the time-dependent bias

$$\epsilon(t) = \epsilon_0 + A\cos(\Omega t). \tag{18}$$

For driving amplitudes $A \gtrsim \epsilon_0$, the eigenenergies of H(t) as a function of time form avoided crossings. At these crossings, an electron may perform Landau-Zener transitions, such that repeated sweeps lead to the so-called LZSM interference. In a closed system, this is visible in a characteristic pattern of the population as a function of the detuning ϵ_0 and the amplitude A [32]. Having been measured originally for the population of superconducting qubits [33, 34], such patterns have been found also for the current in a biased open double quantum dot [35, 36]. For deeper understanding, we extend previous results for the average current to a study of current cumulants.

Figure 4(a) shows the LZSM interference pattern for the time-averaged current, i.e., the first cumulant c_1 . It exhibits the typical structure found in the high-frequency limit, namely Lorentzian resonance peaks which by and large are modulated along the A-axis by the squares of Bessel functions [36]. For the second cumulant [Fig. 4(b)], the corresponding peaks split into double peaks whose local minima coincide with the current maxima. As a consequence, the corresponding Fano factor [Fig. 4(c)] assumes clearly sub Poissonian values of $F_1 \approx 1/2$, while off the resonance, the Fano factor indicates Poissonian transport.

For a closer and more quantitative investigation, we depict in Fig. 5 the first 4 cumulants as a function of the detuning ϵ_0 for constant driving amplitude. On the one hand, this highlights the double peak structure of c_2 and indicates that at the edge of the current peaks $c_2 \approx c_1$ which corresponds to the Poissonian $F_1 \approx 1$. The third and the fourth cumulants possess a similar double peak structure, where the magnitude of the c_k diminishes with

the order k. This affirms the low-noise properties of resonantly driven transport in coupled quantum dots [37]. **V. CONCLUSIONS**

We have developed a method for the iterative computation of current cumulants for conductors described by a time-dependent Markovian master equation. For such transport problems the only generic way to obtain a solution is a numerical propagation while generally eigenvalue-based methods are not applicable. Our scheme is based on a hierarchy of density operator like objects truncated according to desired number of cumulants. The cumulants follow in a direct manner by taking the trace. As compared to the propagation of a numberresolved density matrix, our scheme possesses two advantages. First, it generally gets along with a significantly smaller set of equations. Second, there is no need to compute the cumulants from the moments, a numerically critical task that may involve computing small differences of much larger numbers.

As a test bench, we have employed two timeindependent master equations which can be solved also with previously known eigenvalue-based methods. This indicated that our scheme provides reliable results for roughly the first 10 cumulants even for challenging test cases. For less demanding situations, computing more than 30 cumulants is feasible. Thus, we reach orders way beyond the present experimental needs.

We have applied our scheme to two time-dependent systems of recent interest. For steady-state CTAP, we have found that not only the second cumulant, but also higher ones correlate with the population of the middle dot. Therefore they may provide additional evidence for the correct operation of a CTAP protocol. A similar conclusion can be drawn for Landau-Zener interference patterns of the current in open double quantum dots. The higher-order cumulants substantiate the conclusions drawn from studies of the Fano factor.

In this spirit, our approach enables studies of the current noise for time-dependent transport beyond the second cumulant with a moderate computational effort. This may provide additional insight to the underlying transport mechanisms and a deeper understanding of the electron dynamics controlled by arbitrarily shaped pulses.

ACKNOWLEDGMENTS

This work was supported by the Spanish Ministry of Economy and Competitiveness via Grant No. MAT2014-58241-P and by the DFG via SFB 689.

- C. Beenakker and C. Schönenberger, Phys. Today 56(5), 37 (2003).
- [2] Y. M. Blanter and M. Büttiker, Phys. Rep. 336, 1 (2000).

- [3] S. Camalet, J. Lehmann, S. Kohler, and P. Hänggi, Phys. Rev. Lett. 90, 210602 (2003).
- [4] L. Fricke, M. Wulf, B. Kaestner, V. Kashcheyevs, J. Timoshenko, P. Nazarov, F. Hohls, P. Mirovsky, B. Mackrodt, R. Dolata, T. Weimann, K. Pierz, and H. W. Schumacher, Phys. Rev. Lett. **110**, 126803 (2013).
- [5] B. Kaestner and V. Kashcheyevs, Rep. Prog. Phys. 78, 103901 (2015).
- [6] A. Croy and U. Saalmann, Phys. Rev. B 93, 165428 (2016).
- [7] J. Huneke, G. Platero, and S. Kohler, Phys. Rev. Lett. 110, 036802 (2013).
- [8] A. D. Greentree, J. H. Cole, A. R. Hamilton, and L. C. L. Hollenberg, Phys. Rev. B 70, 235317 (2004).
- [9] K. Eckert, M. Lewenstein, R. Corbalán, G. Birkl, W. Ertmer, and J. Mompart, Phys. Rev. A 70, 023606 (2004).
- [10] R. Menchon-Enrich, A. Benseny, V. Ahufinger, A. D. Greentree, Th. Busch, and J. Mompart, Rep. Prog. Phys. 79, 074401 (2016).
- [11] D. K. C. MacDonald, Rep. Prog. Phys. 12, 56 (1949).
- [12] M. Büttiker, Phys. Rev. B 46, 12485 (1992).
- [13] L. S. Levitov and G. B. Lesovik, JETP Lett. 58, 230 (1993).
- [14] D. A. Bagrets and Y. V. Nazarov, Phys. Rev. B 67, 085316 (2003).
- [15] W. Belzig, Phys. Rev. B **71**, 161301(R) (2005).
- [16] T. Brandes, Ann. Phys. (Leipzig) 17, 477 (2008).
- [17] C. Flindt, T. Novotný, A. Braggio, M. Sassetti, and A.-P. Jauho, Phys. Rev. Lett. **100**, 150601 (2008).
- [18] C. Flindt, T. Novotný, A. Braggio, and A.-P. Jauho, Phys. Rev. B 82, 155407 (2010).
- [19] S. A. Gurvitz and Ya. S. Prager, Phys. Rev. B 53, 15932 (1996).
- [20] B. Kubala, J. Ankerhold, and A. D. Armour, ArXiv: 1606.02200.
- [21] J. Cerrillo, M. Buser, and T. Brandes, ArXiv:

1606.05074.

- [22] R. Sánchez, S. Kohler, and G. Platero, New J. Phys. 10, 115013 (2008).
- [23] N. G. van Kampen, Stochastic processes in physics and chemistry (North-Holland, Amsterdam, 1992).
- [24] D. Darau, G. Begemann, A. Donarini, and M. Grifoni, Phys. Rev. B **79**, 235404 (2009).
- [25] J. Koch and F. von Oppen, Phys. Rev. Lett. 94, 206804 (2005).
- [26] N. Lambert, F. Nori, and C. Flindt, Phys. Rev. Lett. 115, 216803 (2015).
- [27] C. Flindt, C. Fricke, F. Hohls, T. Novotný, K. Netočný, T. Brandes, and R. J. Haug, Proc. Natl. Acad. Sci. USA 106, 10116 (2009).
- [28] F. Domínguez, G. Platero, and S. Kohler, Chem. Phys. 375, 284 (2010).
- [29] Notice that in the figures and captions of Ref. [7], all times should be multiplied by a factor 20, while the rates Γ and γ should be divided by 10.
- [30] N. V. Vitanov, T. Halfmann, B. W. Shore, and K. Bergmann, Ann. Rev. Phys. Chem. 52, 763 (2001).
- [31] J. Rech and S. Kehrein, Phys. Rev. Lett. 106, 136808 (2011).
- [32] S. N. Shevchenko, S. Ashhab, and F. Nori, Phys. Rep. 492, 1 (2010).
- [33] W. D. Oliver, Y. Yu, J. C. Lee, K. K. Berggren, L. S. Levitov, and T. P. Orlando, Science **310**, 1653 (2005).
- [34] M. Sillanpää, T. Lehtinen, A. Paila, Y. Makhlin, and P. Hakonen, Phys. Rev. Lett. 96, 187002 (2006).
- [35] J. Stehlik, Y. Dovzhenko, J. R. Petta, J. R. Johansson, F. Nori, H. Lu, and A. C. Gossard, Phys. Rev. B 86, 121303(R) (2012).
- [36] F. Forster, G. Petersen, S. Manus, P. Hänggi, D. Schuh, W. Wegscheider, S. Kohler, and S. Ludwig, Phys. Rev. Lett. **112**, 116803 (2014).
- [37] M. Strass, P. Hänggi, and S. Kohler, Phys. Rev. Lett. 95, 130601 (2005).