# New Technology Assessment in Entrepreneurial Financing -Can Crowdfunding Predict Venture Capital Investments?

Jermain Kaminski, Christian Hopp, Tereza Tykvova<sup>‡</sup>

Draft, August 26, 2018

### Abstract

Recent years have seen an upsurge of novel sources of new venture financing through crowdfunding (CF). We draw on 54,943 successfully crowdfunded projects and 3,313 venture capital (VC) investments throughout the period 04/2012-06/2015 to investigate, on the aggregate level, how crowdfunding is related to a more traditional source of entrepreneurial finance, venture capital. Granger causality tests support the view that VC investments follow crowdfunding investments. Cointegration tests also suggest a long-run relationship between crowdfunding and VC investments, while impulse response functions (IRF) indicate a positive effect running from CF to VC within two to six months. Crowdfunding seems to help VC investors in assessing future trends rather than crowding them out of the market.

#### Keywords

Crowdfunding, venture capital, Granger causality, crowding out.

# Classification

G30, G24, O3

## 1 Introduction

"[T]his year, we've been slower to invest partially because in our analysis, there are years where there are lots of new ideas and big swings that are going for new industries. I feel like last year and maybe the year before were better years for big new ideas. This year, we haven't seen as many."<sup>1</sup>

Aileen Lee, Cowboy Ventures

Entrepreneurship is "always a voyage of exploration into the unknown, an attempt to discover new ways of doing things better than they have been done before" Hayek (1948, p. 101). The need for experimentation is deeply rooted in entrepreneurship. An environment which facilitates experimentation and tolerates failures is the mainstay of a prospering economic ecosystem that generates innovations (Kerr, Nanda, and Rhodes-Kropf, 2014).

Within such an environment, many new business ideas compete, but only a few single ventures will actually survive and bring their products to market. As future outcomes are distant und unpredictable, entrepreneurs and their financiers are plagued with uncertainty about whether or not a particular product will sell or a business model will turn out to be successful. Different types of financiers deal with these uncertainties in different ways. In crowdfunding, many small investors place bets on the potential

<sup>\*</sup>RWTH Aachen, Technology Entrepreneurship Group; MIT Media Lab, Macro Connections Group.

<sup>&</sup>lt;sup>†</sup>RWTH Aachen, Technology Entrepreneurship Group. <sup>‡</sup>Hohenheim University, Chair of Corporate Finance; Cen-

tre for European Economic Research (ZEW).

<sup>&</sup>lt;sup>1</sup>http://techcrunch.com/2015/09/28/early-stageinvestors-apply-the-brakes; accessed June 1st, 2016.

of a business idea. To receive venture capital (VC) funding business ideas undergo a profound selection process through a specialized investor. The aim of this paper is to investigate how crowdfunding relates to VC. More specifically, we seek to answer the question whether crowdfunding and VC are rather complements or substitutes.

Crowdfunding is a relatively new gateway for entrepreneurs to access capital for creative and novel ideas (Belleflamme, Lambert, and Schwienbacher, 2014; Cumming and Johan, 2016; Mollick, 2014; Schwienbacher and Larralde, 2012). It allows individuals and creative users to start experiments with new products and services (Von Hippel, 1986) within a wide range of capital supply. The amount can vary from a few dollars for a pottery project to \$20 million for a new smart watch. Average individual contributions are rather  $low^2$  and entrepreneurial ventures typically use crowdfunding in the very early, exploratory phase. The money is raised via online platforms, such as Kickstarter, which provide entrepreneurs with a direct interaction with potential end users. Through their feedback, end users provide evaluations of the business idea and may prove useful in reshaping and improving the product. The entrepreneurs not only attract potential customers and early-stage financiers on the crowdfunding platform, but also obtain higher visibility, for example through press coverage. Crowdfunding may help to aggregate market expectations about the likelihood of future events, trends and technologies. Mollick and Kuppuswamy (2014) suggest that crowdfunding appears to support traditional entrepreneurship. In fact, if the crowd provides expert-like assessment of future technology trends, than a positive long-run relationship between crowdfunding and VC investments may exist, in which VC investments follow crowdfunding investments at a time lag.

Crowdfunding processes may validate the feasibility and viability of new technologies. Crowdfunding not only reflects an investment into future products, i.e., needs that may not be satisfied in the current market, but also provides VC investors with a crowddriven proof of concept for certain technologies and markets. Just like bees may indicate the direction to a distant flower patch yielding nectar and pollen through a 'waggle dance' in their hive (Von Frisch, 1967), crowdfunding investors may fulfil a complementary role to VC investors, by providing them with information towards new products and product categories. Crowdfunding platforms may thus support products and ideas, which would otherwise not be pursued. The "wisdom of the crowd" may not only lead to more projects that search for VC financing, but also improve the quality of projects that are in the market. This is important as deal flow has been shown as a large concern for VC investors (Hochberg, Ljungqvist, and Lu, 2010), in particular in ho periods when "too much money chases too few deals" (Gompers and Lerner, 2000). Alternatively, we consider the opposite view, namely that crowdfunding and VC investors compete for deals in some segments of the market, where the availability of crowdfunding increases the supply of funds that compete for a limited number of projects. If this is the case, crowdfunding and VC investments will be substitutes and crowdfunding would crowd out VC investments.

Our research questions ask whether there is a longrun relationship between crowdfunding and VC investments on the aggregate and the industry levels, and whether crowdfunding and VC investments are linked, such that an increase in crowdfunding causes an increase (or decrease) in VC investments. To answer these questions, we use a dataset covering 54,943 crowdfunding investments that have successfully reached their funding goal and 3,313 VC investments in the US. Our analysis starts with the adoption of JOBS Act in April 2012, which fueled crowdfunding investments, and ends in June 2015. We test whether one time series Granger causes the other, and we employ a cointegration test to investigate whether there is a long-run relationship between crowdfunding and VC investments. The results suggest that crowdfunding Granger causes VC investments. We also find a long-term relationship between crowdfunding and VC investments; the time series are cointegrated. Successful crowdfunding campaigns lead to a subsequent increase in VC invest-

<sup>&</sup>lt;sup>2</sup>Mollick (2014) reports the average goal of 5,064 for all 2,317 funded projects on Kickstarter in the period from its inception in 2009 to July, 2012; the average contribution amounts to 20,563 in our sample.

ments. This holds in aggregate and especially for hardware and consumer electronics.

We perform a separate analysis for 'small' VC investments below \$500,000 (which are comparable to crowdfunding investments in their size) to investigate whether crowdfunding may potentially crowd out VC investments within this segment. We do not find evidence in support of a crowding-out effect. Our work helps to clarify the role that crowdfunding plays in financing entrepreneurial ventures. It contributes to several strands of the literature. We add to the emerging literature on crowdfunding (e.g. Agrawal, Catalini, and Goldfarb, 2015; Ahlers et al., 2015; Lehner, Grabmann, and Ennsgraber, 2015; Cumming and Johan, 2016; Mollick, 2013; Mollick and Kuppuswamy, 2014: Mollick and Nanda, 2015). To the best of our knowledge, no empirical analysis exists that focuses on the possible connection between crowdfunding and VC investments, though recent work addresses the link between business angels and VC investors (Berkovitch, Grinstein, and Israel, 2015; Chemmanur and Chen, 2014; Hellmann, Schure, and Vo, 2015; Hellmann and Thiele, 2015).

Our study extends previous analyses that suggest that crowdfunding is able to lead to and support traditional entrepreneurship (Mollick and Kuppuswamy, 2014). The (visible and oftentimes large scale) involvement of the online brand community may present a strong signal of a project viability and market validity, which, in turn, may influence the perception of other investors that have not invested yet. Our study seems to support the view that crowds are not 'mad' but rather 'wise' (Mollick and Nanda, 2015). As such, our work is linked to theoretical work focusing on equilibrium models that endogenize the size and structure of the seed/angel stage market to conceptually model the size of the VC market (e.g. Hellmann and Thiele, 2015). VC funded startups might jump on a bandwagon of new trends discovered on crowdfunding platforms and commercialize these ideas with more financial resources that enable to scale faster. Hence, the existence of crowdfunding encourages entrepreneurs to engage in more experimentation, which subsequently broadens the market for VC investments.

It is not only the quantity, but the early test for viability may also improve the quality of projects that compete in the marketplace. Crowdfunded entrepreneurs might generate spillovers and spur the birth and development of further companies in the same and other technology fields as successful crowdfunding campaigns can create interest in new projects and co-creations.

# 2 Related Literature and Research Question

#### 2.1 Entrepreneurship as Experimentation

In March 2014, when Facebook bought Oculus Rift – a company which raised money via Kickstarter –, Marc Zuckerberg stated: "One day, we believe this kind of immersive, augmented reality will become a part of daily life for billions of people. Virtual reality was once the dream of science fiction. But the internet was also once a dream, and so were computers and smartphones."<sup>3</sup>

At the origin of such radically new products or services, there are creative and innovative entrepreneurs, who, instead of being guided by what is in the present, arrange their affairs on the grounds of their visions for the future. An entrepreneur imagines a novel product or service that would excite customers and generate large market demand. "What he 'sees' is that, by assembling available resources in an innovative, hitherto undreamt of, fashion, and thus perhaps converting them into new, hitherto undreamt of products, he may be able (in the future) to sell output at prices which exceed the cost of that output to himself' (Kirzner, 2009, p. 150).

Yet, for novel firms and unproven technologies, tremendous uncertainty exists about whether the revenue model will work and whether the technology will be feasible. The probability that such endeavors will succeed is low, extremely skewed, and impossible to predict (Kerr et al., 2014a). In a Canadian sample, (Åstebro, 2003) finds that only 7-9% of entrepreneurs succeed in turning their inventions into marketable

<sup>&</sup>lt;sup>3</sup>https://www.facebook.com/zuck/posts/ 10101319050523971, accessed June 1st, 2016.

products. Of those few that do, 60% earn negative returns, while 8% reach returns higher than 1,400%. Related to this, Cochrane (2005), investigating the returns of VC investors, finds that they are, by and large, driven by a handful of very successful investments.

Experimentation with various business ideas is necessary to find these very successful investments and to separate the good from the bad opportunities. Recent literature (Kerr, Nanda, and Rhodes-Kropf, 2014; Manso, 2011; Nanda and Rhodes-Kropf, 2013) suggests that important factors (beyond financial capital) that drive entrepreneurial activity are a mindset of experimentation and a willingness to fail. To create radically novel products and services, entrepreneurs – who act in good faith on imagined new venture ideas – must have the chance to experiment with their ideas and not to be punished when they fail (Manso, 2011). Recent work strongly points towards the benefits of experimenting with diverse business ideas, which results in more ideas coming to fruition, and has a longer-lasting effect on subsequent novel activity (Kornish and Ulrich, 2011; Østergaard, Timmermans, and Kristinsson, 2011) and technological progress (Kerr, Nanda, and Rhodes-Kropf, 2014).

#### 2.2 Entrepreneurship as Experimentation

The availability of financial capital is recognized as having a significant impact on whether entrepreneurs are able to progress in the gestation stage of new venture creation, or whether they have to abandon their business idea (Holtz-Eakin, Joulfaian, and Rosen, 1994; Reynolds, 2011; Van Gelderen, Thurik, and Bosma, 2006). For VC investors, it is difficult to assess which technology or venture will succeed or which industry offers a high potential (Ewens and Rhodes-Kropf, 2015). In fact, strong variations exist in how skilled VCs are at assessing potential investments (Agrawal, Catalini, and Goldfarb, 2015)). In consequence, substantial residual uncertainty about venture viability exists. Kerr, Lerner, and Schoar (2014) argue that the highly skewed returns of VC investors are evidence in favor of high uncertainty and large prediction errors, such that even the more prominent VC investors cannot distinguish the next Steve Jobs from the next Adam Osborne. Not surprisingly then, Kerr, Lerner, and Schoar (2014) report low correlations between VC investors' assessments and levels of future success. VC investors passing on what later turns out to be extremely successful endeavors are not an exception. Kerr, Lerner, and Schoar (2014) describe the hesitations of VC investors to fund Airbnb because they could simply not understand (or imagine) that the business model could actually work.

When VC investors select in which companies and industries to invest, they consider different criteria. Kaplan and Strömberg (2004) distinguish between three categories: internal factors (such as management quality), external factors (such as market size and customer adoption) and difficulty of execution and implementation. While internal factors are subject to asymmetric information between the entrepreneur and the VC investor, external factors are subject to uncertainty, but information is not necessarily asymmetrically distributed because entrepreneurs may face the uncertainty as well. VC investors often reward stock options to founders that secure threshold number of customers who have purchased the product and reported positive feedback (Kaplan and Strömberg, 2004). This contingency supports the view that external factors, such as the expected market size and customer adoption, are important for VC investors. This is understandable, because they directly affect project revenues.

# 2.3 Technology Assessment and Crowdfunding

Crowdfunding offers multiple evaluations by thousands of potential backers, who, as end users of the product, might be well-positioned to judge the project's viability. Through their investments, individual backers express their interest in using the product and their belief in its successful development. Products are therefore not developed based on the perceptions and wishes of imaginary customers. Instead, they are developed if and only if real customers buy into their vision today. Prior research has found that aggregated group decisions tend to be more accurate than decisions by individuals in which only a single decision maker relies on his sole assessment (Budescu and Chen, 2014; Larrick, Mannes, and Soll, 2011). Not surprisingly, bandwagon effects have been reported (Mollick, 2013), where additional investors come on board when momentum is building up. A wider range of expertise makes evaluation more accurate, reduces information frictions, and, thus, provides greater efficiency in funding decisions. The crowd has been reported to be surprisingly rational in their decision making, despite the potential for herding and madness (Mollick and Nanda, 2015). Recent empirical evidence supports the view that the crowd makes accurate, expert-like assessments (Mollick and Nanda, 2015), and relies on signals (Ahlers et al., 2015; Mollick, 2013). Mollick and Kuppuswamy (2014) demonstrate a large success probability among projects funded via Kickstarter. Over 90% of funded projects remained ongoing ventures 1-4 years after their campaign.

By offering a direct market test, crowdfunding makes product demand more calculable. Not surprisingly, crowdfunding has been influential in areas such as gaming, internet-related technologies, wearable computing, and three-dimensional printing (Mollick and Nanda, 2015), which directly address end users. The visible and large scale involvement of the online brand community may present a strong signal of a project's viability and market validity, which in turn may influence the perception of other investors that have not invested yet (Agrawal, Catalini, and Goldfarb, 2015; Lehner, Grabmann, and Ennsgraber, 2015; Cumming and Johan, 2016). Also, successful entrepreneurs generate spillovers and spur the evolution of new technology fields, and this initiates the emergence and growth of further companies.

# 2.4 Crowdfunding and Venture Capital Financing

While information generation for the individual investor is expensive and cumbersome to obtain, observing several experiments and their reception by the market may be valuable and may help to update prior beliefs. While VC investors may be uncertain about the diffusion of new technologies, they may observe crowdfunding behavior and process information to make more informed investment choices. Successful experiments shift the probability predictions of uncertain technologies and may make a continuation or funding decision more likely. When VC investors observe that a certain new technology received widespread community support, they may interpret it as an indicator of the true venture viability and technological feasibility in this field. According to (p. 131 Zider, 1998), "One myth is that venture capitalists invest in good people and good ideas. The reality is that they invest in good industries." Crowdfunding campaigns can create interest in new projects and co-creations. Take for example the market for smart locks. While Lockitron raised some \$2 million directly from their customers, the Yves Behar start-up August raised the same amount from Cowboy Ventures (and syndicate partners) and entered the market a few months later. Both companies represent bets on a potential standard that might emerge and whether or not consumers will gravitate to one or another of the very different designs of the products. The VC investors placed their bet after witnessing the early success of the first mover, and scaled their venture faster.<sup>4</sup>

Above and beyond the crowd's assessment of emerging technologies and trends crowdfunding may also increase the number of entrepreneurial projects that will be pursued and thus increase the deal flow for VC investors. Consequently, crowdfunding may encourage entrepreneurs to pursue their experiments and simultaneously provide information on future markets trends (and potential market sizes).

Alternatively, crowdfunding could also compete with VC investors for funding and in supporting promising business ideas. As backers of projects know their needs and may also possess knowledgeable skills in the technical domain in which the project operates, they may be able to assist the entrepreneur in product development by creating an ecosystem that facilitates access to resources between various

<sup>&</sup>lt;sup>4</sup>http://www.hackthings.com/who-will-win-the-smart-lock-race-august-or-lockitron/, accessed June 1st, 2016.

stakeholders (Belleflamme, Lambert, and Schwienbacher, 2014; Frydrych et al., 2014). Crowdfunding may therefore provide a viable instrument to finance entrepreneurial experiments. In comparison with 'real-life' experimentation, in which the costs of failure and stigma might be high (Landier, 2005), the crowd may provide a low-cost alternative for experimentation (Mollick, 2014). Similarly, the crowd provides financial capital up-front and not conditional on reaching various milestones as it is common in other types of entrepreneurial financing (Tian, 2011; Tian and Wang, 2014). In fact, instead of relying on VC investors to provide value-adding advice, entrepreneurs might simply substitute formal capital with informal capital through the crowd. This might be relevant especially for smaller and earlier investments.

# 3 Data

We draw our sample from the crowdfunding platform Kickstarter and from the VC database CrunchBase. As we explain below, we believe that these two data sources are representative of crowdfunding and VC investment activity in US-based companies within the selected time window. We describe the VC segments, subsegments and categories in Table 1.

Kickstarter is a global crowdfunding platform, which has the mission to "help bring creative projects to life".<sup>5</sup> Kickstarter serves as an intermediary between potential funders and creators of projects, and does not claim any ownership over the projects. Individual funders (who are called backers) can contribute small amounts of money starting from a few dollars. For their contributions they are offered rewards, which vary depending on the amount the backer contributes; they can include things like cards, t-shirts, cups, or the possibility to spend a day with the project creator or to be one of the first that obtain the new product. Kickstarter operates on an All-or-Nothing basis, meaning that only when funding goals are reached the project creator will receive the pledged funds (Cumming, Leboeuf, and Schwienbacher, 2014). In addition, potential and actual project backers may participate in online discussions and exchange their opinions about the project with the creator and among each other. Creators of projects apply for funding in fifteen different areas ranging from culture to technology. When they post a project, they choose a deadline and a minimum funding goal. If the goal is not reached by the deadline, the project ends without any funds collected. We gather information on all projects based in the US that successfully reached their funding goal within the period from 04/2012 to 06/2015 on the Kickstarter platform. This was possible as the webpages of all projects are archived and accessible to the public. Our crowdfunding segment comprises 54,943 projects and a total funding volume of \$1.13 billion (see Table 2) pledged by a total of 14,450,179 backers. A median project raised \$5,206. The average pledge amount of \$20,563 is attributable to several major projects that raised more than \$50,000.

We employ Kickstarter for three main reasons. Firstly, Kickstarter is the world's largest online crowdfunding platform, having raised more than \$2 billion from its inception on April 28, 2009 to October 31, 2015. Secondly, Kickstarter has been described as being representative of projects seeking funding from the crowd (Mollick and Nanda, 2015; Mollick, 2014). Thirdly, Kickstarter campaigns are associated with a strong backer network and active online communication between (potential) end users.

We perform analyses on the aggregate level (our aggregate crowdfunding measure is based on all 15 categories available on Kickstarter) and, in addition, we focus separately on the following investment categories: hardware and consumer electronics (which we label hardware), media, arts and entertainment (media), and fashion, wellness and personal care (fashion).<sup>6</sup> We are able to assign 94.3% of all projects to one of these three categories.<sup>7</sup>

 $<sup>^{5} \</sup>rm https://www.kickstarter.com/charter/, accessed June 1st, 2016.$ 

 $<sup>^{6}</sup>$ Mollick (2014) defines seven basic themes based on the 15 Kickstarter categories: namely (i) art and craft, (ii) design, (iii) music, dance and theater, (iv) fashion, (v) film, video, and games, (vi) publishing, photography, comics, and journalism, and (vii) technology as the main categories. He does not mention the category of food.

<sup>&</sup>lt;sup>7</sup>The only Kickstarter category that we do not assign to one of the investment categories is food because it does not fit to any of our three investment categories. We also cannot

Variable	Description
Investment Segments	
cf_sum	Volume (\$) of Kickstarter crowdfunding investments.
vc_sum	Volume (\$) of CrunchBase venture capital investments (angel, seed, venture).
vc_angel_seed	Volume (\$) of venture capital investments attributable to angel investor and seed stage financing, denoted as "Angel" and "Seed" at CrunchBase.
$vc_{early_growth}$	Volume (\$) of venture capital investments attributable to venture (early stage and growth) financing, denoted as "Venture" at CrunchBase.
Investment Categories	
cf_hardware, vc_hardware	Volume (\$) of investments in the category hardware and consumer electronics (hardware).
cf_media, vc_media	Volume (\$) of investments in the category media, arts, entertainment (media).
cf_fashion, vc_fashion	Volume (\$) of investments in the category fashion, wellness, personal care (fashion).

Table 1: Investment segments, subsegments and categories.

Our second data source, CrunchBase, is a database which comprises data on VC investments, VC-backed companies, and VC investors in the US (Cumming, Walz, and Werth, 2016). Every registered member can make submissions to the database; however, all changes are subject to review by a moderator before being accepted. Analogously to the crowdfunding sample, we extract data for investments in US-based companies during the period spanning from 04/2012to 06/2015. The VC segment consists of 3,313 VC investments totaling 19.1 billion (see Table 2). We retrieved the sample on August 17, 2015 for Crunch-Base subsegments 'angel', 'seed', and 'venture'. Due to the very low number of observations in the angel subsegment, we merged the observations from the first two subsegments into one: angel\_seed. We label the second subsegment early\_growth, as it includes both these stages of VC financing. We trimmed the sample to comprise only the 99% percentile to avoid size distortions by extreme outliers. We are confident that CrunchBase is representative of the VC investment activity in US-based companies. Block and Sandner (2009), who focus on Internet start-ups between 2007 and 2009, report that CrunchBase quarterly time series correlate highly with the National Venture Capital Association (NVCA) quarterly time series (Pearson correlation coefficient of 0.67) and cover almost 97% of the volume reported by the NVCA.<sup>8</sup>

Within the CrunchBase we find a vast number of investments that do not correspond to similar categories in Kickstarter. We eliminate categories such as biotechnology, software, e-commerce and enterprise software development, clean technology and manufacturing, health care and life science, advertising, and semiconductors from the CrunchBase sample. The remaining categories represent a map with the three investment categories we defined for Kickstarter projects.

To assess the coverage within investment categories, we make a comparison between CrunchBase and other data sources. In the media category, for example, the volume of investments reported in CrunchBase amounts to \$10.8 billion (see Table 2), while the volume of investments reported by NVCA during 2012-2014 in the category media and entertainment amounts to \$11.0 billion (NVCA, 2015). Compared to other databases commonly used in

include it as a separate category because the time series yields several zero entries, which would make the empirical analysis too fragile.

<sup>&</sup>lt;sup>8</sup>We cannot use data from the NVCA for our purposes, because they do not provide monthly time series for investment categories.

VC research, such as Thomson or Venture Source, CrunchBase seems to have a better coverage of smaller investments. For example, within our sample period we find 670 investments in the hardware category in CrunchBase, with a median of \$1.7 million and a 25 percentile of \$0.3 million. In Venture Source, we find only 310 investments in the category electronics and hardware, with a median of \$4.5 million and a 25 percentile of \$1.3 million. In the media category, our sample has a median of \$1.5 million and a 25 percentile of 0.3 million, while the mean and 25 percentile investments in the categories (i) media and content and (ii) entertainment reported in Venture Source reach \$3.0 million and \$1.1 million respectively. We therefore believe CrunchBase to be representative of the VC investment universe and to have a wider coverage than competing databases. Similarly, Alexy et al. (2012) attest to the wide spectrum covered in CrunchBase, ranging from very small to very large companies, such as Google and Facebook.

Our analysis considers crowdfunding and VC investments in a timeframe starting with the JOBS Act enactment<sup>9</sup> in April 2012. Until the passage of the JOBS Act, the use of internet funding portals in private placements was extremely limited by law. The JOBS Act introduced several important changes in laws and regulations and crowdfunding volumes made a jump after the JOBS Act was enacted. According to our data, it was only in 2012 that the volume of investments through Kickstarter first exceeded \$10 million.

# 4 Methodology

We perform our analysis in four steps. We begin with correlations between crowdfunding and VC investment time series (for investment segments, subsegments, and categories). Second, we test for the order of integration of all our time series, which, subsequently, affects our choice of methods. We employ the augmented Dickey–Fuller

(ADF), Phillips–Perron (PP) and non-parametric Kwiatkowski-Phillips-Schmidt-Shin (KPSS) tests (Dickey and Fuller, 1979; Dickey and Fuller, 1981; Kwiatkowski et al., 1992; Phillips and Perron, 1988). Several authors argue that joint testing of both nulls can strengthen inferences made about the stationarity or non-stationarity of time series (e.g. Maddala and Kim, 1998).<sup>10</sup> Third, we focus on Granger causality between crowdfunding and VC investments. In fact, robust inferences following Granger (1969) are only possible with stationary time series. Granger and Newbold (1974) as well as Phillips (1986) point out that Granger causality tests of non-stationary or mixed-stationary time series might suggest a statistically significant relationship where there is none: i.e., a 'spurious regression'. As some of our time series are not stationary, we resort to the robust procedure for integrated or cointegrated time-series proposed by Toda and Yamamoto (1995), which we describe below. We complement these findings using a visualization through impulse response functions. Impulse response functions trace the response of current and future values of one endogenous variable to a one-unit increase of the exogenous variable (Cholesky decomposition).

Fourth, in order to detect common stochastic trends among the analyzed time series pairs, we perform the Johansen cointegration test (Johansen, 1988; Johansen and Juselius, 1990). We test for the order of cointegration among our tested pairs of time series for investment segments, subsegments, and categories. The Johansen cointegration test makes the assumption that two I(1) time series are cointegrated when their linear combination becomes an I(0) process (Engle and Granger, 1987). If two time series share a common trend, there will be Granger causality in one or more directions between them (Cuthbertson, Hall, and Taylor, 1992). Unlike Granger causality test, cointegration tests cannot establish the direction of causality, but identify cointegrating

<sup>&</sup>lt;sup>9</sup>The JOBS Act was signed by Barack Obama on April 5, 2012, and became public law immediately. http://thomas.loc.gov/cgi-bin/bdquery/z?d112:HR03606:@@@X, accessed June 1st, 2016.

<sup>&</sup>lt;sup>10</sup>The ADF and PP unit root tests test the null hypothesis that a time series  $Y_t$  is I(1), while the KPPS stationarity test is a complementary test for the null hypothesis that  $Y_t$  is I(0). ADF and PP tests can fail to reject the null hypothesis of a unit root for many economic time series (e.g., Davidson and MacKinnon (2004)).

		Table 2: Descri	ptive statisti	cs at project le	vel.		
Variable	Count	Volume(\$)	Mean(\$)	Std. dev. $(\$)$	25% (\$)	50% (\$)	75% (\$)
Investment Segment							
cf_sum	54,943	$1,\!129,\!797,\!195$	20,563	$157,\!455$	2,120	5,206	12,750
vc_sum	3,313	19,080,899,413	5,759,402	$10,\!485,\!333$	300,000	$1,\!550,\!000$	6,000,000
vc_angel_seed	1,735	$1,\!482,\!544,\!313$	$854,\!492$	1,043,659	100,000	500,000	$1,\!300,\!000$
$vc_{early_growth}$	1,578	17,598,355,100	11,152,316	$13,\!195,\!885$	3,000,000	$6,\!450,\!000$	14,000,000
Investment Category							
cf_hardware	5,635	381,439,823	67,691	394,824	3,865	14,374	47,942
vc_hardware	670	4,041,163,781	6,031,588	$10,\!258,\!284$	300,000	1,737,500	6,500,000
cf_media	$44,\!125$	$653,\!974,\!351$	14,821	$101,\!534$	2,025	4,710	10,460
vc_media	1,960	10,762,930,264	$5,\!491,\!291$	$10,\!218,\!517$	323,750	1,500,000	5,500,000
cf_fashion	2,062	$41,\!994,\!805$	20,366	$53,\!100$	$2,\!494$	$6,\!679$	19,060
vc_fashion	503	$3,\!646,\!393,\!650$	$7,\!249,\!292$	$12,\!285,\!636$	500,000	2,000,000	9,000,000

Table 2: Descriptive statistics at project level

VARs, i.e., long-run equilibrium relationships.

#### 4.1 Granger Causality

Wiener (1956, p. 127) introduced the notion that "for two simultaneously measured signals, if we can predict the first signal better by using the past information from the second one than by using the information without it, then we call the second signal causal to the first one". Granger (1969) followed this idea of causality in the context of linear autoregressive models of stochastic processes. A bivariate linear autoregressive model of two stationary time series  $X_t$ and  $Y_t$  with zero means can be written as following vector autoregressions (Granger, 1969):

$$X_{t} = a_{1} + \sum_{j=1}^{m} \beta_{j} X_{t-j} + \sum_{j=1}^{m} \gamma_{j} Y_{t-j} + \epsilon_{1t} \qquad (1)$$

$$Y_{t} = a_{2} + \sum_{j=1}^{m} \delta_{j} X_{t-j} + \sum_{j=1}^{m} \varphi_{j} Y_{t-j} + \epsilon_{2t} \qquad (2)$$

where *m* is the maximum number of lagged observations included (the model order), matrices  $\beta$ ,  $\gamma$ ,  $\delta \varphi$  contain the coefficients of the model (contributions

of each lagged observation to the predicted values of  $X_t$  and  $Y_t$ ), and  $\epsilon_{1t}$  and  $\epsilon_{2t}$  are uncorrelated whitenoise series with mean-zero sequence. If the variance of  $\epsilon_{1t}$  (or  $\epsilon_{2t}$ ) is reduced by the inclusion of lags of  $Y_t$  (or  $X_t$ ), then  $Y_t$  (or  $X_t$ ) Granger causes  $X_t$  (or  $Y_t$ ).<sup>11</sup> This implies that  $Y_t$  is causing  $X_t$ , provided the coefficients in  $\gamma_j$  are not zero. The interdependence can be tested by performing an *F*-test of the null hypothesis that  $\gamma_j = 0$ , given assumptions of covariance stationarity on  $X_t$  and  $Y_t$  (Geweke, 1982). Similarly  $X_t$  is causing  $Y_t$ , if the coefficients in  $\delta_j$  are  $\neq 0$ . If both of these events occur, there is said to be a 'feedback' between  $X_t$  and  $Y_t$ .

Yet Granger causality is highly dependent on the order of integration and the estimation of the VAR when its variables are integrated. Granger (1969) assumes that only stationary time series are involved.

<sup>&</sup>lt;sup>11</sup>Granger (1969) formalizes his theory of causality under the condition of two main axioms: (1) Causes precede their effects in time and (2) a time series  $X_t$  causes a time series  $Y_t$ , if the prediction of the future of the time series  $Y_t$  can be improved using the combined past values of  $X_t$  and  $Y_t$  rather than using information from the past of  $Y_t$  alone. Formally,  $Y_t$ is (Granger) causing  $X_t (Y \Rightarrow X)$ , when  $\sigma^2(X \mid U) > \sigma^2(X \mid U)$  $\overline{U-Y}$ ) where  $\sigma^2(X \mid U)$  is the prediction error in the case where all information from the past is used and  $\sigma^2(X \mid \overline{U-Y})$ is the prediction error corresponding to the situation when  $Y_t$ was excluded from the information set.

As our results indicate ambiguity as to the order of integration and cointegration properties, we follow the procedures suggested in Toda and Yamamoto (1995).

# 4.2 Toda- and Yamamoto-based Granger causality

Toda and Yamamoto (1995) propose a simple but robust procedure irrespective of the system's integration or cointegration properties. This procedure requires the estimation of an augmented VAR which guarantees the asymptotic distribution of the Wald statistic (an asymptotic  $\chi^2$ -distribution), since the testing procedure is robust to the integration and cointegration properties of the process (Dolado and Lütkepohl, 1996). The Toda and Yamamoto (1995) test is a modified Wald (MWald) test for linear restrictions on some parameters of an augmented  $VAR(m + d_{max})$  in levels, where m is the selected lag order and  $d_{max}$  is the highest order of integration suspected in the system (in our case at most 1). A bivariate vector autoregressive model without deterministic terms can be formalized as

$$X_{t} = a_{1} + \sum_{j=1}^{m} \beta_{j} X_{t-j} + \sum_{j=m+1}^{m+d_{max}} \beta_{j} X_{t-j} + \sum_{j=1}^{m} \gamma_{j} Y_{t-j} + \sum_{j=m+1}^{m+d_{max}} \gamma_{j} Y_{t-j} + \epsilon_{1t} \quad (3)$$

$$Y_{t} = a_{2} + \sum_{j=1}^{m} \delta_{j} Y_{t-j} + \sum_{j=m+1}^{m+d_{max}} \delta_{j} Y_{t-j} + \sum_{j=1}^{m} \varphi_{j} X_{t-j} + \sum_{j=m+1}^{m+d_{max}} \varphi_{j} X_{t-j} + \epsilon_{2t}$$
(4)

where  $\beta, \gamma, \delta \varphi$  are the parameters of the model,  $\epsilon_{1t}$  and  $\epsilon_{2t}$  are error terms and assumed to be white noise with zero mean, constant variance and no autocorrelation. In the first equation, the null hypothesis of non-causality from  $Y_t$  to  $X_t$  can be expressed as  $H_0 = \gamma_j = 0, \forall i = 1, 2, ..m$ . Thus, causality implies  $\gamma_j \neq 0$ . To conduct the Toda and Yamamoto Granger causality test, we employ three sequential procedures:

- 1. We determine the maximum order of integration  $d_{max}$  for each pair of our variables. For all VAR models, we conclude that  $d_{max} = 1$ .
- 2. We ensure the fit of our model through an appropriate lag length selection m, allowing for a drift and trend in each series. We determine the optimal lag order to ascertain that the VAR is well-specified by, first, minimizing one of the common information criteria Akaike information criterion (AIC), Bayesian information criterion (BIC) or Schwartz information criterion (SIC) and Final Prediction Error (FPE), and, second, taking care of the remaining serial correlation in the residuals through a Ljung and Box (1978) portmanteau test (asymptotic). Subsequently, we check on the inverse roots of AR characteristics of polynomials for dynamic stability.
- 3. To test for the robustness of our estimator (measurement with the optimum lag length (m) we test with m+1 and m-1 to check if the causality among different lags is volatile or whether it follows a smooth transition.

# 5 Results

### 5.1 Time Series Correlation

Figure 1 shows the development of our time series. The upper left graph depicts the development of the monthly volume of aggregate VC investments and crowdfunding during the sample period. The two time series are positively correlated (Pearson  $\rho$  = 0.431 and the correlation is highly statistically significant p = 0.006. The remaining graphs show monthly volumes of VC investments and crowdfunding in our three investment categories. The upper right graph visualizes the monthly volumes in the hardware category for 670 VC investments that sum to \$4.0 billion and for 5,635 successful Kickstarter campaigns that raised \$381.4 million (see Table 1). The correlation between the two time series is again positive and highly statistically significant ( $\rho = 0.553$ ,

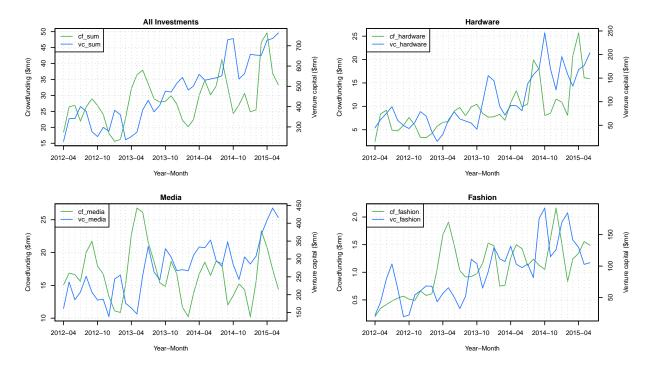


Figure 1: Time series of monthly volumes of crowdfunding and venture capital investments.

p=0.001). The lower left graph depicts monthly investment volumes in the largest investment category, media. There are in sum 1,960 VC investments totaling \$10.8 billion, while 44,125 Kickstarter campaigns raised \$654.0 million. The times series are not correlated. Lastly, the lower right graph depicts the time series for fashion. Over the course of the analysis horizon, we count 503 VC investments totaling \$3.6 billion, while at the same time, 2,062 Kickstarter campaigns raised a total of \$42.0 million. The correlation between the two time series is positive and statistically significant ( $\rho=0.357$ , p=0.019).

#### 5.2 Order of Integration

Considering a 5% significance level, we find all time series in the aggregate and within the categories to be integrated of first order (as evidenced by the ADF test). The PP and KPSS tests indicate that some time series (cf\_sum, cf\_hardware, cf\_media, vc\_media and vc\_fashion) may be integrated I(0) when taking a drift and a trend process into account. The time series vc\_sum, vc\_hardware and cf\_fashion are the only time series that are conclusively first difference stationary I(1). Taken together, our results (not depicted, but available upon request) lack convincing evidence to decisively reject the possibility of no unit root, neither for crowdfunding nor for VC. Our time series are either weakly stationary at level or integrated at first order I(1).

#### 5.3 Granger Causality (Toda and Yamamoto, 1995)

In Table 3 we report the  $\chi^2$ -test statistics and *p*-values obtained from the Toda-Yamamoto-based Granger causality MWald tests (against the null hypothesis of no Granger causality). The results indicate that there is a strong Granger causality running from *cf\_sum* to *vc\_sum* ( $\chi^2$ =13.1, *p*=0.023). This

Pair	Lag	$\chi^2$	p-value	Granger causality
Investment Segments				
cf_sum→vc_sum vc_sum→cf_sum	5 5	$\begin{array}{c} 13.1 \\ 1.6 \end{array}$	$0.023^{**}$ 0.910	Unidirectional causality $cf_sum \rightarrow vc_sum$
$cf\_sum \rightarrow vc\_angel\_seed$ $vc\_angel\_seed \rightarrow cf\_sum$	$\frac{4}{4}$	$\begin{array}{c} 15.0 \\ 4.7 \end{array}$	0.005 *** 0.320	Unidirectional causality $cf_sum \rightarrow vc_angel_seed$
$cf\_sum \rightarrow vc\_early\_growth \\ vc\_early\_growth \rightarrow cf\_sum$	5 5	$\begin{array}{c} 13.4 \\ 1.4 \end{array}$	0.020 ** 0.920	Unidirectional causality $cf_sum \rightarrow vc_early_growth$
Investment Categories				
$cf\_hardware \rightarrow vc\_hardware \\ vc\_hardware \rightarrow cf\_hardware$	$\frac{4}{4}$	$11.2 \\ 1.7$	$0.025^{**}$ 0.780	Unidirectional causality $cf_hardware \rightarrow vc_hardware$
cf_media→vc_media vc_media→cf_media	5 5	$4.9 \\ 2.5$	$0.420 \\ 0.770$	No causality
cf_fashion $\rightarrow$ vc_fashion vc_fashion $\rightarrow$ cf_fashion	5 5	$\begin{array}{c} 2.5\\ 5.4\end{array}$	$\begin{array}{c} 0.770\\ 0.360\end{array}$	No causality

Table 3: Toda and Yamamoto (1995) modified Wald (MWald) test for Granger causality.

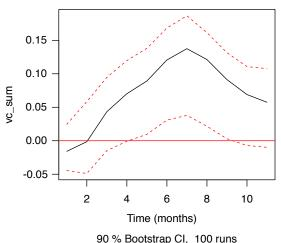
\*\*\* p < 0.01, \*\* p < 0.05, \* p < 0.1 significance level.  $\chi^2$  and *p*-value are MWald test results. Tested with constant and trend at maxlag = 6. Optimal lags are based on VAR estimations (AIC, BIC/SIC, FPE), Ljung and Box (1978) portmanteau test (asymptotic) and inverse roots of AR characteristics of polynomials for dynamic stability.

causality is unidirectional, as we cannot reject the hypothesis of non-causality from  $vc\_sum$  to  $cf\_sum$   $(\chi^2=1.6, p=0.910)$ .<sup>12</sup> We also find a strong unidirectional causality in both VC subsegments, i.e. from  $cf\_sum$  to  $vc\_angel\_seed$   $(\chi^2=15.0, p=0.005)$  and from cf\\_sum to vc\\_early\\_growth ( $\chi^2=13.4, p=0.020$ ). We find a similar result for the investment category hardware as the null hypothesis of non-causality running from  $cf\_hardware$  to  $vc\_hardware$  is also rejected  $(\chi^2=11.2, p=0.025)$ , but the non-causality in the other direction cannot be rejected. Our findings indicate no causality for the media and fashion investment categories. Altogether, the total of crowdfunding in the

hardware category, Granger causes respective VC investments.

In order to investigate the dynamic effects of changes in crowdfunding on VC investments, we further apply an impulse response analysis (IRF). In Figure 2, we consider the effects of a 1% shock of cf\_sum (positive deviation from the steady state) on vc\_sum, and in Figure 3 we look at the effects of a 1%shock of cf\_hardware on vc\_hardware. For each figure, the black line indicates the point estimate and red dashed lines indicate the two-sided 90% confidence interval. A 1% increase in total crowdfunding investments effects a cumulative 4% increase in total VC investments at lag (month) 4 and a cumulative 10% increase at lag 6, respectively. There is a positive effect on vc\_sum from lag 2 until lag 7 (with a total increase of 14 basis points). Similarly, vc\_hardware responds positively to a 1% increase in cf\_hardware.

<sup>&</sup>lt;sup>12</sup>Additional analyses show that the p-values seem to be a little lower around the optimal lag order of 5. For example, from cf\_sum to vc\_sum, we obtain for lag 4: p=0.11, for lag 5: p=0.02, and for lag 6: p=0.13, while vc\_sum significantly rejects the null hypothesis. This is indicative of a rather robust model, whereas a less robust model would be expected to show less symmetric fluctuations of p-values for m-1 and m+1.



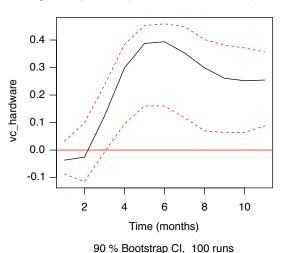


Figure 2: Cumulative impulse response functions of vc\_sum to a 1% log-increase in cf\_sum. Dashed lines indicate the 90% bootstrapped confidence interval. Cholesky decomposition for a 2-variable VAR with optimal number of lags chosen with FPE.

Here, we observe a persistent positive effect on vc\_hardware until lag 6 and a total cumulative increase of 40 basis points. Overall, the impulse response analysis shows a positive effect of crowdfunding investments on VC investments at a lag between 4 and 6. This result resonates well with the outcomes from the Toda-Yamamoto-Granger causality analyses.

#### 5.4Cointegration

Under the assumption that our time series are I(1)and integrated of the same order, the bivariate Johansen cointegration trace and max eigenvalue test indicate (at a 1% and 5% level) that there are cointegration relationships among our analyzed time series pairs (Table 4). For cf\_sum and vc\_sum, we can reject the null hypothesis that there is no cointegration vector (r=0) among the two time series. Similarly, we find at least one cointegration vector for cf\_hardware and vc\_hardware. For the media and fashion invest-

Figure 3: Cumulative impulse response functions of vc\_hardware to a 1% log-increase in cf\_hardware. Dashed lines indicate the 90% bootstrapped confidence interval. Cholesky decomposition for a 2variable VAR with optimal number of lags chosen with FPE.

ment categories, we find no cointegration vectors.<sup>13</sup>

In sum, the cointegration results support the robustness of the found causality. The Granger causality finds causality where the cointegration test finds cointegration. As we can also reject the null of noncausality in a cointegrated model, we are confident about both results.

#### 5.5**Crowding Out**

We have extensively elaborated on the positive link between crowdfunding and VC investments. Yet, entrepreneurs could also simply substitute formal cap-

Orthogonal Impulse Response from cf\_sum (cumulative)

Orthogonal Impulse Response from cf\_hardware (cumulative)

 $<sup>^{13}</sup>$ These results were confirmed using the bounds testing approach developed by Pesaran, Shin, and Smith (2001), which is based on the OLS (ordinary least squares) estimation of an ARDL (Autoregressive Distributed Lag) equation. The model in the sense of Pesaran, Shin, and Smith (2001) is not only capable to work with both I(0) and I(1) variables (as found in the PP and KPSS test) but also more stable towards small sample sizes (Pesaran, Shin, and Smith, 2001).

Pair	Lag	$\operatorname{CIV}$	Eigenvalue	Trace	Max eigenval.	Conclusion
Investment Segments						
cf_sum, vc_sum	5	r=0 $r\leq 1$	$0.481 \\ 0.335$	36.131*** 13.846 **	22.284** 13.846 **	At least one coint. vector.
cf_sum, vc_angel_seed	4	r=0 $r\leq 1$	$0.554 \\ 0.122$	32.815 *** 4.556	28.259 *** 4.556	One coint. vector.
cf_sum, vc_early_growth	5	r=0 $r\leq 1$	$0.480 \\ 0.347$	36.699 *** 14.492 **	22.207 ** 14.492 **	At least one coint. vector.
Investment Categories						
cf_hardware, vc_hardware	4	r=0 $r\leq 1$	$0.411 \\ 0.306$	31.336 *** 12.799 **	18.537 * 12.799 **	At least one coint. vector.
cf_media, vc_media	5	r=0 $r\leq 1$	$0.373 \\ 0.200$	23.453 * 7.569	$15.885 \\ 7.569$	No coint. vector.
cf_fashion, vc_fashion	5	r=0 $r\leq 1$	$0.181 \\ 0.177$	$13.422 \\ 6.620$	6.802 6.620	No coint. vector.

Table 4.	Dirminto	Labaran	cointornation	toat
Table 4:	Divariate	Jonansen	cointegration	test.

\*\*\* p < 0.01, \*\* p < 0.05, \* p < 0.1 significance level.  $\chi^2$  and p-value are MWald test results. Tested with constant and trend at maxlag = 6. The respective null hypothesis is denoted as r = 0 ("None") and  $r \leq 1$  ("At least one") cointegration vector(s). The respective null hypothesis is denoted by r = 0 and  $r \leq 1$ , where r = 0 denotes at least one cointegration vector. Optimal lags are based on VAR estimations (AIC, BIC/SIC, FPE), Ljung and Box (1978) portmanteau test (asymptotic) and inverse roots of AR characteristics of polynomials for dynamic stability. Trace and Max eigenvalue are the Johansen test statistics. Critical values from Osterwald-Lenum (1992). Critical values for r = 0 at 5% are 25.32 (Trace) and 18.96 (Max eigenvalue) and 12.25 (Trace, Max eigenvalue) for r = 1.

ital with informal capital through the crowd. This should be relevant especially for smaller and earlier investments.

In the main analysis, we separate the investments following the CrunchBase definition of angel and seed investments (which we subsequently combine into one subsegment which is sought to include the smaller and earlier investments) and early stage and growth stage investments. Granger causality test revealed a unidirectional causality from crowdfunding to VC investments for angel and seed investments.

We additionally investigate whether crowding-out effect exists when projects involve smaller amounts of financing using an alternative segmentation based on investment volume. To this aim, we focus on 'small' VC investments below \$500,000. When investigating the relation between (all) crowdfunding investments and 'small' VC investments, we again do not find any evidence that crowdfunding would crowd out VC investments. We do not detect any significant correlation between the time series. More interestingly, we again document Granger causality from crowdfunding to 'small' VC investments ( $\chi^2$ =11.8, p=0.038).

# 6 Discussion

Our understanding of individual factors enabling and hindering entrepreneurship is steadily increasing. In their interviews, Blanchflower and Oswald (1998) provide evidence that inadequate financing is often cited as one of the primary reasons for not becoming self-employed. Over the past years, crowdfunding platforms, such as Kickstarter, have offered financing to several groundbreaking technologies. Pebble, Oculus VR, and Trace have not only garnered media attention, but also attracted seven-digit funding. As Boudreau and Lakhani (2013) note, "crowds expand the capabilities of companies; they should be viewed as another tool for organizational problem solving." Ultimately, successful crowdfunding implies market creation for products whose needs have not been satisfied yet. Essentially, crowdfunding pledges reflect the "wisdom of the crowd" in "screening new venture offerings and voting with their individual investment pledges for the best ones" (Bruton et al., 2015). As such, the crowd can also enable VC investors to "nowcast" (Choi and Varian, 2012) new products and markets regarding their proof of concept and potential. Thus, crowdfunding is not only about collecting money from the crowd, but also about crowdsourcing information on needs and demands in the market, as well as, in consequence, new market creation (Kim and Mauborgne, 2014).

Our results suggest that the crowdfunding volume and the VC investment volume and are strongly correlated, and we document a strong cointegration between the two time series. Moreover, we conclude that an increase in crowdfunding investments Granger causes subsequent VC investments. We corroborate our findings using two VC subsegments: the seed/angel and early/growth stage investments. Here we find a similar and robust pattern: crowdfunding Granger causes VC investments in both segments. Our findings are consistent with the view that successful crowdfunding campaigns help new technologies get attention from other investors. The visible and often large-scale involvement of the online brand community may present a strong signal of a technology viability and market validity, which, in turn, may influence the perception of other investors that have not invested yet. Our study supports the view that crowd is not 'mad' but 'wise' (Mollick and Nanda, 2015)).

This process may validate the authenticity of a firm and its technology, and may reduce uncertainty as to the feasibility and viability of new technologies on the part of external (later stage) financiers, such as VC investors. Our findings are also in line with the picture of crowdfunding as a faster and more flexible investment vehicle than VC investments. The exploratory phase may be too risky for these investors and previous works suggest that entrepreneurs usually rely on other sources of capital (e.g. Robb and Robinson, 2014). Crowdfunding may rapidly adapt to changing economic conditions and to common wide shocks because the fundraising and the decision processes are less complex compared to VC funding (Kaplan and Strömberg, 2004; Mollick, 2013). The Kickstarter platform has the appealing feature that it combines several sectors (which we summarized into three main investment categories) that are characterized by varying degrees of tangibility and may differ in the longevity of trends involved. Here, interestingly, our results suggest that the Granger causality and cointegration are only present in the hardware category. VC investors tend to invest in the hardware category when it received crowdfunding previously. In areas, such as gaming, internet-related technologies, wearable computing, and three-dimensional printing the crowd appears to be a more reliable predictor (Mollick and Nanda, 2015). Here, VC investors can move from screening to impacting the organizational development, the hiring of key personnel, and the crafting of human resource policies (Hellmann and Puri, 2002). In industries were market potentials are higher and processes scalable, VCs may have more margin to maneuver, which is important given the reported inadequacy of commercialization and team building approaches in crowdfunding (Mollick and Kuppuswamy, 2014).

In the media category, we find a significant correlation, but we do not find evidence for Granger causality and cointegration. We do not find any statistically significant relationship in the fashion category. While the crowd might provide an accurate assessment of trends in industries that involve hardware and technology, it seems to be less likely to provide long-lasting information on industries prone to shortlived trends and fads, such as fashion and media. Investment in these segments may less scalable than hardware and technology investments. As such, there might be limited ways in which the VC investors can help in professionalizing the firm. We also test for an alternative explanation reasoning that if the crowd democratizes access to capital it may adversely affect the investment opportunities for VC investors form smaller and earlier investments, but we do not find any evidence that would support the crowdingout argument. In sum, there is no downturn in VC investments when crowd contributions rise. Rather, the crowd and the VC investors seen to be synergistic and complementary members of the same ecosystem.

# 7 Conclusion

Although crowdfunding may be an important predictor of VC investment activity, we know surprisingly little about how the opportunity for entrepreneurial experimentation through crowdfunding affects the demand for VC investments, and the amount that VC investors eventually provide. If the quality and number of entrepreneurs vary across time, then so does the opportunity for VC investors to fund investments. We draw a picture of a nuanced financing eco-system in which entrepreneurial cycles and investment cycles are intertwined. Our results suggest that experimentation supported by the crowd can be an important channel through which VC investors obtain access to new technologies and trends. VC-funded startups might jump on a bandwagon of new trends discovered on crowdfunding platforms and commercialize these ideas with more financial resources that make it possible to scale faster. Where the crowd provides signals through aggregated investments, the VC market responds with a lag of four to eight months with proportionally higher investments.

Acknowledgements We like to thank Oleksandr Zastupailo for his support in the data collection and also wish to express a sincere thank you to César A. Hidalgo, Cristian Figueroa Jara, Yves-Alexandre de Montjoye and Dominik Hartmann who provided valuable feedback on earlier versions of this manuscript.

# References

Agrawal, Ajay, Christian Catalini, and Avi Goldfarb (2015). "Crowdfunding: Geography, Social Networks, and the Timing of Investment Decisions". In: Journal of Economics and Management Strategy 24.2, pp. 253–274.

- Ahlers, Gerrit KC et al. (2015). "Signaling in equity crowdfunding". In: *Entrepreneurship Theory and Practice* 39.4, pp. 955–980.
- Alexy, Oliver T et al. (2012). "Social capital of venture capitalists and start-up funding". In: Small Business Economics 39.4, pp. 835–851.
- Åstebro, Thomas (2003). "The Return to Independent Invention: Evidence of Unrealistic Optimism, Risk Seeking or Skewness Loving?\*". In: *The Economic Journal* 113.484, pp. 226–239.
- Belleflamme, Paul, Thomas Lambert, and Armin Schwienbacher (2014). "Crowdfunding: Tapping the right crowd". In: Journal of Business Venturing 29.5, pp. 585–609.
- Berkovitch, Elazar, Yaniv Grinstein, and Ronen Israel (2015). "Entrepreneur Heterogeneity and New Venture Financing". In: Available at SSRN 2555205.
- Blanchflower, David and Andrew J Oswald (1998). "What makes an entrepreneur? Evidence on inheritance and capital constraints". In: *Journal of Labor Economics* 16.1, pp. 26–60.
- Block, Joern and Philipp Sandner (2009). "What is the effect of the financial crisis on venture capital financing? Empirical evidence from US Internet start-ups". In: *Venture Capital* 11.4, pp. 295–309.
- Boudreau, Kevin J and Karim R Lakhani (2013). "Using the crowd as an innovation partner". In: *Harvard business review* 91.4, pp. 60–69.
- Bruton, Garry et al. (2015). "New Financial Alternatives in Seeding Entrepreneurship: Microfinance, Crowdfunding, and Peer-to-Peer Innovations". In: *Entrepreneurship Theory and Practice* 39.1, pp. 9– 26.
- Budescu, David V and Eva Chen (2014). "Identifying expertise to extract the wisdom of crowds". In: *Management Science* 61.2, pp. 267–280.
- Chemmanur, Thomas J and Zhaohui Chen (2014). "Venture capitalists versus angels: The dynamics of private firm financing contracts". In: *Review of Corporate Finance Studies* 3.1-2, pp. 39–86.
- Choi, Hyunyoung and Hal Varian (2012). "Predicting the present with Google Trends". In: *Economic Record* 88.s1, pp. 2–9.

- Cochrane, John H (2005). "The risk and return of venture capital". In: *Journal of Financial Eco*nomics 75.1, pp. 3–52.
- Cumming, Douglas J and Sofia Johan (2016). "Entrepreneurial Finance: Managerial and Policy Implications". In: ed. by Na Dai and Donald Siegel. The World Scientific Publishers. Chap. Crowdfunding and Entrepreneurial Internationalization. Forthcoming.
- Cumming, Douglas J, Gaël Leboeuf, and Armin Schwienbacher (2014). "Crowdfunding models: Keep-it-all vs. all-or-nothing". In: *Paris December* 2014 finance meeting EUROFIDAI-AFFI paper.
- Cumming, Douglas J, Uwe Walz, and Jochen Christian Werth (2016). "Entrepreneurial Spawning: Experience, Education, and Exit". In: *Financial Review, Forthcoming (2016).*
- Cuthbertson, Keith, Stephen G Hall, and Mark P Taylor (1992). *Applied econometric techniques*. Vol. 274. New York: Harvester Wheatsheaf.
- Davidson, Russell and James G MacKinnon (2004). Econometric theory and methods. Vol. 5. New York: Oxford University Press.
- Dickey, David A and Wayne A Fuller (1979). "Distribution of the estimators for autoregressive time series with a unit root". In: *Journal of the Ameri*can Statistical Association 74.366, pp. 427–431.
- (1981). "Likelihood ratio statistics for autoregressive time series with a unit root". In: *Econometrica*, pp. 1057–1072.
- Dolado, Juan J and Helmut Lütkepohl (1996). "Making Wald tests work for cointegrated VAR systems". In: *Econometric Reviews* 15.4, pp. 369–386.
- Engle, Robert F and Clive WJ Granger (1987). "Cointegration and error correction: representation, estimation, and testing". In: *Econometrica*, pp. 251– 276.
- Ewens, Michael and Matthew Rhodes-Kropf (2015). "Is a VC Partnership Greater than the Sum of its Partners?" In: *The Journal of Finance* 70.3, pp. 1081–1113.
- Frydrych, Denis et al. (2014). "Exploring entrepreneurial legitimacy in reward-based crowdfunding". In: Venture Capital 16.3, pp. 247–269.
- Geweke, John (1982). "Measurement of linear dependence and feedback between multiple time series".

In: Journal of the American Statistical Association 77.378, pp. 304–313.

- Gompers, Paul and Josh Lerner (2000). "Money chasing deals? The impact of fund inflows on private equity valuation". In: *Journal of financial economics* 55.2, pp. 281–325.
- Granger, Clive WJ (1969). "Investigating causal relations by econometric models and cross-spectral methods". In: *Econometrica: Journal of the Econometric Society*, pp. 424–438.
- Granger, Clive WJ and Paul Newbold (1974). "Spurious regressions in econometrics". In: Journal of Econometrics 2.2, pp. 111–120.
- Hayek, Friedrich August (1948). *Individualism and economic order*. Chicago: University of Chicago Press.
- Hellmann, Thomas and Manju Puri (2002). "Venture capital and the professionalization of start-up firms: Empirical evidence". In: *The Journal of Finance* 57.1, pp. 169–197.
- Hellmann, Thomas and Veikko Thiele (2015). "Friends or foes? The interrelationship between angel and venture capital markets". In: Journal of Financial Economics 115.3, pp. 639–653.
- Hellmann, Thomas F, Paul H Schure, and Dan H Vo (2015). "Angels and Venture Capitalists: Substitutes or Complements?" In: Available at SSRN 2602739.
- Hochberg, Yael V, Alexander Ljungqvist, and Yang Lu (2010). "Networking as a barrier to entry and the competitive supply of venture capital". In: *The Journal of Finance* 65.3, pp. 829–859.
- Holtz-Eakin, Douglas, David Joulfaian, and Harvey S Rosen (1994). "Sticking it out: Entrepreneurial survival and liquidity constraints". In: *Journal of Political Economy* 102.1, pp. 53–75.
- Johansen, Søren (1988). "Statistical analysis of cointegration vectors". In: Journal of Economic Dynamics and Control 12.2, pp. 231–254.
- Johansen, Soren and Katarina Juselius (1990). "Maximum likelihood estimation and inference on cointegration with applications to the demand for money". In: Oxford Bulletin of Economics and Statistics 52.2, pp. 169–210.
- Kaplan, Steven N and Per ER Strömberg (2004). "Characteristics, contracts, and actions: Evidence

from venture capitalist analyses". In: *The Journal* of *Finance* 59.5, pp. 2177–2210.

- Kerr, William R, Josh Lerner, and Antoinette Schoar (2014). "The consequences of entrepreneurial finance: Evidence from angel financings". In: *Review* of Financial Studies 27.1, pp. 20–55.
- Kerr, William R, Ramana Nanda, and Matthew Rhodes-Kropf (2014). "Entrepreneurship as experimentation". In: Journal of Economic Perspectives 28.3, pp. 25–48.
- Kim, Chan W and Renée Mauborgne (2014). Blue Ocean Strategy, Expanded Edition: How to Create Uncontested Market Space and Make the Competition Irrelevant. Harvard Business Review Press.
- Kirzner, Israel M (2009). "The alert and creative entrepreneur: a clarification". In: *Small Business Economics* 32.2, pp. 145–152.
- Kornish, Laura J and Karl T Ulrich (2011). "Opportunity spaces in innovation: Empirical analysis of large samples of ideas". In: *Management Science* 57.1, pp. 107–128.
- Kwiatkowski, Denis et al. (1992). "Testing the null hypothesis of stationarity against the alternative of a unit root: How sure are we that economic time series have a unit root?" In: Journal of Econometrics 54.1, pp. 159–178.
- Landier, Augustin (2005). "Entrepreneurship and the Stigma of Failure". In: Available at SSRN 850446.
- Larrick, RP, AE Mannes, and JB Soll (2011). "Frontiers in social psychology: Social judgment and decision making". In: ed. by J. I. Krueger. New York: Psychology Press. Chap. The social psychology of the wisdom of crowds, pp. 227–242.
- Lehner, Othmar M, Elisabeth Grabmann, and Carina Ennsgraber (2015). "Entrepreneurial implications of Crowdfunding as alternative funding source for innovations". In: *Venture Capital* 17.1-2, pp. 171– 189.
- Ljung, Greta M and George EP Box (1978). "On a measure of lack of fit in time series models". In: *Biometrika* 65.2, pp. 297–303.
- Maddala, Gangadharrao S and In-Moo Kim (1998). Unit roots, cointegration, and structural change. Cambridge: Cambridge University Press.
- Manso, Gustavo (2011). "Motivating innovation". In: The Journal of Finance 66.5, pp. 1823–1860.

- Mollick, Ethan R (2013). "Swept away by the crowd? crowdfunding, venture capital, and the selection of entrepreneurs". In: Available at SSRN 2239204.
- (2014). "The dynamics of crowdfunding: An exploratory study". In: Journal of Business Venturing 29.1, pp. 1–16.
- Mollick, Ethan R and Venkat Kuppuswamy (2014)."After the campaign: Outcomes of crowdfunding".In: Available at SSRN 2376997 2376997.
- Mollick, Ethan R and Ramana Nanda (2015). "Wisdom or madness? Comparing crowds with expert evaluation in funding the arts". In: *Management Science* Forthcoming.
- Nanda, Ramana and Matthew Rhodes-Kropf (2013). "Investment cycles and startup innovation". In: *Journal of Financial Economics* 110.2, pp. 403– 418.
- NVCA (2015). Venture Investment. URL: http:// nvca.org/research/venture-investment/ (visited on June 1, 2016).
- Østergaard, Christian R, Bram Timmermans, and Kari Kristinsson (2011). "Does a different view create something new? The effect of employee diversity on innovation". In: *Research Policy* 40.3, pp. 500–509.
- Osterwald-Lenum, Michael (1992). "A note with quantiles of the asymptotic distribution of the maximum likelihood cointegration rank test statistics". In: Oxford Bulletin of Economics and Statistics 54.3, pp. 461–472.
- Pesaran, M Hashem, Yongcheol Shin, and Richard J Smith (2001). "Bounds testing approaches to the analysis of level relationships". In: *Journal of Applied Econometrics* 16.3, pp. 289–326.
- Phillips, Peter CB (1986). "Understanding spurious regressions in econometrics". In: *Journal of Econometrics* 33.3, pp. 311–340.
- Phillips, Peter CB and Pierre Perron (1988). "Testing for a unit root in time series regression". In: *Biometrika* 75.2, pp. 335–346.
- Reynolds, Paul D (2011). "Informal and early formal financial support in the business creation process: exploration with PSED II data set". In: Journal of Small Business Management 49.1, pp. 27–54.

- Robb, Alicia M and David T Robinson (2014). "The capital structure decisions of new firms". In: *Re*view of Financial Studies 27.1, pp. 153–179.
- Schwienbacher, Armin and Benjamin Larralde (2012). "Handbook of Entrepreneurial Finance". In: vol. Forthcoming. New York: Oxford University Press. Chap. Crowdfunding of small entrepreneurial ventures.
- Tian, Xuan (2011). "The causes and consequences of venture capital stage financing". In: *Journal of Financial Economics* 101.1, pp. 132–159.
- Tian, Xuan and Tracy Yue Wang (2014). "Tolerance for failure and corporate innovation". In: *Review of Financial Studies* 27.1, pp. 211–255.
- Toda, Hiro Y and Taku Yamamoto (1995). "Statistical inference in vector autoregressions with possibly integrated processes". In: *Journal of Econometrics* 66.1, pp. 225–250.
- Van Gelderen, Marco, Roy Thurik, and Niels Bosma (2006). "Success and risk factors in the prestartup phase". In: *Small Business Economics* 26.4, pp. 319–335.
- Von Frisch, Karl (1967). The dance language and orientation of bees. Cambridge: Harvard University Press.
- Von Hippel, Eric (1986). "Lead users: a source of novel product concepts". In: *Management Science* 32.7, pp. 791–805.
- Wiener, Norbert (1956). "Modern mathematics for engineers". In: ed. by E. F. Beckenbach. New York: McGraw-Hill. Chap. The theory of prediction, pp. 125–139.
- Zider, Bob (1998). "How venture capital works". In: Harvard Business Review 76.6, pp. 131–139.

Table A.1: Kickstarter category matching for CF investment	it categories.	
--	----------------	--

Kickstarter category	Merged category	Kickstarter category	Merged categor
fashion	Fashion, wellness and personal care	film & video/animation	Media, arts and entertainmen
fashion/accessories	Fashion, wellness and personal care	film & video/comedy	Media, arts and entertainmen
fashion/apparel	Fashion, wellness and personal care	film & video/documentary	Media, arts and entertainmen
fashion/childrenswear	Fashion, wellness and personal care	film & video/drama	Media, arts and entertainmen
fashion/couture	Fashion, wellness and personal care	film & video/experimental	Media, arts and entertainmen
fashion/footwear	Fashion, wellness and personal care	film & video/family	Media, arts and entertainmen
fashion/jewelry	Fashion, wellness and personal care	film & video/fantasy	Media, arts and entertainmen
fashion/pet fashion	Fashion, wellness and personal care	film & video/festivals	Media, arts and entertainmen
fashion/ready-to-wear	Fashion, wellness and personal care	film & video/horror	Media, arts and entertainmen
crafts	Hardware and consumer electronics	games/playing cards	Media, arts and entertainmen
crafts/candles	Hardware and consumer electronics	games/puzzles	Media, arts and entertainmen
crafts/crochet	Hardware and consumer electronics	games/tabletop games	Media, arts and entertainmen
crafts/diy	Hardware and consumer electronics	games/video games	Media, arts and entertainmen
crafts/embroidery	Hardware and consumer electronics	journalism	Media, arts and entertainmen
crafts/glass	Hardware and consumer electronics	journalism/audio	Media, arts and entertainmen
crafts/knitting	Hardware and consumer electronics	journalism/photo	Media, arts and entertainmen
crafts/letterpress	Hardware and consumer electronics	journalism/print	Media, arts and entertainmer
crafts/pottery	Hardware and consumer electronics	journalism/video	Media, arts and entertainmer
crafts/printing	Hardware and consumer electronics	journalism/web	Media, arts and entertainmer
crafts/quilts	Hardware and consumer electronics	music	Media, arts and entertainmer
crafts/stationery	Hardware and consumer electronics	music/blues	Media, arts and entertainmer
crafts/taxidermy	Hardware and consumer electronics	music/chiptune	Media, arts and entertainmen
crafts/weaving	Hardware and consumer electronics	music/classical music	Media, arts and entertainment
crafts/woodworking	Hardware and consumer electronics	music/country & folk	Media, arts and entertainment
design	Hardware and consumer electronics	music/electronic music	Media, arts and entertainment Media, arts and entertainment
design/architecture	Hardware and consumer electronics	music/faith	Media, arts and entertainmen
design/civic design	Hardware and consumer electronics	music/hip-hop	Media, arts and entertainmen
	Hardware and consumer electronics	,	Media, arts and entertainmen
design/product design	Hardware and consumer electronics	music/indie rock	
technology technology/3d printing		music/jazz	Media, arts and entertainme
	Hardware and consumer electronics	music/kids	Media, arts and entertainmen
technology/camera equipment	Hardware and consumer electronics	music/latin	Media, arts and entertainmen
echnology/diy electronics	Hardware and consumer electronics	music/metal	Media, arts and entertainmen
technology/fabrication tools	Hardware and consumer electronics	music/pop	Media, arts and entertainmen
technology/flight	Hardware and consumer electronics	music/punk	Media, arts and entertainmen
technology/gadgets	Hardware and consumer electronics	music/r&b	Media, arts and entertainmen
echnology/hardware	Hardware and consumer electronics	music/rock	Media, arts and entertainment
echnology/makerspaces	Hardware and consumer electronics	music/world music	Media, arts and entertainment
echnology/robots	Hardware and consumer electronics	photography	Media, arts and entertainmen
echnology/sound	Hardware and consumer electronics	photography/animals	Media, arts and entertainment
echnology/space exploration	Hardware and consumer electronics	photography/fine art	Media, arts and entertainme
echnology/wearables	Hardware and consumer electronics	photography/nature	Media, arts and entertainme
art	Media, arts and entertainment	photography/people	Media, arts and entertainme
art/ceramics	Media, arts and entertainment	photography/photobooks	Media, arts and entertainme
art/conceptual art	Media, arts and entertainment	photography/places	Media, arts and entertainment
art/digital art	Media, arts and entertainment	publishing	Media, arts and entertainme
art/illustration	Media, arts and entertainment	publishing/academic	Media, arts and entertainme
art/installations	Media, arts and entertainment	publishing/anthologies	Media, arts and entertainme
art/mixed media	Media, arts and entertainment	publishing/art books	Media, arts and entertainme
art/painting	Media, arts and entertainment	publishing/calendars	Media, arts and entertainme
art/performance art	Media, arts and entertainment	publishing/children's books	Media, arts and entertainme
art/public art	Media, arts and entertainment	publishing/fiction	Media, arts and entertainme
art/sculpture	Media, arts and entertainment	publishing/literary journals	Media, arts and entertainme
art/textiles	Media, arts and entertainment	publishing/nonfiction	Media, arts and entertainme
art/video art	Media, arts and entertainment	publishing/periodicals	Media, arts and entertainme

Table A.2: Kickstarter category matching for CF investment categories (continued).

Table A.2: Kickstarter category matching for CF investment categories (continued).				
Kickstarter category	Merged category	Kickstarter category	Merged category	
comics	Media, arts and entertainment	publishing/poetry	Media, arts and entertainment	
comics/anthologies	Media, arts and entertainment	publishing/radio & podcasts	Media, arts and entertainment	
comics/comic books	Media, arts and entertainment	publishing/translations	Media, arts and entertainment	
comics/events	Media, arts and entertainment	publishing/young adult	Media, arts and entertainment	
comics/graphic novels	Media, arts and entertainment	publishing/zines	Media, arts and entertainment	
comics/webcomics	Media, arts and entertainment	technology/apps	Media, arts and entertainment	
dance	Media, arts and entertainment	technology/software	Media, arts and entertainment	
dance/performances	Media, arts and entertainment	technology/web	Media, arts and entertainment	
dance/residencies	Media, arts and entertainment	theater	Media, arts and entertainment	
dance/spaces	Media, arts and entertainment	theater/experimental	Media, arts and entertainment	
dance/workshops	Media, arts and entertainment	theater/festivals	Media, arts and entertainment	
design/graphic design	Media, arts and entertainment	theater/immersive	Media, arts and entertainment	
design/interactive design	Media, arts and entertainment	theater/musical	Media, arts and entertainment	
design/typography	Media, arts and entertainment	theater/plays	Media, arts and entertainment	
film & video	Media, arts and entertainment	theater/spaces	Media, arts and entertainment	
film & video/action	Media, arts and entertainment			

CrunchBase category	Merged category	CrunchBase category	Merged category
Babies	Fashion, wellness and personal care	Creative	Media, arts and entertainment
Beauty	Fashion, wellness and personal care	Curated Web	Media, arts and entertainment
Cosmetics	Fashion, wellness and personal care	Design	Media, arts and entertainment
Eyewear	Fashion, wellness and personal care	Digital Media	Media, arts and entertainment
Fashion	Fashion, wellness and personal care	Entertainment	Media, arts and entertainment
Fitness	Fashion, wellness and personal care	Entertainment Industry	Media, arts and entertainment
Health and Wellness	Fashion, wellness and personal care	Events	Media, arts and entertainment
Jewelry	Fashion, wellness and personal care	Facebook Applications	Media, arts and entertainment
Kids	Fashion, wellness and personal care	Fantasy Sports	Media, arts and entertainment
Lifestyle	Fashion, wellness and personal care	File Sharing	Media, arts and entertainment
Lifestyle Products	Fashion, wellness and personal care	Film	Media, arts and entertainment
Mobile Health	Fashion, wellness and personal care	Gambling	Media, arts and entertainment
Mothers	Fashion, wellness and personal care	Game	Media, arts and entertainment
Personal Health	Fashion, wellness and personal care	Game Mechanics	Media, arts and entertainment
Sporting Goods	Fashion, wellness and personal care	Games	Media, arts and entertainment
Women	Fashion, wellness and personal care	Gamification	Media, arts and entertainment
3D	Hardware and consumer electronics	Maps	Media, arts and entertainment
3D Printing	Hardware and consumer electronics	Media	Media, arts and entertainment
3D Technology	Hardware and consumer electronics	Messaging	Media, arts and entertainment
Augmented Reality	Hardware and consumer electronics	MicroBlogging	Media, arts and entertainment
Auto	Hardware and consumer electronics	Mobile Games	Media, arts and entertainment
Automotive	Hardware and consumer electronics	Mobile Video	Media, arts and entertainment
Batteries	Hardware and consumer electronics	Mobility	Media, arts and entertainment
Bicycles	Hardware and consumer electronics	Music	Media, arts and entertainment
Bitcoin	Hardware and consumer electronics	Music Education	Media, arts and entertainment
Cars	Hardware and consumer electronics	Music Services	Media, arts and entertainment
Communications Hardware	Hardware and consumer electronics	Music Venues	Media, arts and entertainment
Computers	Hardware and consumer electronics	Musicians	Media, arts and entertainment
Consumer Electronics	Hardware and consumer electronics	News	Media, arts and entertainment
Consumer Goods	Hardware and consumer electronics	Online Dating	Media, arts and entertainment
Displays	Hardware and consumer electronics	Online Gaming	Media, arts and entertainment
Drones	Hardware and consumer electronics	Peer-to-Peer	Media, arts and entertainment
Electric Vehicles	Hardware and consumer electronics	Photo Sharing	Media, arts and entertainment
Electronics	Hardware and consumer electronics	Photography	Media, arts and entertainment
Energy	Hardware and consumer electronics	Portals	Media, arts and entertainment
Hardware	Hardware and consumer electronics	Privacy	Media, arts and entertainment
Hardware + Software	Hardware and consumer electronics	Publishing	Media, arts and entertainment
Human Computer Interaction	Hardware and consumer electronics	Real Time	Media, arts and entertainment
Internet of Things	Hardware and consumer electronics	Reviews and Recommendat.	Media, arts and entertainment
Lasers	Hardware and consumer electronics	Semantic Web	Media, arts and entertainment
Lighting	Hardware and consumer electronics	Social Bookmarking	Media, arts and entertainment
Mac	Hardware and consumer electronics	Social Games	Media, arts and entertainment
Mechanical Solutions	Hardware and consumer electronics	Social Media	Media, arts and entertainment
Medical	Hardware and consumer electronics	Social Network Media	Media, arts and entertainment
Medical Devices	Hardware and consumer electronics	Social Television	Media, arts and entertainment
MMO Games	Hardware and consumer electronics	Sports	Media, arts and entertainment
Mobile Devices	Hardware and consumer electronics	Tablets	Media, arts and entertainment
New Technologies	Hardware and consumer electronics	Television	Media, arts and entertainment
Robotics	Hardware and consumer electronics	Theatre	Media, arts and entertainment
Sensors	Hardware and consumer electronics	Ticketing	Media, arts and entertainment
Solar	Hardware and consumer electronics	Toys	Media, arts and entertainment Media, arts and entertainment
Telephony	Hardware and consumer electronics	TV Production	Media, arts and entertainment Media, arts and entertainment
Wireless	Hardware and consumer electronics	Twitter Applications	Media, arts and entertainment Media, arts and entertainment
Android	Media, arts and entertainment	Video	Media, arts and entertainment
111131010	means, area and chief annihiltent		means, area and entertainment

Table A.3: Crunchbase category matching for VC investment categories.

Table A.4: Crunchbase category matching for VC investment categories (continued).

CrunchBase category	Merged category	CrunchBase category	Merged category
Apps	Media, arts and entertainment	Video Chat	Media, arts and entertainment
Art	Media, arts and entertainment	Video Editing	Media, arts and entertainment
Audio	Media, arts and entertainment	Video Games	Media, arts and entertainment
Blogging Platforms	Media, arts and entertainment	Video on Demand	Media, arts and entertainment
Broadcasting	Media, arts and entertainment	Video Streaming	Media, arts and entertainment
Celebrity	Media, arts and entertainment	Virtual Goods	Media, arts and entertainment
Chat	Media, arts and entertainment	Virtual Worlds	Media, arts and entertainment
Communities	Media, arts and entertainment	Virtualization	Media, arts and entertainment
Concerts	Media, arts and entertainment	Visualization	Media, arts and entertainment
Content	Media, arts and entertainment	Windows Phone 7	Media, arts and entertainment
Content Creators	Media, arts and entertainment	Writers	Media, arts and entertainment