Statistical properties of levels and lines in complex spectra

A tribute to Jacques Bauche and Claire Bauche-Arnoult

Jean-Christophe Pain¹ and Franck Gilleron

CEA, DAM, DIF, F-91297 Arpajon, France

Abstract

We review recent developments of the statistical properties of complex atomic spectra, based on the pioneering work of Claire Bauche-Arnoult and Jacques Bauche. We discuss several improvements of the statistical methods (UTA, SOSA) for the modeling of the lines in a transition array: impact of high-order moments, choice of the distribution (Generalized Gaussian, Normal Inverse Gaussian) and corrections at low temperatures. The second part of the paper concerns general properties of transition arrays, such as propensity rule and generalized J-file sum rule (for E1 or E2 lines), emphasizing the particular role of the distribution of the M values (projection of total angular momentum J) in an electron configuration, written P(M), was extended in order to account for configurations with a high- ℓ spectator and a new analytical formula for the evaluation of the number of E1 lines with a wider range of applicability was derived.

1 INTRODUCTION

A method for calculating the quantum bound states of an ion consists in solving Schrödinger or Dirac equation for the one-electron states in an effective central potential, building the N-electron states as linear combinations of Slater determinants and obtaining the coefficients of the development by diagonalization of the hamiltonian [1]. Such a detailed method (so-called Slater-Condon) has often a high numerical cost due to the multiplicity of accessible states. For example, in the ion W^{30+} , the main complex $(n = 1)^2 (n = 2)^8 (n = 3)^{18} (n = 4)^{16}$ contains 601 080 390 quantum states (αJM) and 49 309 974 degenerate levels (αJ). The statistical methods proceed differently [2, 3]; they consist in averaging the perturbative hamiltonian on well-chosen quantum numbers. No diagonalization is performed and the invariance of the trace of the hamiltonian enables one to obtain compact formulas for average energies. The idea of C. Bauche-Arnoult, J. Bauche and M. Klapisch [4] was to extend those methods to more complicated operators to calculate, for instance, the moments of the energies of a group of lines weighted by transition strengths. When physical broadening mechanisms (Doppler, Stark, ...) are important, the lines merge together. Moreover, explicit quantum calculations can be inappropriate, e.g. if the hamiltonian or its eigenvalues are not known with a sufficient precision, and global methods may reveal physical properties hidden by a detailed treatment of levels and lines ("the tree can hide the forest") [5]. The precision and computation times of statistical methods are adjustable, from configurations to superconfigurations and the calculations are robust, making possible the generation of opacity tables (parametrized

¹jean-christophe.pain@cea.fr (corresponding author)

by Z, T_e, N_e). Global methods such as UTA (Unresolved Transition Arrays) and SOSA (Spin-Orbit Split Arrays) are well suited for complex configurations (high Z) in local-thermodynamic-equilibrium (LTE) or non-LTE plasmas, but they are not always precise enough for accurate Rosseland means or to interpret high-resolution spectra. We tried (modestly) to extend their validity range and to find some regularities [6] or to use general properties such as the propensity law in order to develop heuristic approximate models [7]. We paid a particular attention to the role of the G^1 exchange Slater integral, and the usefulness of emissive and receptive zones of configurations [8]. We also developed new methods for estimating, exactly or approximately, the number of lines in E1 and E2 transition arrays.

$\mathbf{2}$ IMPROVEMENT OF STATISTICAL MODELS

2.1Beyond the Gaussian assumption

The n^{th} -order strength-weighted centered moment of the distribution of lines in a transition array connecting two configurations C and C' reads

$$\mu_n^c = \frac{\sum_{d,u} S_{du} \left(E_u - E_d \right)^n}{\sum_{d,u} S_{du}},\tag{1}$$

where S_{du} is the strength of the line $d \to u$, d being a level of C and u a level of C', with energies E_d and E_u respectively. One of the main assumptions of the UTA (Unresolved Transition Array) formalism [4] is the use of a Gaussian function for representing a transition array of lines. We found that the Normal Inverse Gaussian (NIG) provides a better description of the profile (especially in the wings, see Fig. 1, 2, 3 and 4) [9]. It reads, as a function of the photon energy E:

$$\mathcal{A}(E) = \frac{\delta \alpha e^{\delta \sqrt{\alpha^2 - \tau^2 + \tau(E - \chi)}}}{\pi \sqrt{\delta^2 + (E - \chi)^2}} K_1 \left(\alpha \sqrt{\delta^2 + (E - \chi)^2} \right), \tag{2}$$

where $K_1(z)$ is a modified Bessel function of the second kind (solution of $z^2y'' + zy' - (z^2 + 1)y = 0$) and the parameters α , τ , δ and χ are determined from the knowledge of the moments. The latests can be expressed in terms of sums involving products of radial integrals. If the transition array is characterized by q different Slater integrals R and r different spin-orbit integrals ζ , the maximal number of terms of the form $\underbrace{R \cdots R}_{m \text{ terms}} \underbrace{\zeta \cdots \zeta}_{p \text{ terms}}$ is

$$N_{\max}(n,q,r) = \sum_{\substack{m=0\\m+p=n}}^{n} \sum_{i=0}^{n} \sum_{j=0}^{m} S_q(i) \times S_r(j) \quad \text{where} \quad S_t(v) = \binom{v+t-2}{t-2}, \tag{3}$$

which implies

$$N_{\max}(n,q,r) = \frac{(n+q+r-1)!}{n!(q+r-1)!}.$$
(4)

Table 1 gives the maximal number of terms of the first ten moments of $\ell^{N+1} \to \ell^N \ell'$ (for which q = 4and r=3). We have withdrawn the number of terms of the kind $R \cdots R\zeta$ (equal to n(n+1)(n+2)/2) which contribution is zero, yielding $\tilde{N}_{\max}(n, 4, 3) = N_{\max}(n, 4, 3) - n(n+1)(n+2)/2$.

order n	1	2	3	4	5	6	7	8	9	10
$\tilde{N}_{\max}(n,4,3)$	4	16	54	150	357	756	1464	2643	4510	7348

Table 1: Maximum number of terms in the ten first moments of $\ell^{N+1} \to \ell^N \ell'$.

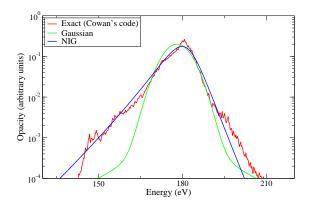


Figure 1: Different modelings of transition array $3p^53d^5 \rightarrow 3p^53d^44p$ in Ge XII.

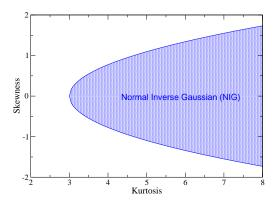


Figure 2: Validity domain of the NIG function in the (α_3, α_4) representation (right).

The asymmetry and sharpness of a transition array are characterized repectively by α_3 (skewness) and α_4 (kurtosis), the reduced-centered moment α_n being defined as

$$\alpha_n = \frac{\mu_n^c}{v_m^{n/2}},\tag{5}$$

where μ_n^c represents the n^{th} -order moment of the line energies weighted by the strengths and $v_w = \mu_2^c$ is the variance. The kurtosis can be estimated considering the ideal joint distribution of line energies ϵ and amplitudes a:

$$\mathcal{D}(\epsilon, a) = \frac{L}{\sqrt{2\pi\nu}} \exp\left[-\frac{\epsilon^2}{2\nu}\right] \frac{\lambda}{2} \exp\left[-\lambda |a|\right] \quad \text{with} \quad \frac{2}{\lambda^2} = \gamma \exp\left[-\eta |\epsilon|\right],\tag{6}$$

the correlation law between line energies and amplitudes, v being the unweighted variance (sum of the variances of the levels energies of initial and final configurations). Parameters γ and η are determined by requiring the conservation of total strength and weighted variance v_w of the line energies. One finds

$$\alpha_4 = \frac{1}{\omega^2} \left[-2 + (5 + X^2)\omega \right], \tag{7}$$

where X is root of equation

$$(1 + X^2 - \omega) \exp\left[\frac{X^2}{2}\right] \operatorname{erfc}\left[\frac{X}{\sqrt{2}}\right] - \sqrt{\frac{2}{\pi}}X = 0,$$
 (8)

with $\omega = v_w/v$. For instance, for transition array $3p^33d^5 \rightarrow 3p^23d^6$, we obtain $\alpha_4 = 4.219$ and the exact value is 4.215.

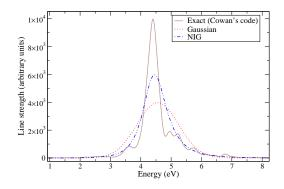


Figure 3: Different modelings of transition arrays $3d^34p \rightarrow 3d^34d$ in V II.

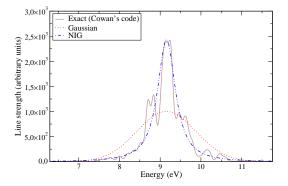


Figure 4: Different modelings of transition arrays $3d^34p \rightarrow 3d^34d$ in Co V.

2.2 Finite-temperature effects

In the statistical approach of configurations, the average quantities are usually derived in the hightemperature limit, i.e. using the degeneracy of levels as weight factors. The SWAP approximation (Statistical Weight APproximation) allows one to derive compact formulas using Racah algebra: UTA moments (mean energy, variance) for absorption or emission rates, collisional rates, etc. We proposed corrections to the SWAP model taking into account the effects of a Boltzmann factor on the population of levels in order to extend the DCA (Detailed Configuration Accounting) model as far as possible to lower temperatures. Racah algebra cannot be used due to the exponential factors which implies that approximations are required. Our approach consists in expressing a configuration average with respect to the high-temperature limit (SWAP), with a correction which contains only average exponential terms. The partition function of configuration C can be put in the form (setting $\beta = 1/(k_BT)$):

$$\mathcal{Z}_C[T] = \left(\sum_d g_d\right) \left(\frac{\sum_d g_d e^{-\beta E_d}}{\sum_d g_d}\right) = \mathcal{Z}_C[\infty]. \langle e^{-\beta E_d} \rangle_{g_d},\tag{9}$$

where $\mathcal{Z}_C[\infty]$ represents the SWAP value and $\langle e^{-\beta E_d} \rangle_{g_d}$ the correction (*d* is a level of *C* and g_d its degeneracy). In the same way, the rate between configurations *C* and *C'* can be put in the form

$$\mathcal{R}_{C \to C'}[T] = \frac{\sum_{d} g_{d} \mathcal{R}_{d \to u} e^{-\beta E_{d}}}{\sum_{d} g_{d} e^{-\beta E_{d}}} = \mathcal{R}_{C \to C'}[\infty] \cdot \left(\frac{\langle e^{-\beta E_{d}} \rangle_{g_{d}} \mathcal{R}_{d \to u}}{\langle e^{-\beta E_{d}} \rangle_{g_{d}}}\right),\tag{10}$$

where $\mathcal{R}_{d \to u}$ is the rate of a processus connecting level d of C and level u of C' and

$$\langle e^{-\beta E_k} \rangle_{w_k} = \left(\sum_k w_k e^{-\beta E_k} \right) \left/ \left(\sum_k w_k \right) \right.$$
 (11)

 w_k being arbitrary weights (degeneracy, rate, strength, etc). For instance, one has (see Fig. ??, left):

$$\frac{\mathcal{B}_{C \to C'}[T]}{\mathcal{B}_{C \to C'}[\infty]} = \frac{g_C\left(\sum_{d,u} S_{du} e^{-\beta E_d}\right)}{\left(\sum_{d,u} S_{du}\right)\left(\sum_{d \in C} g_d e^{-\beta E_d}\right)},\tag{12}$$

where \mathcal{B} is Einstein absorption rate and S_{du} the line strength. Jensen's inequality for the convex exponential function yields $\langle e^{-\beta E_k} \rangle \geq e^{-\beta \langle E_k \rangle}$ so that $\mathcal{Z}_C[T] = \mathcal{Z}_C[\infty] \cdot \langle e^{-\beta E_d} \rangle_{g_d} \geq g_c \cdot e^{-\beta E_C}$ and therefore usual approximation always underestimates the partition function. Using the generalized *J*-file sum rule (see Appendix A) for $\ell^{N+1}\ell'^{N'}$, we get

$$\sum_{d,u} S_{du} e^{-\beta E_d} = I_{\ell\ell'}^2 \sum_{d \in C} g_d e^{-\beta E_d} \left(\frac{(N+1)\ell_{>}}{2\ell+1} + C\left[G^1\left(\ell\ell'\right);d\right] \right),$$
(13)

 $C\left[G^{1}\left(\ell\ell'\right);d\right]$ being the coefficient of G^{1} Slater integral in the energy of level d of configuration $\ell^{N+1}\ell'^{N'}$, $\ell_{>} = \max\left(\ell,\ell'\right)$ and $I_{\ell\ell'}$ the radial dipolar integral. We note that if N' = 0 (transition array $\ell^{N+1} \rightarrow \ell^{N}\ell'$), there is no G^{1} integral in configuration C and then

$$\sum_{d,u} S_{du} e^{-\beta E_d} = \frac{1}{g_C} \left(\sum_{d,u} S_{du} \right) \left(\sum_{d \in C} g_d e^{-\beta E_d} \right)$$
(14)

so that $\mathcal{B}_{C \to C'}[T]/\mathcal{B}_{C \to C'}[\infty] = 1$ for $\lambda^{\nu} \ell^{N+1} \to \lambda^{\nu} \ell^{N} \ell'$ or $\lambda^{\nu} \ell^{4\ell+2} \ell'^{N'} \to \lambda^{\nu} \ell^{4\ell+1} \ell'^{N'+1}$ and < 1 otherwise. The SWAP value gives exact results for important transition arrays (those involving ground states) and overestimates the photo-absorption rate in other cases.

• In order to evaluate the required corrections, it is necessary to find general approximations for the average exponential terms, regardless of the weight factors w_k . We first developed the so-called "distribution method" [10], which consists in assuming that level energies vary continuously and introducing a weighting distribution $D_w[x]$. For instance, with a square distribution $D_w[x] = \frac{1}{2\sqrt{3}\sigma}\theta\left[\sqrt{3} - \frac{|x|}{\sigma}\right]$, one finds

$$\langle e^{-\beta\epsilon_k} \rangle \approx \int_{-\infty}^{\infty} dx D_w[x] e^{-\beta x} = \sinh[\sqrt{3}\beta\sigma]/(\sqrt{3}\beta\sigma).$$
 (15)

• In addition, we tested the second-order Taylor-series expansion [10]:

$$\langle e^{-\beta E_k} \rangle \approx e^{-\beta \langle E_k \rangle} \left(1 + \frac{\beta^2}{2} \langle (E_k - \langle E_k \rangle)^2 \rangle \right)$$
 (16)

which yields

$$\frac{\mathcal{R}_{C \to C'}[T]}{\mathcal{R}_{C \to C'}[\infty]} \approx e^{-\beta (X_{CC'} - E_C)} \cdot \left(\frac{2 + \beta^2 Y_{CC'}}{2 + \beta^2 \sigma_{C'}^2}\right)$$
(17)

where $\sigma_{C'}^2$ is the variance of configuration C' and

$$X_{CC'} = \frac{\sum_{d,u} g_d \mathcal{R}_{d \to u} E_d}{\sum_{d,u} g_d \mathcal{R}_{d \to u}} \quad \text{and} \quad Y_{CC'} = \frac{\sum_{d,u} g_d \mathcal{R}_{d \to u} \left(E_d - X_{CC'}\right)^2}{\sum_{d,u} g_d \mathcal{R}_{d \to u}}.$$
 (18)

Corrections involve the first and second moments of the strength-weighted level energies. For absorption, moments of the "receptive zone" of configuration C are:

$$m_{1A} = \sum_{d,u} S_{du} E_d \left/ \sum_{d,u} S_{du} \quad \text{and} \quad m_{2A} = \sum_{d,u} S_{du} E_d^2 \left/ \sum_{d,u} S_{du} \right.$$
(19)

with

$$\sigma_A^2 = m_{2A} - (m_{1A})^2 \tag{20}$$

and for emission, moments of the "emissive zone" of configuration C' are:

$$m_{1E} = \sum_{d,u} S_{du} E_u \left/ \sum_{d,u} S_{du} \quad \text{and} \quad m_{2E} = \sum_{d,u} S_{du} E_u^2 \left/ \sum_{d,u} S_{du} \right.$$
(21)

with

$$\sigma_E^2 = m_{2E} - (m_{1E})^2 \,. \tag{22}$$

Expressions for m_{1A} (which corresponds to $X_{CC'}$), m_{2A} (which corresponds to $Y_{CC'}$), m_{1E} and m_{2E} are easily deduced from UTA formulas by selecting terms with products of Slater integrals belonging to the same configuration. The variance of the emissive zone for the general transition array $\ell_1^{N_1} \ell_2^{N_2} \rightarrow \ell_1^{N_1+1} \ell_2^{N_2-1}$ is given in Appendix B.

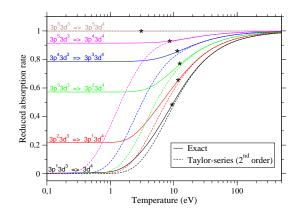


Figure 5: Reduced absorption rate as a function of temperature; comparison between exact values (Cowan's code) and second-order Taylor-series approach for $3p^N 3d^3 \rightarrow 3p^{N-1}3d^4$ with N=6 to 2.

We compared both approaches [10] for absorption rate (see Fig. 5) and partition function (see Fig. 6) and the corrections are fairly accurate down to temperatures corresponding to $k_B T \approx \sigma$, i.e. of the order of 10 eV (those conditions for lower configurations are marked as stars in Fig. 5).

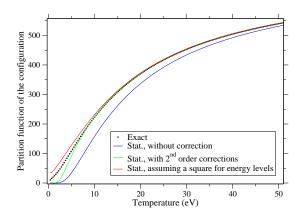


Figure 6: Partition fonction as a function of temperature for configuration $[Mg]3p^13d^3$; comparison between exact values (Cowan's code) and different methods proposed here.

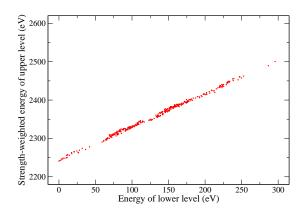


Figure 7: Strength-weighted energy of upper level as a function of energy of lower level for $3d^64f \rightarrow 3d^54f^2$ in W XXXII.

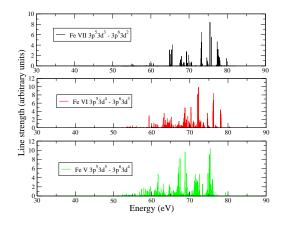


Figure 8: The value of the $G^1(3p, 3d)$ integral is high and increases as N decreases.

3 GENERAL PROPERTIES OF THE DISTRIBUTION OF LEVELS AND LINES

3.1 Propensity rule

The propensity rule belongs to a class of tendencies that are well understood by selection rules [11, 12] and correlation laws. A line connects preferentially a low (high) energy level of the initial configuration to a low (high) energy level of the final configuration. Such a correlation is due to the selection rules and to the fact that the energies of the levels of a configuration follow a preferential order with respect to the quantum numbers (*cf.* Hund's rule for ℓ^N or $\ell^N s$ configurations, which states that the levels of highest spin have the lowest energy). The selection rule for E1 lines thus imposes a correlation between line energies and their amplitudes [7, 13]. Such a correlation may be expressed as

$$\frac{\int_{-\infty}^{+\infty} dE_d E_d \int_{-\infty}^{+\infty} D\left(E_d, E_u, a\right) a^2 da}{\int_{-\infty}^{+\infty} dE_d \int_{-\infty}^{+\infty} D\left(E_d, E_u, a\right) a^2 da} \approx K.E_u$$
(23)

where $D(E_d, E_u, a)$ represents the number of lines having an amplitude belonging to [a, a + da] and connecting an energy level in $[E_d, E_d + dE_d]$ to an energy level in $[E_u, E_u + dE_u]$. Equation (23) illustrates the existence of a correlation coefficient K, which is equal to

$$K = \frac{\langle E_d . E_u \rangle}{\langle E_u^2 \rangle} \quad \text{with} \quad \langle X \rangle = \frac{\sum_{d,u} X S_{du}}{\sum_{d,u} S_{du}},\tag{24}$$

the latest quantity being the strength-weighted average value of quantity X. The consequence of such a correlation is that the strongest lines are mostly located around the center of gravity of the transition array (see Fig. 7).

4 About the role of the G^1 exchange Slater integral in atomic spectroscopy

• In practice the propensity rule is obviously not always satisfied, and one can observe a concentration of the oscillator strength towards the high-energy side of the transition array [14], see Fig. 8, which occurs as well for some complex Auger spectra. For configurations $\ell^N \ell'^{N'+1}$ with two open subshells having the same principal quantum number, the Coulomb exchange interaction energy mainly determines the energy level spectrum. This interaction forms the upper and lower groups of levels with very different abilities to participate in transitions. Due to the relation between the energy of a level and the transition amplitude from this level, the lines mainly from the upper group of levels manifest themselves in the radiative or Auger spectra. The resulting asymmetrical shape of the transition array [6] is linked with the existence of the emissive zones. In general, this goes hand in hand with a dominant exchange Slater integral G^1 with a positive coefficient, which is always the case in $\ell^{N+1} \to \ell^N \ell'$ arrays that are therefore always asymmetrical. The coefficients of G^1 in $\ell^N \ell'$ are given by the generalized J-file sum rule mentioned above:

$$\mathcal{C}\left[G^{1}\left(\ell\ell'\right);\alpha J\right] = -\frac{N\ell_{>}}{(2\ell+1)} + \frac{1}{(2J+1)I_{\ell\ell'}^{2}} \sum_{\alpha'J'} S_{\alpha J \to \alpha'J'}.$$
(25)

The coefficients of G^1 in a configuration $\ell^{4\ell+1}\ell'^{N'}$ or $\ell^N\ell'^{4N'+2}$ are constant and one has

$$\mathcal{C}\left[G^{1}\left(\ell^{4\ell+2}\ell'^{N'}\right);\alpha J\right] = -\frac{N'\ell_{>}}{2\ell'+1} \quad \text{and} \quad \mathcal{C}\left[G^{1}\left(\ell^{N}\ell'^{4\ell'+2}\right);\alpha J\right] = -\frac{N\ell_{>}}{2\ell+1}.$$
(26)

The contribution of $G^1(\ell \ell')$ to the variance of the configuration $\ell^N \ell'$ is

$$\sigma^{2} = \frac{N(4\ell+2-N)}{[\ell,\ell'](4\ell+1)} \,\ell_{>}^{2} \,\left(\frac{1}{3} - \frac{1}{4[\ell,\ell']}\right) [G^{1}(\ell,\ell')]^{2} \tag{27}$$

where [x] = 2x + 1 and to the third-order centered moment

$$\mu_{3}^{c} = \frac{N(4\ell+2-N)}{8\ell[\ell,\ell'](4\ell+1)} \ell_{>}^{3} \left[\frac{4}{9}(N-1) - (4\ell+1-N) \left\{ \begin{array}{cc} \ell & \ell' & 1\\ \ell' & 1 & \ell\\ 1 & \ell & \ell' \end{array} \right\} + \frac{(2\ell+1-N)}{[\ell,\ell']} \left(2 - \frac{1}{[\ell,\ell']}\right) \right] [G^{1}(\ell,\ell')]^{3}.$$

$$(28)$$

• While many measurements have been made of lifetimes in atoms and ions and of branching fractions for transitions in the visible region for neutral atoms, very few information is currently available concerning branching ratios for charged ions or for transitions in the UV region. The reasons for this lack of data involve special difficulties associated with the relative calibration of detection systems. However, semiempirical methods exist for treating divalent systems that utilize singlet-triplet intermediate-coupling amplitudes obtained from spectroscopic energy levels to predict relative transition probability rates. The technique consists in determining singlet-triplet mixing angles from measured energy-level data in two-valence electron systems, and using these mixing angles to specify E1 and M1 oscillator strengths and magnetic Landé factors from data obtained in single-valence electron systems. While this requires that both the upper and lower configuration state vectors be dominated by a single configuration, the formulation can effectively characterize the effects of spin-orbit, spin-other-orbit, and indirect configuration interaction effects that may induce differences between the singlet and triplet radial wave functions. The nsn' ℓ configuration consists of four levels which, in the limit of pure LS coupling, can be denoted by the standard spectroscopic symbols ${}^{3}L_{\ell'}$, ${}^{1}L_{\ell'}$, ${}^{3}L_{\ell}$ and ${}^{1}L_{\ell}$. In intermediate coupling, the physical levels can be described by the wave functions

$$|{}^{3}L_{\ell}^{\prime}\rangle = |{}^{3}L_{\ell}\rangle\cos(\theta) - |{}^{1}L_{\ell}\rangle\sin(\theta) \quad \text{and} \quad |{}^{1}L_{\ell}^{\prime}\rangle = |{}^{3}L_{\ell}\rangle\sin(\theta) + |{}^{1}L_{\ell}\rangle\cos(\theta), \tag{29}$$

where θ is the singlet-triplet mixing angle. The mixing can be expressed in terms of the Slater exchange energy parameter G_1 (G^1 divides by a specific tabulated coefficient [15]) and the diagonal and off-diagonal magnetic energy parameters δ_1 and δ_2 as

$$\cot(2\theta) = \frac{2G_1 + \delta_1/2}{\sqrt{\ell(\ell+1)} \,\delta_2}.\tag{30}$$

In the simplest formulation [16, 17], the diagonal and off-diagonal magnetic parameters are both set equal to the standard spin-orbit energy yielding $\delta_1 = \delta_2 = \zeta$ but this formulation can be extended to include the spin-other-orbit interaction energy [18]. Such a formalism provides a predictive systematization of lifetime and energy level data that is simple to use, contains internal checks of its validity, and permits predictions of lifetimes, branching fractions, and transition probabilities.

4.1 Estimating the number of lines in a transition array

In some situations, the distribution of the values of M (projection of angular momentum J) exhibits a "plateau", which is reproduced neither by a Gaussian nor by Gram-Charlier (GC) distribution. The Generalized Gaussian (GG):

$$P(M) = \frac{g_C}{2\lambda\sigma\Gamma(1+1/n)}e^{-|u/\lambda|^n} \quad \text{with} \quad u = M/\sigma \quad \text{and} \quad \lambda = \sqrt{\frac{\Gamma(1/n)}{\Gamma(3/n)}},\tag{31}$$

where Γ represents the usual Gamma function and σ the variance of P(M) [19], provides a better description of P(M) [19] and we developed a new approximate formula for the number of electric-dipole (E1) lines in a transition array with a wider range of applicability [19]:

$$N_{\text{lines}} = \frac{2^{1/n} (n-1) g_C g_{C'}}{64\lambda^5 \sigma^5 \Gamma \left(1+1/n\right)^2} \left[12\lambda^2 \sigma^2 \Gamma \left(1-\frac{1}{n}\right) + 2^{2/n} n(1-2n) \Gamma \left(2-\frac{3}{n}\right) \right].$$
(32)

For instance, for $d^7 \to d^6 f$, the exact number of lines is 2825 and the values obtained with a Gram-Charlier and a GG modelings of P(M) are respectively 2859 and 2845; for $d^4 i \to d^3 i p$, the exact number of lines is 193735 and the values obtained with a Gram-Charlier and a GG modelings of P(M) are respectively 187549 and 198690. Estimating the number of lines is useful for hybrid atomic-structure codes [20, 21], in order to decide whether a transition array should (could) be detailed or not.

5 CONCLUSION

Detailed calculations show that the Gaussian is not always the most relevant distribution for modeling transition arrays of E1 lines and that the Normal Inverse Gaussian seems more suited in many cases. Corrections to extend the validity range of statistical methods (UTA, SOSA) towards low or moderate temperatures were proposed. Regularities and symmetry properties, in addition to their fundamental interest [22], can be used as constraints for approximate models. Efficient techniques were developed for calculating the distribution of quantum numbers in a configuration and the number of lines in a transition array. We believe that group theory will certainly help making further significant progress [23, 24, 25] in the field.

6 ACKNOWLEDGMENTS

We would like to thank Jacques Bauche and Claire Bauche-Arnoult for their work, which is for us an invaluable source of inspiration.

7 Appendix A: J-file sum rules for E1 and E2 lines

The *J*-file sum rule for E1 lines reads [8]:

$$S_{E_1}\left[\left(\ell^N \ell'^{N'+1}\right) \alpha J \to \ell^{N+1} \ell'^{N'}\right] = (2J+1) \left(\frac{(N'+1)}{2\ell'+1} \langle \ell || C^{(1)} || \ell' \rangle^2 + C\left[G^1\left(\ell\ell'\right); \alpha J\right]\right) I_{\ell\ell'}^2$$
(33)

where $I_{\ell\ell'} = \int_0^\infty R_{n\ell}(r) r R_{n'\ell'}(r) dr$ and $\langle \ell || C^{(1)} || \ell' \rangle^2 = \ell_{>} = \max(\ell, \ell')$. The coefficient $C\left[G^1(\ell\ell'); \alpha J\right]$ represents the coefficient of G^1 in the energy of level αJ of configuration $\ell^N \ell'^{N'+1}$. For E2 lines, one has [26, 27]:

$$S_{E_2}\left[\left(\ell^N \ell'^{N'+1}\right) \alpha J \to \ell^{N+1} \ell'^{N'}\right] = (2J+1) \left(\frac{(N'+1)}{2\ell'+1} \langle \ell || C^{(2)} || \ell' \rangle^2 + C\left[G^2\left(\ell\ell'\right); \alpha J\right]\right) J^2_{\ell\ell'}$$
(34)

where $J_{\ell\ell'} = \int_0^\infty R_{n\ell}(r) r^2 R_{n'\ell'}(r) dr$, $C\left[G^2\left(\ell\ell'\right); \alpha J\right]$ is the coefficient of G^2 in the energy of level αJ of configuration $\ell^N \ell'^{N'+1}$ and

$$\begin{cases} \text{if } |\ell - \ell'| = 2, \quad \langle \ell || C^{(2)} || \ell' \rangle^2 = \frac{3\ell_> (\ell_> - 1)}{2(2\ell_> - 1)} \\ \text{if } \ell = \ell', \qquad \langle \ell || C^{(2)} || \ell' \rangle^2 = \frac{\ell(\ell + 1)(2\ell + 1)}{(2\ell - 1)(2\ell + 3)} \end{cases}$$
(35)

8 Appendix B: Variance of the emissive zone of the transition array : $C = C_0 \ \ell_1^{N_1} \ell_2^{N_2} \rightarrow C' = C_0 \ \ell_1^{N_1+1} \ell_2^{N_2-1}$

The expression of the variance of the emissive zone of the transition array : $C_0 \ \ell_1^{N_1} \ell_2^{N_2} \to C_0 \ \ell_1^{N_1+1} \ell_2^{N_2-1}$ (with spectators C_0) can be obtained from reference [28], by discarding all radial integrals of the lower configuration in the expression of the variance of the transition array. It can be put in the form $\sigma^2(C - C') = \sigma^2(C) + \delta\sigma^2(C) - (\delta y(C))^2$. Using the same convention as in Ref. [28], i.e.

$$\mathcal{F}^{k}(\ell,\ell') = (-1)^{\ell+\ell'+k} [\ell,\ell'] \begin{pmatrix} \ell & k & \ell \\ 0 & 0 & 0 \end{pmatrix} \begin{pmatrix} \ell' & k & \ell' \\ 0 & 0 & 0 \end{pmatrix} F^{k} (\ell\ell')
\mathcal{G}^{k}(\ell,\ell') = (-1)^{\ell+\ell'+k} [\ell,\ell'] \begin{pmatrix} \ell & k & \ell' \\ 0 & 0 & 0 \end{pmatrix}^{2} G^{k} (\ell\ell')$$
(36)

we have

$$\sigma^{2}(C) = \sum_{i} \left\{ \frac{N_{i}(N_{i}-1)(4\ell_{i}+2-N_{i})(4\ell_{i}+1-N_{i})}{(4\ell_{i}+2)(4\ell_{i}+1)4\ell_{i}(4\ell_{i}-1)} \times \sum_{k>0, \ k'>0} \left[\frac{2\delta_{k,k'}}{2k+1} - \left\{ \begin{array}{c} \ell_{i} & \ell_{i} & k\\ \ell_{i} & \ell_{i} & k' \end{array} \right\} - \frac{1}{(2\ell_{i}+1)(4\ell_{i}+1)} \right] \mathcal{F}^{k}(\ell_{i},\ell_{i})\mathcal{F}^{k'}(\ell_{i},\ell_{i}) \\ + \frac{N_{i}(4\ell_{i}+2-N_{i})}{4(4\ell_{i}+1)} \ell_{i}(\ell_{i}+1)\zeta_{\ell_{i}}^{2} \right\} + \sum_{i0, \ k'>0} \frac{4\delta_{k,k'}}{2k+1} \mathcal{F}^{k}(\ell_{i},\ell_{j})\mathcal{F}^{k'}(\ell_{i},\ell_{j}) \\ + \sum_{k, \ k'} \left[\frac{4\delta_{k,k'}}{2k+1} - \frac{1}{(2\ell_{i}+1)(2\ell_{j}+1)} \right] \mathcal{G}^{k}(\ell_{i},\ell_{j})\mathcal{G}^{k'}(\ell_{i},\ell_{j}) \\ -4\sum_{k>0, \ k'} \left\{ \begin{array}{c} \ell_{i} & \ell_{i} & k\\ \ell_{j} & \ell_{j} & k' \end{array} \right\} \mathcal{F}^{k}(\ell_{i},\ell_{j})\mathcal{G}^{k'}(\ell_{i},\ell_{j}) \\ \end{array} \right\}.$$
(37)

The second term $\delta \sigma^2(C)$ reads

$$\delta\sigma^{2}(C) = \frac{N_{1}(4\ell_{2}+2-N_{2})}{(4\ell_{1}+1)4\ell_{1}(4\ell_{2}+1)4\ell_{2}} \left\{ 4(2\ell_{1}+1-N_{1})(2\ell_{2}+1-N_{2})\sigma_{e}^{2}(\ell_{1}^{1},\ell_{2}^{1}) + \left[(N_{1}-1)(4\ell_{2}+1-N_{2}) + (4\ell_{1}+1-N_{1})(N_{2}-1) \right] M_{2}(\ell_{1},\ell_{2}) + \left[(N_{1}-1)(N_{2}-1) + (4\ell_{1}+1-N_{1})(4\ell_{2}+1-N_{2}) \right] M_{3}(\ell_{1},\ell_{2}) \right\} \\ - \frac{2N_{1}(4\ell_{2}+2-N_{2})}{(4\ell_{1}+1)(4\ell_{2}+1)} \left[\frac{(N_{1}-1)(4\ell_{1}+1-N_{1})}{4\ell_{1}(4\ell_{1}-1)} M_{1}(\ell_{1}\ell_{1},\ell_{1}\ell_{2}) + \frac{(N_{2}-1)(4\ell_{2}+1-N_{2})}{4\ell_{2}(4\ell_{2}-1)} M_{1}(\ell_{2}\ell_{2},\ell_{1}\ell_{2}) + \sum_{p \in C_{0}} \frac{N_{p}(4\ell_{p}+2-N_{p})}{(4\ell_{p}+2)(4\ell_{p}+1)} M_{1}(\ell_{1}\ell_{p},\ell_{2}\ell_{p}) \right] \\ - \frac{N_{1}(4\ell_{2}+2-N_{2})}{4(4\ell_{1}+1)(4\ell_{2}+1)} \left[\ell_{1}(\ell_{1}+1) + \ell_{2}(\ell_{2}+1) - 2 \right] \zeta_{\ell_{1}}\zeta_{\ell_{2}}, \tag{38}$$

where the coefficients M_i are defined as

$$M_{1}(\ell_{1}\ell_{1},\ell_{1}\ell_{2}) = \sum_{k>0,\ k'>0} \left[\frac{2\delta_{k,k'}}{2k+1} - \left\{ \begin{array}{c} \ell_{1} & \ell_{1} & k' \\ \ell_{1} & \ell_{1} & k \end{array} \right\} - \frac{1}{(2\ell_{1}+1)(4\ell_{1}+1)} \right] \\ \times \left\{ \begin{array}{c} \ell_{1} & \ell_{1} & k' \\ \ell_{2} & \ell_{2} & 1 \end{array} \right\} \mathcal{F}^{k}(\ell_{1},\ell_{1})\mathcal{F}^{k'}(\ell_{1},\ell_{2}) \\ + \sum_{k>0,\ k'} \left[2\left\{ \begin{array}{c} k & k' & 1 \\ \ell_{2} & \ell_{1} & \ell_{1} \end{array} \right\}^{2} - \left\{ \begin{array}{c} \ell_{2} & \ell_{2} & k \\ \ell_{1} & \ell_{1} & 1 \end{array} \right\} \left\{ \begin{array}{c} \ell_{2} & \ell_{2} & k \\ \ell_{1} & \ell_{1} & k' \end{array} \right\} \\ + \frac{1}{(2\ell_{1}+1)(4\ell_{1}+1)} \left(\frac{2}{3}\delta_{k',1} - \frac{1}{(2\ell_{2}+1)} \right) \left\{ \begin{array}{c} k & k' & 1 \\ \ell_{2} & \ell_{1} & \ell_{1} \end{array} \right\}^{2} \right] \mathcal{F}^{k}(\ell_{1},\ell_{1})\mathcal{G}^{k'}(\ell_{1},\ell_{2}),$$

$$(39)$$

$$M_{1}(\ell_{2}\ell_{2},\ell_{1}\ell_{2}) = \sum_{k>0, \ k'>0} \left[\frac{2\delta_{k,k'}}{2k+1} - \left\{ \begin{array}{c} \ell_{2} & \ell_{2} & k' \\ \ell_{2} & \ell_{2} & k \end{array} \right\} - \frac{1}{(2\ell_{2}+1)(4\ell_{2}+1)} \right] \\ \times \left\{ \begin{array}{c} \ell_{2} & \ell_{2} & k' \\ \ell_{1} & \ell_{1} & 1 \end{array} \right\} \mathcal{F}^{k}(\ell_{2},\ell_{2})\mathcal{F}^{k'}(\ell_{1},\ell_{2}) \\ + \sum_{k>0, \ k'} \left[2\left\{ \begin{array}{c} k & k' & 1 \\ \ell_{1} & \ell_{2} & \ell_{2} \end{array} \right\}^{2} - \left\{ \begin{array}{c} \ell_{1} & \ell_{1} & k \\ \ell_{2} & \ell_{2} & 1 \end{array} \right\} \left\{ \begin{array}{c} \ell_{1} & \ell_{1} & k \\ \ell_{2} & \ell_{2} & k' \end{array} \right\} \\ + \frac{1}{(2\ell_{2}+1)(4\ell_{2}+1)} \left(\frac{2}{3}\delta_{k',1} - \frac{1}{(2\ell_{1}+1)} \right) \right] \mathcal{F}^{k}(\ell_{2},\ell_{2})\mathcal{G}^{k'}(\ell_{1},\ell_{2}), \quad (40)$$

$$M_{1}(\ell_{1}\ell_{p},\ell_{2}\ell_{p}) = 2\sum_{k>0} \frac{1}{2k+1} \left\{ \begin{array}{cc} \ell_{1} & \ell_{1} & k \\ \ell_{2} & \ell_{2} & 1 \end{array} \right\} \mathcal{F}^{k}(\ell_{1},\ell_{p})\mathcal{F}^{k'}(\ell_{2},\ell_{p}) \\ -\sum_{k>0, \ k'} \left\{ \begin{array}{cc} \ell_{1} & \ell_{1} & k \\ \ell_{2} & \ell_{2} & 1 \end{array} \right\} \left[\left\{ \begin{array}{cc} \ell_{1} & \ell_{1} & k \\ \ell_{p} & \ell_{p} & k' \end{array} \right\} \mathcal{G}^{k'}(\ell_{1},\ell_{p})\mathcal{F}^{k}(\ell_{2},\ell_{p}) \\ + \left\{ \begin{array}{cc} \ell_{2} & \ell_{2} & k \\ \ell_{p} & \ell_{p} & k' \end{array} \right\} \mathcal{F}^{k}(\ell_{1},\ell_{p})\mathcal{G}^{k'}(\ell_{2},\ell_{p}) \right] \\ + \sum_{k,k'} \left[2 \left\{ \begin{array}{cc} \ell_{1} & \ell_{p} & k \\ k' & 1 & \ell_{2} \end{array} \right\}^{2} - \frac{1}{2(2\ell_{1}+1)(2\ell_{2}+1)(2\ell_{p}+1)} \right] \mathcal{G}^{k}(\ell_{1},\ell_{p})\mathcal{G}^{k'}(\ell_{2},\ell_{p}),$$

$$(41)$$

$$M_{2}(\ell_{1},\ell_{2}) = \frac{1}{4} \left[-2\sum_{k>0} \left\{ \begin{array}{cc} \ell_{1} & \ell_{1} & k\\ \ell_{2} & \ell_{2} & 1 \end{array} \right\} \mathcal{F}^{k}(\ell_{1},\ell_{2}) + \sum_{k} \left(\frac{4}{3} \delta_{k,1} - \frac{1}{(2\ell_{1}+1)(2\ell_{2}+1)} \right) \mathcal{G}^{k}(\ell_{1},\ell_{2}) \right]^{2},$$

$$(42)$$

and

$$M_{3}(\ell_{1},\ell_{2}) = -\sum_{k>0, k'>0} \left\{ \begin{array}{ccc} \ell_{2} & \ell_{2} & k\\ \ell_{2} & 1 & \ell_{1}\\ k' & \ell_{1} & \ell_{1} \end{array} \right\} \mathcal{F}^{k}(\ell_{1},\ell_{2}) \mathcal{F}^{k'}(\ell_{1},\ell_{2})$$

$$+4\sum_{k>0, k'} \left[\left\{ \begin{array}{ccc} k & k' & 1\\ \ell_{2} & \ell_{1} & \ell_{1} \end{array} \right\} \left\{ \begin{array}{ccc} k & k' & 1\\ \ell_{1} & \ell_{2} & \ell_{2} \end{array} \right\} \\ -\frac{1}{4(2\ell_{1}+1)(2\ell_{2}+1)} \left\{ \begin{array}{ccc} \ell_{1} & \ell_{1} & k\\ \ell_{2} & \ell_{2} & 1 \end{array} \right\} \right] \mathcal{F}^{k}(\ell_{1},\ell_{2})\mathcal{G}^{k'}(\ell_{1},\ell_{2}) \\ -\sum_{k, k'} \left[\left\{ \begin{array}{ccc} \ell_{1} & \ell_{2} & k\\ \ell_{2} & 1 & \ell_{1} \\ k' & \ell_{1} & \ell_{2} \end{array} \right\} - \frac{2\delta_{k',1}}{3(2\ell_{1}+1)(2\ell_{2}+1)} \\ +\frac{1}{4(2\ell_{1}+1)^{2}(2\ell_{2}+1)^{2}} \right] \mathcal{G}^{k}(\ell_{1},\ell_{2})\mathcal{G}^{k'}(\ell_{1},\ell_{2}).$$

$$(43)$$

Finally, the last term $\delta y(C)$, which comes from the shift, reads

$$\delta y(C) = \frac{1}{(4\ell_1 + 1)(4\ell_2 + 1)} \left[\sum_k \left(\frac{2}{3} \delta_{k,1} - \frac{1}{2(2\ell_1 + 1)(2\ell_2 + 1)} \right) N_1(4\ell_2 + 2 - N_2) \mathcal{G}^k(\ell_1, \ell_2) - \sum_{k>0} \left\{ \begin{array}{c} \ell_1 & \ell_1 & k \\ \ell_2 & \ell_2 & 1 \end{array} \right\} N_1(4\ell_2 + 2 - N_2) \mathcal{F}^k(\ell_1, \ell_2) \right].$$

$$(44)$$

References

- R. D. Cowan, The Theory of Atomic Structure and Spectra (University of California Press, Berkeley, 1981).
- [2] S. A. Moszkowski, Prog. Theor. Phys. 28, 1-23 (1962).
- [3] D. Layzer, Phys. Rev. **132**, 2125-2127 (1963).
- [4] C. Bauche-Arnoult, J. Bauche and M. Klapisch, Phys. Rev. A 20, 2424-2439 (1979), Phys. Rev. A 25, 2641-2646 (1982), Phys. Rev. A 33, 2248-2259 (1985).
- [5] J. Bauche and C. Bauche-Arnoult, Comp. Phys. Rep. 12, 2-28 (1990).
- [6] J.-C. Pain, High Energy Density Phys. 9, 392-401 (2013).
- [7] F. Gilleron, J. Bauche and C. Bauche-Arnoult, J. Phys. B: At. Mol. Opt. Phys. 40, 3057-3074 (2007).
- [8] J Bauche, C. Bauche-Arnoult, E. Luc-Koenig, J.-F. Wyart, and M. Klapisch, Phys. Rev A. 28, 829-835 (1983).
- [9] J.-C. Pain, F. Gilleron, J. Bauche and C. Bauche-Arnoult, High Energy Density Phys. 5, 294-301 (2009).
- [10] F. Gilleron, J.-C. Pain, Q. Porcherot, J. Bauche and C. Bauche-Arnoult, High Energy Density Phys. 7, 277-284 (2011).
- [11] A. Kynienė and R. Karazija, Phys. Scr. 70, 288-294 (2004).
- [12] R. Karazija, Lith. J. Phys. 54, 205-216 (2014).
- [13] J. Bauche, C. Bauche-Arnoult, J.-F. Wyart, P. Duffy and M. Klapisch, Phys. Rev. A 44, 5707-5714 (1991).
- [14] G. O'Sullivan et al., J. Phys. B: At. Mol. Opt. Phys. 32, 1893-1922 (1999).

- [15] E. U. Condon and G.H. Shortley, The Theory of Atomic Spectra (Cambridge University Press, Cambridge, 1935).
- [16] L. J. Curtis, Phys. Rev. A 40, 6958-6968 (1989).
- [17] L. J. Curtis, Physica Scripta. 62, 31-35 (2000).
- [18] H. C. Wolfe, Phys. Rev. 41, 443-458 (1932).
- [19] F. Gilleron and J.-C. Pain, High Energy Density Phys. 5, 320-327 (2009).
- [20] J.-C. Pain, F. Gilleron and T. Blenski, Laser. Part. Beams **33**, 201-210 (2015).
- [21] J.-C. Pain and F. Gilleron, High Energy Density Phys. 15 30-42 (2015).
- [22] J. Bauche and P. Cossé, J. Phys. B: At. Mol. Opt. Phys. 30, 1411-1425 (1997).
- [23] H. Weyl, The theory of groups and quantum mechanics (Dover Publications, New York, 1950).
- [24] B. G. Wybourne, Symmetry Principles and Atomic Spectroscopy (Wiley Interscience, New-York, 1970).
- [25] B. R. Judd, Group Theory for atomic shells, Atomic, Molecular & Optical Physics Handbook, edited by G. W. F. Drake, AIP Press, New York (1996).
- [26] J.-C. Pain, F. Gilleron, J. Bauche and C. Bauche-Arnoult, J. Phys. B: Atom. Mol. Opt. Phys. 45, 135006 (2012).
- [27] J. Bauche, C. Bauche-Arnoult and O. Peyrusse, Atomic Properties in Hot Plasmas (Springer, New York, 2015).
- [28] R. Karazija and L. Rudzikaite, Litov. Fiz. Sb. 28, 294-307 (1988).