arXiv:1608.00581v1 [cond-mat.mes-hall] 1 Aug 2016

Electron Teleportation in Multi-Terminal Majorana Islands: Statistical Transmutation and Fractional Quantum Conductance

Karen Michaeli¹, L. Aviad Landau,² Eran Sela,² Liang Fu³

¹ Department of Condensed Matter Physics, The Weizmann Institute of Science, Rehovot 76100, Israel

² Raymond and Beverly Sackler School of Physics and Astronomy, Tel-Aviv University, Tel Aviv 69978, Israel

³ Department of Physics, Massachusetts Institute of Technology, Cambridge, MA 02139, USA

We study a topological superconductor island with spatially separated Majorana modes coupled to multiple normal metal leads by single electron tunneling in the Coulomb blockade regime. We show that low-temperature transport in such Majorana island is carried by an emergent chargeboson composed of a Majorana mode and an electron from the leads. This transmutation from Fermi to Bose statistics has remarkable consequences. For noninteracting leads, the system flows to a non-Fermi liquid fixed point, which is stable against tunnel couplings anisotropy or detuning away from the charge-degeneracy point. As a result, the system exhibits a universal conductance at zero temperature, which is a fraction of the conductance quantum, and low-temperature corrections with a universal power-law exponent. In addition, we consider Majorana islands connected to interacting one-dimensional leads, and find different stable fixed points near and far from the charge-degeneracy point.

PACS numbers: 74.20.Rp, 74.20.Mn, 74.45.+c

Majorana modes are an unusual type of quasiparticles in topological superconductors, consisting of localized electron and hole excitations in an equal superposition [1–3]. The presence of spatially separated Majorana modes in a macroscopic topological superconductor gives rise to degenerate ground states that are locally indistinguishable and topologically protected. In a mesoscopic superconductor island with Majoranas (a Majorana island), however, these ground states partially split into two charge-parity sectors with the total number of electrons being even and odd respectively; this energy splitting is unrelated to Majorana mode hybridization, but comes from the charging energy and can be tuned by a gate voltage [4, 5]. This tunability enables electric control of Majoranas as well as new schemes of braiding and quantum computation based on mesoscopic topological superconductor devices [6–13].

The interplay between Majorana modes and charging energy gives rise to a variety of topological quantum phenomena at the mesoscopic scale. One example is transport through a topological superconductor island with two spatially separated Majorana modes, each connected to a normal metal lead by electron tunneling [4, 14, 15]. Theory [4] predicts that an unusual resonant tunneling process involving two *distant* Majoranas gives rise to a phase-coherent charge-e transport dubbed electron teleportation, exhibiting a conductance peak when the island is at a charge-degeneracy point. In a recent groundbreaking experiment [16] on proximitized nanowires under a magnetic field —a promising platform for topological superconductivity [17-20], 1e-periodic zero-bias conductance through the superconducting island has been observed in the Coulomb blockade regime, providing experimental support for electron teleportation via Majorana modes.

In this work, we study multi-terminal charge transport through a Majorana island connected with M > 2 leads, each tunnel coupled to a Majorana zero mode, as shown in Fig. 1. We assume these Majoranas are far apart and have vanishing wavefunction hybridization. The charge on the island is tuned by a gate voltage. This type of Majorana islands have recently been fabricated [21, 22] and attracted considerable interest.

Our study is also motivated by recent theoretical breakthroughs [23–36], especially the seminal works of Béri-Cooper [23] and Altland-Egger [24], predicting a "topological Kondo effect" in the Coulomb valley regime where the charge of the topological superconductor island is fixed. Under this condition, the Majorana degrees of freedom are *constrained* to be in a given fermion parity sector and collectively form a SO(N) impurity "spin", which interacts with bosonic excitations in the leads. Remarkably, this interaction gives rise to a non-Fermiliquid fixed point without fine tuning. However, since the Kondo temperature is exponentially small, the intriguing phenomena associated with the topological Kondo fixed point is only accessible at very low temperature [29].

Our work focuses on charge transport in multi-terminal Majorana islands in the vicinity of the charge-degeneracy point, which until now has not been studied. At this point, the charge on the island fluctuates between N_0 and $N_0 + 1$ as electrons tunnel in and out of it. Consequently, the conductance at high temperature exhibits a Coulomb blockade peak on resonance, and the Majorana degrees of freedom are *unconstrained* but correlate with the charge parity [4, 5]. Since charging energy permits only two charge states on the island, tunneling events at different leads are interrelated.

As we show, due to high-order tunneling processes that build up quantum coherence, the system flows from the unstable weak-tunneling regime to the strong-coupling regime. We find that the strong-coupling limit of Majorana islands connected with electron leads is described by a non-Fermi liquid fixed point, which is stable against

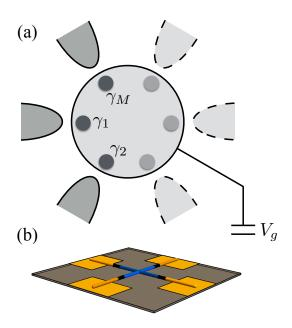


FIG. 1: (a) Device schematics: a topological superconductor island with spatially-separated Majorana modes coupled to M normal leads. A gate voltage V_g tunes the charge on the island. (b) A possible realization of our setup with M = 4 using nanowires coated with a superconducting layer (blue). An external magnetic field drives each proximitized wire into a topological superconductor phase hosting two Majorana mods at the ends, which are separated from the normal leads (orange) by a tunnel junction (black).

gate voltage detuning away from the charge-degeneracy point and anisotropy of tunnel couplings between the island and the leads. The zero-temperature conductance at this fixed point is *universal* and a *fraction* of the conductance quantum,

$$G_{ii} = -\frac{2(M-1)e^2}{Mh}$$

$$G_{ij} = \frac{2e^2}{Mh}, \text{ for } i \neq j$$
(1)

where G_{ij} relates the voltage on lead j to the current in lead i via the relation $I_i = \sum_{j=1}^{M} G_{ij}V_j$. Furthermore, the low-temperature correction to the conductance has a power-law temperature dependence with a universal exponent 2(M-2)/M. Importantly, at the chargedegeneracy point, the crossover from high-temperature Coulomb blockade regime to the universal conductance Eq. (1) occurs at a temperature which is parametrically higher than the Kondo temperature in the Coulomb valley regime, see Fig.2. This greatly facilitates experimental observation of the non-Fermi liquid behavior and the universal conductance associated with electron teleportation in multi-terminal Majorana islands.

The Majorana nature of zero modes in the island is essential for the interesting physics described here. As we will show explicitly, Majoranas bind with electrons in the leads to create a new type of emergent particle—a charge-*e* boson, which governs conduction through the island at low temperature. Because of this transmutation from Fermi to Bose statistics, a Majorana island connected with *electron* leads becomes equivalent to a particle interacting with *bosonic* reservoirs and undergoing quantum Brownian motion. This mapping then allows us to completely solve the problem of Majorana islands using a known strong-weak coupling duality [37].

Model.– Our multi-terminal Majorana island setup, shown in Fig. 1, is described by the Hamiltonian $H = H_{\text{leads}} + H_{\text{island}} + H_{\text{T}}$. The superconducting island is capacitively coupled to a gate which determines its charging energy E_c and average occupancy n_g as

$$H_{\text{island}} = E_c \left(\hat{N} - n_g \right)^2.$$
⁽²⁾

Here \hat{N} is the electron number operator of the island. Importantly, due to the presence of zero-energy Majorana modes, the topological superconductor island admits an odd number of electrons on equal footing with an even number of electrons, without paying the energy cost of the superconducting gap (which is assumed to be the largest energy scale). Hence, the electron number N is allowed to be either even or odd.

The island is coupled to the leads via single-electron tunneling described by [4]

$$H_{\rm T} = \sum_{j=1}^{M} t_j \psi_j^{\dagger}(0) \gamma_j e^{-i\hat{\theta}/2} + \text{H.c.}, \qquad (3)$$

where $\psi_j^{\dagger}(0)$ creates an electron at the end of lead j. $\gamma_1, ..., \gamma_M$ are Majorana mode operators with the defining property

$$\gamma_j^{\dagger} = \gamma_j, \ \{\gamma_i, \gamma_j\} = 2\delta_{ij}. \tag{4}$$

These Majorana modes are assumed to be far apart without direct coupling. The superconducting phase $\hat{\theta}$ is conjugate to the electron number \hat{N} , with the commutation relation $[\hat{\theta}, \hat{N}] = 2i$, so that $e^{\pm i\hat{\theta}/2}$ changes the number of electrons in the island by ± 1 . As a single electron tunnels in (out of) the island from (to) the leads, the tunneling operator Eq. (3) simultaneously flips the fermion parity of the island—which is encoded in Majorana degrees of freedom—and changes the charge on the island by $\pm e$.

We specialize to the case where E_c dominates over both the temperature T and the level broadening induced by coupling to leads $\Gamma = \sum_j \Gamma_j = \sum_j \rho t_j^2$, where ρ is the density of states at the leads. Then, for the range of gate voltages corresponding to $N_0 < n_g < N_0 + 1$, only two charge states with $N = N_0$ and $N_0 + 1$ are relevant at low energy. We denote these two charge states by a pseudospin $\sigma^z = \mp 1$, and project the full Hamiltonian H to the low-energy Hilbert space to obtain

$$H = H_{\text{leads}} + \sum_{j=1}^{M} \left(t_j \psi_j^{\dagger} \sigma^- \gamma_j + \text{H.c.} \right) + \Delta_g \sigma^z, \quad (5)$$

where $2\Delta_g \equiv 2E_c(N_0 - n_g + 1/2)$ is the energy difference of the two charge states.

At high temperatures (yet lower than E_c), the conductance through the Majorana island exhibits a resonance peak as the gate voltage is swept across the chargedegeneracy point $\Delta_g = 0$. Near this point and to leading order in tunnel coupling, the conductance peak is described by conventional sequential tunneling through an impurity level [7]:

$$G_{ij} = \frac{e^2}{h} \frac{\Gamma_i \left(\Gamma_j / \Gamma - \delta_{ij}\right)}{4T \cosh^2(\Delta_g / T)}.$$
 (6)

Coherent tunneling processes due to the Majorana modes manifest themselves in higher-order corrections in Γ/T , and thus the crossover into the strong-coupling limit occurs at $T \sim T^* \equiv \Gamma$ (see Fig. 2).

Statistical Transmutation.– To obtain the multiterminal conductance at low temperature requires a nonperturbative strong-coupling analysis. First, without loss of generality, we model the noninteracting electrons in the leads as chiral fermions moving in infinite onedimensional wires:

$$H_{\text{leads}} = \frac{1}{2\pi} \sum_{j=1}^{M} \int_{-\infty}^{\infty} dx \, v \psi_j^{\dagger} i \partial_x \psi_j, \tag{7}$$

where ψ_j^{\dagger} at different leads anticommute, $\{\psi_i^{\dagger}(x), \psi_j^{\dagger}(x')\} = \{\psi_i^{\dagger}(x), \psi_j(x')\} = 0 \text{ for } i \neq j.$

We note that the tunneling operator shown in Eqs. (3) and (5) involves a product of an electron operator (ψ_j^{\dagger}) or ψ_j) and the self-adjoint Majorana operator γ_j . Such bilinear operators defined at different leads are *bosonic* and *mutually-commuting*,

$$[\psi_i^{\dagger}(x)\gamma_i,\psi_j^{\dagger}(x')\gamma_j] = [\psi_i^{\dagger}(x)\gamma_i,\psi_j(x')\gamma_j] = 0, \quad (8)$$

for $i \neq j$. This all-commuting condition allows us to bosonize $\{\psi_j^{\dagger}(x)\gamma_j\}$ into M independent chiral boson fields:

$$\psi_j^{\dagger}(x)\gamma_j \sim e^{i\varphi_j(x)}, \ j = 1, ..., M.$$
(9)

Details of this bosonization procedure can be found in the appendix.

After bosonization the imaginary-time action describing the leads is given by:

$$S_{\text{leads}} = \frac{1}{4\pi} \sum_{j=1}^{M} \int_{-\infty}^{\infty} dx \int d\tau \partial_x \varphi_j (v \partial_x \varphi_j - i \partial_\tau \varphi_j), \quad (10)$$

and the tunneling term at x = 0 becomes

$$S_{\rm T} = \sum_{j=1}^{M} \int d\tau \ t_j e^{i\varphi_j(0,\tau)} \sigma^- + \text{H.c..}$$
(11)

We have thus made an exact transformation mapping the problem of *electron* tunneling between a Majorana

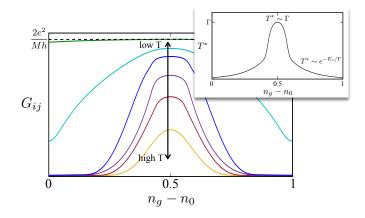


FIG. 2: The conductance of multi-terminal Majorana islands $(M \geq 3)$ between any two normal leads as a function of gate voltage is plotted for various temperatures. At high temperature, the conductance shows a Coulomb blockade peak near the charge-degeneracy point $n_g = 1/2$, see Eq. (6). At low temperatures $T \ll T^*$ the conductance takes a universal form, Eq. (17), and approaches the universal conductance $\frac{2e^2}{Mh}$ at T = 0. Conductance curves at intermediate temperatures are interpolations between the two limits. The inset shows the strong dependence of the crossover temperature T^* on the gate voltage: it is maximal and of the order of the level broadening Γ at the Coulomb peak $(n_g = 1/2)$, and becomes exponentially small in the Coulomb valley, corresponding to the Kondo temperature.

island and leads to a problem of *boson* hopping between an impurity level and reservoirs. This transformation is enabled by the presence of Majorana modes, which bind with electrons in the leads to form charge-e bosons. To appreciate the importance of Majorana-enabled statistical transmutation, it is instructive to compare and contrast teleportation through Majorana islands with resonant tunneling through a single-particle energy level in a quantum dot. In both cases, the charge on the island or the dot fluctuates between two values differing by 1e. Consider the sequence of successive tunneling events shown in Fig. 3 that exchanges two electrons on lead 1 and 3 via lead 2. The amplitude of this exchange process in a perturbative expansion in powers of the tunneling operator is negative for resonant tunneling in a quantum dot as expected for such free fermion problem. However, by a straightforward calculation using Eq. (5), one finds this amplitude is positive for teleportation in Majorana islands, showing that the effective charge carrier here is a boson. This comparison explains why the bosonized action for Majorana islands, Eq. (11), does not apply to resonant tunneling through an energy level; the latter problem involves Klein factors necessary for keeping track of electron's Fermi statistics [39]. We note that exchange processes are present only for setups with more than two leads. Therefore, electron teleportation in twoterminal Majorana islands [4] is a special case where the effect of statistical transmutation is nulled.

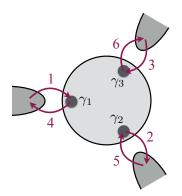


FIG. 3: A sequence of six successive tunneling events that exchanges two electrons on leads 1 and 3 via lead 2. The amplitude of this process is positive for electron teleportation in a Majorana island, unlike the negative sign for resonant tunneling into a single-particle state. This sign change demonstrates that the effective charge carrier is bosonic rather than fermionic.

Mapping to quantum Brownian motion. – We start the strong-coupling analysis by studying Majorana islands at the charge-degeneracy point $\Delta_g = 0$ and with equal tunnel couplings to all leads: $t_1 = t_2 = \ldots = t_M \equiv J_{\perp}$. The bosonized action in Eqs. (10) and (11) is then equivalent to the action of quantum Brownian motion (QBM) of a particle in a periodic potential, as shown by Yi and Kane [37]. To see this mapping, we integrate out the degrees of freedom away from x = 0 in the leads to obtain a 0 + 1-dimensional action in terms of the boson phase fields $(\varphi_1, \ldots, \varphi_M)|_{x=0} \equiv \vec{\varphi}$, given by $S = S_0 + S_T$ where

$$S_0 = \frac{1}{(2\pi)^2} \int d\omega |\omega| |\vec{\varphi}(\omega)|^2, \qquad (12)$$

describes the leads, and

$$S_T = J_\perp \sum_j e^{i\sqrt{2}\vec{\varphi} \cdot \vec{R}_0^{(j)}} \sigma^- + \text{H.c}, \qquad (13)$$

describes the tunneling between the leads and the island. Here $\vec{R}_0^{(j)}$ is a *M*-dimensional vector whose *j*-th component is $\frac{1}{\sqrt{2}}$ and other components are all zero, so that $\vec{\varphi} \cdot \vec{R}_0^{(j)} = \varphi_j(0)/\sqrt{2}$. We have included the normalization factor $\sqrt{2}$ in Eq. (13) so that the scaling dimension of S_T is equal to $|R_0|^2 = \frac{1}{2}$ (for more details see Appendix).

We now identify $\vec{\varphi}$ as the momentum of a particle coupled to a dissipative bath. The number of charges carriers in the leads $(n_1, ..., n_M)$ —which is conjugate to $\vec{\varphi}$ —corresponds to the particle's coordinate \vec{r} . For small J_{\perp} , the action S describes QBM of this particle in a strong periodic potential, whose minima are located at $\sum_{j=1}^{M} n_j \cdot (\sqrt{2}\vec{R}_0^{(j)})$. Specifically, S_0 determines the amount of dissipation, and S_T , being a translation operator, generates a small probability of particle hopping between two adjacent potential minima connected by the lattice vector \vec{R}_0 .

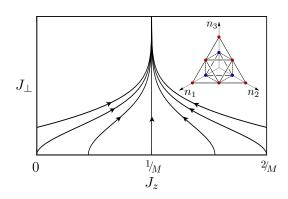


FIG. 4: Renormalization group (RG) flow in the weakcoupling regime showing a Toulouse-like limit at $J_z^* = 1/M$. There, the bosonized action for electron teleportation in Majorana islands Eq. (15) is equivalent to quantum Brownian motion on the M-1 dimensional honeycomb lattice (shown for M = 3 in the inset), whose sites correspond to allowed charge configurations of the leads.

In our setup, the sum of all charges on the leads $\sum_j n_j$ may only fluctuate by 1 due to charge conservation and the restriction of two allowed charge states N_0 and N_0+1 on the island. This implies that the Brownian particle is only allowed to hop on two adjacent lattice planes perpendicular to the direction $\hat{R}_{\perp} = \frac{1}{\sqrt{M}}(1, 1, ..., 1)$. For M = 3, the potential minima of the Brownian particle form a corrugated honeycomb lattice, consisting of two triangular sublattices, as illustarted in Fig. 4. For M > 3, the particle hops on the generalization of corrugated honeycomb lattices in M - 1 dimensions. The two sublattices correspond to $\sigma^z = \pm 1$, hence the particle hopping described by Eq. (13) alternates between the two sublattices.

For noninteracting electron leads, the hopping operator Eq. (13) has a scaling dimension given by $|R_0|^2 = 1/2 < 1$, which is relevant at the disconnected fixed point $J_{\perp} = 0$. Thus the strong potential limit of QBM, described in terms of particle hopping between deep potential minima, is unstable and flows under RG to a different fixed point.

To identify this new fixed point, we first note that before integrating out degrees of freedom in the leads, a new term $\frac{v}{2}J_z\sigma^z\sum_j\partial_x\varphi_j(x)\delta(x)$ is generated in the RG process. The perturbative RG equations for the two coupling constants J_{\perp} and J_z are:

$$\frac{dJ_z}{dl} = J_{\perp}^2 (1 - MJ_z),$$

$$\frac{dJ_{\perp}}{dl} = \frac{1}{2}J_{\perp} + J_{\perp}J_z [1 - (M/2)J_z].$$
(14)

The resulting RG flow, plotted in Fig. 4, shows that J_z , even with initial value of 0, flows to a Toulouse-like point in which $J_z^* = 1/M$. At this point, a unitary transformation $U = e^{i\sigma^z \sum_j \varphi_j(0)/(2M)}$ eliminates the J_z term from the action, similar to the analysis of Ref. [37]. After performing the transformation, the hopping operator, Eq. (13), becomes

$$S_T^* = J_{\perp} \sum_{j=1}^{M} e^{i\sqrt{2}\vec{\varphi} \cdot \vec{R}_{\parallel}^{(j)}} \sigma^- + \text{H.c.}, \qquad (15)$$

where the vectors $\vec{R}_{\parallel}^{(1)}, ..., \vec{R}_{\parallel}^{(M)}$ are all orthogonal to $\hat{R}_{\perp} = \frac{1}{\sqrt{M}}(1, 1, 1..)$ and have the length $|R_{\parallel}| = \sqrt{1 - 1/M}|R_0|$. Importantly, the total charge field $\varphi_c = \vec{\varphi} \cdot \hat{R}_{\perp}$ which corresponds to the motion of the Brownian particle along the \hat{R}_{\perp} direction, disappears from S_T^* . As a result, the motion along \hat{R}_{\perp} is decoupled from the motion in the perpendicular direction, which is spanned by the remaining M - 1 linearly independent vectors appearing in S_T^* . Therefore, independent of the bare coupling constant J_z , the system flows to the Toulouse limit with an action $S_0 + S_T^*$ that is equivalent to QBM on a (M - 1)-dimensional honeycomb lattice.

The hopping between deep potential minima of the honeycomb lattice has a scaling dimension given by $|R_{\parallel}|^2$, which is smaller than 1 for all M, and thus is a relevant operator. As a result, the hopping amplitude J_{\perp} grows, or equivalently the periodic potential weakens in the RG process. Next, we consider the limit of vanishing periodic potential, or QBM in free space. We analyze its stability against applying a periodic potential with the same periodicity as the original honeycomb lattice [37]. Such a potential can be decomposed into Fourier components: $U(\vec{r}) = \sum_{\vec{G}} v_{\vec{G}} e^{i\vec{G}\cdot\vec{r}}$, where \vec{G} is the reciprocal lattice vector defined by $\vec{G} \cdot \vec{R}$ = integer for any Bravais lattice vector \vec{R} of the honeycomb lattice. The scaling dimension of the $v_{\vec{G}}$ component of the perturbation is given by $|\vec{G}|^2$ (see Appendix). The shortest reciprocallattice vector \vec{G}_0 is of length $\sqrt{2(1-1/M)}$. Therefore, the periodic potential $U(\vec{r})$ is marginal for M = 2, and irrelevant for M > 2. As argued by Yi and Kane [37], the contrasting stability in the limit of strong and weak potential $U(\vec{r})$ implies that the periodic potential flows to zero in the RG process, leading to QBM in free space as the infrared fixed point.

We now turn to Majorana islands detuned away from the charge-degeneracy point and/or having unequal coupling to the leads. In the QBM formulation, the deviation from $\Delta_g \sigma^z = 0$ makes the two sublattices of the honeycomb lattice inequivalent. Unequal tunnel couplings described by $\sum_j \delta_j e^{i\varphi_j(0)} \sigma^- + \text{H.c.}$ make the honeycomb lattice spatially anisotropic. Both perturbations correspond to deformations of the honeycomb lattice that lower its crystal symmetry but does not alter its periodicity. As such, they are irrelevant at the free QBM fixed point as shown by our stability analysis. We thus conclude that the strong-coupling limit of Majorana islands connected with M > 2 noninteracting electron leads is a non-Fermi liquid fixed point that maps to QBM in free space and is stable against asymmetric coupling to leads and gate voltage detuning away from the charge-degeneracy point.

Universal conductance and low-temperature correc-

tions. The isotropy of QBM in free space implies that at the infrared fixed point, all off-diagonal components of the multi-terminal conductance matrix are equal: $G_{ij} = G_0$ for $i \neq j$. Current conservation then implies that $G_{ii} = -\sum_{j\neq i} G_{ij} = -(M-1)G_0$. To determine G_0 , let us consider the following setup: we apply a voltage $V_1 = V/2$ on the first lead, $V_2 = -V/2$ on the second lead, and $V_j = 0$ for all other leads. By definition, the resulting current is

$$I_2 = \sum_{j=1}^{M} G_{2j} V_j = M G_0 V/2 = -I_1, \qquad (16)$$

while $I_j = 0$ in all other leads. Finding the current $I_{1,2}$ for this particular voltage setup will then yield G_0 , thus the entire matrix G_{ij} . The voltage V_j couples to the charges on lead n_i , and hence corresponds to adding a linear potential to the coordinate of the Brownian particle r_i . The uniform force field in the direction (1, -1, 0...0)and the coupling to the dissipative bath, give rise to a nonzero steady-state velocity in this direction. Since QBM in free space is spatially isotropic and direction independent, the steady-state velocity is independent of spatial dimensionality M-1, and hence so is the current $I_{1,2}$. For M = 2 it was shown [4] that a Majorana island with equal tunnel couplings to two leads maps to resonant electron tunneling, for which $I_2 = -I_1 = \frac{e^2}{h}V$. There-fore, equating the known result for M = 2 and Eq. (16) we obtain $G_0 = \frac{2e^2}{Mh}$ for all M, yielding the universal multi-terminal conductance in Eq. (1). It is interesting to note that in the limit $M \to \infty$, the conductance G_{ii} which determines the total current through the island approaches $2e^2/h$, which is identical to the conductance from resonant Andreev reflection from a single Majorana mode in a grounded superconductor. This is consistent with the expectation that coupling the island to a large number of leads makes it effectively grounded.

At finite but low temperature, corrections to the conductance are governed by the leading irrelevant operator at the infrared fixed point. In the QBM formulation, this operator corresponds to adding a weak honeycomb potential, which has the scaling dimension $\Delta_M = \frac{2(M-1)}{M}$. This gives rise to a universal power-law correction to the conductance at low temperature,

$$G_{i\neq j} = \frac{e^2}{h} \left[\frac{2}{M} - c \left(\frac{T}{T^*} \right)^{2\Delta_M - 2} \right], \qquad (17)$$

where c is a constant of order 1. The temperature T^* depends strongly on the gate voltage: near the chargedegeneracy point $T^* \sim \Gamma$ is significantly higher than in the Kondo regime $\sim e^{-E_c/\Gamma}$. Consequently, coherence effects become important at higher temperatures for $\Delta_g \approx 0$, and the conductance approaches its zerotemperature universal value faster (see Fig. 2).

Kondo regime– When the gate voltage is tuned to the Coulomb valley ($\Delta_q \gg T, \Gamma$), the charge on the island

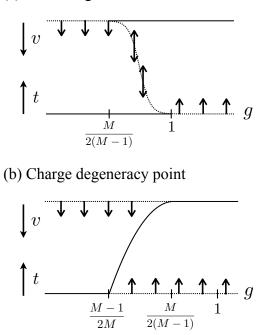


FIG. 5: Phase diagrams and RG flows for a Majorana island connected to M electron leads, in the Kondo regime (a) and near the charge-degeneracy point (b), as a function of the Luttinger parameter q characterizing the strength of interaction in the leads (q = 1 for noninteracting leads). In both (a) and (b), stable (unstable) fixed points are marked by solid (dashed) lines. The lower line corresponds to the weak coupling limit of the island and the leads $(t \rightarrow 0)$. The upper line corresponds to the strong-coupling limit that maps to quantum Brownian motion in a weak periodic potential $(v \to 0)$. In the Kondo regime, the weak coupling limit is stable for arbitrarily weak repulsive interactions g < 1. In contrast, near the charge-degeneracy point this limit is unstable: it flows to the strong-coupling fixed point for $\frac{M}{2(M-1)} < g < 1$, and to a stable intermediate fixed point for $\frac{M-1}{2M} < g < \frac{M}{2(M-1)}$. These flow diagrams are generalizations of the result of Ref. [37] for M = 3 to all M.

is fixed to an integer N_0 . As a result, electrons can no longer hop into or out of the island. Instead, virtual tunneling processes give rise to an effective exchange interaction that transfers charge between the leads while switching the state of Majoranas within a fermion parity sector given by $N_0 \mod 2$. This Kondo-type interaction $H_{\rm K}$ can also be derived from our model, Eq. (5), via second-order perturbation theory in t_i , which yields [23]

$$H_{\rm K} = \sum_{i \neq j}^{M} \lambda_{ij} (\psi_i^{\dagger} \psi_j - \psi_j^{\dagger} \psi_i) O_{ij}, \qquad (18)$$

where $O_{ij} = \gamma_i \gamma_j$ are SO(M) generators satisfying the Clifford algebra, and the Kondo coupling is $\lambda_{ij} \propto t_i t_j / \Delta_q$.

As shown by Béri [25], this Kondo problem of bosonic nature directly maps to QBM on a triangular lattice. 6

This mapping can also be understood in our formulation: a large Δ_q adds a strong sublattice potential to the corrugated honeycomb lattice, so that the Brownian particle hops between sites on the low-energy sublattice via virtual transitions through the high-energy sublattice. Importantly, the hopping operator H_K in the Kondo regime is marginally relevant and sets the length of the triangular lattice vector to be $|\vec{R}| = 1$. Analysis of Majorana islands in the Kondo regime [25] reveals that for noninteracting leads the strong-coupling fixed point also maps to QBM in free space, which is the same as the fixed point we found in the vicinity of $\Delta_q = 0$ (see also Appendix). Thus, we conclude that despite having significantly different conductance in the high-temperature Coulomb peak and Coulomb valley regime, the system exhibits the universal conductance Eq. (1) at T = 0, independent of the gate voltage. Our result generalizes Ref. [25] where the T = 0 conductance was found in the Kondo regime. However, as we show below, the Coulomb peak and Coulomb valley regime of a Majorana island flow to different infrared fixed points for repulsive interactions in the leads.

Interacting leads- The QBM formulation provides a unified framework for analyzing Majorana islands both in the vicinity of the charge-degeneracy point and in the Kondo regime. Although up to here we have considered noninteracting electron leads, the generalization to the interacting case is straightforward. To study interaction effects, we only need to identify the change in the lengths of the direct and reciprocal lattice vectors, given by $|R_0| \to |R_0|/\sqrt{g}$ and $|G| \to \sqrt{g}|G|$, where g is the Luttinger parameter [37]. Therefore, in the Kondo regime $(|\vec{R}| = 1/\sqrt{g})$, arbitrarily weak repulsive interactions g < 1 make H_K irrelevant, so that the limit of decoupled Majorana island and leads is stable against weak tunnel couplings. As the couplings $\lambda_{i,j}$ increase above a critical value, the system undergoes a quantum phase transition [24, 25] into the strong-coupling fixed point (see Fig. 5).

In contrast, near the charge-degeneracy point, electron tunneling into the Majorana island $S_{\rm T}$ remains a relevant operator over a finite range of interaction strengths. Since $|\vec{R}_{||}| = \sqrt{(M-1)/(2Mg)}$ and $|\vec{G}| = \sqrt{2g(M-1)/M}$, we obtain that for $g > \frac{M}{2(M-1)}$, the system flows from the unstable weak-tunneling to the stable strong-coupling fixed point. For stronger repulsive interactions $\frac{M-1}{2M} < g < \frac{M}{2(M-1)}$ a stable fixed point occurs at intermediate coupling strengths (see Fig. 5).

To conclude, our work predicts a set of remarkable transport phenomena in multi-terminal Majorana islands in the vicinity of the charge-degeneracy point, including a universal fractional quantum conductance at zero temperature, and its universal power-law correction at low temperature. Observation of such phenomena will clearly demonstrate the Majorana nature of zero modes in a superconductor island, defined by the operator algebra Eq. (4) and acting as a charge-neutral Fermi-Bose Acknowledgements: We thank Ian Affleck, Moshe Goldstein, Charlie Kane, Charlie Marcus and Michal Papaj for helpful discussions. This work is supported by David and Lucile Packard Foundation (LF), Israel Science Foundation Grant No. 1243/13, and the Marie Curie CIG Grant No. 618188 (ES), as well as the the Minerva Foundation (KM).

Appendix A: Detailed study of the phase diagram

In the main text we described the mapping of Majorana islands coupled to M leads onto a QBM model. Here we elaborate on the various steps of the derivation and the analysis of the phase digram (Fig. 5). We start with bosonization of the leads and integration of all degrees of freedom away from x = 0. The resulting effective action describes a particle subject to a periodic potential, and coupled to a dissipative bath. Within this QBM model we calculate the scaling dimensions of various allowed perturbations, and study the weak- and strong-tunneling limits near the charge-degeneracy point and in the Kondo regime.

1. Bosonization

We start the bosonization procedure by mapping the model system described above onto a spin chain. For this purpose, we describe the leads as chains of fermions

$$H_{\text{lead}} = \mathcal{J} \sum_{j=1}^{M} \sum_{m=1}^{\infty} c_{j,m}^{\dagger} c_{j-1,m} + \text{H.c.},$$
 (A1)

where the lattice constant is set to unity and the hopping parameter \mathcal{J} is fixed to reproduce the density of states in the leads $\rho = (4\pi \mathcal{J})^{-1}$. The creation (annihilation) operator at the boundary site m = 0 is identified with the boundary field operator $\psi_j^{\dagger}(0) = c_{j,0}^{\dagger}$ ($\psi_j(0) = c_{j,0}$). In general, the standard Jordan-Wigner transformation that maps one-dimensional fermions onto a spin chain fails for a system of M > 2 semi-infinite wires joined at a single point. When the one-dimensional wires are coupled to the Majorana island, we can define commuting spin operators as a product of electron operators in the leads and the corresponding Majorana mode operators:

$$S_{j,m}^+ = c_{j,m}^\dagger \gamma_j. \tag{A2}$$

Correspondingly, the Hamilton can be expressed in terms of M xy-spin chains, all connected at the origin to the spin operator of the island:

$$H = \sum_{j=1}^{M} \left[\mathcal{J} \sum_{m=1}^{\infty} S_{j,m}^{+} S_{j,m+1}^{-} + t_j S_{j,1}^{+} \sigma^{-} + \text{H.c.} \right] + \Delta_g \sigma^z.$$
(A3)

In this description of the system, the Majorana operators disappear from the Hamiltonian, manifesting the Bose statistics of the charge carriers in the leads.

Next we express the spin operators in each chain in terms of left (φ^L) and right (φ^R) moving chiral modes $S_j^+(x) \sim e^{ik_F x} e^{i\varphi_j^R(x)} + e^{-ik_F x} e^{i\varphi_j^L(x)}$, where $0 \leq x < \infty$. However, we find it more convenient to describe each lead as an infinite chain $-\infty < x < \infty$, and express the spin operators in term of a *single* chiral mode:

$$S_j^+(x) \sim e^{ik_F x} e^{i\varphi_j(x)},\tag{A4}$$

where $\varphi_j(x) = \varphi_j^L(x)\theta(x) + \varphi_j^R(-x)\theta(-x)$. The chiral operators obey the commutation relations $[\varphi_i(x), \partial_x \varphi_j(x')] = 2\pi i \delta(x - x') \delta_{ij}$, and the conjugate operators can be identified as the electron density operators $\rho_j(x) = \frac{1}{2\pi} \partial_x \varphi_j(x)$. This is because $e^{i\varphi_j(x)}$ changes the total charge by 1, and similarly $e^{2\pi i \rho_j(x)}$ shifts the phase by 2π . The imaginary-time action of the leads, corresponding to the first term in Eq. (A3), can be written in terms of the phase fields $\varphi_j(x, \tau)$ as

$$S_{\text{leads}} = (A5)$$
$$- \frac{1}{4\pi} \sum_{j=1}^{M} \int_{0}^{\beta} d\tau \int dx \left[\varphi_{j}(x,\tau) \partial_{x} (v \partial_{x} - i \partial_{\tau}) \varphi_{j}(x,\tau) \right].$$

Here, $\beta = T^{-1}$ is the inverse temperature, and v is the Fermi velocity.

The scaling dimension of the spin operators Δ_s is obtained from the zero-temperature correlation function of the field $\varphi_j(x, \tau)$ as

$$\langle S_j^-(x,\tau) S_j^+(0,0) \rangle = \langle e^{-i\varphi_j(x,\tau)} e^{i\varphi_j(0,0)} \rangle$$

$$= e^{-\frac{1}{2} \langle [\varphi_j(x,\tau) - \varphi_j(0,0)]^2 \rangle} \propto (x - iv\tau)^{-2\Delta_s} .$$
(A6)

From the action Eq. (A5), we get that

$$\langle \left[\varphi_j(x,\tau) - \varphi_j(0,0)\right]^2 \rangle = 2\log\left(x - i\tau\right) + \text{const}, \quad (A7)$$

and $\Delta_s = \frac{1}{2}$.

Up to here, we considered free electrons in the leads. To generalize the derivation to interacting leads, we introduce the Luttinger parameter g into the action:

$$S_{\text{leads}} = (A8)$$
$$-\frac{g}{4\pi} \sum_{j=1}^{M} \int_{0}^{\beta} d\tau \int dx \left[\varphi_{j}(x,\tau) \partial_{x} (v \partial_{x} - i \partial_{\tau}) \varphi_{j}(x,\tau) \right].$$

Here g < 1 (g > 1) corresponds to repulsive (attractive) interactions. Consequently, the zero-temperature correlation function

$$\langle [\varphi_j(x,\tau) - \varphi_j(0,0)]^2 \rangle = \frac{2}{g} \log(x - i\tau) + \text{const}, \quad (A9)$$

and the scaling dimension of the spin operators is $\Delta_s = \frac{1}{2a}$. Furthermore, the definition of the conjugate fields is

also g-dependent, $[\varphi_j(x'), \partial_x \varphi_i(x)] = 2\pi g^{-1} i \delta(x - x') \delta_{ij}$, and the density operator becomes $\rho_j(x) = \frac{g}{2\pi} \partial_x \varphi_j(x)$.

In the derivation of the action given by Eq. (A8) as well as of the properties of $\varphi(x, \tau)$ we followed Ref. [41]. An alternative approach would be to perform the bosonization with the non-chiral operators ϕ and θ (see for example Ref. [42]) and use the relations:

$$\phi_j(x) = \frac{\varphi_j^R(x) + \varphi_j^L(x)}{\sqrt{2}}; \qquad (A10)$$
$$\theta_j(x) = \frac{\varphi_j^R(x) - \varphi_j^L(x)}{\sqrt{2}}.$$

Here $\varphi_j^L(\varphi_j^R)$ is the left (right) chiral operator. The leftand right-chiral fields are connected through the transformation $x \to -x$.

finally, we turn to the coupling term between the leads and the Majorana island, second term in Eq. (A3). Using the expressions for the spin lowering and raising operators in terms of the chiral fields, the tunneling Hamiltonian becomes

$$H_{\rm T} = \sum_{j=1}^{M} t_j e^{i\varphi_j(0)} \sigma^- + \text{H.c..}$$
(A11)

2. Boundary Action

The next step in the mapping onto QBM is to integrate out the degrees of freedom away from x = 0. For this purpose, we use the Fourier decomposition of the fields:

$$\varphi_j(x,\tau) = \beta^{-1} \sum_n \int \frac{dk}{2\pi} e^{i(kx+\omega_n\tau)} \varphi_j(k,\omega_n), \quad (A12)$$

and the corresponding action:

$$S = \frac{g}{4\pi\beta} \sum_{j,n} \int \frac{dk}{2\pi} k \left(vk - i\omega_n \right) |\varphi_j(k,\omega_n)|^2.$$
(A13)

Here, $\omega_n = 2\pi n\beta^{-1}$ are the Matsubara frequencies. The field at the boundary (x = 0) is obtained by integrating over momentum

$$\varphi_j(\omega_n) = \int \frac{dk}{2\pi} \varphi_j(k,\omega_n).$$
 (A14)

To find the boundary action $S = \frac{1}{2} \sum_{j,n} G_{jj}^{-1}(\omega_n) \times |\varphi_j(\omega_n)|^2$, we have to calculate the correlation function $G_{jj} = \langle \varphi_j(\omega_n) \varphi_j(-\omega_n) \rangle$:

$$G_{jj}(\omega_n) = \frac{\beta}{g} \int \frac{dk}{k \left(vk - i\omega_n\right)} = \frac{\pi\beta}{g|\omega_n|}.$$
 (A15)

The action for the boundary field:

$$S = \frac{g}{2\pi\beta} \sum_{n,j} |\omega_n| |\varphi_j(\omega_n)|^2$$
(A16)

coincides with the expression given in Eq. (12) when g = 1 and $\beta \to \infty$. Eq. (A16) describes a particle subject to a classical friction term [43] (Ohmic dissipation). Thus, the particle exhibits Brownian motion in an *M*-dimensional space, where the field φ_j is its momentum along the *j*-axis.

In the QBM framework, tunneling between the leads and the Majorana island is encoded in terms of the form $e^{i\sqrt{2}\vec{\varphi}(0)\cdot\vec{R}}$. Therefore, to analyze the phase diagram it is important to find the scaling dimension of such terms. Setting x = 0 in Eq. (A6), we find the scaling dimensions of $e^{i\sqrt{2}\vec{\varphi}(0)\cdot\vec{R}}$ to be

$$\Delta\left[e^{i\sqrt{2}\vec{\varphi}(0)\cdot\vec{R}}\right] = \frac{|\vec{R}|^2}{g}.$$
(A17)

This expression is needed for the analysis of the RG flow for the QBM in the weak-tunneling (strong periodic potential) regime.

For the strong-tunneling limit, we need to find the scaling dimensions of terms of the form $e^{i\vec{r}\cdot\vec{G}}$ that shift $\sqrt{2}\varphi_j(0)$ by $2\pi G_j$. Previously, we saw that a shift of the phase in an infinite lead is generated by the density operator $\rho_j(x)$. On the boundary, we note that the operator $r_j = \sqrt{2\pi} \lim_{\epsilon \to 0} \int_{-\epsilon}^{\epsilon} dx \rho_j(x)$ satisfies the desired commutation relations:

$$[\sqrt{2}\varphi_i(0), r_j] = 2\pi \lim_{\epsilon \to 0} \int_{-\epsilon}^{\epsilon} dx [\varphi_i(0), \rho_j(x)] = 2\pi i \delta_{i,j}.$$
(A18)

The definition of the density operator, allows us to rewrite this operator in terms of the phase $\varphi(x)$ as $r_j = \frac{g}{\sqrt{2}} \lim_{\epsilon \to 0} [\varphi_j(\epsilon) - \varphi_j(-\epsilon)]$. We note that in the strongtunneling limit, $\varphi_j(0)$ has a finite expectation value, and correspondingly $\lim_{\epsilon \to 0} [\varphi_j(\epsilon) + \varphi_j(-\epsilon)] = \text{const}$ (for formulation of the boundary condition in terms of the nonchiral operators see Ref. [38]). This property reflects the fact that each electron that comes from $x = \infty$ is transferred to the Majorana island. As a result,

$$r_j = \sqrt{2}g \lim_{\epsilon \to 0} \varphi_j(\epsilon) = \sqrt{2}g\varphi_j(0) + \text{const}, \qquad (A19)$$

we find that scaling dimension of $e^{i\vec{r}\cdot\vec{G}}$ is

$$\Delta\left[e^{i\vec{r}\cdot\vec{G}}\right] = g|\vec{G}|^2. \tag{A20}$$

3. RG flow diagram near the charge-degeneracy point

The bosonized description of a Majorana island coupled to M leads given in Eq. (A8) and the corresponding boundary action in Eq. (A16) allow us to analyze the phase diagram of the system. To follow the derivation in the main text, we assume equal coupling constants to all leads and that the gate voltage is tuned to the chargedegeneracy point, $\Delta_q = 0$. The starting point of the calculation is the full Hamiltonian before integrating out fluctuations away from x = 0:

$$H = \sum_{j=1}^{M} \int dx \left\{ \frac{vg}{4\pi} (\partial_x \varphi_j(x))^2 + \frac{v}{2} J_z \sigma^z \partial_x \varphi_j(x) \delta(x) + J_{\perp} \left(e^{i\varphi_j(x)} \sigma^- + \text{H.c.} \right) \delta(x) \right\}.$$
 (A21)

Although the bare Hamiltonian does not include the J_z term, such a term is generated in the RG process. In the previous sections we showed that the scaling dimension of the (bare) tunneling operator is $\frac{1}{2g}$, however, it is expected to change in the RG process. To find the renormalized scaling dimension of the tunneling term, we rewrite the above Hamiltonian in the following form:

$$H = \sum_{j=1}^{M} \int dx \left\{ \frac{vg}{4\pi} \left(\partial_x \varphi_j(x) + \pi g^{-1} J_z \sigma^z \delta(x) \right)^2 + J_\perp \left(e^{i\varphi_j(x)} \sigma^- + \text{H.c.} \right) \delta(x) \right\}.$$
 (A22)

The J_z -term can be eliminated from the Hamiltonian by the unitary transformation:

$$U = e^{\frac{i}{2}J_z \sigma_z \sum_j \varphi_j}.$$
 (A23)

Under this transformation $U^{\dagger}\sigma^{-}U = \sigma^{-}\exp[iJ_{z}\sum_{j}\varphi_{j}]$, and the Hamiltonian becomes:

$$\tilde{H} = U^{\dagger} H U = \sum_{j=1}^{M} \int dx \left\{ \frac{vg}{4\pi} (\partial_x \varphi_j(x))^2 + J_{\perp} \left(e^{i\varphi_j(x) - iJ_z \sum_{\ell} \varphi_\ell(x)} \sigma^- + \text{H.c.} \right) \delta(x) \right\}.$$
(A24)

Specifically, for $J_z = 1/M$ the center-of-mass boson field $\sum_j \varphi_j$ drops out from the tunneling term. Since the flow of J_z stops at 1/M, the system reaches a new (Toulouse-like) fixed point.

At the fixed point, we integrate out the degrees of freedom away from x = 0, and write the boundary action as:

$$\tilde{S} = \beta^{-1} \sum_{n,j} \left\{ \frac{g|\omega_n|}{2\pi} |\varphi_j(\omega_n)|^2 + J_{\perp} \left(e^{i\sqrt{2}\vec{\varphi_j}(\omega_n) \cdot \vec{R}_{\parallel}^{(j)}} + \text{H.c.} \right) \right\}$$
(A25)

where $(R_{\parallel}^{j})_{i} = \frac{1}{\sqrt{2}} \left[\delta_{ij} - \frac{1}{M} \right]$ is the *i*-th component of the vector \vec{R}_{\parallel}^{j} . Thus, in the Toulouse-like fixed point the action describes QBM of a particle that is subject to a periodic potential in an M - 1 dimensional space spanned by \vec{R}_{\parallel}^{j} . From Eq. (A17) we find that the scaling dimension of the tunneling term is given by

$$\Delta \left[e^{i\sqrt{2}\vec{\varphi_j}(0)\cdot\vec{R}_{\parallel}^{(j)}} \right] = \frac{1}{2g} \left(1 - \frac{1}{M} \right).$$
 (A26)

For free electrons in the leads (g = 1), the scaling dimension of the tunneling term is relevant. Therefore, the weak-tunneling regime is unstable, and J_{\perp} flows to infinity. At this fixed point the lattice potential vanishes, and the particle can move freely, i.e., charge strongly fluctuates between the leads. Correspondingly, the potential for $\vec{\varphi}$ is maximal and the field is locked to one of its minima.

To analyze the stability of this new fixed point we note that the symmetry allowed perturbations are of the form

$$e^{i\vec{r}\cdot\vec{G}},$$
 (A27)

where \vec{G} is a reciprocal vector of the lattice spanned by \vec{R}_{\parallel} . This kind of terms restore the lattice potential that vanished in the RG flow. Equivalently, such terms describe tunneling between minima of the potential for $\vec{\varphi}$, and they tend to decouple the leads from the Majorana island, i.e., to pin the charge. The scaling dimension of the perturbation in Eq. (A27) was calculated in the previous section (see Eq. (A21)). To find the reciprocal lattice vector, we use the relation $\vec{G} \cdot \vec{\mathcal{R}} =$ integer for any Bravais lattice vector $\vec{\mathcal{R}}$. For the M-1 dimensional lattice defined by $\vec{\mathcal{R}}_{\parallel}$, the Bravais vectors are $\left(\mathcal{R}^{(i,j)}\right)_{\ell} = \frac{1}{\sqrt{2}} \left(\delta_{i,\ell} - \delta_{j,\ell}\right)$. Correspondingly, the shortest reciprocal lattice vectors are:

$$\left(G^{(j)}\right)_{i} = \sqrt{2} \left(\delta_{i,j} - \frac{1}{M}\right), \qquad (A28)$$

and the scaling dimension of the tunneling operator on the reciprocal lattice is

$$\Delta\left[e^{i\vec{r}\cdot\vec{G}}\right] = 2g\left(1 - \frac{1}{M}\right). \tag{A29}$$

Therefore, the leading perturbation is irrelevant for free leads.

For interacting leads, the tunneling term in Eq. (A26) is relevant for $g > \frac{M-1}{2M}$, and the periodic potential term in Eq. (A29) is relevant for $g < \frac{M}{2(M-1)}$. Therefore, for $g > \frac{M}{2(M-1)}$ the system flows to the strong-tunneling (vanishing potential) fixed point, while the strong potential (decoupled leads and island) fixed point is stable for $g < \frac{M-1}{2M}$. As shown in Fig. 5, a stable intermediate fixed point appears for $\frac{M-1}{2M} < g < \frac{M}{2(M-1)}$.

4. RG flow diagram in the Kondo regime

When the gate voltage is tuned far from $\Delta_g = 0$, charge fluctuations in the island are gapped. As a result, electrons can only hop between the leads via virtual transitions through the island, and the effective action becomes:

$$H = \int dx \left\{ \frac{vg}{4\pi} \sum_{j=1}^{M} (\partial_x \varphi_j(x))^2 + \lambda \sum_{i \neq j} \left(e^{i(\varphi_i(x) - \varphi_j(x))} + \text{H.c.} \right) \delta(x) \right\},$$
(A30)

Where $\lambda = \frac{|t|^2}{\Delta_g}$. Here, no new terms are generated in the RG process, and the center-of-mass boson $\sum_j \varphi_j$ does not appear in the tunneling term. Therefore to obtain the flow diagram in the Kondo regime, we follow the steps introduced in the previous section after eliminating the J_z term (starting at Eq (A25)). The boundary action can be written as

$$H_K = \lambda \sum_{i \neq j} \left(e^{i\sqrt{2}\vec{R}^{ij} \cdot \vec{\varphi}(0)} + \text{H.c.} \right), \qquad (A31)$$

where $(R^{ij})_{\ell} = \frac{1}{\sqrt{2}} (\delta_{i,\ell} - \delta_{j,\ell})$. From Eq. (A17), we find that the scaling dimension of the tunneling operator is

- [1] A. Kitaev, Ann. Phys. (N.Y.) **303**, 2 (2003).
- [2] N. Read and D. Green, Phys. Rev. B. 61, 10267 (2000).
- [3] F. Wilczek, Nat. Phys. 5, 614 (2009).
- [4] L. Fu, Phys. Rev. Lett. **104**, 056402 (2010).
- [5] C. Xu, and L. Fu, *Phys. Rev. B.* **81**, 134435 (2010).
- [6] F. Hassler, A. R. Akhmerov, C. W. J. Beenakker, New J. Phys. 13, 095004 (2011).
- [7] B. van Heck, A. R. Akhmerov, F. Hassler, M.Burrello, and C. W. J. Beenakker, *New J. Phys.* 14, 035019 (2012).
- [8] B. M. Terhal, F. Hassler, and D. P. DiVincenzo, *Phys. Rev. Lett.* **108**, 260504 (2012).
- [9] T. Hyart, B. van Heck, I. C. Fulga, M. Burrello, A. R. Akhmerov, and C. W. J. Beenakker, *Phys. Rev. B.* 88, 035121 (2013).
- [10] E. Ginossar, E. Grosfeld, Nat. Commun. 5, 4772 (2014).
- [11] S. Vijay, T. H. Hsieh, and L. Fu, Phys. Rev. X. 5, 041038 (2015).
- [12] D. Aasen *et al*, arXiv:1511.05153
- [13] L. A. Landau, S. Plugge, E. Sela, A. Altland, S. M. Albrecht, and R. Egger, *Phys. Rev. Lett.* **116**, 050501 (2016).
- [14] A. Zazunov, A. Levy Yeyati, and R. Egger, *Phys. Rev. B.* 84, 165440 (2011).
- [15] B. van Heck, R.M. Lutchyn, and L.I. Glazman, arXiv:1603.08258
- [16] S. M. Albrecht, A. P. Higginbotham, M. Madsen, F. Kuemmeth, T. S. Jespersen, J. Nygård, P. Krogstrup, and C. M. Marcus, *Nature* **531**, 206 (2016).
- [17] R. M. Lutchyn, J. D. Sau, and S. Das Sarma, *Phys. Rev. Lett.* **105**, 077001 (2010).
- [18] Y. Oreg, G. Refael, and F. von Oppen, *Phys. Rev. Lett.* 105, 177002 (2010).
- [19] V. Mourik, K. Zuo, S. M. Frolov, S. R. Plissard, E. P. A. M. Bakkers, and L. P. Kouwenhoven, *Science* **336**, 1003 (2012).

Interestingly, \vec{R}^{ij} in the Kondo limit are the Bravais vectors of the lattice near the charge-degeneracy point (see discussion below Eq. (A27)). Near the chargedegeneracy point, however, the lattice is defined by a basis vector in additional to the Bravais vectors. This point is illustrated in Fig. 4 where the QBM near $\Delta_q = 0$ is on a honeycomb lattice, while in the Kondo regime, the QBM is confined to a plane of constant total charge, and the periodic potential is triangular. As a result, the reciprocal lattice vectors in both cases are identical, and so is the scaling dimension of the leading operator in the strongtunneling limit, Eq. (A29). We conclude that for noninteracting leads, the strong-tunneling fixed points are the same in the vicinity and far from $\Delta_g = 0$. However, only near the charge-degeneracy point the fixed point remains stable in the presence of weak repulsive interactions.

- [20] A. Das, Y. Ronen, Y. Most, Y. Oreg, M. Heiblum, and H. Shtrikman, *Nat. Phys.* 8, 887 (2012).
- [21] P. Krogstrup et al, Nat. Mat. 14, 400 (2015).
- [22] C. M. Marcus, private communication
- [23] B. Béri, and N. Cooper, Phys. Rev. Lett. 109, 156803 (2012).
- [24] A. Altland, and R. Egger, Phys. Rev. Lett. 110, 196401 (2013).
- [25] B. Béri, Phys. Rev. Lett. 110, 216803 (2013).
- [26] I. Affleck, and D. Giuliano, J. Stat. Mech. 2013 P06011 (2013).
- [27] A. Altland, B. Béri, R. Egger, and A. M. Tsvelik, J. Phys. A. 47, 265001 (2014).
- [28] A. Altland, B. Béri, R. Egger, and A. M. Tsvelik, *Phys. Rev. Lett.* **113**, 076401 (2014).
- [29] M. R. Galpin, A. K. Mitchell, J. Temaismithi, D. E. Logan, B. Béri, N. R. Cooper, *Phys. Rev. B.* 89, 045143 (2014).
- [30] A. Zazunov, A. Altland, and R. Egger, New J. Phys. 16, 015010 (2014).
- [31] E. Eriksson, A. Nava, C. Mora, and R. Egger, *Phys. Rev. B*. **90**, 245417 (2014).
- [32] E. Eriksson, C. Mora, A. Zazunov, and R. Egger, *Phys. Rev. Lett.* **113**, 076404 (2014).
- [33] O. Kashuba and C. Timm, Phys. Rev. Lett. 114, 116801 (2015).
- [34] D. I. Pikulin, Y. Komijani, and I. Affleck, *Phys. Rev. B*. 93, 205430 (2016).
- [35] D. Meidan, A. Romito, and P. W. Brouwer, *Phys. Rev. B.* 93, 125433 (2016).
- [36] S. Plugge, A. Zazunov, E. Eriksson, A. M. Tsvelik, and R. Egger, *Phys. Rev. B.* **93**, 104524 (2016).
- [37] H. Yi, and C. L. Kane, *Phys. Rev. B.* 57 R5579 (1998).
- [38] C. Chamon, M. Oshikawa, and I. Affleck, *Phys. Rev. Lett.* 91 206403 (2003); *J. Stat. Mech.* 602 P02008 (2006).

- [39] C. Nayak, M. P. A. Fisher, A. W. W. Ludwig, and H. H. Lin, *Phys. Rev. B.* **59** 15694 (1999).
- [40] C. Kane, and M. P. A. Fisher, Phys. Rev. B. 46, 15233 (1992).
- [41] J. von Delft, and H. Schoeller, Annal. Phys. 7 225 (1998).
- [42] T. Giamarchi, *Quantum physics in one dimension* (Carendon, Oxford, 2003).
- [43] A. O. Caldeira, and A. J. Leggett, Phys. Rev. Lett. 46, 211 (1981).