Dislocation climb models from atomistic scheme to dislocation dynamics

Xiaohua Niu^a, Tao Luo^a, Jianfeng Lu^b, Yang Xiang^{a,*}

^aDepartment of Mathematics, The Hong Kong University of Science and Technology, Clear Water Bay, Kowloon, Hong Kong

^bDepartment of Mathematics, Department of Physics and Department of Chemistry, Duke University, Durham, North Carolina 27708, USA

Abstract

We develop a mesoscopic dislocation dynamics model for vacancy-assisted dislocation climb by upscalings from a stochastic model on the atomistic scale. Our models incorporate microscopic mechanisms of (i) bulk diffusion of vacancies, (ii) vacancy exchange dynamics between bulk and dislocation core, (iii) vacancy pipe diffusion along the dislocation core, and (iv) vacancy attachment-detachment kinetics at jogs leading to the motion of jogs. Our mesoscopic model consists of the vacancy bulk diffusion equation and a dislocation climb velocity formula. The effects of these microscopic mechanisms are incorporated by a Robin boundary condition near the dislocations for the bulk diffusion equation and a new contribution in the dislocation. Our climb formulation is able to quantitatively describe the translation of prismatic loops at low temperatures when the bulk diffusion is negligible. Using this new formulation, we derive analytical formulas for the climb velocity of a straight edge dislocation and a prismatic circular loop. Our dislocation climb formulation can be implemented in dislocation dynamics simulations to incorporate all the above four microscopic mechanisms of dislocation climb.

Keywords: Dislocation climb, Vacancy diffusion, Pipe diffusion, Dislocation jogs, Dislocation dynamics

^{*}Corresponding author

Email address: maxiang@ust.hk (Yang Xiang)

Preprint submitted to Elsevier

1. Introduction

Dislocation climb plays significant roles in the plastic deformation of crystals at high temperatures (Hirth and Lothe, 1982). In the climb process, dislocations change slip planes by absorbing and/or emitting vacancies. This process is driven by the climb component of the Peach-Koehler force on the dislocations, and is coupled with vacancy diffusion in the material.

Mobility law, which is a proportional dependency between the dislocation climb velocity and the climb force, was commonly used in the early discrete dislocation dynamics simulations (Ghoniem et al., 2000; Xiang et al., 2003; Xiang and Srolovitz, 2006; Arsenlis et al., 2007; Mordehai et al., 2008; Bako et al., 2011; Keralavarma et al., 2012; Ayas et al., 2012; Danas and Deshpande, 2013; Hafez Haghighat et al., 2013). Mordehai et al. (2008) incorporated a climb velocity-force relation derived for straight dislocations considering the cases where the far field condition of the vacancy concentration is the same or different from its equilibrium value (e.g., due to irradiation). Bako et al. (2011) proposed a climb velocity-force relation based on a single straight dislocation and considered the interaction between different loops through the change of the far field vacancy concentration which is associated with the condensation of vacancies into loops during coarsening processes. Keralavarma et al. (2012) incorporated the connection among the far field vacancy concentration for each dislocation by solving a vacancy diffusion equation with a source term depending on the dislocation density averaged over a finite volume element, in addition to a local mobility law-like ansatz in their two-dimensional dislocation dynamics simulations. These mobility-law type dislocation climb velocity formulas were mainly based on the analytical expression of the climb velocity for a single, straight edge dislocation (Hirth and Lothe, 1982). Recently, Gu, Xiang, Quek, and Srolovitz (2015) derived a formulation that gives the climb velocity of curved dislocations and multiple dislocations in three-dimensions using the Green's function representation of the solution of vacancy diffusion over the bulk of the material.

Most of these works on diffusion-controlled dislocation climb dynamics were based on va-

cancy diffusion in the bulk, which are believed to be the dominant control mechanism because vacancy diffusion at dislocation cores (pipe diffusion) are commonly orders of magnitude faster than that in the bulk (Hirth and Lothe, 1982; Hoagland et al., 1998; Fang and Wang, 2000; Pun and Mishin, 2009). As a result, the vacancy concentrations along dislocation cores were assumed to be in equilibrium, and the Dirichlet boundary condition was usually adopted for the vacancy diffusion in the bulk, meaning that dislocations were always considered as perfect sources or sinks of vacancies. However, real dislocations may not necessarily be perfect sources/sinks, and both pipe diffusion and the structure of jogs on dislocations play essential roles in the dislocation climb process (Hirth and Lothe, 1982; Balluffi et al., 2005). In fact, the absorption and emission of vacancies at the jogs on the dislocations result in the motion of these jogs, leading to climb of the dislocations.

Only a few attempts have been made in the literature to incorporate some details of pipe diffusion and jog dynamics in the dislocation climb models. Gao et al. (2011) incorporated vacancy pipe diffusion in the three dimensional discrete dislocation dynamics model, while the bulk diffusion of vacancies was neglected in their model. Danas and Deshpande (2013) identified two limit cases associated with the vacancy pipe diffusion. In addition to the diffusion-limited case in the classical dislocation climb theory (Hirth and Lothe, 1982), they also discussed the sink-limited case where the dislocation climb process is dominated by vacancy absorption to the isolated jogs located far apart from each other along the dislocation. They derived mobility law-like climb velocity formula for both cases. Their formulation was adopted by Ayas et al. (2012) in the simulations of tensile response of passivated films with climb-assisted dislocation glide. Ayas et al. (2014) developed a two-dimensional discrete dislocation plasticity framework coupled to vacancy diffusion. In these works, the vacancy diffusion boundary value problem with climbing dislocations as line sources/sinks of vacancies was also solved by a superposition of the fields of the line sources/sinks in an infinite medium (obtained by analytical formula) and a complementary non-singular solution that enforces the boundary conditions (solved by finite element method). For the fields in an infinite medium, Ayas et al. (2014) summed up the contributions from all individual dislocations based on the analytical solution formula of the vacancy bulk diffusion problem in the infinite medium with a single edge dislocation as a source/sink, using a Robin boundary condition for the vacancy concentration near the dislocation to account for the effect of vacancy pipe diffusion. Although they qualitatively explained the dependence of the coefficient in the Robin boundary condition, its quantitative expression was not given. Geslin et al. (2015) proposed a multiscale approach to model dislocation climb at mesoscopic length and time scales. They analyzed the climb of a single, nominally straight edge dislocation at a nanoscopic scale by solving both vacancy pipe diffusion and bulk diffusion equations. They obtained the dislocation climb velocity of a single edge dislocation, and further incorporated it in a mesoscopic phase-field model of dislocation climb.

In this paper, we develop a mesoscopic dislocation dynamics model for vacancy-assisted dislocation climb by upscalings from a stochastic model on the atomistic scale. Our models incorporate the following microscopic mechanisms that are involved in the dislocation climb process:

- (i) Bulk diffusion of vacancies;
- (ii) Vacancy exchange dynamics between bulk and dislocation core;
- (iii) Vacancy pipe diffusion along the dislocation core;
- (iv) Vacancy attachment-detachment kinetics at jogs leading to the motion of jogs.

We first develop a stochastic model on the microscopic scale for dislocation climb incorporating the above microscopic mechanisms. This microscopic model is based on a simple cubic lattice. By upscaling in space and time from the microscopic model, we obtain the jog dynamics model. This model consists of (1) a vacancy pipe diffusion equation on the jogged dislocation line with boundary condition at each jog depending on the vacancy attachmentdetachment kinetics there, (2) a vacancy bulk diffusion equation with boundary conditions on the dislocation depending on the vacancy exchange between the bulk and the dislocation core, and (3) a jog velocity formula for the motion of jogs along the dislocation. Generalizations are made to eliminating the simple-cubic-lattice dependent features in the derived jog dynamics model, so that it can apply to general lattice structures as the classical dislocation climb theory (Hirth and Lothe, 1982).

By further upscaling in space and time from the jog dynamics model to the mesoscopic scale, we derive the dislocation dynamics model for vacancy-assisted dislocation climb, based on the fact that vacancy pipe diffusion is commonly orders of magnitude faster than that in the bulk (Hirth and Lothe, 1982; Hoagland et al., 1998; Fang and Wang, 2000; Pun and Mishin, 2009; Gu et al., 2016). This mesoscopic model consists of the vacancy bulk diffusion equation and a dislocation climb velocity formula. The effects of vacancy pipe diffusion and absorption/emission on jogged dislocations and the vacancy exchange between dislocation core and the bulk are incorporated in this mesoscopic model by a Robin boundary condition for the bulk diffusion equation and a new contribution in the dislocation climb velocity due to the stress variation along the dislocation. Especially, the new contribution in the climb velocity depends only on the pipe diffusion. Our new climb formulation can be employed to quantitatively describe the translation of a prismatic loop at low temperatures when the bulk diffusion is negligible. Although this "self-climb" mechanism was proposed and observed in experiments quite a long time ago (Johnson, 1960; Kroupa and Prince, 1961; Hirth and Lothe, 1982), a widely-accepted quantitative theory for it is still lacking. One effort (Kroupa and Prince, 1961) is to explain it qualitatively by the elastic interaction between a straight edge dislocation and a circular prismatic loop, without considering the details of pipe diffusion. Some other available theories used mobility law of the entire prismatic loop to account for the effect of self climb, and the variation of the interaction energy of the entire loop with the stress field as the driving force (Turnbull, 1970; Swinburne et al., 2016). Our formulation is able to give the climb velocity quantitatively by vacancy pipe diffusion under stress variation at any point on arbitrarily curved dislocations.

Using this new formulation, we also derive analytical formulas for the climb velocity of a straight edge dislocation and a circular prismatic loop, incorporating all the above four microscopic mechanisms. In the limit cases of fast exchange of vacancies between the dislocation core and the bulk and small stress variation, our formulation is reduced to the classical results. Our formulation can be implemented in three dimensional dislocation dynamics simulations, for example, efficiently using the Green's function or the boundary integral equation method as in Gu et al. (2015). This is being explored and results will be reported elsewhere.

The rest of the paper is organized as follows. In Sec. 2, we formulate the discrete stochastic scheme for dislocation climb on the atomistic level, which accounts for all the four microscopic mechanisms above. In Sec. 3, by upscaling the microscopic model, we derive the jog dynamics model that consists of a pipe diffusion equation of vacancies, a bulk diffusion equation of vacancies, and the velocity of a jog. In Sec. 4, by upscaling of the jog dynamics model, we obtain the dislocation dynamics model for vacancy-assisted dislocation climb, which consists of a diffusion equation for vacancy bulk diffusion and a dislocation climb velocity formula. In Sec. 5, we use the new formulation to calculate the climb velocity of a straight edge dislocation and a circular prismatic loop, and explain quantitatively the translation of prismatic loops at low temperatures.

2. The microscopic scheme

In this section, we present a stochastic model on the microscopic scale for dislocation climb, incorporating the four microscopic mechanisms listed in the introduction section. Similar microscopic model for the one-dimensional adatom diffusion and step motion in epitaxial growth and its step dynamics limit were considered by Lu et al. (2015).

2.1. Assumptions

We consider a dislocation in a simple cubic lattice in three dimensions, with lattice constant being the length of Burgers vector b of the dislocation. A cubic site in the lattice is denoted by (i, j, q) where i, j, q are integers, meaning that the center of the cube is located at (ib, jb, qb) in the three-dimensional space, see Fig. 1(a). Each vacancy is of the size of a lattice site, and can hop to one of its nearest neighbors. The vacancies could hop between bulk sites, sites on the dislocation, and between a site on the dislocation and a site in the bulk, see Fig. 1(b). The dislocation is a line of lattice sites, which is nominally parallel

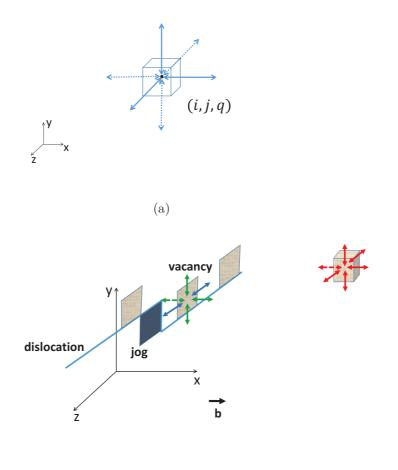




Figure 1: (a) Each vacancy occupies a lattice site in the simple cubic lattice in three dimensions denoted by a triple of integers (i, j, q), and can hop to one of its nearest neighbors in the x, y, or z direction. Conversely, vacancies can also hop from its nearest neighbor sites to itself in these three directions. (b) A dislocation with a jog in the simple cubic lattice. The dislocation is a line of lattice sites, and a jog occupies a lattice site. For convenience of illustration, the dislocation is drawn as a line, and the site of a vacancy or a jog on the dislocation is plotted as a square in the yz plane. The vacancies could hop between bulk sites, sites on the dislocation, and between a site on the dislocation and a site in the bulk.

to the z axis and lies in the yz plane, with jogs on it of height b and in the y direction, see Fig. 1(b). This means that the dislocation core size is b. The Burgers vector **b** of the dislocation is in the +x direction. Each jog on the dislocation occupies a lattice site and serves as a sink or source of vacancies. When a jog absorbs or emits a vacancy, it moves forward or backward along the dislocation core by a lattice site. We say a jog is upward meaning that the dislocation goes to a higher slip plane across the jog in the +z direction, e.g. the jog shown in Fig. 1(b); otherwise, we say the jog is downward.

We apply the following main assumptions for the hoping of vacancies:

- (1) A vacancy is only allowed to hop to one of its nearest neighbors in the x, y, or z direction as shown in Fig. 1(a). Nucleation of vacancy clusters is neglected. The elastic interactions among vacancies and between the vacancies and the dislocation are also neglected.
- (2) The jogs on the dislocations are well-separated. We only consider the pre-existing jogs and neglect their nucleation.
- (3) In the bulk away from the dislocation, a vacancy can hop from a lattice site to an adjacent site with rate Γ_v = Γ⁰_ve^{-E^v}/_{kT}, where k is Boltzmann's constant, T is the temperature, E^v is the activation energy for vacancy diffusion in the bulk, and Γ⁰_v is a temperature-independent parameter related to the Debye frequency ν, vacancy vibrational entropy and the lattice constant, etc. (Balluffi et al., 2005). (Note that E^v, Γ⁰_v, and values of parameters in other assumptions can be obtained for example by atomistic calculations, e.g. Hoagland et al. (1998); Fang and Wang (2000); Pun and Mishin (2009); Lau et al. (2009); Kabir et al. (2010); Sarkar et al. (2012); Swinburne et al. (2016).)
- (4) Along the dislocation core, a vacancy can hop from a lattice site to an adjacent site in the dislocation core with rate $\Gamma_c = \Gamma_c^0 e^{-\frac{E^c}{kT}}$. As in the hopping of vacancies in the bulk, E^c is the activation energy for vacancy pipe diffusion, and Γ_c^0 is a temperatureindependent parameter. Note that pipe diffusion of vacancies is commonly orders of magnitude faster than that in the bulk (Hirth and Lothe, 1982; Hoagland et al., 1998;

Fang and Wang, 2000; Pun and Mishin, 2009).

- (5) At a lattice site adjacent to the dislocation core, vacancies can hop not only to the five adjacent bulk lattice sites, but also into the dislocation core with rate $\Gamma_v \phi_v = \Gamma_{v-c}^0 e^{-\frac{E^{v-c}}{kT}}$. Here E^{v-c} is the energy barrier for the vacancy hopping from the bulk to the dislocation core, Γ_{v-c}^0 is a temperature-independent parameter, and ϕ_v is a dimensionless parameter indicating the difference between the hopping rate from a bulk site to a neighboring bulk site and that from a bulk site to a neighboring site in the dislocation core to the bulk is $\Gamma_v \phi_v k_v = \Gamma_{c-v}^0 e^{-\frac{E^{c-v}}{kT}}$, where E^{c-v} is the energy barrier for the vacancy hopping rate from a site in the dislocation core to the bulk is $\Gamma_v \phi_v k_v = \Gamma_{c-v}^0 e^{-\frac{E^{c-v}}{kT}}$, where E^{c-v} is a temperature-independent parameter, and k_v is a dimensionless parameter indicating the bulk, Γ_{c-v}^0 is a temperature-independent parameter, and k_v is a dimensionless parameter indicating the bulk, Γ_{c-v}^0 is a temperature-independent parameter, and k_v is a dimensionless parameter indicating the bulk, Γ_{c-v}^0 is a temperature-independent parameter, and k_v is a dimensionless parameter indicating the difference between the hopping rates out of and into the dislocation core.
- (6) At the lattice site of a jog, we assume that vacancies may hop to one of its two adjacent sites along the dislocation core with the rate Γ_c as given in assumption (4). We also assume that the rates in assumption (5) apply to the exchange of vacancies between the jog site and the bulk. That is, vacancies may hop into the jog site from a neighboring site in the bulk with the rate Γ_vφ_v, and may hop from the jog site to a neighboring site in the bulk with the rate Γ_vφ_vk_v. The jog moves forward or backward when it absorb or emits a vacancy.
- (7) Near the lattice site of a jog, vacancies reach thermodynamic equilibrium where the osmotic force due to vacancy diffusion (mainly from the pipe diffusion) balances the climb Peach-Koehler force on the dislocation (by the same argument as that of the total free energy equilibrium in the classical theory where any point on the dislocation is considered as a sink of vacancies, e.g. Hirth and Lothe (1982); Gu et al. (2015)). This process can be assumed to be instantaneous because it is much faster than the vacancy concentration equilibrium by pipe and bulk diffusions (Hirth and Lothe, 1982). The equilibrium vacancy concentration near a jog site is given by $c_J = c_0^c e^{-\frac{f_c l\Omega}{bkT}}$, where

 $c_0^c = e^{-\frac{E_c^f}{kT}}$ is the reference equilibrium vacancy concentration in the dislocation core region with E_c^f being the vacancy formation energy within the dislocation core, f_{cl} is the climb component of the Peach-Koehler force on the dislocation, and Ω is the volume of an atom. Recall that the full Peach-Koehler force is $\mathbf{f} = (\boldsymbol{\sigma} \cdot \mathbf{b}) \times \boldsymbol{\xi}$, where $\boldsymbol{\sigma}$ is the stress tensor and $\boldsymbol{\xi}$ is the dislocation line direction. In our atomistic scheme, we set the probability of finding a vacancy at a jog site to be $c_J = c_0^c e^{-\frac{f_c l \Omega}{bkT}}$.

Note that the reference equilibrium vacancy concentration in the dislocation core region c_0^c is related to the reference equilibrium vacancy concentration in the bulk c_0 by $k_v c_0^c = c_0$, due to the detailed balance for the vacancy hopping between the dislocation core and the bulk, i.e. $\Gamma_v \phi_v k_v c_0^c = \Gamma_v \phi_v c_0$. Recall that the reference equilibrium vacancy concentration in the bulk $c_0 = e^{-\frac{E_v}{kT}}$, where E_v^f is the vacancy formation energy in the bulk. Similar parameters have been used by Geslin et al. (2015) in their multiscale theory at coarser level based on dislocation jog dynamics.

2.2. The microscopic scheme

We consider the system at discrete time $t = t_n$, $n = 0, 1, 2, \cdots$, with a constant and sufficiently small time step $\tau = t_{n+1} - t_n$. After each discrete time t_n , a jog may move by one lattice site in a stochastic way with a probability that depends on the hopping of vacancies into and out of the site of the jog, and the probability of finding a vacancy at each lattice site is updated to describe the averaged effect over the time period $[t_n, t_{n+1}]$. We let variables $c_{i,j,q}^{v,n}$ and $c_{i,j,q}^{c,n}$ be the probabilities of finding a vacancy at the lattice site (i, j, q)at the time t_n when it is a bulk site and a site in the dislocation core, respectively. Note that the macroscopic counterpart of the probability of finding a vacancy on a lattice site is the vacancy concentration (density) at a physical location, and hence the notation c is used here. Following the assumptions in the previous subsection, we have the following formulas for the distribution of vacancies and motion of jogs.

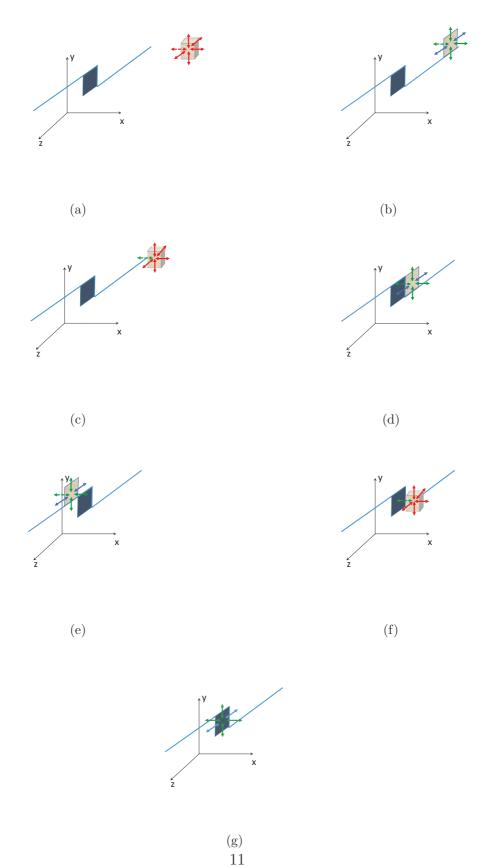


Figure 2: Hopping of vacancies (a) in the bulk away from the dislocation, (b) in the dislocation core away from jogs, (c) adjacent to the dislocation core and away from jogs, (d) and (e) in the dislocation core and adjacent to a jog, (f) in the bulk adjacent to a jog, and (g) at a jog site.

2.2.1. Vacancies in the bulk away from the dislocation

At a lattice site (i, j, q) sufficiently away from the dislocation, its six nearest neighbors are all bulk sites, and vacancies hop into this site from one of its six neighbors or hop out of this site to one of its six neighbors by the same rate Γ_v , see Fig. 2(a). These hopping events follow the standard random walk. From time t_n to t_{n+1} , the probability of finding a vacancy at this site becomes

$$c_{i,j,q}^{v,n+1} = (1 - 6\Gamma_v \tau) c_{i,j,q}^{v,n} + \Gamma_v \tau (c_{i-1,j,q}^{v,n} + c_{i+1,j,q}^{v,n} + c_{i,j-1,q}^{v,n} + c_{i,j+1,q}^{v,n} + c_{i,j,q-1}^{v,n} + c_{i,j,q+1}^{v,n}).$$

$$(2.1)$$

2.2.2. Vacancies in the dislocation core away from jogs

When a lattice site (i, j, q) is in the dislocation core and sufficiently away from the jogs, it has two nearest neighbors in the dislocation core in the z direction and four nearest neighbors in the bulk in the x and y directions, see Fig. 2(b). Following the assumptions in the previous subsection, vacancies may hop from this site into one of its two neighboring sites in the dislocation core or conversely with rate Γ_c . Vacancies may also hop from this site into one of the four neighboring sites in the bulk with rate $\Gamma_v \phi_v k_v$, and in the reverse directions with rate $\Gamma_v \phi_v$. Thus from time t_n to t_{n+1} , the probability of finding a vacancy at this site becomes

$$c_{i,j,q}^{c,n+1} = (1 - 2\Gamma_c \tau)c_{i,j,q}^{c,n} + \Gamma_c \tau c_{i,j,q-1}^{c,n} + \Gamma_c \tau c_{i,j,q+1}^{c,n} + \Gamma_v \phi_v \tau (c_{i-1,j,q}^{v,n} + c_{i+1,j,q}^{v,n} + c_{i,j-1,q}^{v,n} + c_{i,j+1,q}^{v,n}) - 4\Gamma_v \phi_v k_v \tau c_{i,j,q}^{c,n}.$$
(2.2)

At a neighboring site in the bulk to this site (i, j, q), for example, at the lattice site (i + 1, j, q), see Fig. 2(c), we have

$$c_{i+1,j,q}^{v,n+1} = (1 - 5\Gamma_v \tau)c_{i+1,j,q}^{v,n} + \Gamma_v \phi_v k_v \tau c_{i,j,q}^{c,n} - \Gamma_v \phi_v \tau c_{i+1,j,q}^{v,n} + \Gamma_v \tau (c_{i+2,j,q}^{v,n} + c_{i+1,j-1,q}^{v,n} + c_{i+1,j+1,q}^{v,n} + c_{i+1,j,q-1}^{v,n} + c_{i+1,j,q+1}^{v,n}).$$
(2.3)

2.2.3. Vacancies in the dislocation core adjacent to a jog

Now we consider a lattice site (i, j, q) that is in the dislocation core and is adjacent to a jog as shown in Fig. 2(d) or 2(e). In this case, vacancies at this site may hop into or from

the jog, or hop into and from another neighboring site in the dislocation core with rate Γ_c . Recall that the probability of finding a vacancy at the jog site is $c_J = c_0 e^{-\frac{f_{cl}\Omega}{bkT}}$. Vacancies may also hop from this site (i, j, q) into one of the four neighboring sites in the bulk with rate $\Gamma_v \phi_v k_v$, and in the reverse directions with rate $\Gamma_v \phi_v$. Summarizing these events, we have, for example when the jog site is at (i, j, q + 1) as in Fig. 2(d),

$$c_{i,j,q}^{c,n+1} = (1 - 2\Gamma_c \tau)c_{i,j,q}^{c,n} + \Gamma_c \tau c_{i,j,q-1}^{c,n} + \Gamma_c \tau c_J + \Gamma_v \phi_v \tau (c_{i-1,j,q}^{v,n} + c_{i+1,j,q}^{v,n} + c_{i,j-1,q}^{v,n} + c_{i,j+1,q}^{v,n}) - 4\Gamma_v \phi_v k_v \tau c_{i,j,q}^{c,n}.$$
(2.4)

The formula for the case when the jog site is at (i, j, q - 1) shown in Fig. 2(e) is similar.

At an adjacent lattice site in the bulk of this site (i, j, q) (similar to Fig. 2(c)), for example, at the site (i + 1, j, q), Eq. (2.3) still holds.

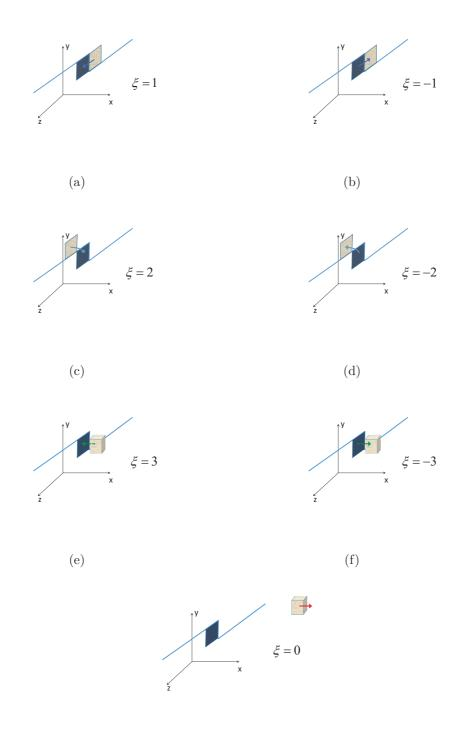
2.2.4. Vacancies in the bulk adjacent to a jog

When a lattice site (i, j, q) is in the bulk and adjacent to a jog, the other five neighboring sites of it are in the bulk, see an example in Fig. 2(f). Following the assumptions in the previous subsection, vacancies may hop from this site into the adjacent jog with rate $\Gamma_v \phi_v k_v$, and in the reverse direction with rate $\Gamma_v \phi_v$. Vacancies may also hop into this site from one of its five neighbors in the bulk or hop out of this site to one of its five neighbors in the bulk by rate Γ_v . As an example when the adjacent jog is at the site (i - 1, j, q), the probability of finding a vacancy at this site can be described by

$$c_{i,j,q}^{v,n+1} = (1 - 5\Gamma_v \tau)c_{i,j,q}^{v,n} + \Gamma_v \phi_v k_v \tau c_J - \Gamma_v \phi_v \tau c_{i,j,q}^{v,n} + \Gamma_v \tau (c_{i+1,j,q}^{v,n} + c_{i,j-1,q}^{v,n} + c_{i,j+1,q}^{v,n} + c_{i,j,q-1}^{v,n} + c_{i,j,q+1}^{v,n}).$$
(2.5)

2.2.5. Stochastic motion of a jog

We consider the stochastic motion of jogs. The motion of the jog z_m is determined by a random variable ξ_m associated with it. At the discrete time t_n , when the jog z_m is located at the site (i, j, q), the random variable ξ_m takes its value from the set S =



(g)

Figure 3: Motion of a jog determined by a random variable ξ at each time step t_n . (a) $\xi = 1$ and (c) $\xi = 2$: the jog moves forward by one lattice site due to vacancies hopping from a neighboring site in the dislocation core. (b) $\xi = -1$ and (d) $\xi = -2$: the jog moves backward by one lattice site by emitting vacancies to a neighboring site in the dislocation core. (e) $\xi = 3$: the $\frac{1}{4}$ og moves forward by one lattice site due to vacancies hopping from the +x-neighboring site in the bulk. (f) $\xi = -3$: the jog moves backward by one lattice site by emitting vacancies to the +x neighboring site on the +x side to the dislocation in the bulk. The cases of $\xi = \pm 4$, $\xi = \pm 5$, and $\xi = \pm 6$ are defined similarly due to exchange of vacancies with the -x-neighboring, +y-neighboring, and -y-neighboring sites, respectively. (g) $\xi = 0$: the jog does not move.

 $\{0, \pm 1, \pm 2, \pm 3, \pm 4, \pm 5, \pm 6\}$ according to the following probabilities

$$\begin{split} \mathbb{P}(\xi_{m}(t_{n}) = 1) &= \Gamma_{c}c_{i,j,q-1}^{c,n}\tau, & \mathbb{P}(\xi_{m}(t_{n}) = -1) = \Gamma_{c}c_{J}\tau, \\ \mathbb{P}(\xi_{m}(t_{n}) = 2) &= \Gamma_{c}c_{i,j,q+1}\tau, & \mathbb{P}(\xi_{m}(t_{n}) = -2) = \Gamma_{c}c_{J}\tau, \\ \mathbb{P}(\xi_{m}(t_{n}) = 3) &= \Gamma_{v}\phi_{v}c_{i+1,j,q}^{v,n}\tau, & \mathbb{P}(\xi_{m}(t_{n}) = -3) = \Gamma_{v}\phi_{v}k_{v}c_{J}\tau, \\ \mathbb{P}(\xi_{m}(t_{n}) = 4) &= \Gamma_{v}\phi_{v}c_{i-1,j,q}^{v,n}\tau, & \mathbb{P}(\xi_{m}(t_{n}) = -4) = \Gamma_{v}\phi_{v}k_{v}c_{J}\tau, \\ \mathbb{P}(\xi_{m}(t_{n}) = 5) &= \Gamma_{v}\phi_{v}c_{i,j+1,q}^{v,n}\tau, & \mathbb{P}(\xi_{m}(t_{n}) = -5) = \Gamma_{v}\phi_{v}k_{v}c_{J}\tau, \\ \mathbb{P}(\xi_{m}(t_{n}) = 6) &= \Gamma_{v}\phi_{v}c_{i,j-1,q}^{v,n}\tau, & \mathbb{P}(\xi_{m}(t_{n}) = -6) = \Gamma_{v}\phi_{v}k_{v}c_{J}\tau, \\ \mathbb{P}(\xi_{m}(t_{n}) = 0) &= 1 - \sum_{p \in \mathcal{S}, p \neq 0} \mathbb{P}(\xi_{m}(t_{n}) = p). \end{split}$$

The events corresponding to these values of $\xi_m(t_n)$ are shown schematically in Fig. 3. Now we explain these events and the probabilities in Eq. (2.6). When $\xi_m(t_n) = 1$, the jog z_m located at the site (i, j, q) moves by one lattice site to (i, j, q - 1) by absorbing vacancies hopping from the neighboring site (i, j, q - 1) in the dislocation core, see Fig. 3(a). Following the assumptions in the previous subsection, the rate of such hopping for a vacancy is Γ_c . Thus the probability of this event is $\Gamma_c c_{i,j,q-1}^{c,n} \tau$. When $\xi_m(t_n) = -1$, this jog moves by one lattice site to (i, j, q + 1) by emitting vacancies into the neighboring site (i, j, q - 1) in the dislocation core, see Fig. 3(b). The rate of such hopping for a vacancy is also Γ_c . Using the probability of finding a vacancy $c_J = c_0 e^{-\frac{f_{cl}\Omega}{bkT}}$ at the jog site, the probability of the event $\xi_m(t_n) = -1$ is $\Gamma_c c_J \tau$. Similarly, the events of $\xi_m(t_n) = 2$ and -2 and their probabilities are used to describe the motion of the jog due to exchange of vacancies with the neighboring site (i, j, q + 1), as shown in Fig. 3(c) and (d).

When $\xi_m(t_n) = 3$, the jog moves by one lattice site to (i, j, q - 1) by absorbing vacancies hopping from the neighboring site (i+1, j, q) in the bulk, see Fig. 3(e). Recalling that the rate of such hopping for a vacancy is $\Gamma_v \phi_v$, the probability of this event is $\Gamma_v \phi_v c_{i+1,j,q}^{v,n} \tau$. Fig. 3(f) shows the case of $\xi_m(t_n) = -3$, in which the jog moves by one lattice site to (i, j, q + 1) by emitting vacancies into the neighboring site (i + 1, j, q) in the bulk. This event, following the hopping rate $\Gamma_v \phi_v k_v$ for a vacancy, has the probability $\Gamma_v \phi_v k_v c_J \tau$, where again we have used the probability of finding a vacancy c_J at the jog site. The events of $\xi_m(t_n) = \pm 4$, $\xi_m(t_n) = \pm 5$, and $\xi_m(t_n) = \pm 6$ are defined and their probabilities are calculated similarly, due to exchange of vacancies with the -x-neighboring, +y-neighboring, and -y-neighboring sites, respectively. Finally, $\xi_m(t_n) = 0$ summarizes the rest cases where the jog does not move, see Fig. 3(g).

Whenever the jog moves, the probability of finding a vacancy at the new site is set to be the equilibrium value c_J , and the probability of finding a vacancy at the original site of the jog remains to be c_J .

The motion of the jog z_m from t_n to t_{n+1} is then, for an upward jog as shown in Fig. 3, given as follows.

$$z_m(t_{n+1}) = \begin{cases} z_m(t_n) - b & \text{if } \xi > 0, \\ z_m(t_n) + b & \text{if } \xi < 0, \\ z_m(t_n) & \text{if } \xi = 0. \end{cases}$$
(2.7)

For a downward jog, the motion is in the opposite direction with the same events.

We can then calculate the mean displacement of the jog within time $\tau = t_{n+1} - t_n$ as

$$E(z_m(t^{n+1}) - z_m(t^n)) = -\tau b \Big[\Gamma_c(c_{i,j,q+1}^{c,n} + c_{i,j,q-1}^{c,n}) - \Gamma_v \phi_v(c_{i-1,j,q}^{v,n} + c_{i+1,j,q}^{v,n} + c_{i,j-1,q}^{v,n} + c_{i,j+1,q}^{v,n}) \\ + (2\Gamma_c + 4\Gamma_v \phi_v k_v) c_J \Big].$$
(2.8)

Thus the velocity of the jog in its motion direction (the -z direction for an upward jog or the +z direction for a downward jog) is

$$V_{\text{jog}} = \Gamma_c b(c_{i,j,q+1}^{c,n} + c_{i,j,q-1}^{c,n}) + \Gamma_v b\phi_v (c_{i-1,j,q}^{v,n} + c_{i+1,j,q}^{v,n} + c_{i,j-1,q}^{v,n} + c_{i,j+1,q}^{v,n}) - (2\Gamma_c b + 4\Gamma_v b\phi_v k_v) c_J.$$
(2.9)

In fact, by conservation of vacancies, i.e. the vacancies that are absorbed or emitted by the jog for its motion equals the vacancies that are lost at the rest non-jog sites within the time interval $[t_n, t_{n+1}]$, using our scheme, the jog velocity should satisfy

$$\hat{V}_{jog} = \Gamma_{c}b(c_{i,j,q+1}^{c,n} + c_{i,j,q-1}^{c,n}) \cdot [1 + (c_{i,j,q-1}^{c,n} - c_{J})]
+ \Gamma_{v}b\phi_{v}(c_{i-1,j,q}^{v,n} + c_{i+1,j,q}^{v,n} + c_{i,j-1,q}^{v,n} + c_{i,j+1,q}^{v,n}) \cdot [1 + (c_{i,j,q-1}^{c,n} - c_{J})]
- (2\Gamma_{c}b + 4\Gamma_{v}b\phi_{v}k_{v})c_{J} \cdot [1 + (c_{i,j,q+1}^{c,n} - c_{J})].$$
(2.10)

The differences $c_{i,j,q-1}^{c,n} - c_J$ and $c_{i,j,q+1}^{c,n} - c_J$ are due to the treatment of resetting the probability of finding a vacancy at the new jog site from its original value $c_{i,j,q-1}^{c,n}$ or $c_{i,j,q+1}^{c,n}$ to the new value c_J . These differences are small since these probabilities are small compared with 1. Thus the jog velocity formula in Eq. (2.9) provides a good approximation to this exact expression.

3. The jog dynamics model

The jog dynamics model for dislocation climb is obtained by letting $b \to 0$ and $\tau \to 0$ in the microscopic model presented in the previous section.

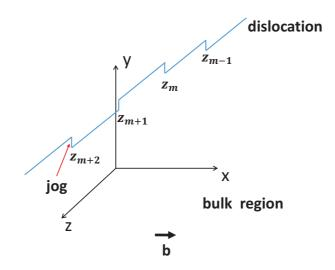


Figure 4: The jog dynamics model for dislocation climb.

This model is based upon continuous spatial and time domains $(x, y, z) \in \mathbf{R}^3$ and $t \in [0, \infty)$. The dislocation is a jogged straight line nominally parallel to the z axis, see Fig. 4. The dislocation has core radius r_d and Burgers vector **b** in the +x direction. The region outside the dislocation core is the bulk region. The vacancy concentrations in the bulk and in the dislocation core are denoted respectively by $c^v(x, y, z, t)$ if (x, y, z) is in the bulk at time t, and $c^c(z, t)$ if the point is within the dislocation core at time t. When (x, y, z) = (ib, jb, qb) and $t = n\tau$, the vacancy concentrations c^v and c^c are related to those in the microscopic model in the previous section by $c^v(x, y, z, t) = c_{i,j,q}^{v,n}$ and $c^c(z, t) = c_{i,j,q}^{c,n}$, respectively. Note that we assume that the vacancy concentration within the dislocation core is uniform in the cross-section of the dislocation core, thus in space c^c depends only on z which is a parametrization of the dislocation line.

After taking Taylor expansions at the point (i, j, q) in the bulk and time t_n in terms of the small parameters b and τ , and keeping the leading order contributions, Eq. (2.1) becomes the following diffusion equation in the bulk:

$$c_t^v = D_v \left(c_{xx}^v + c_{yy}^v + c_{zz}^v \right), \tag{3.1}$$

where the bulk diffusion constant $D_v = \Gamma_v b^2$, and $c_t^v = \partial c^v / \partial t$, $c_{xx}^v = \partial^2 c^v / \partial x^2$ are partial derivatives (similar notations for other partial derivatives).

Similarly in this continuum limit, Eq. (2.2) becomes the following one-dimensional diffusion equation along the dislocation, which is the pipe diffusion for vacancies:

$$c_t^c = D_c c_{zz}^c + \frac{4D_v \phi_v}{b^2} (c^v - k_v c^c), \qquad (3.2)$$

where the pipe diffusion constant $D_c = \Gamma_c b^2$.

Next, we consider the continuum limit of Eq. (2.3) in the microscopic model in the previous section, which holds at a neighboring site in the +x direction in the bulk to the dislocation core, see Fig. 2(c). For convenience of obtaining the continuum limit, we make an extension of the vacancy concentration in the bulk by bulk diffusion to the dislocation core and get a virtual vacancy concentration $c_{i,j,q}^{v,n}$ at the dislocation core site. Eq. (2.3) then becomes

$$c_{i+1,j,q}^{v,n+1} = (1 - 6\Gamma_v \tau) c_{i+1,j,q}^{v,n} + \Gamma_v \tau (c_{i,j,q}^{v,n} + c_{i+2,j,q}^{v,n} + c_{i+1,j-1,q}^{v,n} + c_{i+1,j+1,q}^{v,n} + c_{i+1,j,q-1}^{v,n} + c_{i+1,j,q+1}^{v,n}) + \Gamma_v \tau (c_{i+1,j,q}^{v,n} - c_{i,j,q}^{v,n}) - \Gamma_v \phi_v \tau (c_{i+1,j,q}^{v,n} - k_v c_{i,j,q}^{c,n}).$$
(3.3)

Now the first two lines in this equation takes the same form as the bulk diffusion scheme in Eq. (2.1) at the site (i + 1, j, q), thus its continuum limit is the bulk diffusion equation as we have obtained above in Eq. (3.1). Keeping the leading order contributions in the continuum limit for the rest two terms in the last line in Eq. (3.3), we get the continuum limit of Eq. (3.3):

$$c_t^v = D_v(c_{xx}^v + c_{yy}^v + c_{zz}^v) + \Gamma_v b c_x^v - \Gamma_v \phi_v(c^v - k_v c^c).$$
(3.4)

Since the bulk vacancy concentration c^v satisfies the diffusion equation (3.1), Eq. (3.4) results in the following equation which in fact serves as a boundary condition for the vacancy bulk diffusion when the point approach the dislocation core surface from the +x direction:

$$D_v c_x^v = \frac{D_v \phi_v}{b} \left(c^v - k_v c^c \right). \tag{3.5}$$

When the site is adjacent to a jog in the +x direction in the bulk as shown in Fig. 2(f), using the above treatment, we obtain the following continuum limit of Eq. (2.5):

$$c_t^v = D_v (c_{xx}^v + c_{yy}^v + c_{zz}^v) + \Gamma_v b c_x^v - \Gamma_v \phi_v (c^v - k_v c_J).$$
(3.6)

Again, using the bulk diffusion equation (3.1), we have the boundary condition for the vacancy bulk diffusion near a jog in the +x direction:

$$D_v c_x^v = \frac{D_v \phi_v}{b} \left(c^v - k_v c_J \right). \tag{3.7}$$

For a site in the dislocation core and adjacent to a jog in the -z side as shown in Fig. 2(d), whose microscopic scheme is given by Eq. (2.4), its continuum limit is also Eq. (3.2). Here we have used the equilibrium vacancy concentration at the jog site (i, j, q+1) that $c_{i,j,q+1}^{c,n} = c_J = c_0^c e^{-\frac{f_c \Omega}{bkT}}$, which in the continuum limit model is the boundary condition

$$c^{c} = c_{J} = c_{0}^{c} e^{-\frac{f_{cl}\Omega}{bkT}},$$
(3.8)

at a jog location (x, y, z) and any time t. These arguments also hold when the site in the dislocation core is next to a jog site in the +z direction as shown in Fig. 2(e).

Finally, from Eq. (2.9), the continuum limit of the velocity of the jog located at z_m is

$$v_{\rm jog}^{(m)} = D_c \left[c_z^c(z_m^+) - c_z^c(z_m^-) \right] + \frac{4D_v \phi_v}{b} \left(c^v - k_v c_J \right) \bigg|_{z=z_m}.$$
(3.9)

Note that the above formulas are derived from the microscopic scheme presented in the previous section, which is based on the simple cubic lattice with dislocation core width being the length of the Burgers vector. Real crystalline materials, e.g. metals, commonly have fcc, bcc or hcp lattices, and dislocations in different materials have different core sizes. The above derived jog dynamics model can be applied beyond the simple cubic lattice if we generalize the formulation using dislocation core radius r_d as follows. The influence of the lattice structures can be incorporated in the parameters in the model.

In this general case, the bulk diffusion vacancy flux into the dislocation is

$$\mathbf{j} \cdot \mathbf{n}|_{r=r_d} = -D_v \nabla c^v \cdot \mathbf{n}|_{r=r_d} = -D_v \frac{\partial c^v}{\partial n}\Big|_{r=r_d}, \qquad (3.10)$$

where **n** is the inward normal direction on the dislocation core surface $r = r_d$, and r is the distance to the dislocation. The pipe diffusion vacancy flux into the jog is

$$\mathbf{j}^c \cdot \mathbf{n}^c \big|_{z=z_m^+, z_m^-} = -D_c c_z^c (\mathbf{n}^c \cdot \hat{\mathbf{z}}) \big|_{z=z_m^+, z_m^-},$$
(3.11)

where \mathbf{n}^c is the direction into the jog which is in the -z direction from the positive side of the jog on the dislocation and in the +z direction from the negative side, and $\hat{\mathbf{z}}$ is the unit vector in the +z direction.

Recall that Eq. (3.5) is for the case when the point approaches dislocation core from the +x axis. In the general case at a point on the surface of the dislocation core $r = r_d$, the condition is

$$-D_v \frac{\partial c^v}{\partial n} = \left. \frac{D_v \phi_v}{b} \left(c^v - k_v c^c \right) \right|_{r=r_d}.$$
(3.12)

Also recall that the last term in Eq. (3.2) (or (3.9)) is the total bulk diffusion flux into the dislocation core (or a jog) based on the simple cubic lattice. When the dislocation core surface is $r = r_d$ instead of the four discrete sites in the simple cubic lattice, this term describing the total bulk diffusion flux into the dislocation core should be $\frac{1}{b^2} \int_{r=r_d} \mathbf{j} \cdot \mathbf{n} \, dl = -\frac{1}{b^2} \int_{r=r_d} D_v \frac{\partial c^v}{\partial n} dl$ in Eq. (3.2), or $\frac{1}{b} \int_{r=r_d} \mathbf{j} \cdot \mathbf{n} \, dl = -\frac{1}{b} \int_{r=r_d} D_v \frac{\partial c^v}{\partial n} dl$ at the jog z_m in Eq. (3.9).

Summarizing these equations with the above generalizations beyond the simple cubic lattice, we obtain a vacancy pipe diffusion equation with Dirichlet boundary condition at

the jogs and a vacancy bulk diffusion equation with Robin boundary condition near the dislocation as follows:

$$\begin{cases} c_t^c = D_c c_{zz}^c + \frac{2\pi r_d D_v}{b^2 l_{\phi}} \left(\frac{1}{2\pi r_d} \int_{r=r_d} c^v \, dl - k_v c^c \right), \text{ on the dislocation,} \\ c^c = c_0^c e^{-\frac{f_c l\Omega}{bkT}} \Big|_{z=z_m}, \end{cases}$$
(3.13)

and

$$c_t^v = D_v \left(c_{xx}^v + c_{yy}^v + c_{zz}^v \right), \text{ in the bulk,}$$

$$-\frac{\partial c^v}{\partial n} = \frac{1}{l_\phi} \left(c^v - k_v c^c \right) \Big|_{r=r_d}, \qquad (3.14)$$

$$c^v = c_\infty |_{r=r_\infty},$$

where

$$l_{\phi} = b/\phi_v, \tag{3.15}$$

and r_{∞} is the outer cutoff for the distance to the dislocation. When the solution of bulk diffusion c^v is symmetric with respect to r (e.g. for a straight edge dislocation), the pipe diffusion equation in Eq. (3.13) is reduced to $c_t^c = D_c c_{zz}^c + \frac{2\pi r_d D_v}{b^2 l_{\phi}} (c^v - k_v c^c)$.

The boundary value problem in Eq. (3.13) governs the vacancy pipe diffusion in the dislocation core. The source term in the equation comes from the net vacancy flux into the dislocation core from the bulk. The Dirichlet boundary condition at each jog describes the thermodynamic equilibrium condition there. The boundary value problem in Eq. (3.14) governs the vacancy diffusion in the bulk. The boundary conditions of it include a Robin boundary condition that describes the vacancy flux from the bulk into the dislocation core, and a condition in the far field. The parameter l_{ϕ} is a characteristic length that indicates the barrier for the vacancies hopping into the dislocation core from the bulk with respect to the hopping within the bulk. More physical meanings of l_{ϕ} will be discussed in the dislocation dynamics model in the next section.

From Eq. (3.9), the continuum limit of the jog velocity in its motion direction in the

general setting is

$$v_{\text{jog}}^{(m)} = \sum_{s=+,-} \mathbf{j}^c \cdot \mathbf{n}^c \big|_{z=z_m^{(s)}} + \frac{1}{b} \int_{r=r_d} \mathbf{j} \cdot \mathbf{n} \left. dl \right|_{z=z_m}$$
(3.16)

$$= D_c \left[c_z^c(z_m^+) - c_z^c(z_m^-) \right] + \frac{2\pi r_d D_v}{bl_\phi} \left(\frac{1}{2\pi r_d} \int_{r=r_d} c^v \ dl - k_v c_0^c e^{-\frac{f_c \Omega}{bkT}} \right) \Big|_{z=z_m}$$
(3.17)

for the jog located at $z = z_m$. The first term in these formulas come from the pipe diffusion vacancy flux which is along the dislocation, and the second terms come from the bulk diffusion vacancy flux which is in the plane normal to the dislocation. As in the above diffusion equations, when the solution of the bulk diffusion c^v is symmetric with respect to r, this jog velocity is reduced to $v_{jog}^{(m)} = D_c \left[c_z^c(z_m^+) - c_z^c(z_m^-) \right] + \frac{2\pi r_d D_v}{bl_{\phi}} \left(c^v - k_v c_0^c e^{-\frac{f_{cl}\Omega}{bkT}} \right)|_{z=z_m}$.

4. The dislocation dynamics model

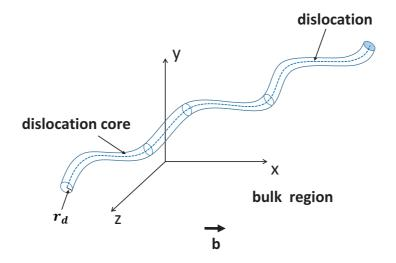


Figure 5: The dislocation dynamics model for dislocation climb.

In this section, we derive a dislocation dynamics model for vacancy-assisted dislocation climb by further upscaling in space and time from the jog dynamics model obtained in the previous section. We assume that:

- (i) The jogs on dislocations are sparsely distributed on the atomic length scale, and the average distance between two adjacent jogs is much smaller than the length scale of the dislocation dynamics model. That is, if we denote the average distance between two adjacent jogs on the dislocation by l and the domain size of the dislocation dynamics model by L, this assumption can be written as $b \ll L \ll L$.
- (ii) The vacancy pipe diffusion is much faster than the vacancy bulk diffusion. That is, $D_c >> D_v$.
- (iii) It takes longer time to emit a vacancy from dislocation core to the bulk than to diffuse a vacancy from one jog to an adjacent jog along the dislocation core. That is, $\sqrt{D_c \tau_e} >> l$, where $\tau_e = \frac{b^3}{2\pi r_d D_v \phi_v k_v} = \frac{b^2 l_\phi c_0^c}{2\pi r_d D_v c_0}$ is the time to emit one vacancy from the dislocation core to the bulk.
- (iv) In the dislocation dynamics model, a dislocation is a smooth curve without explicit jog structure, see Fig. 5, and the effects of jogs and pipe diffusion are included in the formulation of its dynamics by the following averaging process. At a jog z_m on the dislocation, the climb velocity v_{cl} , the boundary condition for the bulk vacancy diffusion and the equilibrium vacancy concentration c^c are calculated by local averages over the portion of $[z_m - \frac{l_{m-1}}{2}, z_m + \frac{l_m}{2}]$ on the dislocation, where $l_m = z_{m+1} - z_m$. The values of these quantities are then extended to the entire dislocation by connecting smoothly their values on the jogs.

Consider the vacancy pipe diffusion along the dislocation segment between the two adjacent jogs at z_m and z_{m+1} . Under the fast pipe diffusion in Assumption (ii) above, we can further assume pipe diffusion equilibrium in Eq. (3.13), which gives

$$\begin{cases} D_c c_{zz}^c - \frac{1}{\tau_e} c^c + F(z) = 0, \ z \in (z_m, z_{m+1}), \\ c^c(z_m) = c_J(z_m), \\ c^c(z_{m+1}) = c_J(z_{m+1}), \end{cases}$$

$$(4.1)$$

where $F(z) = \frac{D_v}{b^2 l_{\phi}} \int_{r=r_d} c^v(x, y, z) \, dl$ is the vacancy flux from the bulk into the dislocation core, and recall that τ_e defined in Assumption (iii) is the time to emit one vacancy

from the dislocation core to the bulk and $c_J(z_i) = c_0^c e^{-\frac{f_c \Omega}{bkT}}|_{z=z_i}$ is the equilibrium vacancy concentration at the jog z_i .

Given the vacancy concentration c^{v} in the bulk, or the function F(z), the above ODE boundary value problem has the following analytical solution

$$c^{c}(z) = \left(C_{m}^{-} - \frac{1}{2}\sqrt{\frac{\tau_{e}}{D_{c}}}\int_{z_{m}}^{z}F(\omega)e^{-\frac{1}{\sqrt{D_{c}\tau_{e}}}\omega}d\omega\right)e^{\frac{1}{\sqrt{D_{c}\tau_{e}}}z} + \left(C_{m}^{+} + \frac{1}{2}\sqrt{\frac{\tau_{e}}{D_{c}}}\int_{z_{m}}^{z}F(\omega)e^{\frac{1}{\sqrt{D_{c}\tau_{e}}}\omega}d\omega\right)e^{-\frac{1}{\sqrt{D_{c}\tau_{e}}}z},$$
(4.2)

where

$$C_{m}^{-} = \frac{-c_{J}(z_{m+1})e^{-\frac{z_{m}}{\sqrt{D_{c}\tau_{e}}}} + c_{J}(z_{m})e^{-\frac{z_{m+1}}{\sqrt{D_{c}\tau_{e}}}} - \mathcal{F}_{m}^{-}e^{\frac{z_{m+1}-z_{m}}{\sqrt{D_{c}\tau_{e}}}} + \mathcal{F}_{m}^{+}e^{-\frac{z_{m}+z_{m+1}}{\sqrt{D_{c}\tau_{e}}}}}{e^{\frac{z_{m}-z_{m+1}}{\sqrt{D_{c}\tau_{e}}}} - e^{\frac{z_{m+1}-z_{m}}{\sqrt{D_{c}\tau_{e}}}}}$$
(4.3)

$$C_{m}^{+} = \frac{c_{J}(z_{m+1})e^{\frac{z_{m}}{\sqrt{D_{c}\tau_{e}}}} - c_{J}(z_{m})e^{\frac{z_{m+1}}{\sqrt{D_{c}\tau_{e}}}} - \mathcal{F}_{m}^{+}e^{\frac{z_{m}-z_{m+1}}{\sqrt{D_{c}\tau_{e}}}} + \mathcal{F}_{m}^{-}e^{\frac{z_{m}+z_{m+1}}{\sqrt{D_{c}\tau_{e}}}}}{e^{\frac{z_{m}-z_{m+1}}{\sqrt{D_{c}\tau_{e}}}} - e^{\frac{z_{m+1}-z_{m}}{\sqrt{D_{c}\tau_{e}}}}}$$
(4.4)

with

$$\mathcal{F}_{m}^{-} = \frac{1}{2} \sqrt{\frac{\tau_{e}}{D_{c}}} \int_{z_{m}}^{z_{m+1}} F(\omega) e^{-\frac{1}{\sqrt{D_{c}\tau_{e}}}\omega} \mathrm{d}\omega, \qquad (4.5)$$

$$\mathcal{F}_m^+ = \frac{1}{2} \sqrt{\frac{\tau_e}{D_c}} \int_{z_m}^{z_{m+1}} F(\omega) e^{\frac{1}{\sqrt{D_c \tau_e}}\omega} \mathrm{d}\omega.$$
(4.6)

This is the equilibrium vacancy concentration on the dislocation segment $[z_m, z_{m+1}]$ for any integer m.

Now we consider the velocity of the jog z_m given by Eq. (3.16). The first term in the expression is the contribution from the vacancy flux into this jog from z_m^+ side depending on the equilibrium vacancy concentration on the dislocation segment $[z_m, z_{m+1}]$, and the vacancy flux into it from z_m^- side depending on the equilibrium vacancy concentration on $[z_{m-1}, z_m]$. Using the above solution formula, this contribution from pipe diffusion is

$$\mathbf{j}^{c} \cdot \mathbf{n}^{c}|_{z=z_{m}^{+}} + \mathbf{j}^{c} \cdot \mathbf{n}^{c}|_{z=z_{m}^{-}}$$

$$= D_{c}c_{z}^{c}(z_{m}^{+}) - D_{c}c_{z}^{c}(z_{m}^{-})$$

$$= \sqrt{\frac{D_{c}}{\tau_{e}}} \left[C_{m}^{-}e^{\frac{1}{\sqrt{D_{c}\tau_{e}}}z_{m}} - C_{m}^{+}e^{-\frac{1}{\sqrt{D_{c}\tau_{e}}}z_{m}} \right]$$

$$-\sqrt{\frac{D_{c}}{\tau_{e}}} \left[(C_{m-1}^{-} - \mathcal{F}_{m-1}^{-})e^{\frac{1}{\sqrt{D_{c}\tau_{e}}}z_{m}} - (C_{m-1}^{+} + \mathcal{F}_{m-1}^{+})e^{-\frac{1}{\sqrt{D_{c}\tau_{e}}}z_{m}} \right]. \quad (4.7)$$

$$24$$

Using Eq. (4.5) and $l_m = z_{m+1} - z_m \ll \sqrt{D_c \tau_e}$ by Assumption (iii), we have

$$\mathcal{F}_{m}^{-}e^{\frac{z_{m+1}}{\sqrt{D_{c}\tau_{e}}}} = \frac{1}{2}\sqrt{\frac{\tau_{e}}{D_{c}}} \left(\int_{z_{m}}^{z_{m+1}} F(\omega)e^{-\frac{1}{\sqrt{D_{c}\tau_{e}}}\omega}d\omega\right)e^{\frac{z_{m+1}}{\sqrt{D_{c}\tau_{e}}}}$$

$$\approx \frac{1}{2}\sqrt{\frac{\tau_{e}}{D_{c}}}e^{\frac{z_{m+1}}{\sqrt{D_{c}\tau_{e}}}}\int_{z_{m}}^{z_{m+1}} \left[F(z_{m})+F'(z_{m})(w-z_{m})\right]e^{-\frac{1}{\sqrt{D_{c}\tau_{e}}}\omega}d\omega$$

$$= \frac{1}{2}\sqrt{\frac{\tau_{e}}{D_{c}}}\left[F(z_{m})\sqrt{D_{c}\tau_{e}}\left(e^{\frac{z_{m+1}-z_{m}}{\sqrt{D_{c}\tau_{e}}}}-1\right)-F'(z_{m})l_{m}\sqrt{D_{c}\tau_{e}}\right]$$

$$+F'(z_{m})D_{c}\tau_{e}\left(e^{\frac{z_{m+1}-z_{m}}{\sqrt{D_{c}\tau_{e}}}}-1\right)$$

$$\approx \frac{1}{2}\sqrt{\frac{\tau_{e}}{D_{c}}}\left[F(z_{m})l_{m}+\frac{1}{2\sqrt{D_{c}\tau_{e}}}\left(F(z_{m})+F'(z_{m})\sqrt{D_{c}\tau_{e}}\right)l_{m}^{2}\right].$$
(4.8)

Similarly, using Eq. (4.6), we have

$$\mathcal{F}_m^+ e^{-\frac{z_{m+1}}{\sqrt{D_c \tau_e}}} \approx \frac{1}{2} \sqrt{\frac{\tau_e}{D_c}} \left[F(z_m) l_m + \frac{1}{2\sqrt{D_c \tau_e}} \left(-F(z_m) + F'(z_m) \sqrt{D_c \tau_e} \right) l_m^2 \right].$$
(4.9)

Using Eqs. (4.3) and (4.4), together with the above approximations and the Taylor expansion of $c_J(z)$ at z_m , we have

$$C_{m}^{-}e^{\frac{1}{\sqrt{D_{c}\tau_{e}}}z_{m}} - C_{m}^{+}e^{-\frac{1}{\sqrt{D_{c}\tau_{e}}}z_{m}}$$

$$= \sqrt{D_{c}\tau_{e}}c'_{J}(z_{m}) + \frac{1}{2}\sqrt{D_{c}\tau_{e}}\left(\frac{1}{D_{c}}F(z_{m}) - \frac{c_{J}(z_{m})}{D_{c}\tau_{e}} + c''_{J}(z_{m})\right)l_{m} + O(l_{m}^{2}). \quad (4.10)$$

Similarly, we have

$$(C_{m-1}^{-} - \mathcal{F}_{m-1}^{-})e^{\frac{1}{\sqrt{D_c\tau_e}}z_m} - (C_{m-1}^{+} + \mathcal{F}_{m-1}^{+})e^{-\frac{1}{\sqrt{D_c\tau_e}}z_m}$$

= $\sqrt{D_c\tau_e}c'_J(z_m) + \frac{1}{2}\sqrt{D_c\tau_e}\left(-\frac{1}{D_c}F(z_m) + \frac{c_J(z_m)}{D_c\tau_e} - c''_J(z_m)\right)l_{m-1} + O(l_{m-1}^2)(4.11)$

Thus from Eq. (4.7), we have

$$\mathbf{j}^{c} \cdot \mathbf{n}^{c}|_{z=z_{m}^{+}} + \mathbf{j}^{c} \cdot \mathbf{n}^{c}|_{z=z_{m}^{-}} \approx \left(F(z_{m}) - \frac{c_{J}(z_{m})}{\tau_{e}} + D_{c}c_{J}''(z_{m})\right) \frac{l_{m} + l_{m-1}}{2}.$$
(4.12)

Moreover, the contribution to the velocity of z_m in Eq. (3.16) due to the bulk diffusion vacancy flux into this jog is

$$\frac{1}{b} \int_{r=r_d} \mathbf{j} \cdot \mathbf{n} \left. dl \right|_{z=z_m} = \frac{2\pi r_d D_v}{bl_\phi} \left(\frac{1}{2\pi r_d} \int_{r=r_d} c^v \left. dl - k_v c_0^c e^{-\frac{f_c l\Omega}{bkT}} \right) \right|_{z=z_m} \\
= \left(F(z_m) - \frac{c_J(z_m)}{\tau_e} \right) b. \tag{4.13}$$

Since $l_m, l_{m-1} >> b$, this contribution to the jog velocity from the bulk diffusion vacancy flux is small compared with the contribution from the pipe diffusion in Eq. (4.12). Therefore, we have the following jog velocity formula

$$v_{jog}^{(m)} = \left(F(z_m) - \frac{c_J(z_m)}{\tau_e} + D_c c_J''(z_m)\right) \frac{l_m + l_{m-1}}{2} \\ = \left(\frac{D_v}{b^2 l_\phi} \int_{r=r_d} c^v(x, y, z_m) \, dl - \frac{c_J(z_m)}{\tau_e} + D_c c_J''(z_m)\right) \frac{l_m + l_{m-1}}{2}.$$
 (4.14)

The local dislocation climb velocity can be calculated from the jog velocity by $v_{\rm cl}(z_m) = \frac{b}{(l_m + l_{m-1})/2} v_{\rm jog}^{(m)}$, which is

$$v_{\rm cl}(z_m) = \left(\frac{D_v \phi_v}{b^3} \int_{r=r_d} c^v(x, y, z_m) \, dl - \frac{c_J(z_m)}{\tau_e} + D_c c_J''(z_m)\right) b.$$
(4.15)

Now we perform the averaging process as described in Assumption (iv). First, the average of $c^{c}(z)$ over $[z_{m} - \frac{l_{m-1}}{2}, z_{m} + \frac{l_{m}}{2}]$, which from the pipe diffusion equation is

$$c_{d}^{c}(z_{m}) = \frac{2}{l_{m}+l_{m-1}} \int_{z_{m}-\frac{l_{m-1}}{2}}^{z_{m}+\frac{l_{m}}{2}} c^{c}(z) dz$$

$$= \frac{2\tau_{e}}{l_{m}+l_{m-1}} \int_{z_{m}-\frac{l_{m-1}}{2}}^{z_{m}+\frac{l_{m}}{2}} F(z) dz - \frac{2\tau_{e}}{l_{m}+l_{m-1}} \left[D_{c}c_{z}^{c}(z_{m}^{+}) - D_{c}c_{z}^{c}(z_{m}^{-}) \right]$$

$$+ \frac{2\tau_{e}}{l_{m}+l_{m-1}} \left[D_{c}c_{z}^{c}(z_{m}+\frac{l_{m}}{2}) - D_{c}c_{z}^{c}(z_{m}-\frac{l_{m-1}}{2}) \right]$$

$$\approx \tau_{e}F(z_{m}) - \tau_{e} \left(F(z_{m}) - \frac{c_{J}(z_{m})}{\tau_{e}} + D_{c}c_{J}^{\prime\prime}(z_{m}) \right) + \tau_{e}D_{c}c_{J}^{\prime\prime}(z_{m})$$

$$= c_{J}(z_{m}). \qquad (4.16)$$

Thus after extending the values to the entire dislocation, we have the average equilibrium vacancy concentration at a point on the dislocation

$$c_d^c(z) = c_0^c e^{-\frac{f_{cl}(z)\Omega}{bkT}}.$$
(4.17)

Next, averaging over $[z_m - \frac{l_{m-1}}{2}, z_m + \frac{l_m}{2}]$ along the dislocation the Robin boundary condition in the vacancy bulk diffusion problem given in Eq. (3.14) in the previous section, we have

$$-\frac{\partial c}{\partial n} = \frac{1}{l_{\phi}} \left(c - k_v c_d^c \right) = \frac{1}{l_{\phi}} \left(c - c_d \right), \tag{4.18}$$

where c is the solution of the vacancy bulk diffusion equation corresponding to this averaged boundary condition, and $c_d(z)$ is defined by $c_d(z) = k_v c_d^c(z)$ and can be written as

$$c_d(z) = c_0 e^{-\frac{f_{\rm cl}(z)\Omega}{bkT}}.$$
 (4.19)

Here we have used the relation $k_v c_0^c = c_0$ due to detailed balance, where c_0 is recalled to be the reference equilibrium vacancy concentration in the bulk. See the discussion at the end of Sec. 2.1. The vacancy concentration $c_d(z)$ is in fact the equilibrium vacancy concentration when approaching the dislocation core from the bulk.

Therefore, after averaging, the vacancy bulk diffusion equation in Eq. (3.14) becomes

$$\begin{cases} c_t = D_v (c_{xx} + c_{yy} + c_{zz}), \text{ in the bulk,} \\ -\frac{\partial c}{\partial n} = \frac{1}{l_\phi} (c - c_d) \Big|_{r=r_d}, \\ c = c_\infty \Big|_{r=r_\infty}, \end{cases}$$
(4.20)

and the climb velocity in Eq. (4.15) becomes

$$v_{\rm cl} = \frac{2\pi r_d D_v}{bl_\phi} \left(\frac{1}{2\pi r_d} \int_{r=r_d} c \ dl - c_d \right) + D_c b \frac{{\rm d}^2 c_d^c}{{\rm d}s^2}$$
(4.21)

$$= \frac{1}{b} \int_{r=r_d} \mathbf{j} \cdot \mathbf{n} \, dl + D_c b \frac{\mathrm{d}^2 c_d^c}{\mathrm{d} s^2} \tag{4.22}$$

at any point on the dislocation, where c_d and c_d^c are the equilibrium vacancy concentrations on the dislocation core surface from outside and inside given by Eqs. (4.19) and (4.17), respectively. Here we have generalized the formulation to curved dislocation with s being the arc-length parameter along the dislocation.

In summary, the vacancy-assisted dislocation climb model for dislocation dynamics simulation includes the climb velocity given in Eq. (4.22) and the boundary value problem of vacancy bulk diffusion in Eq. (4.20), where the equilibrium vacancy concentrations on the dislocation core surface from outside and inside, c_d and c_d^c , are given by Eqs. (4.19) and (4.17), respectively. In this formulation, the climb velocity v_{cl} in Eq. (4.22) has contributions from both the net vacancy flux from the bulk into the dislocation (the first term, depending on D_v), and the contribution that accounts for the effect of pipe diffusion and stress variation along the dislocation (the second term, depending on D_c and c_d^c). Moreover, in this formulation, a Robin boundary condition is used on the dislocation core surface for the vacancy bulk diffusion in Eq. (4.20), meaning the role of an imperfect vacancy sink/source served by a dislocation due to the relatively slow exchange of vacancies between the dislocation core and the bulk compared with the bulk diffusion. Interestingly, the derived Robin boundary condition and climb velocity as leading order approximations do not depend on the lengths of dislocation segments between jogs. The parameter l_{ϕ} in the Robin boundary condition is a characteristic length that is associated with the difference between the barrier for the vacancies hopping into the dislocation core from the bulk E^{v-c} and that for the vacancy bulk diffusion E^v , and is given by $l_{\phi} = b/\phi_v = be^{\frac{E^{v-c}-E^v}{kT}}$, if we assume the temperature-independent prefactors in the two hopping rates are the same. Also note that the equilibrium vacancy concentration on the dislocation core surface from outside c_d appears in the boundary condition of the vacancy bulk diffusion equation, and the equilibrium vacancy concentration inside the dislocation core c_d^c appears in the pipe diffusion contribution in the climb velocity expression.

Compared with the classical vacancy-assisted dislocation climb model (Hirth and Lothe, 1982), this new formulation includes the effects of vacancy pipe diffusion and absorption/emission on jogged dislocations and the vacancy exchange between dislocation core and the bulk, by the new term of second derivative of vacancy concentration along the dislocation in the climb velocity and the Robin boundary condition (meaning imperfect vacancy sink/source) instead of the Dirichlet boundary condition (i.e. $c = c_d$ on the dislocation core surface $r = r_d$, meaning perfect vacancy sink/source) in the classical model. In the limit cases of $l_{\phi} \ll r_d$, meaning the barrier for the vacancies hopping into the dislocation core from the bulk is appreciably smaller than the barrier for the vacancy bulk diffusion, our Robin boundary condition reduces to the Dirichlet boundary condition in the classical dislocation core from the bulk is comparable or greater than the barrier for the vacancy bulk diffusion, the Robin boundary condition should be used. The new term of second derivative of vacancy concentration along the dislocation core in the climb velocity has never been

reported in the available models in the literature to our knowledge. This new term is able to explain the translation of prismatic loops at low temperatures observed in experiments (Hirth and Lothe, 1982; Kroupa and Prince, 1961), as will discussed in more details in the next section.

A Robin boundary condition in its form in Eq. (4.20) was adopted in a phenomenological way in the two dimensional dislocation climb model in Ayas et al. (2014). Our Robin boundary condition is derived rigorously by upscaling from the microscopic models and incorporates all the four microscopic mechanisms given in the introduction section, under the condition of fast vacancy pipe diffusion. This result applies to both the diffusion-limited and sink-limited cases considered by Ayas et al. (2014) under the fast vacancy pipe diffusion condition. Our upscaling method in principle can also be employed to rigorously derive the boundary condition in their sink-limited case without fast pipe diffusion, in which the jogs are far apart beyond the mean pipe diffusion length of a vacancy absorbed from the bulk and each jog acts as an isolated sink of vacancies. This will be explored in the future work.

The parameters in the derived vacancy-assisted dislocation climb model for dislocation dynamics simulations in Eqs. (4.22), (4.20), and Eq. (4.19), (4.17) can be calculated by atomistic models (e.g. Hoagland et al., 1998; Fang and Wang, 2000; Pun and Mishin, 2009; Lau et al., 2009; Kabir et al., 2010; Sarkar et al., 2012; Swinburne et al., 2016). Despite many available atomistic results for the other parameters in the model associated with vacancy bulk and pipe diffusion, few atomistic results are available for the new parameter l_{ϕ} associated with the energy barriers E^{v-c} for the vacancies hopping into the dislocation core from the bulk. Lau et al. (2009) and Kabir et al. (2010) have calculated such energy barriers for the < 111 > (110) 71° edge-type dislocation in bcc iron, when a vacancy hops from the bulk to the center of dislocation core along different paths. The values they obtained, for example, are $E^{v-c} - E^v = -0.35eV$ and 0.04eV along their paths A and D, respectively (read from Fig. 1 in Kabir et al. (2010) and averaged within the dislocation core whose radius is $r_d = 4b$). These give $l_{\phi} = 0.017b$ along path A and $l_{\phi} = 1.6b$ along path D at T = 1000K. In the former case, $l_{\phi} << b$ and the classical Dirichlet boundary condition can be used for the vacancy bulk diffusion problem. Whereas in the latter case, l_{ϕ} is comparable with the core radius $r_d = 4b$ and the Robin boundary condition should be used. These atomistic results indicate a wide range of possible values of l_{ϕ} and the Robin boundary condition should in general be employed for the vacancy bulk diffusion problem. For these < 111 > (110) 71° edge-type dislocations in bcc iron, the actual value of l_{ϕ} used in the vacancy bulk diffusion problem should be some average along these paths. Such averaging and systematic atomistic calculations of l_{ϕ} for other materials will be explored in the future work.

In many cases, the dislocation climb process is much slower than the vacancy bulk diffusion. In these cases, vacancy bulk diffusion equilibrium can be assumed (Hirth and Lothe, 1982), and the equilibrium vacancy concentration in the bulk can be obtained by solving the following diffusion equilibrium problem

$$\begin{cases} D_v (c_{xx} + c_{yy} + c_{zz}) = 0, \text{ in the bulk,} \\ -\frac{\partial c}{\partial n} = \frac{1}{l_\phi} (c - c_d) \Big|_{r=r_d}, \\ c = c_\infty \Big|_{r=r_\infty}. \end{cases}$$
(4.23)

The climb velocity v_{cl} is still given by Eq. (4.22) or (4.21).

5. Dislocation climb velocities of some special cases

Let us apply our dislocation dynamics formulation for vacancy-assisted dislocation climb derived in the previous section to some specific cases which are of practical interests. This also helps understand the physical interpretation of our formulation.

5.1. Climb velocity of a straight edge dislocation

We consider a straight edge dislocation along the z axis with Burgers vector **b** in the +x direction that climbs in the y direction under a constant applied stress. In this case, all the quantities are uniform along the dislocation. Further under the equilibrium assumption for the vacancy bulk diffusion, the equilibrium diffusion equation in Eq. (4.23) is reduced to

$$c_{xx} + c_{yy} = 0. (5.1)$$

The solution of this equation with the boundary conditions in Eq. (4.23) can be written in the form

$$c(r) = Q_1 \ln r + Q_2, \tag{5.2}$$

where $r = \sqrt{x^2 + y^2}$ is the distance to the dislocation, and Q_1 and Q_2 are two constants. Using the boundary conditions at $r = r_d$ and $r = r_\infty$ in Eq. (4.23), we have

$$c(r) = \frac{c_{\infty} - c_d}{\ln \frac{r_{\infty}}{r_d} + \frac{l_{\phi}}{r_d}} \ln \frac{r}{r_{\infty}} + c_{\infty}.$$
(5.3)

By the climb velocity formula in Eq. (4.21), we have

$$v_{\rm cl} = \frac{2\pi D_v}{b\left(\ln\frac{r_\infty}{r_d} + \frac{l_\phi}{r_d}\right)} (c_\infty - c_d).$$
(5.4)

Comparing with the classical climb formula for a straight edge dislocation Hirth and Lothe (1982):

$$v_{\rm cl} = \frac{2\pi D_v}{b \ln \frac{r_\infty}{r_d}} (c_\infty - c_d), \qquad (5.5)$$

which is obtained by using the Dirichlet boundary condition $c = c_d$ on the dislocation core surface $r = r_d$, it can be seen that our climb formula has an extra term l_{ϕ}/r_d in the denominator, which is due to the role of imperfect sink/source represented by the Robin boundary condition in our model that results from the slow vacancy exchange between the dislocation core and the bulk compared with the bulk diffusion, leading to a smaller climb velocity compared with the classical formula using Dirichlet boundary condition. In the limit cases of $l_{\phi} \ll r_d$ where the barrier for the vacancies hopping into the dislocation core from the bulk is smaller than the barrier for the vacancy bulk diffusion, our climb velocity formula in Eq. (5.4) also reduces to the classical one in Eq. (5.5), as the boundary condition on the dislocation core surface for vacancy bulk diffusion discussed in the previous section.

Recently Geslin et al. (2015) derived a climb velocity formulation for a single straight dislocation by solving the coupled system of vacancy pipe diffusion and bulk diffusion equations (their Eq. (1)). Our climb velocity formula in Eq. (5.4) is consistent with their formula

in the limit case of faster pipe diffusion than the exchange of vacancies between dislocation core and the bulk, i.e. $\sqrt{D_c \tau_e} >> l$ as in our Assumption (iii) (or $l_c >> d_j$ in their notations).

5.2. Climb velocity of a circular prismatic loop

Next, we consider the climb of a circular prismatic dislocation loop, see Fig. 6. The circular loop has radius R located in the xy plane centered at the origin. The Burgers vector **b** of this loop is in the z direction. The loop shrinks by climb driven by a Peach-Koehler force arising from its self-stress. Due to symmetry, the climb force and velocity are constants over the loop. The Peach-Koehler force on the dislocation can be calculated (Hirth and Lothe, 1982; Gu et al., 2015) as $f_{cl}(x) = \frac{\mu b^2}{4\pi(1-\nu)R} \left(\ln \frac{8R}{r_d} - 1\right)$, which is in the inward radial direction.

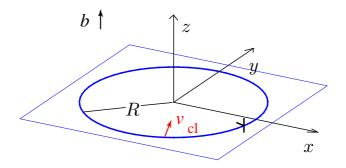


Figure 6: Climb of a circular prismatic loop.

Following Gu et al. (2015), we use the Green's function formulation to express the solution of the vacancy bulk diffusion equation in Eq. (4.23) as

$$c(x, y, z) = -\frac{bv_{\rm cl}R}{4\pi D_v} \int_0^{2\pi} \frac{\mathrm{d}\theta}{\sqrt{(x - R\cos\theta)^2 + (y - R\sin\theta)^2 + z^2}} + c_\infty.$$
 (5.6)

This solution satisfies the last boundary condition $c = c_{\infty}$ at the far field. We consider the

boundary condition at the point $(R, 0, r_d)$ on the dislocation core surface, which is

$$-\frac{bv_{cl}R}{4\pi D_v} \int_0^{2\pi} \frac{r_d}{\left[R + r_d - R\cos\theta\right]^2 + (R\sin\theta)^2\right]^{\frac{3}{2}}} d\theta$$

= $\frac{1}{l_\phi} \left[-\frac{bv_{cl}R}{4\pi D_v} \int_0^{2\pi} \frac{d\theta}{\sqrt{(R + r_d - R\cos\theta)^2 + (R\sin\theta)^2}} + c_\infty - c_0 e^{-\frac{f_{cl}\Omega}{bk_B T}}\right].$ (5.7)

Since $R >> r_d$, using the complete elliptic integrals of the first kind K(k) and the asymptotic behavior $K(k) \sim \ln(4/\sqrt{1-k^2})$ as $k \to 1^-$, it can be calculated that

$$v_{\rm cl} = \frac{2\pi D_v}{b\left(\ln\frac{8R}{r_d} + \frac{l_\phi}{r_d}\right)} \left(c_\infty - c_0 e^{-\frac{f_{\rm cl}\Omega}{bk_B T}}\right).$$
(5.8)

Compared with the available results (Hirth and Lothe, 1982; Gu et al., 2015), as the climb velocity of a straight edge dislocation obtained in the previous subsection, there is also an additional contribution l_{ϕ}/r_d in the denominator due to the Robin boundary condition. The climb velocity is also smaller than the classical formula using the Dirichlet boundary condition.

If we set $c_{\infty} = c_0$ and for $f_{cl} \ll bk_B T/\Omega$, and inserting the Peach-Koehler force into this result yields the climb velocity of a circular prismatic loop under its own self-stress:

$$v_{\rm cl} \approx \frac{\mu D_v c_0 \Omega}{2(1-\nu)k_B T R (1+l_{\phi}/r_d)}.$$
 (5.9)

5.3. Prismatic loop translation by pipe diffusion

Finally, we consider a prismatic loop γ at a low temperature. In this case, vacancy bulk diffusion is negligible, i.e. $D_v \approx 0$, and only the vacancies within the dislocation core can move by pipe diffusion. It has been observed in experiments (Hirth and Lothe, 1982; Kroupa and Prince, 1961) that the loop can translate under a stress gradient, see an illustration in Fig. 7(a).

Under this condition, our climb velocity formula in Eq. (4.22) is reduced to

$$v_{\rm cl} = D_c b \frac{\mathrm{d}^2 c_d^c}{\mathrm{d} s^2},\tag{5.10}$$

where s is recalled to be the arclength of the loop. By Eq. (4.19). the vacancy concentration in the dislocation core c_d^c depends on the climb force or the stress field as

$$c_d^c(s) = c_0^c e^{-\frac{f_{cl}(s)\Omega}{bkT}}.$$
(5.11)

33

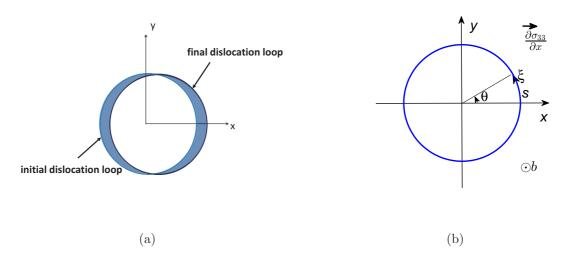


Figure 7: (a) Translation of a prismatic loop at low temperatures. (b) Parametrization of the circular prismatic loop.

This means that the loop can move under the variation of stress along the dislocation. Note that in this case, vacancies are emitted by the jogs on the loop, and these emitted vacancies move along the dislocation core by pipe diffusion. For this prismatic loop γ under appropriate stress field, the jogs on one half of the loop emit vacancies, while those on the other half-loop absorb vacancies. As a result, the entire loop moves.

For this prismatic loop γ moving with the above velocity, the rate of change of the area S enclosed by the loop is

$$\frac{\mathrm{d}S}{\mathrm{d}t} = \int_{\gamma} v_{\mathrm{cl}} \mathrm{d}s = D_c b \int_{\gamma} \frac{\mathrm{d}^2 c_d^c}{\mathrm{d}s^2} \mathrm{d}s = 0.$$
(5.12)

This shows that using our formulation, the area S that is enclosed by the loop is unchanged by the translation due to vacancy pipe diffusion, which agrees with the experimental observations. The shape of the prismatic loop during the translation depends on the nature of the stress field.

Now we examine the climb velocity formula in Eq. (5.10) for a circular prismatic loop. Suppose that the circular prismatic loop is centered at the origin and has radius R, and is parametrized by the polar coordinates as $x = R \cos \theta$, $y = R \sin \theta$, see Fig. 7(b). Suppose the stress field vary with x as $\sigma_{33} = \sigma_{33}(x)$. Thus both the climb component of the Peach-Koehler force f_{cl} and the vacancy concentration in the dislocation core c_d^c depend on x: $f_{\rm cl}(x) = \sigma_{33}(x)b$ which is in the inward radial direction and $c_d^c(x) = c_0^c e^{-\frac{\sigma_{33}(x)\Omega}{kT}}$. Using the climb velocity formula in Eq. (5.10) with arclength $s = R\theta$, and $\frac{\mathrm{d}}{\mathrm{d}s} = \frac{\partial x}{\partial s}\frac{\partial}{\partial x} = -\sin\theta\frac{\partial}{\partial x}$, we have

$$v_{\rm cl}(x,y) = D_c b \frac{\mathrm{d}^2 c_d^c}{\mathrm{d}s^2} = \frac{D_c b \Omega c_d^c(x)}{kT} \left[-\sin^2 \theta \frac{\partial^2 \sigma_{33}}{\partial x^2} + \frac{\Omega \sin^2 \theta}{kT} \left(\frac{\partial \sigma_{33}}{\partial x} \right)^2 + \frac{\cos \theta}{R} \frac{\partial \sigma_{33}}{\partial x} \right].$$
(5.13)

This climb velocity depends on both $\frac{\partial \sigma_{33}}{\partial x}$ and $\frac{\partial^2 \sigma_{33}}{\partial x^2}$.

Therefore, our climb velocity formula gives a quantitative understanding of the translation of prismatic dislocation loops due to pipe diffusion. To our knowledge, such a quantitative theory for this phenomenon was not available previously in the literature. Dislocation dynamics simulations for such translation of prismatic loops under pipe diffusion based on Eqs. (5.10) and (5.11) are being performed and the results will be reported elsewhere (Niu et al., 2016).

6. Conclusions and discussion

We have developed vacancy-assisted dislocation climb models from atomistic scheme to dislocation jog dynamics model, and final to dislocation dynamics model on the mesoscopic scale. Our models incorporate microscopic mechanisms of (i) bulk diffusion of vacancies, (ii) vacancy exchange dynamics between bulk and dislocation core, (iii) vacancy pipe diffusion along the dislocation core, and (iv) vacancy attachment-detachment kinetics at jogs leading to the motion of jogs.

The developed microscopic scheme consists of stochastic motion of jogs and hopping of vacancies at each discrete lattice site. By upscaling in space and time from the microscopic model, we obtained the jog dynamics model. This model consists of (1) a vacancy pipe diffusion equation on the jogged dislocation line with boundary condition at each jog depending on the vacancy attachment-detachment kinetics there, (2) a vacancy bulk diffusion equation with boundary condition on the dislocation core surface depending on the vacancy exchange between the bulk and the dislocation core, and (3) a jog velocity formula for the motion of jogs along the dislocation which comes from the inward flux of vacancies and leads to the

climb of the dislocation.

We obtained the dislocation dynamics model for dislocation climb by further upscaling in space and time from the jog dynamics model in the fast pipe diffusion limit. Our model consists of the vacancy bulk diffusion equation and a dislocation climb velocity formula. The effects of the above four microscopic mechanisms are incorporated by a Robin boundary condition near the dislocations for the bulk diffusion equation and a new contribution in the dislocation climb velocity due to vacancy pipe diffusion driven by the stress variation along the dislocation. The latter term is able to quantitatively describe the translation of a prismatic loop at low temperatures when the bulk diffusion is negligible, which was observed in experiments (Hirth and Lothe, 1982; Kroupa and Prince, 1961).

Using this new formulation, we derived analytical formulas for the climb velocity of the special cases of a straight edge dislocation and a circular prismatic loop. In the limit cases of negligible stress variation and fast exchange of vacancies between the dislocation core and the bulk, our formulation is reduced to the classical results. Our formulation can be implemented in three dimensional dislocation dynamics simulations, for example, efficiently using the Green's function or the boundary integral equation method as in Gu et al. (2015).

Real crystalline materials have complicated lattice structures such as fcc, bcc, and hcp than the simple cubic lattice. We have made modifications by using a general dislocation core with radius r_d in our dislocation dynamics and jog dynamics models, so that these models are able to apply to these general lattice structures in the same way as the classical dislocation climb theory (Hirth and Lothe, 1982). The detailed structures of dislocation cores and jogs in different lattice structures do not change the main features of the above four microscopic mechanisms described by the climb model on the dislocation dynamics level, in which the influences of these structures are reflected by values of the parameters in the model. These lattice-dependent parameters can be calculated by atomistic simulations, e.g. Hoagland et al. (1998); Fang and Wang (2000); Pun and Mishin (2009); Lau et al. (2009); Kabir et al. (2010); Sarkar et al. (2012); Swinburne et al. (2016). Incorporation of more details of the lattice structures in the dislocation dynamics model for climb can be further explored in the future work.

Acknowledgments

This work was partially supported by the Hong Kong Research Grants Council General Research Fund 16302115. The work of J.L. was supported in part by National Science Foundation under grant NSF DMS-1454939.

References

- A. Arsenlis, W. Cai, M. Tang, M. Rhee, T. Oppelstrup, G. Hommes, T. G. Pierce, and V. V. Bulatov. Enabling strain hardening simulations with dislocation dynamics. *Modelling Simul. Mater. Sci. Eng.*, 15: 553–595, 2007.
- C. Ayas, V.S. Deshpande, and M.G.D. Geers. Tensile response of passivated films with climb-assisted dislocation glide. J. Mech. Phys. Solids, 60:1626–1643, 2012.
- C. Ayas, J.A.W. van Dommelen, and V.S. Deshpande. Climb-enabled discrete dislocation plasticity. J. Mech. Phys. Solids, 62:113–136, 2014.
- B. Bako, E. Clouet, L. M. Dupuy, and M. Bletry. Dislocation dynamics simulations with climb: kinetics of dislocation loop coarsening controlled by bulk diffusion. *Phil. Mag.*, 91:3173–3191, 2011.
- R.W. Balluffi, S.M. Allen, and W.C. Carter. Kinetics of Materials. John Wiley & Sons, Inc., 2005.
- K. Danas and V.S. Deshpande. Plane-strain discrete dislocation plasticity with climb-assisted glide motion of dislocations. *Modelling Simul. Mater. Sci. Eng.*, 21:045008, 2013.
- Q.F. Fang and R. Wang. Atomistic simulation of the atomic structure and diffusion within the core region of an edge dislocation in aluminum. *Phys. Rev. B*, 62:9317–9324, 2000.
- Y. Gao, Z. Zhuang, Liu Z.L., X.C. You, X.C. Zhao, and Z.H. Zhang. Investigations of pipe-diffusion-based dislocation climb by discrete dislocation dynamics. *Int. J. Plasticity*, 27:1055–1071, 2011.
- P.-A. Geslin, B. Appolaire, and A. Finel. Multiscale theory of dislocation climb. *Phys. Rev. Lett.*, 115: 265501, 2015.
- N.M. Ghoniem, S.-H. Tong, and L.Z. Sun. Parametric dislocation dynamics: a thermodynamics-based approach to investigations of mesoscopic plastic deformation. *Phys. Rev. B*, 61:913–927, 2000.
- Y.J. Gu, Y. Xiang, S.S Quek, and D.J. Srolovitz. Three-dimensional formulation of dislocation climb. J. Mech. Phys. Solids, 83:319–337, 2015.
- Y.J. Gu, Y. Xiang, and D.J. Srolovitz. Relaxation of low-angle grain boundary structure by climb of the constituent dislocations. *Scripta Mater.*, 114:35–40, 2016.
- S. M. Hafez Haghighat, G. Eggeler, and D. Raabe. Effect of climb on dislocation mechanisms and creep rates in γ'-strengthened ni base superalloy single crystal: A discrete dislocation dynamics study. Acta Mater., 61:3709–3723, 2013.

- J.P. Hirth and J. Lothe. Theory of Dislocations. McGraw-Hill, New York, 1982.
- R.G. Hoagland, A.F. Voter, and S.M. Foiles. Self-diffusion within the cores of a dissociated glide dislocation in an fcc solid. *Scripta Mater.*, 39:589–596, 1998.
- C.A. Johnson. The growth of prismatic dislocation loops during annealing. *Phil. Mag.*, 5:1255–1265, 1960.
- M. Kabir, T.T. Lau, D. Rodney, S. Yip, and K.J. Van Vliet. Predicting dislocation climb and creep from explicit atomistic details. *Phys. Rev. Lett.*, 105:095501, 2010.
- S.M. Keralavarma, T. Cagin, A. Arsenlis, and A.A. Benzerga. Power-law creep from discrete dislocation dynamics. *Phys. Rev. Lett.*, 109:265504, 2012.
- F. Kroupa and P.B. Prince. Conservative climb of a dislocation loop due to its interaction with an edge dislocation. *Phil. Mag.*, 6:243–247, 1961.
- T.T. Lau, X. Lin, S. Yip, and K.J. Van Vliet. Atomistic examination of the unit processes and vacancydislocation interaction in dislocation climb. *Scripta Mater.*, 60:399–402, 2009.
- J.F. Lu, J.-G. Liu, and D. Margetis. Emergence of step flow from an atomistic scheme of epitaxial growth in 1 + 1 dimensions. *Phys. Rev. E*, 91:032403, 2015.
- D. Mordehai, E. Clouet, M. Fivel, and M. Verdier. Introducing dislocation climb by bulk diffusion in discrete dislocation dynamics. *Philos. Mag.*, 88:899–925, 2008.
- X.H. Niu, Y.J. Gu, and Y. Xiang. Conservative climb of prismatic loops by dislocation dynamics simulations. In preparation, 2016.
- G.P. Pun and Y. Mishin. A molecular dynamics study of self-diffusion in the cores of screw and edge dislocations in aluminum. Acta Mater., 57:5531–5542, 2009.
- S. Sarkar, J. Li, W.T. Cox, E. Bitzek, T.J. Lenosky, and Y.Z. Wang. Finding activation pathway of coupled displacive-diffusional defect processes in atomistics: Dislocation climb in fcc copper. *Phys. Rev. B*, 86: 014115, 2012.
- T.D. Swinburne, K. Arakawa, H. Mori, H. Yasuda, M. Isshiki, K. Mimura, M. Uchikoshi, and S.L. Dudarev. Fast, vacancy-free climb of prismatic dislocation loops in bcc metals. *Scientific Report*, 6:30596, 2016.
- J.A. Turnbull. The coalescence of dislocation loops by self climb. *Phil. Mag.*, 21:83–94, 1970.
- Y. Xiang and D.J. Srolovitz. Dislocation climb effects on particle bypass mechanisms. *Philos. Mag.*, 86: 3937–3957, 2006.
- Y. Xiang, L.-T. Cheng, D.J. Srolovitz, and W. E. A level set method for dislocation dynamics. Acta Mater., 51:5499–5518, 2003.