# A energy-based interaction model for population opinion dynamics with topic coupling

Hossein Noorazar<sup>\*1</sup>, Matthew J. Sottile<sup>†1</sup>, and Kevin R. Vixie<sup>‡1</sup>

<sup>1</sup>Department of Mathematics, Washington State University

#### Abstract

This article studies the opinion game dynamic from mathematical ground, the way people learn and consequently change their opinion towards or against a cause. The evolution of opinions are modeled by single interaction between two individuals and is determined by potential functions. Moreover, we model the case in which there are several topics being discussed in the system where topics are related and the opinion about one topic can change in response to change of that of another topic. Building the evolution based on mathematical ground gives the advantage of robust analysis of dynamics, getting connection between model structure and statistical properties, rather than statistical simulation based investigations.

Keywords: Opinion Game, Opinion dynamics, Naming Game, Social Interaction

# 1 Introduction

An Opinion Game is a mathematical model of the dynamics and process of evolution of the opinions of people within a society, from creation of an idea to its diffusion through the population and finally the ultimate state of the system. A number of examples of opinion games have been studied previously with different assumptions about the nature of interactions and the population goal. Early work in formal models of opinion dynamics focused on models that seek to explore equilibrium states in which not all agents necessarily agree, but reach opinion states that no longer change [8]. Recent work in linguistic games explore similar dynamics for a specialized context. For example, in the Naming Game (NG) [2] (or its extension, the Category Game [3,9,11]) one object (or a continuum space) is to be named (or be categorized) by a population seeking consensus for a shared vocabulary, in which entities within the vocabulary correspond to opinions and the object(s) being named correspond to the topics. The generalized version of these games can be split into two categories. A binary opinion model requires agents to negotiate an opinion on a topic that has two possibilities and therefore, the final state of the system divides people into two distinct groups, e.g. [12], [4]. The alternative is a system in which the opinion space is continuous, such as the space defined by a *d*-dimensional hypercube. An opinion game model allows us to study the state reached after a set of individuals interacts an arbitrary number of times. This final state may be consensus or there may emerge stable sub-populations (*clusters*) in which members of each group reach consensus, but difference in opinion exist across these groups.

The dynamics of an opinion game are dictated by the micro-dynamics that occur in individual-toindividual interactions and interconnection topology. At the micro-scale we would represent the value of each opinion held by each individual, and how opinions of two individual can change and evolve via direct

<sup>\*</sup>hnoorazar@math.wsu.edu

 $<sup>^{\</sup>dagger}msottile@math.wsu.edu$ 

<sup>&</sup>lt;sup>‡</sup>vixie@speakeasy.net

interaction. The simplest case would be the one in which both people - *players* - have the same power over each other and therefore, after an interaction they would learn equally from each other and move relative to their partner by the same amount either in the direction of increased agreement or disagreement, or no change whatsoever. For example, repulsion could occur when two player's opinion are too far apart, especially when they talk about sensitive topics such as religion. In some situations we may wish to model interactions where a difference of opinion between two individuals is insufficiently large to cause either attractive or repulsive behavior in which no change occurs. In yet another situation we may model dynamics in which opinions change only when they are sufficiently different in a repulsive fashion, but with no attractive behavior when they are near by. We will see how these can be modeled in section 3.4 via an interaction rule that seeks to minimize an interaction energy via *potential functions*.

Geographic and social factors dictate the likelihood of any two individuals interacting. This can be encoded via an interaction network. Given a population of individuals, the likelihood of any pair of individuals interacting is strongly influenced by their social and geographic network. People who are friends are more likely to interact than people who are not, as are people who are nearby versus those that are physically separated by a large distance. In our model, we impose a graph topology on all individuals who can interact in which the connectivity of the graph dictates which pairwise interactions are possible. For example, a tightly knit community of a small number of individuals likely can be treated as a fully connected graph in which all individuals may interact with each other.

### 1.1 Contributions of this work

The model described in this paper expands beyond previous models in the following ways.

- Interaction dynamics are defined in terms of potential functions such that agent interactions seek to minimize the potential energy due to the difference in their opinions. The model does not assume a single potential function (or family of potentials), allowing for the study of very rich nonlinear dynamics in a population of diverse individuals.
- Interactions between agents on a single topic may cause internal changes within each agent on other topics through internal topic coupling. Coupling is also modeled via interaction potentials. Coupling allows for modeling of topics that are related, where the degree and type of relation is internal to each agent.

This paper defines our model and presents premilinary results showing the behavior of the model under a small set of potentials and paramters. We describe our ongoing work and plan for future results.

# 2 Related Work

Models of opinion dynamics have been studied over a long period of time with various formal methods and goals. In this section we provide a short review of noteworthy works in this history and discuss how our work is novel relative to prior work.

One of the earliest works in this area appears in 1956 [8], in which French considers people as particles in a physical system which can induce forces on each other referred to as *interpersonal power*. Interpersonal power can be characterized in five ways: attraction power, expert power, reward power, legitimate power and coercive power. At a given time unit each individual is forced by the cumulative force applied by all of their neighbors and their own resistance to move towards an equilibrium point where the resultant force is zero. The result is linear model that determines behavior of the system and individuals. The French model can be represented in our model by the choice of a simple linear interaction potential for all interactions with no internal topic coupling in each agent.

The model described by DeGroot [6] is a simplified version of the model we describe in this paper. The DeGroot model assumes a common linear interaction potential for all interactions, but expands beyond the

French model by allowing for a degree of influence to be introduced between each pair of individuals. The core concept of this model is that for a population of n individuals, their set of opinions on one topic at any given point in time can be represented as a vector  $y^{(t)} \in \mathbb{R}^n$ . An *n*-by-*n* row-stochastic matrix of influence weights, P, is provided in which the element  $P_{ij}$  corresponds to the amount of influence that individual j has on individual i when updating their opinion. The diagonal elements  $P_{ii}$  represent each individuals opinion of their own degree of influence within the population, which can be interpreted as their confidence in their own opinion relative to their peers or stubbornness. The update process is simply matrix-vector multiplication:

$$y^{(t+1)} = Py^{(t)}$$
(1)

In this model, given a set of initial opinions the result will be converged to the single weighted average of the initial opinions.

Several different models for explaining and modeling the reasons and dynamics of observed phenomena in real human populations have been proposed. For example, why do people tend to maintain their differences while they learn and become more alike by interacting In 1997, Axelrod injected one of the strongest instincts of humans, homoplily, in [1] to an opinion dynamics model which was developed later on by Deffuant [5] into a model which is referred to as the "bounded confidence" model (BCM). In BCM, individuals talk to people who are similar to them and consequently even become more similar and people whose opinions are too different would not interact. In this model at each time step a random pair of neighbors is chosen and the players change their opinions if the difference of opinions are less than a threshold. BCM succeeded in explaining the formation of clusters, i.e. maintaining the differences between groups and not coming to a total consensus, to some extent, but it was fragile and sensitive. We will discuss its reasons later in Sect. 4.1.2 and refer to a cure for it.

Another phenomenon that can be captured in an opinion dynamics model is the tendency of individuals to maintain their individuality in the presence of increasingly homogenous neighbors. Our model represents this by injecting noise with magnitude inversely proportional to the difference of opinion between interacting individuals. This results in a natural tendency for individuals that become "too similar" to spontaneously adopt a new opinion to differentiate themselves from their peers. You can read more about this in detail and see some experiments in [10].

# 3 Model Definition

First we will introduce definitions and associated notations that we will be using throughout this paper.

### 3.1 Topic and Opinion Spaces

**Definition 3.1.** The set of topics being negotiated in the model constitute the *topic space*, denoted by  $\mathcal{T}$ .

In general the topic space would be a hypercube of dimension n, denoted by  $\mathcal{C}^n$ , or a subset of it. Our experiments would consider the cases in which there are a finite number of topics in the system, and a second case with an uncountable set of topics ordered on the real line. Therefore, in the first case the topic space would be a finite set  $\mathcal{T} := \{s_1, s_2, \cdots, s_m\}$  and in the latter we let  $\mathcal{T} := [0, L]$ .

**Definition 3.2.** The set of all possible (numerical) opinions about a given topic is called *opinion space*, denoted by  $\mathcal{O}$ . The most general definition of an opinion space would be a hypercube of proper dimension  $m, \mathcal{O} := \mathcal{C}^m$ , or a subset of it.

For a given topic we assign an opinion value to it from the *opinion space*. For example if the question is "How good is the New York Times as a news source?" the opinion space would be  $\mathcal{O} = [0, 1]$ . The interpretation of the endpoints is arbitrary, but we will adopt the convention when discussing opinions where zero corresponds to an absolutely negative opinion about a topic and one corresponds to an absolutely positive opinion. For more complex topics the opinion space is defined by either the d-1 dimensional simplex where d corresponds to the number of extreme opinions that the topic supports and an opinion would be any point within the simplex, or d-dimensional hypercube where each dimension is a topic's attribute.

For example, if we look at the the color space defined by three primary colors - Red, Green and Blue - which is called a color triangle, then the color space (opinion space) would be a triangle and favorite color of an individual is a single point lying within the triangle. This opinion space can be embedded inside a hypercube of dimension at least 2.

On the other hand, we can take the RGB-cube as our opinion space in which each dimension corresponds to a hue, and intensity of each hue varies between 0 and 1, and favorite color of an individual lies inside the cube which can be represented by a 3-by-1 vector.

These choices could have different consequences and one can be more flexible than the other. The exact choice of opinion space and its interpretation is specific to the problem being modeled and is orthogonal to the general modeling framework that we define in this paper.

**Definition 3.3.** Opinion of an individual *i* about topic *x* at given time *t* is denoted by  $o_i^{(t)}(x)$ .  $o_i : \mathcal{C}^n \to \mathcal{C}^m$  is a function of both time and topic.

We may drop each of the subscripts/superscripts if it would not hurt and the context is clear.

### 3.2 Interaction networks

Individuals that interact to share and update their opinions are connected via an interaction network represented by a graph. Let G = (V, E) represent the network under consideration where V is the set of N nodes and E is the set of edges. Set of all neighbors of node  $i \in V$  is denoted by n(i). Let  $d_{ij}^{(t)}(x) := o_i^{(t)}(x) - o_j^{(t)}(x)$ ,  $\Delta o_i := o_i^{(t+1)} - o_i^{(t)}$  and  $w_{ij}$  to be the amount of influence of node i on node j.  $w_{ji}$  and  $w_{ij}$  should not be necessarily the same as the influence that two individuals have on each other is not symmetric (as in the case of a teacher/student or parent/child relationship). Our model has been developed under the assumption that interaction networks are static. The introduction of dynamic interaction networks is to be studied in an upcoming paper in which we study the effect of network topology and dynamics on the behavior of the model.

## 3.3 Units of time

The model relates the state of opinions across the population to an abstract notion of time in order to study the evolution and dynamics of this opinion state. As such we must carefully define what constitutes a unit of time and how this choice has an impact on the evolution of the model. To start, we establish that there exists a maximum speed at which information can be propagated through the population in a single unit of time - a constraint analogous to a physical speed of sound or speed of light. Such a constraint, while inducing complexity for mathematical modeling, is absolutely necessary for capturing the effect of physical constraints present in any real system of interacting agents. In this model where all individuals are connected by an interaction network the minimum distance unit is a single edge in the network. We adopt the convention then that the maximum distance that information is allowed to flow is at most one edge from the origination point of the information.

A single time unit therefore allows any valid set of interactions such that this restriction on information flow distance holds. Formally, evolution of the system in a time unit entails a subset of individuals  $\hat{V} \subset V$ and subset of edges representing pairwise interactions  $\hat{E} \subset E$ . The restriction on information flow holds when for the subgraph of G,  $\hat{G} = {\hat{V}, \hat{E}}$ , there does not exist any path in  $\hat{G}$  of length greater than 1. Additional restrictions may also be imposed if interactions are directed (e.g., in the case of a hearer and speaker where only the hearer updates their state), such as the in-degree of all vertices in  $\hat{V}$  being restricted to at most 1.

### **3.4** Interaction Energy Potentials

The strength of an interaction between two agents is dictated by an energy potential function  $\psi$  that agents seek to minimize by updating their opinions after an interaction. Examples of potential function are illustrated in Fig. 1. The potential function determines the degree to which individuals must react in adjusting their own opinion depending upon the difference of their opinion  $d_{ij}^{(t)}(x)$  when interacting with another individual on topic x. The interaction rules that update opinions of individuals encode this minimization by pushing individual opinions in the opposite direction of the gradient of the interaction potential  $(-\nabla \psi)$ .

For example in the BCM, which is a special case of our model, individuals would learn from each other when their difference is less than a threshold and they do not interact otherwise. This potential function is illustrated in Fig. 2 with a threshold of  $\tau$ . The tent function illustrated in Fig. 1a represents the case where the individuals whose opinions difference is less than  $\tau$  attract each other by becoming closer and repel by becoming further apart if their difference is more than  $\tau$ . In the case of the skewed flat top tent potential, shown in Fig. 1b, if the difference is between  $\tau_l$  and  $\tau_r$  then individuals are indifferent and will not change their position. The flat top tent potential is similar to that of the bounded confidence model, except that it not only forces individuals to come closer together when they are sufficiently similar but also causes them to repel when they are sufficiently different.

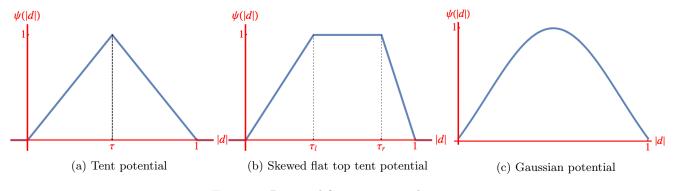


Figure 1: Potential function examples

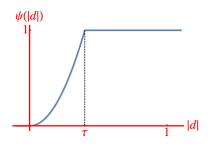


Figure 2: BCM potential function

Given a pairwise update rule based on a potential function that dictates the attractive or repulsive relationship between two opinions, we must define an update rule for the entire population. Two options exist: one in which each step of the model involves only one pair of individuals, and one in which a maximal cohort is updated under a constraint dictated by the interaction network such that no individual makes more than one opinion update in a single step. In both cases the restrictions on information flow distance discussed in Sect. 3.3 must be obeyed.

The choice of potential function in modeling a system should reflect prior knowledge about the behavior of the constituent agents. This knowledge can be reflected via qualitative observation of agents, or derived from observed quantitative data. Our model simply requires that for any given potential function one must be able to define the gradient at all points in the domain of  $\psi$  that overlaps with the opinion space.

### 3.5 Individual and population update rules

The model proceeds as a sequence of update steps in which one or more individuals update their opinion state based on a set of interactions. Update rules can be either applied one-at-a-time, in which random pairs of individuals interact, or in a concurrent population wide fashion.

We let pairs of individuals interact and update their opinions. Suppose there is one topic, x, in the system and two individuals i and j are interacting at a time t. Let  $\psi : \mathbb{R} \to \mathbb{R}$  be a bounded potential energy function which measures the energy in the opinion interaction:

$$Q_{ij} \coloneqq \psi(|d_{ij}|) = \psi(|o_i - o_j|) \tag{2}$$

The opinions would evolve so that the distance is reduced. We shall pick up an energy function  $\psi$  to be minimized when opinions are quite close or quite different. In order to reduce the distance, i.e. reduce the energy of interaction, we have to move in the opposite direction of gradient of the energy function:

$$\frac{\Delta d_{ij}}{\Delta t} = -\alpha \frac{\partial}{\partial d} \psi(|d|) \tag{3}$$

Where  $\alpha$  is a parameter that could increase/decrease rate of change of opinions, we refer to it as the "*learning rate*".

If we want to nudge both persons' opinion by the same amount then the update rules are given by:

$$\begin{cases} o_i^{(t+1)} = o_i^{(t)} - \frac{\alpha}{2} \psi'(|d_{ij}^{(t)}|) \frac{d_{ij}^{(t)}}{|d_{ij}^{(t)}|} \\ o_j^{(t+1)} = o_j^{(t)} + \frac{\alpha}{2} \psi'(|d_{ij}^{(t)}|) \frac{d_{ij}^{(t)}}{|d_{ij}^{(t)}|} \end{cases}$$
(4)

If the two players have different influences on each other, then the opinions would change by different amounts. We can dictate this fact by inserting the influence weights into (4). Moreover, if some individual are having internal thoughts such as tendency for uniqueness, another random noise can be added to the updating rule as well.

Furthermore, we should be careful about the boundary conditions, if  $o_i^{(t+1)}$  becomes more than 1 or less than zero we should set it to 1 or zero, respectively. This can be achieved by applying a clamping function:

$$clamp(x) = \begin{cases} 0 & \text{if } x < 0, \\ x & \text{if } 0 \le x \le 1, \\ 1 & \text{if } x > 1. \end{cases}$$
(5)

### 3.6 Topic Coupling

In the real world, topics are not independent of each other. For example, there might be good reasons that if someone changes her opinion about education then she would also change her mind about topics such as crime, poverty, healthcare, and so on.

**Definition 3.4.** Change of opinion about topic **B** as a result of change of opinion about topic **A** is called *coupling*.

In a game the two players can talk about some subset of the available topics, and then each agent updates their opinion on all topics via their internal topic coupling. **Definition 3.5.** Let  $T = \{s_1, s_2, \dots, s_n\}$  be the topic space and C be the *coupling matrix* for the system whose entries are defined below. For two given subjects  $s_{\ell}$  and  $s_k$ , we define the "*inverse coupling strength*" or "*inverse coupling coefficient*" or "*inverse correlation strength*", denoted by  $c_{\ell k}$ , to be the parameter that determines how much the two subjects are knotted - tied - together.  $c_{\ell k}$  would be used when  $s_{\ell}$  is changed via negotiation and change of  $o(s_{\ell})$  is going to change  $o(s_k)$ .  $c_{\ell k}$  does not equal  $c_{k\ell}$  necessarily.

In addition to their magnitude, the sign of coupling coefficients has a meaningful interpretation. A positive constant would mean the two topics have direct correlation and a negative coefficient means the two topics have inverse correlation. Topics are by definition completely correlated with themselves, so  $c_{tt} = 1$  for all topics t.

Suppose individual *i* has his mind changed about a topic after a negotiation. Then we can think an external force, negotiation force, has caused this change. Let  $f := 1 \cdot \Delta o_i(s_\ell)$  and let topic  $s_\ell$  to be related to topic  $s_k$  with coefficient  $c_{\ell k}$ . Then the same force would be applied to opinion of the person about subject  $s_k$  and therefore:

$$f = 1 \cdot \Delta o_i(s_\ell) = c_{\ell k} \, \Delta o_i(s_k) \tag{6}$$

And this would give us the updating rule for the opinions that are correlated to the topic  $s_{\ell}$ .

$$o_i^{(t+1)}(s_k) = o_i^{(t)}(s_k) + \frac{1}{c_{\ell k}} \,\Delta o_i(s_\ell).$$
(7)

# 4 Properties of the Model

#### 4.1 Convergence and Stability

One of the primary goals of an opinion dynamics model is to understand the state of the system in the limit of an arbitrary number of time steps. Does the system reach a stable steady state, oscillate between a finite number of deterministic states, or is the outcome stochastic or unstable? In the case where multiple final states can be reached, what is the probability of any given state being reached relative to others? To reason about this we must define the concepts of convergence and stability with respect to the opinion game. Convergence relates to a slowing of change within the system, where we would say that the system has converged to a steady state if the opinion state across the entire system has stopped changing. Consensus is a special case of convergence in which the system has converged and the opinion state across the individuals is one in which every individual agrees with the others. This is the final state of the DeGroot averaging model. Our model admits converged states in which consensus is not present (e.g., reaching a final state in which opinions are split between two sub-populations). Polarization is an example of such a converged state in which individuals split into groups holding opinions at the extrema of the opinion space. Stability relates to the sensitivity of the system to small perturbation of the current state when it has reached a steady state. A stable system will be able to tolerate some degree of change while converged, while an unstable system may enter into a non-steady state when a change occurs and ultimately end up in a new converged final state.

The model can be modified in various ways. Instead of choosing random players, one might choose all edges in different orders at each time or opinion of each person at time t + 1 can be updated based on opinion of all of her neighbors at time t. For each model there might be a suitable stopping criteria that works best for that particular model. Here we represent one stopping criteria for simulations.

#### 4.1.1 Definition of Window-convergence

We can observe the change of an individual's opinion over a time period called a *window* and make the stopping decision based on that. Let  $\omega$  be the time interval over which we monitor the change of opinions. In this method the system has to go through at least some number of iterations before it stops. For simplicity we will consider only two dimensional matrices where we assume there is only one topic in the system. Generalization can be achieved by adding additional dimensions corresponding to additional topics.

Let the matrix E be matrix of evolution of individual's opinion over time, so that the  $t^{th}$  column contains the state vector of population at time t. Using the last t columns of E generate the vector  $\nu$  of size N whose elements are obtained by subtracting minimum entries in each rows of the matrix E from the maximum element of the same row. Moreover define the stopping matrix  $S \in \mathbb{R}^{N \times \Sigma}$  whose columns are the generated vectors  $\nu$ 's.  $\Sigma$  is called *control length*. From time t to  $t + \omega - 1$  we generate one vector  $\nu$ , another vector from t + 1 to  $t + \omega$ , so on, so forth.

Define a vector of size N referred to as Collapsed-E whose entries are infinity at t = 0. After  $\omega + \Sigma$  iterations we generate a vector of size N by subtracting the minimum entries of each row from the maximum entry of the same row of the matrix E. If the subtraction is less than a given threshold, then the corresponding entry of the vector Collapsed-E is set to zero and by the time all entries of Collapsed-E are zero the game stops.

#### 4.1.2 Stability: clustering and collapse of clusters

Stability corresponds to the robustness of the final state to perturbation. Specifically, if after an arbitrary number of time steps the system has reached a steady state  $y_{steady}$ , we want to know if a vector of random small changes to this steady state can occur such that  $y_{steady} + c$  will evolve to a new final state which is not too different from  $y_{steady}$  after a finite number of steps. If this is true, we would say that the state  $y_{steady}$  is *stable*. If  $y_{steady}$  is stable for some c but not others, we can define a subspace of  $\mathbb{R}^n$  from which a vector c can be drawn such that  $y_{steady}$  is stable. This shape and extent of this subspace allows us to define the conditions under which a steady state is stable and the conditions in which it is not.

BCM generates opinion clustering where it is more of a categorical rather than continuous opinions. Moreover, it is sensitive to "interaction noise" in the sense that even if with small probability people talk to others whose opinions are not similar, i.e. talk to people from different clusters, then we would get a monoculture or polarization again. Therefore, BCM cannot explain coexistence of several different clusters in the system. This is where Durkheim's theory [7] comes into play. Durkheim argues that the integrating forces that integrates society together and binds an individual to others is that each individual adopts a linear combination of others' opinions. Mäs in [10] adopts Durkheim's theory and at a given time "t", updates opinion of individual "i" using weighted average of the difference between opinion of person "i" and the rest of population. In this manner, the system would not be sensitive to interaction noise and therefore tendency for individualism can be added to the system so that it would not hurt coexistence of several clusters in the society.

# 5 Experimental Results

In this section we represent some experiments that demonstrate the behavior of our model on interaction networks whose parameters, such as population or topology, are fixed except one. The stopping condition is the window-convergence unless otherwise is stated. We would like to see how changing a parameter would change the average stabilization time or the number of polarization/consensus and such.

### 5.1 Effect of Initial Opinion

In order to see how initial opinion affects the time of stabilization we generate different initial opinions randomly chosen from normal distributions with mean 0.5 and different variances. Figure 3 shows the variance of initial opinions vs. mean and standard deviation of stabilization time and also its effect on number of (average of) polarization count vs. (average of) consensus.

In these experiments the initial samples are drawn 100 times from a certain distribution  $N(0.5, \sigma)$ , and the simulation for every single initial condition is run 100 times to encapsulate not only the effect of initial values, but also to vary the random selection that dictates the order of interactions in each game.

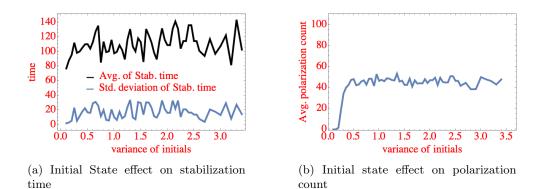


Figure 3: Initial state effects

# 5.2 Effect of Tent Tip

The experiments in this section use a fully connected network topology and the tent potential function (see Figure 1a) where the parameter  $\tau$ , the tip of the tent, moves between 0 and 1. The experiment is performed with initial opinions drawn from three different distributions: random normal, random uniform, and non-random 'step' in which the opinions were spread out between zero and one equally, with the same step size between them. In this experiment a population of 20 individuals was used. We use abbreviations APC for average polarization count, AST for average stabilization time<sup>1</sup> and LR for learning rate  $\alpha$ .

#### 5.2.1 Step Initials

The first experiment is done for the step initial opinions. Figure 4a shows how number of polarization varies as  $\tau$ , peak of the tent function, moves from zero to 1. One might naturally expect the number of polarization vs. consensus comes to a balance at 0.5, but the simulations show this is not the case and the turning point is about 0.63. The origin of this value is the subject of ongoing research.

This experiment is one 100 times for each initial opinion profile, since initial opinions distribution is constant and the only factor effecting the evolution is order of negotiations.

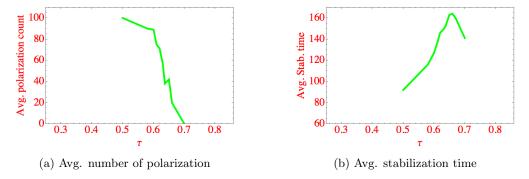


Figure 4: Effect of peak of the tent on step initials

 $<sup>^{1}1</sup>$  experiment in 110,000 of normal initials and 9 experiments in 110,000 experiments of uniform initials were stopped prematurely, in the sense that one agent was not still in stable position of 1 or 0, still wondering in the middle, when the code tries to figure out when to stop instead of running a fixed number of steps.

#### 5.2.2 Uniform initials

In this experiment we sampled the initial opinions from uniform distribution 100 times, and for each sample the simulation is run for 100 times, so that we include both order of negotiations and effect of initial sampling. The same is done for initial opinions sampled from normal distribution. So, in total for each peak 10,000 experiments were performed and for plotting we normalize the polarization counts by dividing the total number of polarizations by 100.

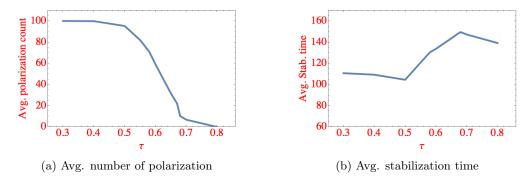


Figure 5: Effect of peak of the tent on uniform initials

#### 5.2.3 Normal initials

The initial opinions here are generated by standard normal distribution, mean  $\mu = 0$  and variance  $\sigma = 1$ , but then they are shifted and scaled so that they are fit in the interval [0, 1].

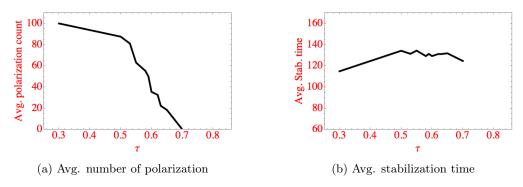


Figure 6: Effect of peak of the tent on normal Initials

In the Fig. 7 it is clear that as peak of the tent function increases, all experiments with different samples from different distributions show similar behavior. The interesting point is that in none of them number of polarization vs. number of consensus do not come to a balance when the peak  $\tau = 0.5$ .

We can see that when the tip of the tent is at  $\tau = .5$  number of polarizations are more than that of consensus. To explain this lets consider the following scenario. Let three people with initial opinions,  $O^{(0)} = \begin{bmatrix} 0 & .5 & 1 \end{bmatrix}^T$ , be fully connected and they follow a tent potential rule with  $\tau = .5$ . If the first and the third people play, nothing happens, but as soon as the second person is involved in a game, she would move towards the other player, let's say player 1, and new opinion state could be  $O^{(0)} = \begin{bmatrix} .1 & .4 & 1 \end{bmatrix}^T$  and therefore, both players 1 and 2 would be out of reach of player 3, and therefore, polarization is a must. But if  $\tau = .7$  then there was still a chance that player 3 talks to player 2, and gets closer to him, and therefore, probability of consensus is higher than zero (Let second player to play with the other two people every other game and consensus happens!). Moreover, with  $\tau = .5$  if initial opinion is  $O^{(0)} = \begin{bmatrix} 0 & .1 & .2 \end{bmatrix}^T$  polarization is not an option. So, we can see number of polarizations/consensus in the system is function of four factors: the learning rate, the potential function, the order of games, and also initial state, i.e. in this case we have  $p(\text{consensus}) = f(\alpha, \tau, \text{order of games, initial opinions})$ , where p(consensus) is probability of consensus.

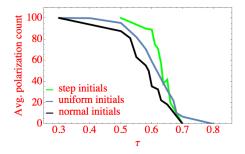


Figure 7: Polarization count of different initials

The final state of the system, as seen before, could be affected by the potential function, learning rate, order of the game, initial state of the system, and so on. Figure 8 shows the final state of the system for two different tent potentials, while every other parameter is fixed. In both experiments population is 20, the learning rate is 0.1, initial opinion is the step profile and order of the games is the same.

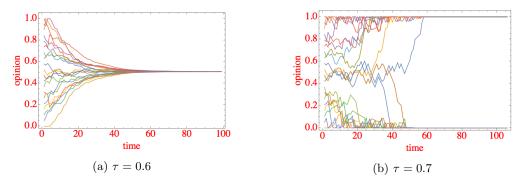


Figure 8: Effect of potential function on final state of the system

# 6 Conclusions and future work

In this paper we introduce a novel model for studying opinion dynamics using energy potential functions. Our model supports interactions on arbitrary interconnection networks, multiple topics, and internal topic coupling within agents. We define basic properties of the model related to stability, convergence, and time-stepping such that Monte Carlo simulation can be applied to generate experimental data. We have identified a number of areas remaining to be studied that are the subject of our current work. These include analytically identifying the transition point where consensus versus polarization dominates as a function of potential function parameters, as well as studying the relationship between network measures and stability and convergency properties. We also plan to study the impact of dynamic networks as well, as dynamic networks more accurately model real populations than idealized static networks. Finally, we hope to use this model to produce analytical results about other models such as linguistic games and other opinion dynamics models that traditionally use experimental simulation methods to infer general model properties.

# References

- R. Axelrod. The Dissemination of Culture: A Model with Local Convergence and Global Polarization. Journal of Conflict Resolution, 41(2):203–226, 1997.
- [2] Andrea Baronchelli. The minimal Naming Game : a complex systems approach. pages 1–24, 2010.
- [3] Andrea Baronchelli, Tao Gong, Andrea Puglisi, and Vittorio Loreto. Modeling the emergence of universality in color naming patterns. Proceedings of the National Academy of Sciences of the United States of America, 107(6):2403–2407, 2010.
- [4] Soham Biswas and Parongama Sen. Model of binary opinion dynamics: Coarsening and effect of disorder. *Physical Review E - Statistical, Nonlinear, and Soft Matter Physics*, 80(2):4–7, 2009.
- [5] Guillaume Deffuant, David Neau, Frederic Amblard, and Gérard Weisbuch. Mixing beliefs among interacting agents. Advances in Complex Systems, 03(01n04):87–98, 2000.
- [6] Morris DeGroot. Reaching a Consensus. Journal of the American Statistical Association, 69(345):118--121, 1974.
- [7] Emile Durkheim. The division of labour in society. New York: The Free Press, 1997 [1893].
- [8] J R French. A formal theory of social power. *Psychological review*, 63(3):181–194, 1956.
- [9] P. Kay. Resolving the question of color naming universals. Proceedings of the National Academy of Sciences, 100(15):9085–9089, 2003.
- [10] Michael Mäs, Andreas Flache, and Dirk Helbing. Individualization as Driving Force of Clustering Phenomena in Humans. PLoS Computational Biology, 6(10):e1000959, 2010.
- [11] Andrea Puglisi, Andrea Baronchelli, and Vittorio Loreto. Cultural route to the emergence of linguistic categories. Proceedings of the National Academy of Sciences of the United States of America, 105(23):7936-7940, 2008.
- [12] Dietrich Stauffer. How to Convince Others? Monte Carlo Simulations of the Sznajd Model. AIP Conference Proceedings, 690:147–155, 2003.