Do dogs live in joint families? Understanding allo-parental care in free-ranging dogs

Manabi Paul¹ and Anindita Bhadra^{1,*}

¹Behaviour and Ecology Lab, Department of Biological Sciences, Indian Institute of Science Education and Research Kolkata, India

*Behaviour and Ecology Lab, Department of Biological Sciences,
Indian Institute of Science Education and Research Kolkata
Mohanpur Campus, Mohanpur,
PIN 741246, West Bengal, INDIA *tel.* 91-33-66340000-1223 *fax* +91-33-25873020 *e-mail:* abhadra@iiserkol.ac.in

Abstract

Cooperative breeding is an excellent example of altruistic cooperation in social groups. Domestic dogs have evolved from cooperatively hunting and breeding ancestors, but have adapted to a facultatively social scavenging lifestyle on streets, and solitary living in human homes. Pets typically breed and reproduce under human supervision, but free-ranging dogs can provide insights into the natural breeding biology of dogs. We conducted a five year-long study on parental care of free-ranging dogs in India. We observed widespread allo-parenting by both adult males and females. Allomothers provided significantly less care that the mothers, but the putative fathers showed comparable levels of care with the mothers. However, the nature of care varied; mothers invested more effort in feeding and allogrooming, while the putative fathers played and protected more. We were unsure of the relatedness of the pups with the putative fathers, but all the allomothers were maternal relatives of the pups, which provides support for both the "benefit-of-philopatry" and "assured fitness returns" hypotheses. Free-ranging dogs are not cooperative breeders like wolves, but are more similar to communal breeders. Their breeding biology bears interesting similarities with the human joint family system.

Keywords: free-ranging dogs; maternal care; allomother; putative father; kin selection; philopatry

Introduction

Cooperation and conflict drive the dynamics of social groups in species as diverse as insects to humans. While selfishness is easily explained by the theory of natural selection (1,2), cooperation and altruism are more difficult to understand as behavioural traits (3). The most

extreme form of cooperation in animal societies is manifested by cooperative breeding, where only a few individuals in a social group reproduce and the others help to rear their offspring while forfeiting reproduction themselves (4,5). Cooperative breeding is observed in social insects like ants, bees, wasps and termites, but is relatively less common in mammals. Among mammals, naked mole rats, lemurs and some species of canids like wolves and coyotes are well known examples of cooperative breeders (5–9).Cooperative breeding is sometimes confused with communal breeding, though these are quite distinct breeding systems. In communally breeding species, multiple females share dens or birthing sites and help each other to rear offspring (6,8). Thus the reproductive hierarchy evident in cooperative breeders is absent in communal breeders.

For the last few decades, cooperative breeding has been mostly explained by kin selection theory (10,11). It has been argued that the benefits gained by the alloparent through inclusive fitness are not enough to compensate for their own reproduction (12). Therefore kin selection is not a sufficient condition for the evolution of cooperative breeding. However, kin selection, in conjugation with philopatry, i.e., the tendency of an individual to stay in or return to a particular area, leading to an increased probability of kin living in close proximity, could explain the evolution of altruism in animal groups (13). Females of most group-living mammals are reported to be philopatric (14) and the average kinship between females is highest for smaller groups (15,16). Hence cooperative breeding could be a consequence of kin selection and philopatry in such groups; for example, subordinates of a wolf pack are usually philopatric offspring of the dominant breeding pair (17,18) that share a common territory and exhibit cooperative breeding (5).

Domestic dogs (Canis lupus familiaris) share a common ancestry with modern day gray wolves (Canis lupus lupus) (19), but show much variation in their social organization. They are capable of living solitarily as pets, in artificially formed groups as pack dogs, and as natural social groups in free-ranging populations (20–22). They have a promiscuous mating system that lacks reproductive hierarchy (23,24). Their group dynamics greatly depend on their mating and denning seasons (22), and often multiple females of a group give birth in neighbouring dens. Maternal care is the predominant form of care received by the pups (25) where mothers adjust their care with pup age and litter sizes (Paul et al. submitted). They are predominantly scavengers, surviving on human-generated wastes, but are capable of forming large packs to hunt down animals like goats and deer (26–28). Though free-ranging dogs do not show reproductive hierarchies like other cooperatively breeding canids, they do show allocare by males and related females to some extent (25,29). Allonursing is not voluntarily offered to non-filial pups, but is a manifestation of milk theft by pups from any available lactating female (Paul and Bhadra, submitted). Thus the free-ranging dogs present an interesting situation which seems to be somewhat intermediate between the strict social hierarchies observed in wolves, coyotes, wild dogs, etc. and the solitary lifestyle of canids like foxes and jackals. Alloparenting in dogs has been reported by us in a case study (29), but has never been studied in detail, and could provide interesting insights into the social system of dogs. We carried out a long term behavioural study in India to understand the patterns and implications of alloparenting behaviour in groups of freeranging dogs.

Methods

In a field based study we collected behavioural data from 15 dog groups having a set of 23 mother-litter units over a period of 11 weeks, from the 3rd to 17th weeks of pup age. Each group was observed for two morning (0900-1200h) and two evening (1400-1700h) sessions spread over two week blocks. Each three hour observation session consisted of 18 scans and 18 all occurrences sessions (AOS), amounting to a total of 9108 scans of one minute each and 9108 AOS of five minutes each for all the 23 groups. We thus had a total of 910 hours of data on 50 adults and 84 pups for our analysis. The study was conducted in various areas of West Bengal, India, selected on the basis of availability of dog groups and convenience of long term observations.

Any behaviour that was shown by an adult towards a pup, which enhanced the pup's chances of survival, was designated as care (30). Any adult male that provided care in any form to the pups was designated as a "putative father" (PF), and any adult female other than the mother who provided care to the pups was designated as an allomother (AM). One of the litters (group PF₂) lost their mother in a car accident, just one day after their birth and their grandmother (maternal) "adopted" them and took care of them till her death in the 10th week of their age. Here we have considered this group as a special case and compared them with both the maternal and allomaternal care sets. Please see the Table 1 for the group details.

Care shown by the mother, putative father and allomother, were labeled as maternal care, maleallocare and female-allocare respectively. We sorted the total care shown by the adults towards the focal pups into two categories, active care and passive care. Any behaviour that involved direct interaction between the care giver and the pups, and is energy intensive was considered as active care. Behaviours that require no direct interaction with the focal pups, but can provide care in terms of protection and social bonding were considered as passive care (Paul and Bhadra, submitted).

Statistics:

We used linear mixed-effects models (LMM) in R (using "nlme" package) (31) to check the effects of pup age, and the litter size for the respective pup age on the care given by the putative father and the allomothers separately. In the models pup age and litter size have been incorporated as the fixed effects, while the male and female-allocare have been considered as the response variables. Group identity and year of observations have been included in the models as the random effects (for more details please see the ESM 1- ESM 4).

For statistical analysis, we used StatistiXL 1.10, Statistica version 12 and R statistics.

Results

Allocare was observed in 19 mother-litter units from 15 dog groups, of which 10 litters received all the three types of care i.e. maternal care, male-allocare and female-allocare. Four litters received male-allocare and maternal care while four others received female-allocare and maternal care. Pups of PF_2 group received only allocare from their grandmother and putative father (Table 1).

(i) Total care:

Pup age significantly affected the level of allocare shown by the putative father and allomother (LMM: male-allocare: t = 4.79, p <0.0001; female-allocare: t = 4.94, p <0.0001), but both forms of allocare were independent of litter size (Table 2, ESM1). Male-allocare, female-allocare and maternal care were compared considering age as the common predictor variable and no difference was evident between the maternal care and male-allocare (ANOVA: F = 11.97, p <0.0001; Post-hoc tukey test: maternal care vs male-allocare: p = 0.49), though female-allocare differed from both (Post-hoc tukey test: maternal care vs female-allocare: p < 0.0001; male-allocare: p = 0.003).

(ii) Active care:

Unlike the active maternal care (Paul et al. submitted), active male and female-allocare only depended on pup age (LMM: male-allocare: t = 2.21, p = 0.03; female-allocare: t = 2.07, p = 0.04) but not on their litter size (Table 3, ESM2). Active male-allocare was comparable with both maternal care (ANOVA: F = 6.89, p <0.003; Post-hoc tukey test: active maternal care vs active male-allocare: p = 0.07) and female-allocare (Post-hoc tukey test: active female-allocare vs active male-allocare: p = 0.338) (Fig. 1a).

(a) Maternal care vs male-allocare: The mother and the putative father seemed to provide comparable levels of active care towards the focal pups. However, a closer investigation of the pre-weaning phase of pup development (3^{rd} to 8^{th} week) revealed interesting patterns. The mothers showed higher levels of active care than the putative fathers (T test: T = 3.82, p = 0.01) (Fig. 1a), and they budgeted their time in the various care-giving behaviours differently. For first three weeks of observations (3^{rd} to 5^{th} week of pup age), 76% to 86% of the active maternal care comprised of suckling and pile sleep. These behaviours are energy intensive and require constant physical contact with the pups. Play and protection replaced these behaviours as the pups grew older (Fig. 1b). In case of male-allocare, play and protection consistently contributed to (69 ± 12) % of active male-allocare, throughout the entire period of observations (fig. 1c).

(b) Maternal care vs female-allocare: In some cases, pups received female-allocare as early as their 3rd week of age, but the level of female-allocare was significantly lower than maternal care (2 tailed t test: t = 9.35, p < 0.0001) (Fig. 2). The level of female-allocare increased from the 3rd to the 9th week of pup age (Linear regression: R²= 0.751, std. β = 0.867, p= 0.02) that again decreased as the pups grew older (Linear regression: R²= 0.62, std. β = -0.787, p= 0.01) (Fig. 2). All the allomothers were related to the pups to which they provided care. Here we present the relatedness estimates considering random mating with unrelated males (Table 1).

(iii) Passive care:

Passive care remained comparable over the three types of care throughout the duration of observations (ANOVA: F = 1.94, p = 1.6) (Fig. 3), and like maternal care, both female and male-allocare only depended on pup age (LMM: male-allocare: t = 4.45, p < 0.0001; female-allocare: t = 4.74, p < 0.0001) and not on the litter size (Table 4, ESM3).

(iv) Grandmother's care:

The PF_2 grandmother provided significant levels of active care including allonursing to her grandpups. The care provided by her was comparable with active maternal care but not with

active female-allocare (Post-hoc tukey test: active care: maternal care vs grandmother's care: p = 0.993, female-allocare vs grandmother's care: p = 0.007; suckling: maternal care vs grandmother's care: p = 0.150, female-allocare vs grandmother's care: p < 0.0001) (ESM4; Fig. 4).

Discussion

We observed allocare by both males and females in social groups of free-ranging dogs, but such care, though quite common, was not ubiquitous. While maternal care was the predominant form of care received by pups (25, Paul et al. submitted), allocare by both males and females was equally common (25,29). Interestingly, the overall levels of care provided by the putative fathers was comparable to that of the mothers, and much higher than that provided by the allomothers. However, mothers and putative fathers differed in the nature of care that they provided to the pups. Mothers invested a substantial portion of their time activity budgets in energy demanding behaviours like suckling, piling up with pups, allogrooming, etc. that are crucial for the pups' early stage development. The putative fathers invested most of their effort in play and protection – thus mothers feed and fathers play, thereby showing division of responsibilities in pup rearing. Social play has a vital role in the juveniles' behavioural development (32) and putative fathers seems to play a significant role in this process.

Female-allocare, although not comparable to the levels of maternal care or male-allocare, allows the pups to gain some extra benefits through milk-theft (Paul and Bhadra, submitted). In spite of being unwilling to nurse the pups (Paul and Bhadra, submitted), the allomothers voluntarily performed behaviours like allogrooming, play, pile sleep and protection towards the non-filial pups, independent of their litter size but not of their age. Pups received allocare as they started to come out of their den, facilitating the increased contact with allomothers and putative fathers. This also provided pups ample opportunities for milk-theft from the allomothers, thereby creating a situation of potential conflict for the pups and their allomothers. Interestingly, all the cases of female-allocare observed were between related individuals; aunts, older sisters and grandmothers showed allocare to pups. Hence, while female-allocare could impose a cost on the allomothers, philopatry could reduce the cost by providing inclusive fitness benefits to females that provided care to related pups. In a populations that faces high early life mortality (33), any additional care received by pups could help to increase their survival probability, thus making allocaring a stable strategy in such a species. The case study of the grandmother that "adopted" her orphaned grandpups provides support to this idea.

Allocare by adults occurs in cooperatively breeding species, where adults provide care to nonfilial offspring even at an expense to their own reproduction (5,9,34). In communally breeding species, allocare can provide mutual benefits to females that give birth in each other's vicinity, and such mutualistic relationships have been speculated to play a role in the evolution of cohesive social systems (35). Philopatry and kin selection can jointly provide a premise for high assured fitness returns in both cooperatively and communally breeding systems (36). Freeranging dogs live in small social groups and have a promiscuous mating system (22,24), which allows for mingling between groups during the mating season. No reproductive hierarchy is evident within the groups (23,24), and individuals often disperse out of their natal groups (37), leading to group fission. Unlike cooperatively breeding canids like wolves and coyotes, the dogs don't usually hunt, and they tend to forage alone most often (22). Hence social cohesiveness in the dogs is not driven by the inherent need for efficient hunting, as in other social canids (38). On the contrary, scavenging as a foraging strategy is most efficient for solitary foragers (26,39). Nevertheless, we observed allocare in 82% of the total observed groups. While we could not be completely sure of the relatedness of the allocaring males with the pups, all the allocaring females were related to the pups receiving care. We have provided the relatedness estimates between the allomothers and pups considering random mating with unrelated males, but the actual relatedness values are likely to be much higher, considering the promiscuous, multiple mating system of dogs which allows mating between close kin. Thus related females denning in close proximity provided allomaternal care to pups, and this lends support to the benefits-ofphilopatry hypothesis (40) and to the theory of assured fitness returns, originally proposed to explain the evolution of social behaviour in insects (36). Further genetic studies, especially to estimate relatedness values with allocaring males could provide further insights into the evolutionary dynamics of alloparental care in the dogs

Our study suggests a highly flexible nature of the breeding system in free-ranging dogs, where maternal care alone can be sufficient for the survival and development of pups, but allocare provides additional benefits to the pups. Male-allocare is relatively easily explained if the care giving males are fathers of the pups. In a promiscuously breeding species that is also philopatric, the inclusive fitness benefits can intensify for males if they breed with related females. In a competitive environment with irregular resources (26) and high early life mortality (33), providing care to non-filial pups is costly, but could provide inclusive fitness benefits to the

allocaring female. Especially in the face of high mortality, such care can assure fitness benefits (36) for females in a given breeding season, thereby compensating for the cost of providing care, even when care is snatched in the form of milk-theft (Paul and Bhadra, under review). Allocare can also help to build social cohesiveness and increase cooperation within the group, and might even provide future reproductive benefits to the care-giver (3). The free-ranging dogs therefore are more similar to communal breeders like lemurs (7) than their cooperatively breeding relatives, the wolves (5). Interestingly, with a wide spectrum of possibilities including single mothers, caring female relatives, non-caring male and female group members, caring males and even adoptions, the free-ranging dog breeding biology bears great resemblance to the joint family system of humans.

Ethics: No dogs were harmed during this work. All work reported here was purely observation based, and did not involve handling of dogs in any manner. The methods reported in this paper were approved by the animal ethics committee of IISER Kolkata (approval number: 1385/ac/10/CPCSEA), and was in accordance with approved guidelines of animal rights regulations of the Government of India.

Competing financial interests: We report no competing financial interests.

Author contributions: MP carried out the field work, participated in data entry and carried out all the statistical analyses. MP and AB participated in the design of the study and drafted the manuscript. Both the authors gave final approval for publication.

Acknowledgements

We thank Ms. Sreejani Sen Majumder for her help in some of the fieldwork and Mr. Shubhra Sau for his help in part of the data entering process. We would like to thank Dr. Anjan K. Nandi for his inputs on statistical analyses.

Funding

This work was funded by projects from Council for Scientific and Industrial Research, India; SERB, Department of Science and Technology, India and Indian National Science Academy, India; and supported by IISER Kolkata, India.

References

- 1. Darwin C. On the origins of species by means of natural selection. London. 1859.
- 2. Fisher R. The genetical theory of natural selection. Dover, New York. 1930.
- 3. Bergmüller R, Johnstone R, Russell A. Integrating cooperative breeding into theoretical concepts of cooperation. Behavioural Processes. 2007; **76**(2):61–72.
- Kappeler PM, Schaik CP van. Cooperation in primates and humans: mechanisms and evolution. Kappeler PM, Schaik CP van, editors. Springer Berlin Heidelberg, Germany; 2006.
- 5. Kleiman DG. Reproduction in the canidae. Int Zoo Yearb. 1968; **8**(1):3–8.
- Gilchrist J, Otali E, Mwanguhya F. Why breed communally? Factors affecting fecundity in a communal breeding mammal: the banded mongoose (*Mungos mungo*). Behav Ecol Sociobiol. 2004; 57(2):119-131.
- 7. Gould L. Alloparental care in free-ranging *Lemur catta* at Berenty Reserve, Madagascar.

Folia Primatol. 1992; **58**(2): 72-83.

- Hayes L. To nest communally or not to nest communally: a review of rodent communal nesting and nursing. Anim Behav. 2000; 59(4):677-688.
- Andelt WF, Althoff DP, Gipson PS. Movements of breeding coyotes with emphasis on den site relationships. J Mammal. 1979; 60(3):568.
- 10. Hamilton W. The evolution of altruistic behavior. Am Nat. 1963; 97(896):354–6.
- 11. Hamilton W. The genetical evolution of social behaviour. I. J Theor Biol. 1964 ;7(1):1–
 16.
- Dickinson J, Hatchwell B. Fitness consequences of helping. In: Koenig WD, Dickinson JL, editors. Ecology and evolution of cooperative breeding in birds. Cambridge University Press UK; 2004. p. 48-66.
- Clutton-Brock T. Breeding together: kin selection and mutualism in cooperative vertebrates. Science. 2002; 296(5565): 69-72.
- Pusey A. Sex-biased dispersal and inbreeding avoidance in birds and mammals. Trends Ecol Evol. 1987; 2(10): 295-299.
- Murray M. Estimation of kinship parameters: the island model with separate sexes. Behav Ecol Sociobiol. 1985; 16(2): 151-159.
- Wilkinson G. Communal nursing in the evening bat, *Nycticeius humeralis*. Behav Ecol Sociobiol. 1992; **31**(4): 225-235.
- 17. Zimen E. On the regulation of pack size in wolves. Zeitschrift für Tierpsychologie. 1976;
 40(3): 300-341.
- 18. Moehlman PD. Jackal helpers and pup survival. Nature. 1979; 277:382–3.
- 19. Skoglund P, Ersmark E, Palkopoulou E, Dalén L. Ancient wolf genome reveals an early

divergence of domestic dog ancestors and admixture into high-latitude breeds. Curr Biol. 2015; **25**(11): 1515-1519.

- Serpell J. The domestic dog: its evolution, behaviour and interactions with people.
 Cambridge University Press, Cambridge; 1995.
- Bonanni R, Natoli E, Cafazzo S, Valsecchi P. Free-ranging dogs assess the quantity of opponents in intergroup conflicts. Anim Cogn. 2011; 14(1):103–15.
- 22. Sen Majumder S, Bhadra A, Ghosh A, Mitra S, Bhattacharjee D, Chatterjee J, et al. To be or not to be social: foraging associations of free-ranging dogs in an urban ecosystem. Acta Ethol. 2014; 17(1):1–8.
- Pal S. Mating System of Free-Ranging Dogs (*Canis familiaris*). Int J Zool. 2011; 2011:1–10.
- 24. Sen Majumder S, Bhadra A. When Love Is in the Air: Understanding Why Dogs Tend to Mate when It Rains. PLoS One. 2015; **10**(12):e0143501.
- Pal S. Parental care in free-ranging dogs, *Canis familiaris*. Appl Anim Behav Sci. 2005;
 90(1):31–47.
- 26. Bhadra A, Bhadra A. Preference for meat is not innate in dogs. J Ethol. 2014; 32(1):15–22.
- Vanak AT, Gompper ME. Dogs canis familiaris as carnivores: Their role and function in intraguild competition. Mamm Rev. 2009; **39**(4):265–83.
- 28. Butler JR a, Du Toit JT, Bingham J. Free-ranging domestic dogs (*Canis familiaris*) as predators and prey in rural Zimbabwe: Threats of competition and disease to large wild carnivores. Biol Conserv. 2004; **115**(3):369–78.
- 29. Paul M, Majumder S Sen, Bhadra A. Grandmotherly care: a case study in Indian free-

ranging dogs. J Ethol. 2014; **32**(2):75–82.

- Kleiman D, Malcolm J. The evolution of male parental investment in mammals. In: Gubernick DJ, Klopfer PH, editors. Parental Care in Mammals. Springer US; 1981. p. 347–87.
- Team, R. R: A language and environment for statistical computing. R Foundation for Statistical Computing, Vienna, Austria. 2015
- 32. Groos K. The play of animals. Appleton, New York; 1898.
- Paul M, Sen S, Sau S, Nandi AK, Bhadra A. High early life mortality in free- ranging dogs is largely influenced by humans. Sci Rep. 2016; 6(19641):1–8.
- Lukas D, Clutton-Brock T. Cooperative breeding and monogamy in mammalian societies.
 Proc Biol Sci. 2012; 279(1736):2151–6.
- 35. Hunt JH. The evolution of social wasps. Oxford University Press; 2007.
- Gadagkar R. Evolution of eusociality: the advantage of assured fitness returns. Philos Trans R Soc B Biol Sci. 1990; **329**(1252):17–25.
- 37. Pal S, Ghosh B, Roy S. Dispersal behaviour of free-ranging dogs (*Canis familiaris*) in relation to age, sex, season and dispersal distance. Appl Anim Behav Sci. 1998;
 61(2):123–32.
- 38. Packer C, Ruttan L. The evolution of cooperative hunting. Am Nat. 1988; **132**(2):159–98.
- 39. Bhadra A, Bhattacharjee D, Paul M, Bhadra A. The Meat of the Matter: a rule of thumb for scavenging dogs? 2015; 1-14.
- 40. Stacey P, Ligon J. The benefits-of-philopatry hypothesis for the evolution of cooperative breeding: variation in territory quality and group size effects. Am Nat. 1991; 137(6): 831-846.

Tables

Serial no.	Year	Group name	Mother- litter group id	Litter size	Group size	Group composition	No. of AMs	Relationship between pups and AM
1	2010-11	CAN1	CAN1	5	6	MO + Pups + AM(0) + PF(0) + OJ(0)	-	-
2	2010-11	BUD	BUD1	4	5	MO + Pups + AM(0) + PF(0) + OJ(0)	-	-
3	2010-11	LEL1	LEL1	2	3	MO + Pups + AM(0) + PF(0) + OJ(0)	-	-
4	2010-11	S1	S1	2	3	MO + Pups + AM(0) + PF(0) + OJ(0)	-	-
5	2011-12	BSF1	RS4	5	9	MO + Pups + AM(0) + PF(1) + OJ(2)	-	-
6	2011-12	PLT1	JCB	2	9	MO + Pups + AM(1) + PF(0) + OJ(5)	1	Elder sister ($r = 0.25$)
7	2011-12	PLT1	MDB1	5	9	MO + Pups + AM(1) + PF(0) + OJ(2)	1	Grandmother ($r = 0.25$)
8	2011-12	CAN2	CAN2	5	7	MO + Pups + AM(1) + PF(0) + OJ(0)	1	Grandmother ($r = 0.25$)
9	2011-12	GH	GH2	6	8	MO + Pups + AM(1) + PF(0) + OJ(0)	1	Aunt (r = 0.125)
10	2011-12	LEL2	LEL2	2	4	MO + Pups + AM(1) + PF(0) + OJ(0)	1	Grandmother ($r = 0.25$)
11	2011-12	S2	S2	3	5	MO + Pups + AM(0) + PF(1) + OJ(0)	-	-
12	2013-14	BSF2	RS1	2	11	MO + Pups + AM(1) + PF(1) + OJ(6)	1	Elder sister ($r = 0.25$)
13	2013-14	BSF2	RS2	4	11	MO + Pups + AM(1) + PF(1) + OJ(4)	1	Aunt (r = 0.125)
14	2013-14	BSF2	RS3	2	11	MO + Pups + AM(1) + PF(1) + OJ(6)	1	Aunt (r = 0.125)
15	2013-14	PF	PF1	5	8	MO + Pups + AM(1) + PF(1) + OJ(0)	1	Unknown
16	2013-14	PF	PF ₂	6	9	Pups + AM (2) + PF (1) + OJ (0)	2	Grandmother ($r = 0.25$); aunt ($r = 0.125$).
17	2013-14	CAN3	CAN3	6	8	MO + Pups + AM(0) + PF(1) + OJ(0)	-	-
18	2013-14	PLT2	MDB2	5	8	MO + Pups + AM(0) + PF(1) + OJ(1)	-	-
19	2014-15	BSF3	BBR	4	19	MO + Pups + AM (4) + PF (1) + OJ (9)	4	Elder sister (r = 0.25); aunt (r = 0.125); grandmother (r = 0.25); cousin (r = 0.0625).
20	2014-15	BSF3	KTI	2	19	MO + Pups + AM (4) + PF (1) + OJ (11)	4	Aunt (r = 0.125); grandmother (r = 0.25); Mother's aunt and Mother's grandmother (r = 0.125).
21	2014-15	BSF3	WHI	2	19	MO + Pups + AM (4) + PF (1) + OJ (11)	4	Mother's niece and aunt ($r = 0.125$); grandmother ($r = 0.25$); cousin ($r = 0.625$).
22	2014-15	BSF3	BRN	2	19	MO + Pups + AM (4) + PF (1) + OJ (11)	4	Aunt (r = 0.125); grandmother (r = 0.25); Mother's aunt and Mother's grandmother (r = 0.125).
23	2014-15	BSF3	RS5	3	19	MO + Pups + AM (4) + PF (1) + OJ (10)	4	2 elder sisters (r = 0.25); 2 nieces (r = 0.125).

Table 1: Table shows the group details including the identities of observed mother-litter units, litter size at birth, composition of observed groups, number of allomothers present in each group and their minimum relatedness (r) (considering random mating with unrelated males) with the focal pups. MO, OA, PF and AM have been used as the codes for the mother, other adults (excluding the MO, PF and AM), putative fathers, allomothers respectively. OJ represents the pups or juveniles other than the focal pups of the mother-litter units. PF₂ group (bold highlighted) lost their mother.

	Value	Std. Error	DF	t-value	p-value
Putative fath	er (PF)				
(Intercept)	0.3345553	0.09900394	126	3.379212	0.0010
age	0.0270875	0.00565348	126	4.791293	0.0000
LS	-0.0062323	0.01902409	126	-0.327598	0.7438
Allomother (A	AM)				
(Intercept)	0.21143078	0.11482146	121	1.841387	0.0680
age	0.03026155	0.00612711	121	4.938958	0.0000
LS	-0.03117045	0.02175889	121	-1.432539	0.1546

Table 2: Results of the linear mixed effects models for the effect of pup age (age) and the current litter size (LS) on the proportion of time spent by the putative fathers (PFs) and allomothers (AMs) in total allocare, shown toward the focal pups.

	Value	Std. Error	DF	t-value	p-value
Putative fath	er (PF)				
(Intercept)	0.03572216	0.05493874	126	0.6502181	0.5167
age	0.00612957	0.00277573	126	2.2082712	0.0290
LS	0.00520547	0.01034108	126	0.5033780	0.6156
Allomother (AM)				
(Intercept)	0.04242796	0.03867422	121	1.0970607	0.0680
age	0.00388757	0.00187833	121	2.0696973	0.0406
LS	0.00007415	0.00525762	121	0.0141041	0.9888

Table 3: Results of the linear mixed effects models for the effect of pup age (age) and the current litter size (LS) on the proportion of time spent by the putative fathers (PFs) and allomothers (AMs) in active allocare, shown toward the focal pups.

	Value	Std. Error	DF	t-value	p-value
Putative fath	er (PF)				
(Intercept)	0.21470119	0.11486552	126	1.869153	0.0639
age	0.02450343	0.00550545	126	4.450761	0.0000
LS	0.00442425	0.02004886	126	0.220673	0.8257
Allomother (AM)				
(Intercept)	0.16712635	0.10099926	121	1.654728	0.1006
age	0.02631783	0.00554810	121	4.743573	0.0000
LS	-0.03068309	0.01961587	121	-1.564197	0.1204

Table 4: Results of the linear mixed effects models for the effect of pup age (age) and the current litter size (LS) on the proportion of time spent by the putative fathers (PFs) and allomothers (AMs) in passive allocare, shown toward the focal pups.

Figures

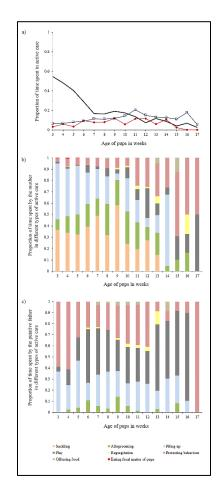


Figure 1: a) Line graph showing the proportion of time spent in active care by the mothers, putative fathers and allomothers. The thick black line designates the mothers, thin black line with open squares designates putative fathers and the red line with solid circles is for allomothers. b) Stacked bar diagram showing how the mothers budgeted their time in the various care-giving behaviours over pup age. c) Stacked bar diagram showing the proportion of time spent by the putative fathers in various active care over pup age.

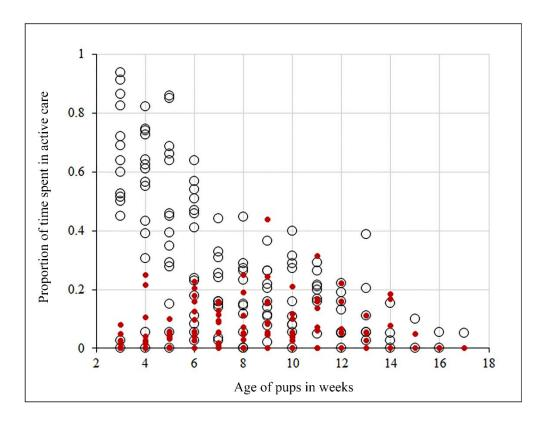


Figure 2: Scatter plot showing the proportion of time spent by the mother (empty circles) and allomothers (red circles) in active care over pup age.

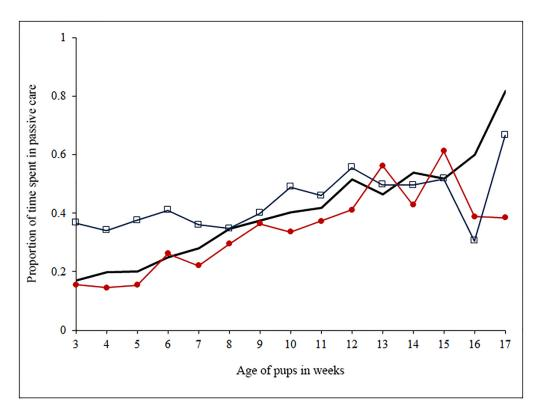


Figure 3: Line graph showing the proportion of time spent in passive care by the mothers (thick black line), putative fathers (thin black line with open squares) and allomothers (thin gray line with solid circles) over pup age.

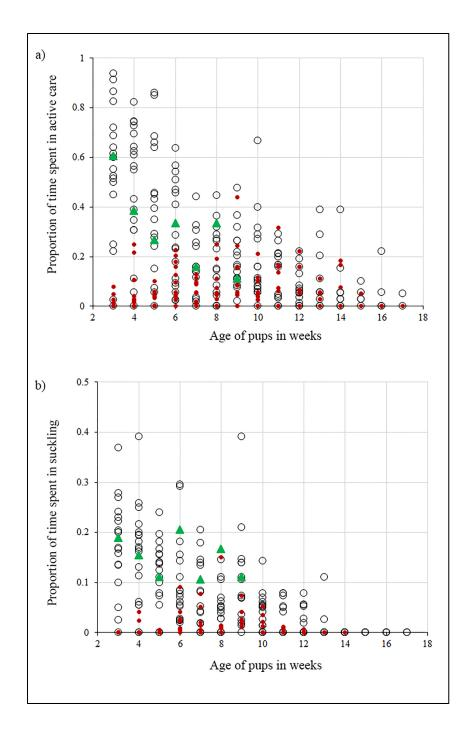


Figure 4: Scatterplots showing the similarity between the mothers and PF_2 grandmother over active care and suckling. a) Mothers (empty circles) and PF_2 grandmother (green triangles) spent comparable amounts of their time in active care unlike the allomothers (red circles). b) Proportion of time spent by PF_2 grandmother (green triangles) in suckling is comparable with the mothers (empty circles) but not with the allomothers (red circles).

Supplementary information ESM 1

Total care

Details of the linear mixed effect model that shows the effect of pup age and the current litter size on the proportion of time spent in "**total care**" by the putative fathers (PFs) and allomothers (AMs).

Putative fathers (PFs)

In order to check the effect of both the predictor variables i.e. pup age and the current litter size, we ran a "linear mixed effect model" incorporating the predictor variables as the "fixed effects" whereas the proportion of time spent by the PFs in total care was included in the model as the "response variable". We collected the data on male-allocare from 15 different dog groups, over a span of 5 years (2010-2015). Hence the identity of each mother-litter unit (fgr) and the year of data collection (fyr) were incorporated in the model as the "random effects". A Gaussian distribution was considered for the response variable in the model. We started with the full model, i.e., with all possible two-way interactions among the fixed effects.

Variables used in the model:

Response variable:

Proportion of time spent by the PFs in total care- tcarepf

Fixed effects:

Age of pups in weeks- age

Current litter size- LS

Random effects:

Group identity- fgr

Year of observation- fyr

Model: modt.pf1<- lme (tcarepf~ age*LS, random = ~1|fgr/fyr)

	Value	Std. Error	DF	t-value	p-value
(Intercept)	0.4260810	0.12675825	125	3.361367	0.0010
Age	0.0169382	0.01088771	125	1.555715	0.1223
LS	-0.0341776	0.03223116	125	-1.060389	0.2910
age * LS	0.0034396	0.00320196	125	1.074206	0.2848

The two-way interaction showed no significant effect on the response variable and hence we reduced the model using standard protocol of backward selection method and ended up with the optimal model.

Model: modt.pf2<- lme (tcarepf~ age + LS, random = ~1|fgr/fyr)

	Value	Std. Error	DF	t-value	p-value
(Intercept)	0.3345553	0.09900394	126	3.379212	0.0010
Age	0.0270875	0.00565348	126	4.791293	0.0000
LS	-0.0062323	0.01902409	126	-0.327598	0.7438

Pup age (age) showed significant effect on the total care shown by the PFs.

Allomothers (AMs)

In order to check the effect of both the predictor variables i.e. pup age and the current litter size, we ran a "linear mixed effect model" incorporating the predictor variables as the "fixed effects" whereas the proportion of time spent by the AMs in total care was included in the model as the "response variable". We collected the data on female-allocare from 15 different dog groups, over

a span of 5 years (2010-2015). Hence the identity of each mother-litter unit (fgr) and the year of data collection (fyr) were incorporated in the model as the "random effects". A Gaussian distribution was considered for the response variable in the model. We started with the full model, i.e., with all possible two-way interactions among the fixed effects.

Variables used in the model:

Response variable:

Proportion of time spent by the AMs in total care- tcaream

Fixed effects:

Age of pups in weeks- age

Current litter size- LS

Random effects:

Group identity- fgr

Year of observation- fyr

Model: modt.am1<- lme (tcaream~ age*LS, random = ~1|fgr/fyr)

	Value	Std. Error	DF	t-value	p-value
(Intercept)	0.16272215	0.13504054	120	1.2049874	0.2306
Age	0.03733670	0.01212582	120	3.0791071	0.0026
LS	-0.01439017	0.03297950	120	-0.4363368	0.6634
age * LS	-0.00258630	0.00383986	120	-0.6735394	0.5019

The two-way interaction showed no significant effect on the response variable and hence we reduced the model using standard protocol of backward selection method and ended up with the optimal model.

Model: modt.am2<- lme (tcaream~ age + LS	, random = $\sim 1 \text{fgr/fyr}\rangle$
--	--

	Value	Std. Error	DF	t-value	p-value
(Intercept)	0.21143078	0.11482146	121	1.841387	0.0680
age	0.03026155	0.00612711	121	4.938958	0.0000
LS	-0.03117045	0.02175889	121	-1.432539	0.1546

Pup age (age) showed significant effect on the total care shown by the AMs.

Supplementary information ESM 2

Active care

Details of the linear mixed effect model that shows the effect of pup age and the current litter size on the proportion of time spent in "**active care**" by the putative fathers (PFs) and allomothers (AMs).

Putative fathers (PFs)

In order to check the effect of both the predictor variables i.e. pup age and the current litter size, we ran a "linear mixed effect model" incorporating the predictor variables as the "fixed effects" and the proportion of time spent by the PFs in active care as the "response variable". We collected the data on male-allocare from 15 different dog groups, over a span of 5 years (2010-2015). Hence the identity of each mother-litter unit (fgr) and the year of data collection (fyr) were incorporated in the model as the "random effects". A Gaussian distribution was considered for the response variable in the model. We started with the full model, i.e., with all possible two-way interactions among the fixed effects.

Variables used in the model:

Response variable:

Proportion of time spent by the AMs in active care- acarepf

Fixed effects:

Age of pups in weeks- age

Current litter size- LS

Random effects:

Group identity- fgr

Year of observation- fyr

Model: moda.pf1<- lme (acarepf~ age*LS, random = ~1|fgr/fyr)

	Value	Std. Error	DF	t-value	p-value
(Intercept)	0.09804374	0.06760597	125	1.4502230	0.1495
age	-0.00068232	0.00519360	125	-0.1313768	0.8957
LS	-0.01430338	0.01622166	125	-0.8817458	0.3796
age * LS	0.00228893	0.00148019	125	1.5463719	0.1245

The two-way interaction showed no significant effect on the response variable and hence we reduced the model using standard protocol of backward selection method and ended up with the optimal model.

Model: moda.pf2<- lme (acarepf~ age + LS, random = ~1|fgr/fyr)

	Value	Std. Error	DF	t-value	p-value
(Intercept)	0.03572216	0.05493874	126	0.6502181	0.5167
age	0.00612957	0.00277573	126	2.2082712	0.0290
LS	0.00520547	0.01034108	126	0.5033780	0.6156

Pup age (age) showed significant effect on the active care shown by the PFs.

Allomothers (AMs)

In order to check the effect of both the predictor variables i.e. pup age and the current litter size, we ran a "linear mixed effect model" incorporating the predictor variables as the "fixed effects" and the proportion of time spent by the AMs in active care as the "response variable". We collected the data on female-allocare from 15 different dog groups, over a span of 5 years (2010-

2015). Hence the identity of each mother-litter unit (fgr) and the year of data collection (fyr) were incorporated in the model as the "random effects". A Gaussian distribution was considered for the response variable in the model. We started with the full model, i.e., with all possible two-way interactions among the fixed effects.

Variables used in the model:

Response variable:

Proportion of time spent by the AMs in active care- acaream

Fixed effects:

Age of pups in weeks- **age**

Current litter size- LS

Random effects:

Group identity- fgr

Year of observation- fyr

Model: moda.am1<- lme (acaream~ age*LS, random = ~1|fgr/fyr)

	Value	Std. Error	DF	t-value	p-value
(Intercept)	0.023374113	0.04656811	120	0.5019339	0.6166
age	0.006505368	0.00407203	120	1.5975733	0.1128
LS	0.006515888	0.01036865	120	0.6284221	0.5309
age * LS	-0.000940014	0.00129656	120	-0.7250054	0.4699

The two-way interaction showed no significant effect on the response variable and hence we reduced the model using standard protocol of backward selection method and ended up with the optimal model.

	Value	Std. Error	DF	t-value	p-value
(Intercept)	0.04242796	0.03867422	121	1.0970607	0.0680
age	0.00388757	0.00187833	121	2.0696973	0.0406
LS	0.00007415	0.00525762	121	0.0141041	0.9888

Pup age (age) showed significant effect on the active care shown by the AMs.

Supplementary information ESM 3

Passive care

Details of the linear mixed effect model that shows the effect of pup age and their current litter size on the proportion of time spent in "**passive care**" by the putative fathers (PFs) and allomothers (AMs).

Putative fathers (PFs)

In order to check the effect of both the predictor variables i.e. pup age and the current litter size, we ran a "linear mixed effect model" incorporating the predictor variables as the "fixed effects" and the proportion of time spent by the PFs in passive care as the "response variable". We collected the data on male-allocare from 15 different dog groups, over a span of 5 years (2010-2015). Hence the identity of each mother-litter unit (fgr) and the year of data collection (fyr) were incorporated in the model as the "random effects". A Gaussian distribution was considered for the response variable in the model. We started with the full model, i.e., with all possible two-way interactions among the fixed effects.

Variables used in the model:

Response variable:

Proportion of time spent by the PFs in passive care- pcarepf

Fixed effects:

Age of pups in weeks- age

Current litter size- LS

Random effects:

Group identity- fgr

Year of observation- fyr

Model: modp.pf1<- lme (pcarepf~ age*LS, random = ~1|fgr/fyr)

	Value	Std. Error	DF	t-value	p-value
(Intercept)	0.23758554	0.14014505	125	1.6952831	0.0925
age	0.02203842	0.01045623	125	2.1076839	0.0371
LS	-0.00255958	0.03226917	125	-0.0793197	0.9369
age * LS	0.00082516	0.00299011	125	0.2759621	0.7830

The two-way interaction showed no significant effect on the response variable and hence we reduced the model using standard protocol of backward selection method and ended up with the optimal model.

Model: modp.pf2<- lme (pcarepf~ age + LS, random = ~1|fgr/fyr)

	Value	Std. Error	DF	t-value	p-value
(Intercept)	0.21470119	0.11486552	126	1.869153	0.0639
age	0.02450343	0.00550545	126	4.450761	0.0000
LS	0.00442425	0.02004886	126	0.220673	0.8257

Pup age (age) shown significant effect on the passive care shown by the PFs.

Allomothers (AMs)

In order to check the effect of both the predictor variables i.e. pup age and the current litter size, we ran a "linear mixed effect model" incorporating the predictor variables as the "fixed effects" and the proportion of time spent by the AMs in passive care as the "response variable". We collected the data on female-allocare from 15 different dog groups, over a span of 5 years (2010-

2015). Hence the identity of each mother-litter unit (fgr) and the year of data collection (fyr) were incorporated in the model as the "random effects". A Gaussian distribution was considered for the response variable in the model. We started with the full model, i.e., with all possible two-way interactions among the fixed effects.

Variables used in the model:

Response variable:

Proportion of time spent by the AMs in passive care- pcaream

Fixed effects:

Age of pups in weeks- **age**

Current litter size- LS

Random effects:

Group identity- fgr

Year of observation- fyr

Model: modp.am1<- lme (pcaream~ age*LS, random = ~1|fgr/fyr)

	Value	Std. Error	DF	t-value	p-value
(Intercept)	0.14133616	0.12035277	120	1.1743490	0.2426
age	0.03006444	0.01102891	120	2.7259656	0.0074
LS	-0.02179411	0.02992098	120	-0.7283891	0.4678
age * LS	-0.00137052	0.00349478	120	-0.3921627	0.6956

The two-way interaction showed no significant effect on the response variable and hence we reduced the model using standard protocol of backward selection method and ended up with the optimal model.

	Value	Std. Error	DF	t-value	p-value
(Intercept)	0.16712635	0.10099926	121	1.654728	0.1006
age	0.02631783	0.00554810	121	4.743573	0.0000
LS	-0.03068309	0.01961587	121	-1.564197	0.1204

Model: modp.am2<- lme (pcaream~ age + LS, random = ~1|fgr/fyr)

Pup age (age) showed significant effect on the passive care shown by the AMs.

Supplementary information ESM 4

Details of the ANOVA- Post-Hoc Tukey tests showing the comparisons among the mothers, PF_2 grandmothers and allomothers over active care and suckling.

Comparisons among the proportion of time spent in active care by the mothers,
allomothers and PF ₂ grandmother:

Analysis of V	Variance					
Source		Df N	Iean Sq.	\mathbf{F}	Prob.	
Model		2	0.148	8.424	0.003	
Post Hoc tes	<u>ts</u>					
Test	Group 1	Group 2	Mean Diff.	SE	q	Prob.
Tukey	Mothers	Allomothers	0.256	0.050	5.106	0.005
		PF ₂ grandmother	0.008	0.050	0.162	0.993
	Allomothers	PF ₂ grandmother	-0.247	0.050	4.944	0.007

Comparisons among the proportion of time spent in suckling by the mothers, allomothers and PF₂ grandmother:

Analysis of V	Variance					
Source		Df M	Aean Sq.	F	Prob.	
Model		2	0.032	24.831	0.000	
Post Hoc tes	<u>ts</u>					
Test	Group 1	Group 2	Mean Diff.	SE	q	Prob.
Tukey	Mothers	Allomothers	0.093	0.014	6.900	0.000
		PF ₂ grandmother	-0.038	0.014	2.778	0.150
	Allomothers	PF ₂ grandmother	-0.131	0.014	9.678	0.000