A study of variable stars in the open cluster NGC 1582 and its surrounding field

Fang-Fang Song^{1,2}, Ali Esamdin¹, Lu Ma¹, Jin-Zhong Liu¹, Yu Zhang¹, Hu-Biao Niu¹, Tao-Zhi Yang^{1,2}

- ¹ Xinjiang Astronomical Observatory, Chinese Academy of Sciences, Urumqi, Xinjiang 830011, China; aliyi@xao.ac.cn
- ² University of Chinese Academy of Sciences, Beijing 10049, China; songfangf@xao.ac.cn

Abstract This paper presents the Charge-Coupled Device time-series photometric observations of the open cluster NGC 1582 and its surrounding field with Johnson B,V and R filters by using Nanshan 1m telescope of Xinjiang Astronomical Observatory. 19 variable stars and 3 variable candidates were detected in a $45' \times 48.75'$ field around the cluster. 12 of the variable stars are newly-discovered variable objects. The physical properties, classifications, and membership of the 22 objects are studied through their light curves, their positions on the color-magnitude diagram, and with the archival data from the Naval Observatory Merged Astrometric Dataset. Among these objects, 5 are eclipsing binary systems, 6 are pulsating variable stars including one known δ Scuti star and one newly-discovered RR Lyrae star. The distance of the RR Lyrae star is estimated to be 7.9 ± 0.3 kpc, indicates that the star locates far behind the cluster. 4 variable stars are probable members of the cluster, and 13 of the 22 objects are confirmed to be field stars.

Key words: NGC 1582: open cluster: variable stars: multi-color observation: magnitude

1 INTRODUCTION

Open clusters are the main components of the stellar population in our Galaxy and play a crucial role in astrophysical studies (Dias et al. 2002; Kharchenko et al. 2005; Piskunov et al. 2006; Kharchenko et al. 2013). The cluster variables show the same age, chemical composition, reddening and distance owing to the common origin they shared (Friel 1995; Piskunov et al. 2006; Hasan et al. 2008). Searching for variable stars in the open clusters can provide a window to explore the stellar interiors, verify the stellar evolution theory, and also offer very important clues for further understanding of the structure and the evolution of the Milky Way (Dias et al. 2002; Piskunov et al. 2006).

NGC 1582 ($\alpha=04^{\rm h}32^{\rm m}15.4^{\rm s}$, $\delta=43^{\circ}50'43.0''$; C 0428+437) is a large, sparse open cluster in the Perseus (Baume et al. 2003). According to the Trumpler system, it can be classified as type IV2p (Trumpler et al. 1930). The diameter of NGC 1582 is roughly in the range from 15' (Dias et al. 2002) to 37' (Lynga and Palous 1987). It is rarely studied for a small group of bright stars in the cluster which are mixed with the rich Galactic disk field star population (Carraro 2002). The basic parameters of NGC 1582 are listed in Table 1.

The first announcement of variables of NGC 1582 was contributed by Richter (1970), who discovered two variable stars named as NSV 1620 and NSV 1633. Both of the stars were described with very approximate coordinates, and no existing light curves can be found in the literature. Richter classified NSV 1620 as a star of unknown type, and he believed that NSV 1633 could be an eclipsing variable.

Table 1 The basic parameters of NGC 1582

Name	RA (2000)	DEC (2000)	l (deg)		Diameter (arcmin)	Distance (pc)	Age (Myr)	Subclass
NGC 1582	04:32:15.4	+43:50:43	159.30	-2.89	$15 \sim 37$	1100 ± 100	300 ± 100	IV2p

All the basic parameters of the stars can be found in the General Catalogue of variable Stars (GCVS¹) (Samus et al. 2005). The first modern study of NGC 1582 was published by Baume et al. (2003). From the UBV(I)c photometry and the high-resolution spectroscopy for the bright stars in this cluster, Baume et al. (2003) estimated the reddening of $E(B-V)=0.35\pm0.03$ mag, the approximate distance away from the Sun of 1100 ± 100 pc and the age of 300 ± 100 Myr (Baume et al. 2003). Recently, R.Furgoni reported a δ Scuti star of NGC 1582 named as VSX J043245.8+434930 with a period of 0.09778 day in 2011 (Furgoni 2011). This star's parameters including its light curve can be found in the VSX database². Then, a Charge-Coupled Device (CCD) observations of NGC 1582 were conducted by Yang et al. (2013). They presented two days of CCD time-series in V and V bands, and announced the discovery of 6 variables in the region of the cluster (Yang et al. 2013). The basic parameters and the light curves of those variables are presented in Table 3 and Fig.8 of Yang et al. (2013), however, their variable types were not discussed.

In order to study variable stars in the open cluster NGC 1582 and its surrounding field, we obtained CCD time-series photometry in Johnson B, V and R bands using Nanshan 1m telescope of Xinjiang Astronomical Observatory (XAO).

The paper is organized as follows. The observations are described in Section 2. The data reduction and calibration are given in section 3. The analysis and results are presented in Section 4. We give our conclusions in Section 5.

2 OBSERVATIONS

NGC 1582 was observed through the B,V and R filters of the standard Johnson-Cousin-Bessel multicolor filter system with the Nanshan 1m telescope of XAO. The telescope sits on an alt-azimuth mount, and it is primary focus design. While the CCD camera (E2V CCD203-82 (blue) chip) has 4096×4096 pixels, only about a quarter of the CCD chip with 2400×2600 or 2400×2900 pixels was used, corresponding to a field of view of $45' \times 48.75'$ or $45' \times 54.375'$, respectively. The observed field of NGC 1582 is shown in Fig. 1.

Observations were carried out for 14 nights (61.9 total monitoring hours) from 2014 December to 2015 January. The exposure times of the B,V and R filters were 30s, 15s, 12s, respectively. Totally, we collected 1792 CCD frames of NGC 1582, including 599 B-band, 594 V-band and 599 R-band images. The average seeing was 2.5 arc seconds during the observations, and the airmass ranged from 1.1 to 1.6. The journal of our observations is listed in Table 2.

3 DATA REDUCTION AND CALIBRATION

The CCD time-series frames were pre-processed by the IRAF³ routines for subtracting bias, overscan and applying the flat-field correction. The dark correction was not considered since the CCD camera was operated at about $-120^{\circ}C$ with liquid nitrogen cooling and thus the thermionic noise was less than $1 \text{ e } pix^{-1}h^{-1}$ at the temperature. The pixel coordinates were converted to the equatorial coordinates by matching with the third US Naval Observatory CCD Astrograph Catalog (UCAC3).

The Nanshan 1m telescope has a wide field of $1.3^{\circ} \times 1.3^{\circ}$, the focal plane of the telescope is not flat, leading to the star image of the full field of view would be changed slightly, more obvious at the

the General Catalogue of variable Stars, http://www.sai.msu.su/gcvs/

² The International Variable Star Index, http://www.aavso.org/vsx/

³ Image Reduction and Analysis Facility, http://iraf.noao.edu/

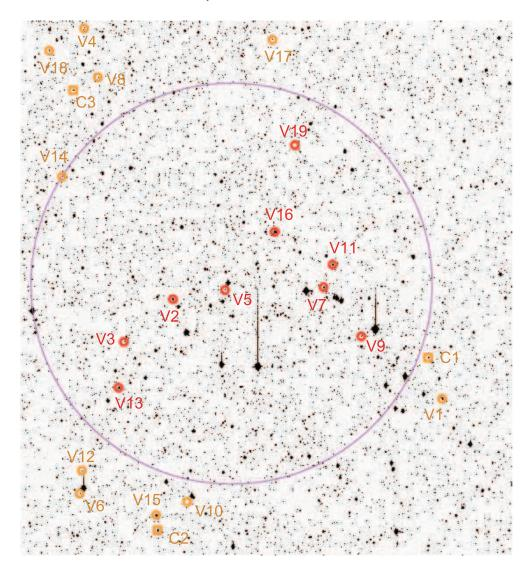


Fig. 1 Observation image of NGC 1582 region $(45' \times 48.75')$ in R filter). The left is east and the top is north. The center of the magenta circle is $\alpha = 04^{\rm h}32^{\rm m}15.4^{\rm s}$, $\delta = 43^{\circ}50'43''.0$ (Dias et al. 2002), and the radius of it is 18.5' (Lynga and Palous 1987). The 19 variable stars and 3 variable candidates detected by this work are marked in the image. Nine variables inside the magenta circle are marked in red color, the others are in orange. The red ones are more likely members of the cluster than the orange ones.

edge of the pictures. The photometric software Sextractor (Bertin et al. 1996) was therefore employed to perform the aperture photometry. Sextractor can provide the best apertures based on the shapes of star images automatically to ensure the accuracy of photometry of the whole field. The detail information of Sextractor can be consulted from http://www.astromatic.net/ or Bertin et al. 1996. Fig. 2 shows the photometric errors and their trends against B, V and R magnitudes of our observations.

Then a data processing system of XAO time-domain survey was used to acquire the light curves of all stars in the observed field. The data processing system is based on Tamuz et al. 2005, Cameron et al.

Table 2 Journal of observations of the open cluster NGC 1582 using Nanshan 1m telescope.

Date	Start (HJD 2456900+)	Length (hr)		Exposure(s) (B, V, R)	Seeing (arcsec)	Airmass	CCD-chip
2014Dec02 2014Dec03 2014Dec06 2014Dec09 2014Dec11 2015Jan01 2015Jan02 2015Jan04 2015Jan06 2015Jan07 2015Jan07	94.071 95.036 98.049	0.7 0.4 2.6 0.5 1.0 9.3 1.7 8.8 6.8 8.8 2.7 9.2	10, 9, 9 7, 7, 8 43, 44, 44 6, 6, 6 15, 16, 16 60, 59, 59 24, 23, 23 88, 88, 83 66, 66, 66 85, 85, 84 36, 37, 35 76, 76, 75	40, 25, 20 30, 15, 12 30, 15, 12	2.6 3.1 2.3 3.5 2.8 2.5 2.5 2.5 2.5 2.6 2.5 2.8 2.5	1.6349 1.2608 1.5190 1.3807 1.2845 1.1225 1.2560 1.1080 1.2533 1.6198	2400 × 2600 2400 × 2900 2400 × 2900 2400 × 2900 2400 × 2900 2400 × 2900 2400 × 2900 2400 × 2900
2015Jan09 2015Jan10	132.031 133.292	9.2 0.2	83, 82, 83 4, 3, 4	30, 15, 12 30, 15, 12	2.8 3.5		$2400 \times 2900 \\ 2400 \times 2900$

2006 and Ofir et al. 2010. The roughly de-correlated differential magnitude of one star is given by

$$x_{ij} = m_{ij} - \hat{m}_j - \hat{z}_i \tag{1}$$

where m_{ij} is a two-dimensional array of instrumental magnitudes, i denotes a single CCD frame within the entire seasons data, j labels an individual star. \hat{m}_j is the mean instrumental magnitude for each star, and \hat{z}_i is the zero-point correction for each frame (Cameron et al. 2006).

In order to search for variables in the observed field, we examined visually all three-band light curves of our collection obtained by above process. The light curves which show significant simultaneous variations and relatively large Root Mean Square (RMS) in all filters are considered as variable stars. Then, we checked all images again to ensure that the possible variables were not located at the frame's edge nor contaminated from bright stars. The RMS vs magnitude diagram of all stars in the R band is shown in Fig. 3.

110 constant stars with photometry precisions better than 0.03 mag in the R-band were selected to do the magnitude calibration. It can produce comparison stars through the star brightness with random scattered in the time series. We excluded the stars near to the CCD edges or have been contaminated by other stars or bad pixels. The instrumental magnitudes b, v, r were then converted to the standard system by the least-square fit to straight lines, whereas the standard magnitudes B, V, and R were obtained through a cross match with data of the Naval Observatory Merged Astrometric Dataset (NOMAD1) (Zacharias et al. 2005). The calibration formulas for NGC 1582 are:

$$V - v = 0.19(\pm 0.08)(v - b) + 0.42(\pm 0.02)$$
(2)

$$B - b = 0.47(\pm 0.11)(v - b) + 1.16(\pm 0.03) \tag{3}$$

$$R - r = -0.18(\pm 0.11)(v - r) + 0.64(\pm 0.04) \tag{4}$$

4 RESULTS AND DICUSSION

4.1 Light curves and observed variable stars

A total of 19 variable stars, labeled V1, V2, ..., V19 in this paper, and three candidates C1, C2, C3, have been detected through the process described in Section 3. Out of these 12 are new detections. The location of these 22 stars in the field of the cluster is shown in Fig. 1.

Fig. 3 displays the RMS of detected stars in the field of the cluster and the 22 variables and candidates are indicated with red open circles (19 variables) and green open boxes (3 candidates).

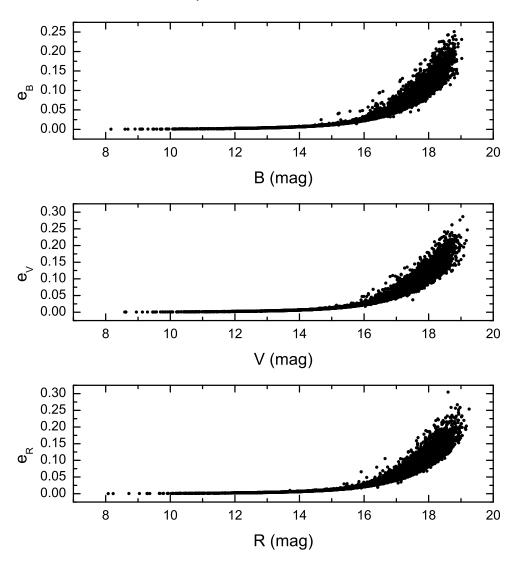


Fig. 2 Photometric errors of B, V, and R bands of the observations.

V1 is listed as a variable star in the GCVS named as NSV 1620, and V2 is listed in the VSX database named as VSX J043245.8+434930. After comparing to the catalog of Yang et al. (2013), five variables, labeled as V3, V4, V5, V6, V7 in this paper, were originally discovered by Yang et al. (2013) and labeled as V1, V2, V4, V5, and V6 in their paper, are confirmed in our observations. The light curves of V3 of Yang et al. (2013) (V3y for distinction thereafter) and NSV 1633 obtained in this work are shown in Fig. 4. The upper panels show the light curves of V3y and lower panels that of NSV 1633. These light curves do not present variations above 0.07 and 0.05 mag levels respectively, therefore we do not confirm their variable nature. Thus, the 12 variables v8, · · · , V19 are all new discoveries as it is the detection of the three candidates C1, C2 and C3.

The light curves of the 22 objects are shown in Fig. 5. The probable types of variable stars can be specified roughly considering the features of their light curves (Samus et al. 2005; Sterken et al. 2005). As shown in Table 3, We identify 5 eclipsing binary systems, including 2 Algol (Beta Persei)-type eclipsing systems (marked as "EA") and 3 W Ursae Majoris-type eclipsing systems (marked as "EW"

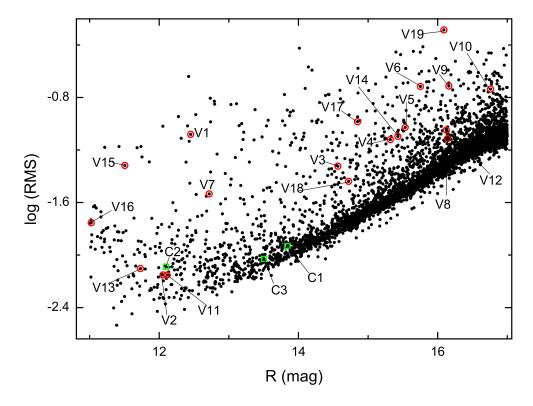


Fig. 3 The RMS - magnitude diagram of all light curves obtained in R band. The red open circles indicate the 19 variable stars detected in this work, while the green boxes indicate the 3 variable candidates.

). The periods of the eclipsing systems are extracted by the PDM program of IRAF-ASTUTIL, which is based on the phase dispersion minimization algorithm (Stellingwerf 1978). The folded light curves of the 5 eclipsing binary systems are presented in Fig. 6, and the parameters of them are given in Table 3.

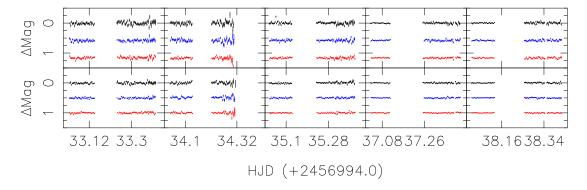


Fig. 4 Light curves of V3y (upper panels) and NSV 1633 (lower panels) after differential photometry with compare stars in NGC 1582 in the B (black curves), V (blue curves) and R (red curves) filters observed by Nanshan 1 m telescope in the best 5 observation nights.

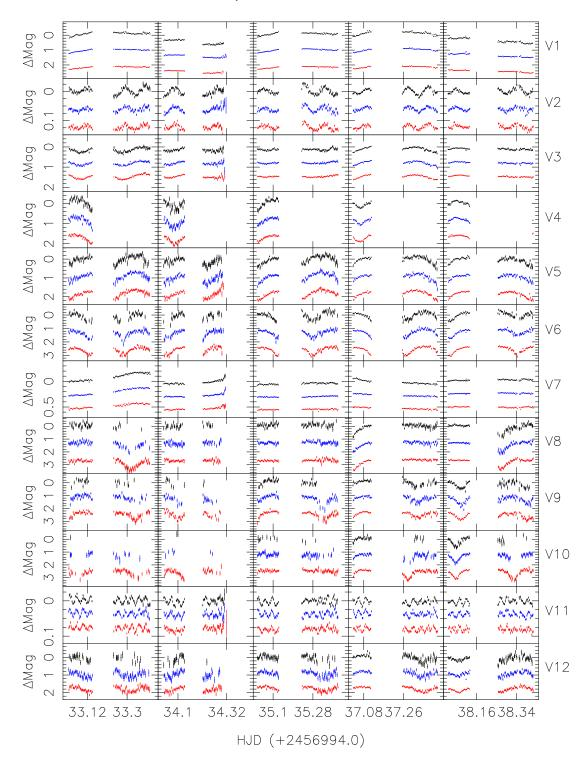
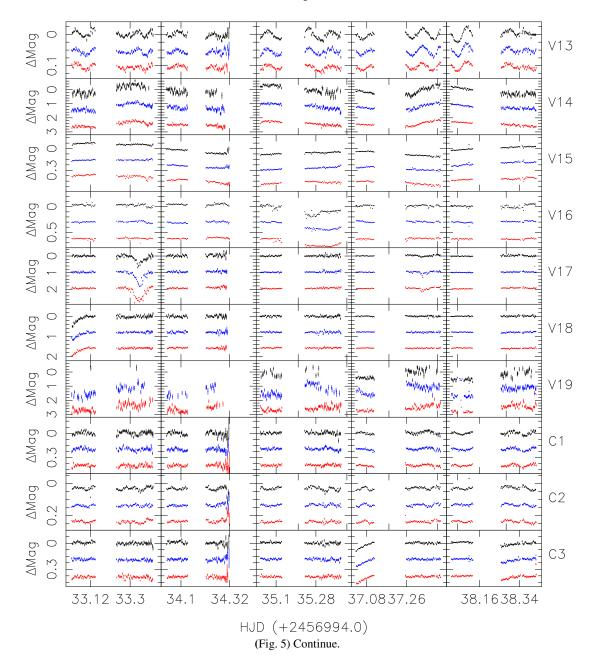


Fig. 5 Light curves of variable stars and variable candidates after differential photometry with compare stars in NGC 1582 in the B (black curves), V (blue curves) and R (red curves) filters observed by Nanshan 1m telescope in the best 5 observation nights.



6 variable stars, which are listed in Table 4, show typical characters of pulsating. In order to estimate the periods of these 6 pulsating variables, the phase-match technique and frequency analysis are used. The frequency analysis was performed by PERIOD04 (Lenz and Breger 2005), and the light curves are fitted by

$$m = m_0 - \sum A_i - \sin(2\pi(f_i t + \phi_i)) \tag{5}$$

The folded light curves of these pulsating variable stars are shown in Fig. 7. V2 is marked "DSCT" in Table 4 for it is identified as a δ Scuti star in the VSX database. Considering the the shape of their light curves and the length of the detected period together with the amplitude, V3, V12 and V13 probably belong to the δ Scuti class, while V3 and V12 are possible High Amplitude Delta Scuti stars (HADS).

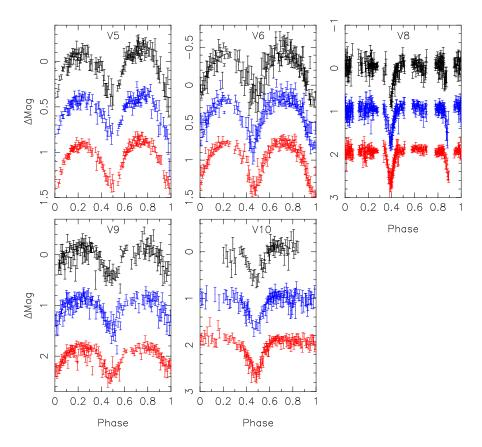


Fig. 6 Phased light curves of 5 eclipsing binary systems in the B (black curves), V (blue curves) and R (red curves) bands.

Table 3 Parameters of the eclipsing binary systems in the observed field.

ID	RA (2000)	DEC (2000)	$\begin{array}{c} \text{Magnitude NOMAD1} \\ (B~,~V~,~R) \end{array}$		P (days)	Type	CM ¹	Ref ²
V6 V8 V9	04:33:37.291 04:33:19.440 04:31:10.344	+43:31:55.81 +44:10:16.39 +43:45:18.47	16.927, 16.162, 16.086 17.203, 16.410, 16.319 17.605, 16.797, 16.677 17.830, 16.961, 16.848 18.537, 17.611, 17.352	0.82 1.00 0.82	0.3067 1.2368 0.3067	EW EA EW	F	V4* V5*

¹ Cluster membership: 'pm' - probable member, 'nm' - non-member.

V11 is possible a δ Scuti star or a GW Vir star. The light curves of V14 agrees well with the RR Lyrae RRab, and is marked as "RR Lyrae" in Table 4.

By adopting E(B-V)=0.35 mag (Baume et al. 2003) and the absolute magnitude of RRab $M_V=0.575\pm0.082$ mag (Arellano Ferro et al. 2016), thus $(m-M)_0=14.5\pm0.09$, then the distance to V14 is estimated to be 7.9 ± 0.3 kpc. The quoted uncertainty is estimated through uncertainties of measured magnitudereddening and absolute magnitude. Since the distance of the cluster is 1.1 ± 0.1 kpc (Baume et al. 2003), we can confirm that V14 is a field RR Lyrae behind the cluster.

² Names given in the discovering paper of Yang et al. (2013).

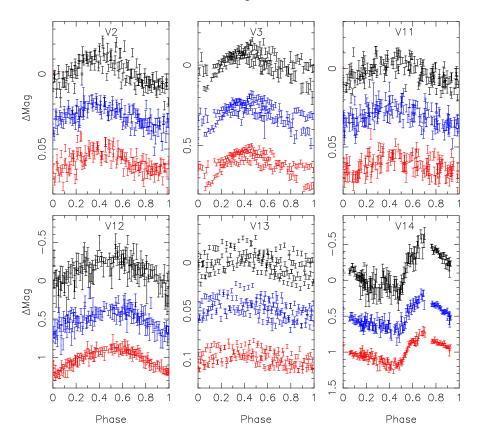


Fig. 7 Phased light curves of the 6 pulsating variable stars in the B (black curves), V (blue curves) and R (red curves) bands.

Table 4 Parameters of the pulsating variable stars in the observed field.

ID	RA (2000)	DEC (2000)	Magnitude NOMAD1 (B, V, R)		P (days)	Type	CM^1	Ref^2
			13.156, 12.570, 12.671			DSCT		$VSXJ043245.8 + 434930^{\sharp}$
			15.911, 15.158, 15.113				pm	$V1^{\star}$
			12.979, 12.525, 12.758				pm	
			17.719, 16.818, 16.723				nm	
			12.856, 12.253, 12.343 17.074, 16.160, 15.979			DD Lyron	nm	
V 14	04.33.39.930	T44.01.13.60	17.074, 10.100, 13.979	0.08	0.5656	KK Lyrae	11111	

¹ Cluster membership: 'pm' - probable member, 'nm' - non-member.

The variables presented in Table 5 are the stars whose types remain unconfirmed. Among these stars, V17 and V18 are likely Algol (Beta Persei)-type eclipsing systems (marked by "EA"), since each one shows one possible eclipse in their light curves. It might be possible that we have missed one or more eclipses while not observing. So, it is impossible for us to estimate a lower limit for the orbital period of the two variables and obtain their phased light curves. V16 is marked as "E" type since its light

² Name given in the discovering paper of Yang et al. (2013) (marked with \star) and name given by VSX database (marked with \sharp).

ID	RA (2000)	DEC (2000)	Magnitude NOMAD1 (B, V, R)	Amp (mag)	P (days)	Type	CM^1	Ref ²
V4 V7 V15 V16 V17 V18	04:33:25.531 04:31:28.481 04:32:58.877 04:31:52.121 04:31:48.859 04:33:43.932	+44:14:49.13 +43:49:59.88 +43:29:40.63 +43:55:18.80 +44:13:02.24 +44:12:54.22	14.597, 13.506, 13.165 16.756, 15.950, 15.872 13.871, 13.257, 13.329 12.984, 12.203, 12.123 11.698, 11.350, 11.687 16.178, 15.422, 15.398 16.049, 15.317, 15.290 17.782, 17.018, 17.019	0.60 0.22 0.20 0.24 1.16 0.52		E EA EA	nm nm nm nm	NSV1620 [‡] V2* V6*

Table 5 parameters of the type unconfirmed variable stars in the observed field.

curves are similar to that of an eclipsing system. The periods of V1, V7 and V15 can't be determined from the current work, because their periods are most likely longer than 2 days.

The first panel of Fig. 8 gives the phased light curves of V4, and shows that the shape of light curves of V4 is not very similar to a eclipsing binary system, since the different depths of two minima are not visible. The light curves remind the curve for a RRc, but the period is too short for a RR Lyrae star. Thus it could be a monoperiodic high amplitude δ Scuti star.

The variation of light curves of V19 is quite like a pulsating star, but we could not find a reliable period for it. Obviously, more data and a longer time-series observations are required for this star.

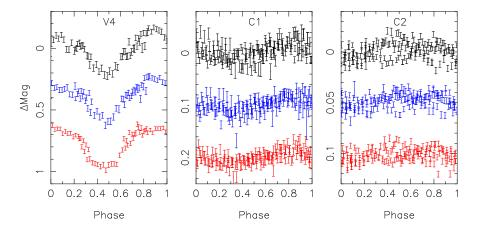


Fig. 8 Phased light curves for V4, C1, and C2 in the B (black curves), V (blue curves) and R (red curves) bands.

Three variable candidates detected in this work are listed in Table 6. As shown in Fig. 5, variations of C1, C2, and C3 are very marginal. The light curves of C1 and C2 are a bit like those of pulsating stars, but their phased light curves are not obvious (see Fig. 8). C3 is likely a variable star, since it shows a 0.1 mag increase near HJD 2457031.11 in its light curves (see the fourth panel of the bottom panels in Fig. 5). We have checked its images and position and found no evidence to indicate that it is affected by bad conditions. The signal-to-noise ratio of this variation is about 5.9, C3 is thereby classified as a variable candidate.

¹ Cluster membership: 'nm' - non-member.

² Names given in the discovering paper of Yang et al. (2013) (marked with \star) and name given by GCVS (marked with \sharp).

Table 6 Parameters of the variable candidates in the observed field.

ID	RA (2000)	DEC (2000)	Magnitude NOMAD1 (B, V, R)	Amp (mag)	P	CM ¹
C2	04:32:58.457	+43:28:15.92	14.989, 14.373, 14.450 13.212, 12.620, 12.716 14.551, 13.983, 14.118	0.04		nm nm nm

¹ Cluster membership: 'nm' - non-member.

In this work, the types of variable stars are simply identified according to their light curves appearance. Further multi-color photometry and spectroscopic observations are needed to confirm the exact nature of these stars.

4.2 Color-magnitude diagrams

We show the B-V versus V color-magnitude diagram (CMD) for NGC 1582 in Fig. 9. The variable stars and variable candidates with reliable photometry in all three bands are marked as solid triangles (red or orange) in this figure. The thick solid lines are the Padova theoretical isochrones (Bressan et al. 2012) with the cluster parameters (t = 300Myr, $V-M_V=11.4$, E(B-V)=0.35) from Baume et al. (2003). Since the metallicity of NGC 1582 is unknown, we plotted the isochrones with the given metallicities of 0.004 (the green line), 0.008 (the blue line) and 0.019 (the red line).

To discuss whether the variable stars and variable candidates belong to the cluster, we first marked in Fig. 1 the cluster's area with a magenta circle of radius 18.5' (this value is suggested by Lynga and Palous 1987) centered on the cluster center given by Dias et al. 2002. The objects outside the circle are considered as non-members (labeled as nm in Table 3, 4, 5, and 6). V14, a RR Lyrae star, locate right on the edge of the circle. However, it is a field star far behind the cluster (see Section 4.1). In Fig. 9, the variable stars inside the magenta circle of Fig. 1 (V2, V3, V5, V7, V9, V11, V13, V16, V19) are marked with red solid triangles, while the outsiders including V14 marked with orange.

The color-magnitude diagram of NGC 1582 (Fig. 9) is then be used to discuss the membership of the variable stars inside the magenta circle of Fig 1. Stars in the same open cluster have the same age, initial chemical composition, and distance to the Earth (Piskunov et al. 2006; Wang et al. 2015), the stars located in the center dense region of the main sequence within the 3σ width may therefore be considered as a member star (Yang et al. 2013).

Most of the stars in Fig. 9 are field stars, so the main sequence of NGC 1582 is hard to determine in Fig. 9 because the metallicity of the cluster is still unknown. As shown in Fig. 9, V3, V5, V9 and V11 fit pretty well within the region closed by the three Padova isochrones, which may indicate that they are probable cluster members of NGC 1582. We list them as probable member of the cluster and label as pm in Table 3 and Table 4. Although the remaining stars, V2, V7, V13, V16, and V19 are close to the Padova isochrones with (Z) of 0.04 and 0.19, the membership of them is hard to determine. Yang et al. (2013) argues that V3, V5, V7 (corresponding to V1, V4, and V6 in their paper) are not members of the cluster. However, our observations can not confirm their results. More detailed studies need to be taken in the future.

5 CONCLUSIONS

CCD time-series photometry in the B, V and R bands by using Nanshan 1m telescope were performed to study the variable stars in the open cluster NGC 1582 and its surrounding field. We have detected 22 variable stars in the field of the clusters, out of which 12 are new discoveries and 3 are classified as variable candidates.

Possible types of the variable stars are specified preliminarily using the appearance of their light curves. According to the features on their light curves of the 19 objects, 5 are eclipsing binary systems, and 6 are pulsating variable stars including one certain δ Scuti star listed in the VSX database

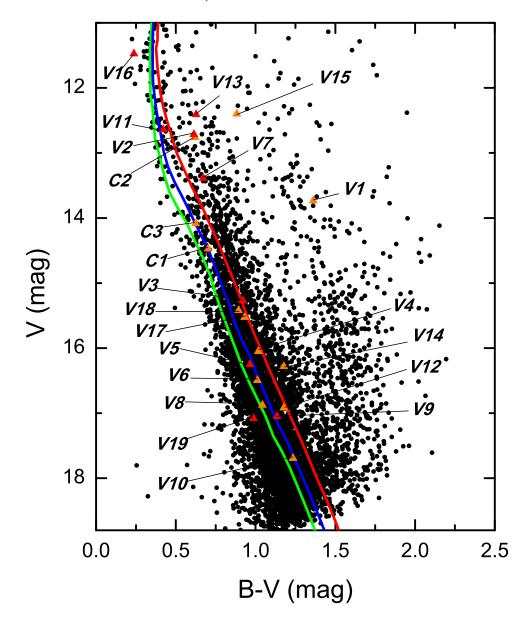


Fig. 9 Color-magnitude diagram of NGC 1582. The solid triangles indicate the 19 variables stars and 3 variable candidates, in which those inside the magenta circle of Fig.1 with red color, the others with orange. The solid lines represent the Padova theoretical isochrone with the cluster parameters (t = 300 Myr, $V - M_V = 11.4$, E(B - V) = 0.35, the metallicity Z values are 0.004 (the green line), 0.008 (the blue line) and 0.019 (the red line), respectively.).

and one newly-discovered RR Lyrae star. The type of the others remain unconfirmed, more time-series photometric and spectroscopic observations are necessary.

With a distance of about 8 kpc, the RR Lyrae star (V14) we conclude that it is a field star behind the cluster. 12 objects are distributed over 18.5' away from the cluster center, they are considered not the members of the cluster. Based on their locations in the color-magnitude diagram, 4 variable stars are

probable members of the cluster. The membership of the remaining 5 variables can not be determined in this work.

Acknowledgements The authors thank the referee for the very helpful comments. This work is supported by the National Natural Science Foundation of China under Grant No 11273051 and the program of the Light in China Western Region (LCWR, Grant Nos. XBBS201221 and 2015-XBQN-A-02). The CCD photometric data of NGC 1582 were obtained with the Nanshan 1 m telescope of Xinjiang Astronomical Observatory. We also acknowledge the use of the archive data from NOMAD1 and GCVS.

References

Arellano Ferro, A., Luna, A., Bramich, D. M., et al., 2016, Astrophysics and Space Science, 361(5): 1-27

Baume, G., Villanova, S., Carraro, G., 2003, A&A, 407, 527

Bertin, E., Arnouts, S., 1996, Astronomy and Astrophysics Supplement Series, 117(2), 393-404

Bressan, A., Marigo, P., Girardi, L., et al., 2012, Monthly Notices of the Royal Astronomical Society, 427, 127

Cameron, A. C., Pollacco, D., Street, R. A., et al., 2006, Monthly Notices of the Royal Astronomical Society, 373(2), 799-810

Carraro, G. 2002, A&A, 387(2):479-486

Dias, W. S., Alessi, B. S., Moitinho, A., et al., 2002, A&A, 389, 871

Friel, E.D., 1995, Annual Review of Astronomy and Astrophysics, 33, 381-414

Furgoni, R., 2011, http://www.aavso.org/vsx/index.php?view=detail.top&oid=276854

Hasan, P., Kilambi, G.C., Hasan, S.N., 2008, Astrophysics and Space Science, 313(4), 363-371.

Kharchenko, N.V., Piskunov, A.E., et al., 2005, A&A, 438, 1163-1173

Kharchenko, N.V., Piskunov, A.E., et al., 2013, A&A, 558, A53

Lenz, P., Breger, M. 2005, Communications in Asteroseismology, 146, 53-136

Lynga, G., Palous, J. 1987, A&A, 188, 35

Ofir, A., Alonso, R., Bonomo, A. S., Carone, L. 2010, Monthly Notices of the Royal Astronomical Society:Letters, 404(1), L99-L103

Piskunov, A.E., Kharchenko, N.V., et al., 2006, A&A, 445(2), 545-565

Richter, G.A., 1970, Mitteilungen ueber Veraend. Sterne, V. 5, No. 6, p. 99

Samus, N.N., Durlevich, O.V., Goranskij, V.P., Kazarovets, E.V., Kireeva, N.N., Pastukhova, E.N., Zharova, A.V., General Catalogue of Variable Stars (Samus+ 2007-2015), VizieR On-line Data Catalog: B/gcvs.

Sterken, C., Jaschek, C., 2005, Light curves of variable stars: a pictorial atlas. Cambridge University Press

Stellingwerf, R.F., 1978, The Astrophysical Journal, 224: 953-960

Tamuz, O., Mazeh, T., Zucker, S., 2005, Monthly Notices of the Royal Astronomical Society, 356(4), 1466-1470

Trumpler, R.J., 1930, Lick Observatory Bulletin, 14, 154-188

Wang, K., Deng, L., Zhang, X., Xin, Y. 2015, The Astronomical Journal, 150(5), 161

Yang, Y., Fu, J-N., Chen, X-D., Yu, M., Zhang, Y-P., 2013, New Astronomy, 23, 67

Zacharias, N., Monet, D. G., Levine, S. E., et al., 2005, VizieR Online Data Catalog, 1297(0).