# New observational constraints on f(T) gravity from cosmic chronometers

# Rafael C. Nunes<sup>a</sup> Supriya Pan<sup>b</sup> Emmanuel N. Saridakis<sup>c,d,e</sup>

- <sup>a</sup>Departamento de Física, Universidade Federal de Juiz de Fora, 36036-330, Juiz de Fora, MG, Brazil
- <sup>b</sup>Department of Physical Sciences, Indian Institute of Science Education and Research Kolkata, Mohanpur – 741246, West Bengal, India
- <sup>c</sup>Instituto de Física, Pontificia Universidad de Católica de Valparaíso, Casilla 4950, Valparaíso, Chile
- <sup>d</sup>CASPER, Physics Department, Baylor University, Waco, TX 76798-7310, USA
- <sup>e</sup> Physics Division, National Technical University of Athens, 15780 Zografou Campus, Athens, Greece

*E-mail:* nunes@ecm.ub.edu, span@iiserkol.ac.in, Emmanuel\_Saridakis@baylor.edu

ABSTRACT: We use the local value of the Hubble constant recently measured with 2.4% precision, as well as the latest compilation of cosmic chronometers data, together with standard probes such as Supernovae Type Ia and Baryon Acoustic Oscillation distance measurements, in order to impose constraints on the viable and most used f(T) gravity models, where T is the torsion scalar in teleparallel gravity. In particular, we consider three f(T) models with two parameters, out of which one is independent, and we quantify their deviation from  $\Lambda$ CDM cosmology through a sole parameter. Our analysis reveals that for one of the models a small but non-zero deviation from  $\Lambda$ CDM cosmology is slightly favored, while for the other models the best fit is very close to  $\Lambda$ CDM scenario. Clearly, f(T) gravity is consistent with observations, and it can serve as a candidate for modified gravity.

KEYWORDS: Modified gravity, f(T) gravity, Dark energy, Observational constraints, Cosmic chronometers

# Contents

...

| T        | Introduction                                                      | 1  |
|----------|-------------------------------------------------------------------|----|
| <b>2</b> | f(T) gravity and cosmology                                        | 2  |
|          | 2.1 $f(T)$ gravity                                                | 2  |
|          | 2.2 $f(T)$ cosmology                                              | 3  |
|          | 2.3 Specific viable $f(T)$ models                                 | 5  |
| 3        | Current Observational Data                                        | 6  |
|          | 3.1 Cosmic chronometer data set and $H_0$                         | 6  |
|          | 3.2 Type Ia Supernovae                                            | 7  |
|          | 3.3 Baryon Acoustic oscillation                                   | 7  |
| 4        | Observational Constraints                                         | 8  |
|          | 4.1 $f_1$ CDM model: $f(T) = \alpha(-T)^b$                        | 8  |
|          | 4.2 $f_2$ CDM model: $f(T) = \alpha T_0 (1 - e^{-p\sqrt{T/T_0}})$ | 11 |
|          | 4.3 $f_3$ CDM model: $f(T) = \alpha T_0 (1 - e^{-pT/T_0})$        | 14 |
| <b>5</b> | Conclusions                                                       | 14 |

# 1 Introduction

According to a large amount of observational data the universe is currently exhibiting an accelerating expansion, while according to theoretical arguments and observational indications at early times the universe should had also experienced a phase of accelerated expansion called inflation. There are two main directions that one could follow in order to provide a description. The first is to remain in the framework of general relativity and introduce new, exotic components in the universe content, such as the inflaton field(s) [1, 2] and the dark energy sector [3–5]. The second way is to construct gravitational modifications in such a way that the additional gravitational degree(s) of freedom could drive the accelerating expansion [6].

Concerning modified gravity, the large majority of works start from the standard gravitational description, i.e. from its curvature formulation, and extend the Einstein-Hilbert action, as for instance in the F(R) gravity [7, 8], in Gauss-Bonnet and f(G) gravity [9, 10], in Lovelock gravity [11, 12], in Hořava-Lifshitz gravity [13], in massive gravity [14] etc. However, one can equally well construct gravitational modifications starting from the torsionbased formulation, and specifically from the Teleparallel Equivalent of General Relativity (TEGR) [15–20]. Since in this theory the Lagrangian is the torsion scalar T, the simplest modification is the f(T) gravity [21, 22] (see [23] for a review), a theory that is different from f(R) gravity despite the fact that TEGR is completely equivalent with general relativity at the level of equations. That is why f(T) gravity and its cosmological applications have gained a lot of interest in the literature, both for early-time [24–28] and late-time [29–66] descriptions. Finally, one can construct various extensions of f(T) gravity and investigate their interesting cosmological implications [67–83].

A crucial question in every modified gravity that incorporates an unknown function, is what are the forms of this function and moreover what are the values of the involved parameters. As long as one excludes forms and parameter regions that lead to contradictions or theoretical disadvantages, the main tool he has in order to further constrain the remaining classes is to use observational data. In the case of f(T) gravity this has been done using cosmological observations from Supernovae type Ia, cosmic microwave background and baryonic acoustic oscillations [84–87] or solar system data [88–90].

In this work we are interested in providing updated constraints on various f(T) gravity models, using the very recently released data [91]. In particular, we use the latest astronomical data sets: (1)- Hubble parameter measurements from the differential evolution of cosmic chronometers (CC) + the latest released local value of the Hubble parameter  $(H_0)$ at 2.4% precision; (2)- Type Ia Supernovae sample from Union 2.1 compilation containing 580 data points, and finally (3)- six baryon acoustic oscillation data. The joint analysis of the above data sets provides new constraints on f(T) models. The manuscript is organized as follows: In Section 2 we briefly review f(T) gravity and cosmology, focusing on the three viable and thus most-used models. In Section 3 we present the latest data sets for our analysis, whereas in Section 4 we use them in order to extract constraints on various quantities. Finally, in Section 5 we summarize our results.

#### 2 f(T) gravity and cosmology

In this section we briefly review f(T) gravity and we apply it in a cosmological framework. Then we examine three specific f(T) models, which are the viable ones amongst the variety of f(T) scenarios, since they pass the basic observational tests.

## **2.1** f(T) gravity

In f(T) gravity, and similarly to all torsional formulations, we use the vierbein fields  $e_A^{\mu}$ , which form an orthonormal base on the tangent space at each manifold point  $x^{\mu}$ . The metric then reads as  $g_{\mu\nu} = \eta_{AB} e_{\mu}^{A} e_{\nu}^{B}$  (in this manuscript greek indices and Latin indices span respectively the coordinate and tangent spaces). Moreover, instead of the torsionless Levi-Civita connection we use the curvatureless Weitzenböck one  $\overset{\mathbf{w}^{\lambda}}{\Gamma_{\nu\mu}} \equiv e_A^{\lambda} \partial_{\mu} e_{\nu}^{A}$  [19], and hence the gravitational field is described by the torsion tensor

$$T^{\rho}_{\mu\nu} \equiv e^{\rho}_A \left( \partial_{\mu} e^A_{\nu} - \partial_{\nu} e^A_{\mu} \right).$$
(2.1)

The Lagrangian of teleparallel equivalent of general relativity, i.e. the torsion scalar T, is constructed by contractions of the torsion tensor as [19]

$$T \equiv \frac{1}{4} T^{\rho\mu\nu} T_{\rho\mu\nu} + \frac{1}{2} T^{\rho\mu\nu} T_{\nu\mu\rho} - T_{\rho\mu}{}^{\rho} T^{\nu\mu}{}_{\nu}.$$
 (2.2)

Inspired by the f(R) extensions of general relativity we can extend T to a function T+f(T), constructing the action of f(T) gravity [21, 22]:

$$S = \frac{1}{16\pi G} \int d^4 x e \left[ T + f(T) \right], \qquad (2.3)$$

with  $e = \det(e^A_\mu) = \sqrt{-g}$  and G the gravitational constant (we have imposed units where the light speed is equal to 1). Note that TEGR and thus general relativity is restored when f(T) = 0, whereas for f(T) = const., we recover general relativity with a cosmological constant.

# **2.2** f(T) cosmology

Let us apply f(T) gravity in a cosmological framework. Firstly, we need to incorporate the matter and the radiation sectors, and thus the total action is written as

$$S_{tot} = \frac{1}{16\pi G} \int d^4 x e \left[T + f(T)\right] + S_m + S_r, \qquad (2.4)$$

with the matter and radiation Lagrangians assumed to correspond to perfect fluids with energy densities  $\rho_m$ ,  $\rho_r$  and pressures  $P_m$ ,  $P_r$  respectively.

Variation of the action (2.4) with respect to the vierbeins provides the field equations as

$$e^{-1}\partial_{\mu}(ee^{\rho}_{A}S_{\rho}^{\mu\nu})[1+f_{T}] + e^{\rho}_{A}S_{\rho}^{\mu\nu}\partial_{\mu}(T)f_{TT} - [1+f_{T}]e^{\lambda}_{A}T^{\rho}_{\ \mu\lambda}S_{\rho}^{\ \nu\mu} + \frac{1}{4}e^{\nu}_{A}[T+f(T)]$$
  
$$= 4\pi Ge^{\rho}_{A}\left[\mathcal{T}^{(m)}_{\ \rho}{}^{\nu} + \mathcal{T}^{(r)}_{\ \rho}{}^{\nu}\right], \qquad (2.5)$$

with  $f_T = \partial f / \partial T$ ,  $f_{TT} = \partial^2 f / \partial T^2$ , and where  $\mathcal{T}^{(m)}{}_{\rho}{}^{\nu}$  and  $\mathcal{T}^{(r)}{}_{\rho}{}^{\nu}$  are the matter and radiation energy-momentum tensors respectively.

As a next step we focus on homogeneous and isotropic geometry, considering the usual choice for the vierbiens, namely

$$e^A_\mu = \operatorname{diag}(1, a, a, a), \tag{2.6}$$

which corresponds to a flat Friedmann-Robertson-Walker (FRW) background metric of the form

$$ds^{2} = dt^{2} - a^{2}(t)\,\delta_{ij}dx^{i}dx^{j},\qquad(2.7)$$

where a(t) is the scale factor.

Inserting the vierbein (2.6) into the field equations (2.5) we acquire the Friedmann equations as

$$H^{2} = \frac{8\pi G}{3}(\rho_{m} + \rho_{r}) - \frac{f}{6} + \frac{Tf_{T}}{3}$$
(2.8)

$$\dot{H} = -\frac{4\pi G(\rho_m + P_m + \rho_r + P_r)}{1 + f_T + 2T f_{TT}},$$
(2.9)

with  $H \equiv \dot{a}/a$  the Hubble parameter, and where we use dots to denote derivatives with respect to t. In the above relations we have used that

$$T = -6H^2,$$
 (2.10)

which arises straightforwardly for a FRW universe through (2.2).

Observing the form of the first Friedmann equation (2.8) we deduce that in f(T) cosmology we acquire an effective dark energy sector of gravitational origin. In particular, we can define the effective dark energy density and pressure as [23]:

$$\rho_{DE} \equiv \frac{3}{8\pi G} \left[ -\frac{f}{6} + \frac{Tf_T}{3} \right], \qquad (2.11)$$

$$P_{DE} \equiv \frac{1}{16\pi G} \left[ \frac{f - f_T T + 2T^2 f_{TT}}{1 + f_T + 2T f_{TT}} \right], \qquad (2.12)$$

and thus its effective equation-of-state parameter writes as

$$w = -\frac{f/T - f_T + 2Tf_{TT}}{\left[1 + f_T + 2Tf_{TT}\right]\left[f/T - 2f_T\right]}.$$
(2.13)

Note that  $\rho_{DE}$  and  $P_{DE}$  defined in (2.11), (2.12) obey the usual evolution equation

$$\dot{\rho}_{DE} + 3H(\rho_{DE} + P_{DE}) = 0. \tag{2.14}$$

Finally, the equations close considering the standard matter evolution equation

$$\dot{\rho}_m + 3H(\rho_m + P_m) = 0. \tag{2.15}$$

In this work we are interested in confronting the above Friedmann equations with observations. Hence, we firstly define [85]

$$E^{2}(z) \equiv \frac{H^{2}(z)}{H_{0}^{2}} = \frac{T(z)}{T_{0}},$$
(2.16)

with  $T_0 \equiv -6H_0^2$  (in the following we use the subscript "0" to denote the current value of a quantity). Furthermore, we use the redshift  $z = \frac{a_0}{a} - 1$  as the independent variable, and for implicitly we set  $a_0 = 1$ . Therefore, using additionally that  $\rho_m = \rho_{m0}(1+z)^3$ ,  $\rho_r = \rho_{r0}(1+z)^4$ , we re-write the first Friedmann equation (2.8) as [85]

$$E^{2}(z,\mathbf{r}) = \Omega_{m0}(1+z)^{3} + \Omega_{r0}(1+z)^{4} + \Omega_{F0}y(z,\mathbf{r})$$
(2.17)

where

$$\Omega_{F0} = 1 - \Omega_{m0} - \Omega_{r0} , \qquad (2.18)$$

with  $\Omega_{i0} = \frac{8\pi G \rho_{i0}}{3H_0^2}$  the corresponding density parameter at present. In this case the effect of the f(T) modification is encoded in the function  $y(z, \mathbf{r})$  (normalized to unity at present time), which depends on  $\Omega_{m0}, \Omega_{r0}$ , and on the f(T)-form parameters  $r_1, r_2, ...,$  namely [85]:

$$y(z, \mathbf{r}) = \frac{1}{T_0 \Omega_{F0}} \left[ f - 2T f_T \right].$$
(2.19)

We mention that due to (2.10) the additional term (2.19) in the effective Friedman equation (2.17) is a function of the Hubble parameter only.

#### **2.3** Specific viable f(T) models

In this subsection we review three specific f(T) models, which are the viable ones amongst the variety of f(T) scenarios with two parameters out of which one is independent, since they pass the basic observational tests [85]. For each of them we calculate the function  $y(z, \mathbf{r})$  through (2.19) and we quantify the deviation of  $y(z, \mathbf{r})$  from its (constant)  $\Lambda$ CDM value introducing a distortion parameter b.

1. The power-law model of Bengochea and Ferraro (hereafter  $f_1$ CDM) [21] is characterized by the form

$$f(T) = \alpha(-T)^b, \tag{2.20}$$

where  $\alpha$  and b are the two model parameters. Inserting this f(T) form into Friedmann equation (2.8) at present, we acquire

$$\alpha = (6H_0^2)^{1-b} \frac{\Omega_{F0}}{2b-1}, \qquad (2.21)$$

and moreover (2.19) gives

$$y(z,b) = E^{2b}(z,b)$$
. (2.22)

Clearly, for b = 0 the present scenario reduces to  $\Lambda$ CDM cosmology, namely  $T + f(T) = T - 2\Lambda$  (with  $\Lambda = 3\Omega_{F0}H_0^2$ ,  $\Omega_{F0} = \Omega_{\Lambda 0}$ ). Finally, we mention that we need b < 1 in order to obtain an accelerating expansion.

2. The Linder model (hereafter  $f_2$ CDM) [22] arises from

$$f(T) = \alpha T_0 (1 - e^{-p\sqrt{T/T_0}}), \qquad (2.23)$$

with  $\alpha$  and p the two model parameters. In this case (2.8) gives that

$$\alpha = \frac{\Omega_{F0}}{1 - (1 + p)e^{-p}} , \qquad (2.24)$$

while from (2.19) we obtain

$$y(z,p) = \frac{1 - (1 + pE)e^{-pE}}{1 - (1 + p)e^{-p}}.$$
(2.25)

As we can see, for  $p \to +\infty$  the present scenario reduces to  $\Lambda$ CDM cosmology. Hence, for convenience we could replace p = 1/b, and thus (2.25) becomes

$$y(z,b) = \frac{1 - (1 + \frac{E}{b})e^{-E/b}}{1 - (1 + \frac{1}{b})e^{-1/b}},$$
(2.26)

which indeed tends to unity for  $b \to 0^+$ .

3. Motivated by exponential f(R) gravity [92], Bamba et. al. introduced the following f(T) model (hereafter  $f_3$ CDM) [36]:

$$f(T) = \alpha T_0 (1 - e^{-pT/T_0}), \qquad (2.27)$$

with  $\alpha$  and p the two model parameters. In this case we acquire

$$\alpha = \frac{\Omega_{F0}}{1 - (1 + 2p)e^{-p}} , \qquad (2.28)$$

$$y(z,p) = \frac{1 - (1 + 2pE^2)e^{-pE^2}}{1 - (1 + 2p)e^{-p}}.$$
(2.29)

Similarly to the previous case, we can re-write the present model using p = 1/b, resulting to

$$y(z,b) = \frac{1 - (1 + \frac{2E^2}{b})e^{-E^2/b}}{1 - (1 + \frac{2}{b})e^{-1/b}}.$$
(2.30)

Hence, we can immediately see that  $f_3$ CDM model tends to  $\Lambda$ CDM cosmology for  $p \to +\infty$ , or equivalently for  $b \to 0^+$ .

The above three f(T) forms are the ones that have been used in the literature of f(T) cosmology, possessing up to two parameters, out of which one is independent, which have been found to be viable, i.e. they pass the basic observational tests. There are two more models with two parameters used in the literature, namely the Bamba et al. logarithmic model [36], with  $f(T) = \alpha T_0 \sqrt{\frac{T}{qT_0}} \ln \left(\frac{qT_0}{T}\right)$ , and the hyperbolic-tangent model [93], with  $f(T) = \alpha (-T)^n \tanh \left(\frac{T_0}{T}\right)$ , however since these two models do not possess  $\Lambda$ CDM cosmology as a limiting case and they are in tension with observational data [85], we do not consider them in this work. Finally, note that in principle one could construct f(T) models with more than two parameters, for instance combining the above simple scenarios, however the appearance of many free parameters would be a significant disadvantage.

#### 3 Current Observational Data

In this work we desire to constrain f(T) gravity using observational data obtained by probes which map the expansion history of the late-time universe (and in particular lying in the redshift region z < 2.36). Our analysis is based on the Hubble parameter measurements acquired from the cosmic chronometers (CC) technique. On top of that, we consider the usual observations of Supernovae Type Ia (SNeIa), local Hubble parameter  $H_0$ , and Baryon Acoustic Oscillation (BAO). In the following subsections, we present the different data sets used in our analysis [94].

#### **3.1** Cosmic chronometer data set and $H_0$

The cosmic chronometers (CC) approach to measure H(z) uses relative ages of the most massive and passively evolving galaxies in order to measure dz/dt, from which one obtains H(z) [95]. The latest implementation has been described in [96] in detail, along with the examination of possible sources of uncertainty. In this work we consider the compilation of Hubble parameter measurements given in [96, 97], which contains the latest updated list of H(z) measurements [96–100] obtained through the cosmic chronometers approach, constituting of 30 measurements covering the redshift range 0 < z < 2. This sample spans around 10 Gyr of cosmic time. Additionally, in our analysis we include also the new local value of  $H_0$  measured with a 2.4 % determination by [91], namely  $H_0 = 73.02 \pm 1.79$ km/s/Mpc. These data sets have been recently used to impose constraints on dynamical dark energy [101] and coupled dark energy [94] scenarios.

#### 3.2 Type Ia Supernovae

Type Ia Supernovae (SNeIa) are widely used in order to provide constraints on dark energy sector, since they serve as "standard candles" and thus can offer us a way to measure cosmic distances. In this work we use the Union 2.1 compilation [102], which contains 580 SNeIa data in the redshift range  $0.015 \le z \le 1.41$ . The details of the fitting procedure can be found in [94].

#### 3.3 Baryon Acoustic oscillation

Baryon acoustic oscillations (BAO) arise from pressure waves at the recombination epoch, generated by cosmological perturbations in the primeval baryon-photon plasma, and they appear as distinct peaks in the large angular scales. Hence, they can be used as a significant cosmological probe for observational analyses. In this work, and similarly to [94], we use the following 6 BAO data in order to constrain the expansion history of a given cosmological model: the Main Galaxy Sample of Data Release 7 of Sloan Digital Sky Survey (SDSS-MGS) [103], the measurement from the Six Degree Field Galaxy Survey (6dF) [104], the LOWZ and CMASS galaxy samples of the Baryon Oscillation Spectroscopic Survey (namely BOSS-LOWZ and BOSS-CMASS) [105], and the distribution of the LymanForest in BOSS (BOSS-Ly) [106]. The above measurements and the corresponding effective redshift are summarized in Table 1.

| Survey              | z     | Parameter  | Measurement     | Reference |
|---------------------|-------|------------|-----------------|-----------|
| SDSS-MGS            | 0.10  | $D_V/r_s$  | $4.47\pm0.16$   | [103]     |
| $6\mathrm{dF}$      | 0.106 | $r_s/D_V$  | $0.327\pm0.015$ | [104]     |
| BOSS-LOWZ           | 0.32  | $D_V/r_s$  | $8.47 \pm 0.17$ | [105]     |
| BOSS-CMASS          | 0.57  | $D_V/r_s$  | $13.77\pm0.13$  | [105]     |
| BOSS- $Ly_{\alpha}$ | 2.36  | $c/(Hr_s)$ | $9.0\pm0.3$     | [106]     |
| BOSS- $Ly_{\alpha}$ | 2.36  | $D_A/r_s$  | $10.08\pm0.4$   | [106]     |

Table 1. The baryon acoustic oscillation (BAO) measurements used in this work.

#### 4 Observational Constraints

In this section we proceed to the main analysis of the present manuscript, and we use the above observational data in order to impose constraints on the various f(T) models of subsection 2.3. In order to perform the fitting procedure of the involved free parameters, we use the public code CLASS [107] along with the public Monte Carlo code Monte Python [108], while as our sampling method we choose the Metropolis Hastings algorithm. Additionally, for the statistical analysis we have considered the density parameters for baryons and radiation at present respectively as  $\Omega_{b0} = 0.05$ ,  $\Omega_{r0} = 10^{-5}$ , while we use the parameter  $\Omega_m$  to denote both baryons and cold dark matter, i.e.  $\Omega_m = \Omega_{cdm} + \Omega_b$ . In the following three subsections we perform the fittings for each model separately.

# **4.1** $f_1$ **CDM model:** $f(T) = \alpha(-T)^b$

For the case of  $f_1$ CDM model:  $f(T) = \alpha(-T)^b$  of (2.20), in Fig. 1 we depict the evolution of the densities for radiation, baryons, dark matter, and effective dark energy, between the redshift range  $z \in [0,10000]$ . As we can see, and as expected, the density evolutions are consistent with the thermal history of the universe, i.e. we obtain successively the radiation era, the matter era, and at recent times (the transition is around  $z \sim 0.70$ ) the onset of the dark-energy era and of cosmic acceleration.

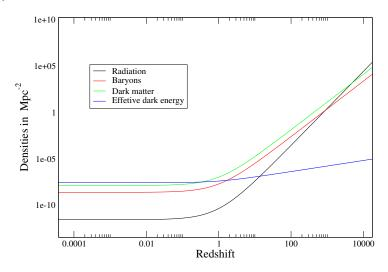
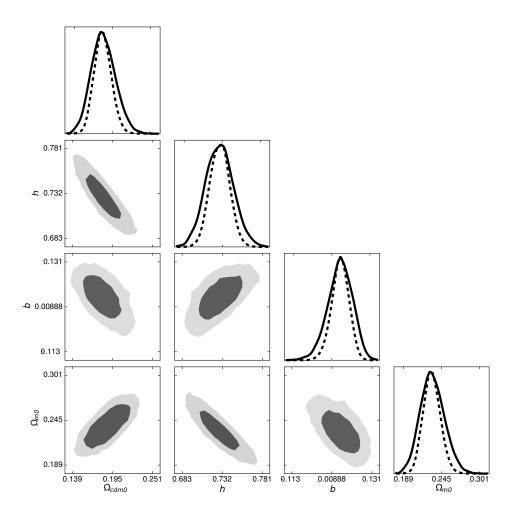


Figure 1. The evolution of various densities in units of  $Mpc^{-2}$ , multiplied by  $8\pi G/3$ , as a function of the redshift, for the  $f_1 CDM$  model:  $f(T) = \alpha(-T)^b$  of (2.20). We have considered b = 0.1, h = 0.68,  $\Omega_{b0} = 0.05$ ,  $\Omega_{cdm0} = 0.24$ ,  $\Omega_{r0} = 10^{-5}$ .

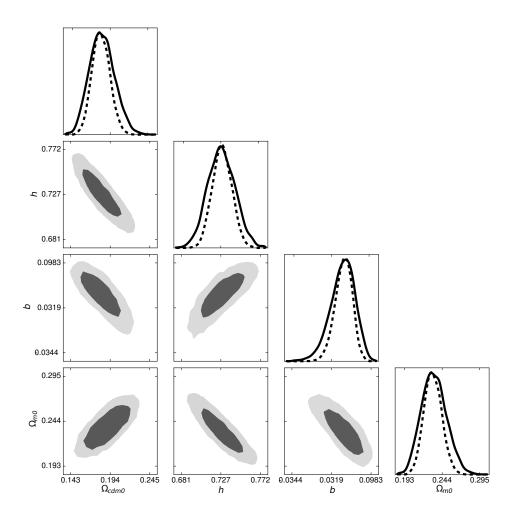
Let us now proceed to constrain the free parameter of the model using two different data sets, namely  $CC + H_0$  and the combination of all data sets  $CC + H_0 + \text{SNeIa} + \text{BAO}$ , following the procedure described in the previous section. In Figs. 2 and 3 we present the contour plots of various quantities for  $CC + H_0$  and  $CC + H_0 + \text{SNeIa} + \text{BAO}$ , respectively. Additionally, in Tables 2 and 3 we summarize the best fit values for the two data sets respectively.



**Figure 2.** 68.3% and 95.4% confidence-level contour plots for various quantities and for the free parameter b, for the  $f_1$  CDM model:  $f(T) = \alpha(-T)^b$  of (2.20), using only CC +  $H_0$  observational data. The parameter  $\Omega_m$  includes both baryons and cold dark matter, i.e.  $\Omega_m = \Omega_{cdm} + \Omega_b$ , and  $h = H_0/100 \text{ km/s/Mpc}$ . Additionally, we present the marginalized one-dimensional posterior distribution, where the dashed curve stands for the average likelihood distribution.

| Parameter       | best-fit | mean $\pm 1\sigma$                | 95% lower | 95% upper |
|-----------------|----------|-----------------------------------|-----------|-----------|
| $\Omega_{cdm0}$ | 0.1791   | $0.1812\substack{+0.016\\-0.019}$ | 0.1484    | 0.2152    |
| h               | 0.7303   | $0.7285\substack{+0.017\\-0.018}$ | 0.6946    | 0.7623    |
| b               | 0.03639  | $0.03329^{+0.043}_{-0.035}$       | -0.04738  | 0.1096    |
| $\Omega_{m0}$   | 0.2291   | $0.2312^{+0.016}_{-0.019}$        | 0.1984    | 0.2652    |

**Table 2.** Summary of the best fit values and main results for various quantities and for the free parameter b, for the  $f_1$ CDM model:  $f(T) = \alpha(-T)^b$  of (2.20), using  $CC + H_0$  observational data. The parameter  $\Omega_m$  includes both baryons and cold dark matter, i.e.  $\Omega_m = \Omega_{cdm} + \Omega_b$ , and  $h = H_0/100 \text{ km/s/Mpc}$ .



**Figure 3**. 68.3% and 95.4% confidence-level contour plots for various quantities and for the free parameter b, for the  $f_1$  CDM model:  $f(T) = \alpha(-T)^b$  of (2.20), using CC + H<sub>0</sub> + SNeIa + BAO observational data. The parameter  $\Omega_m$  includes both baryons and cold dark matter, i.e.  $\Omega_m = \Omega_{cdm} + \Omega_b$ , and  $h = H_0/100 \text{ km/s/Mpc}$ . Additionally, we present the marginalized one-dimensional posterior distribution, where the dashed curve stands for the average likelihood distribution.

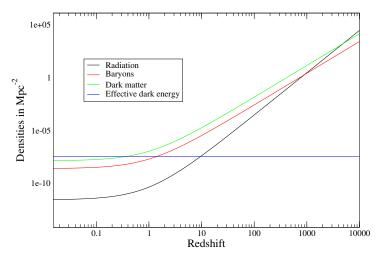
| Parameter       | best-fit | mean $\pm 1\sigma$                | 95% lower | 95% upper |
|-----------------|----------|-----------------------------------|-----------|-----------|
| $\Omega_{cdm0}$ | 0.1806   | $0.1835\substack{+0.016\\-0.019}$ | 0.1503    | 0.2179    |
| h               | 0.7292   | $0.7275_{-0.018}^{+0.017}$        | 0.6945    | 0.7616    |
| b               | 0.05536  | $0.05128^{+0.025}_{-0.019}$       | 0.00622   | 0.09329   |
| $\Omega_{m0}$   | 0.2306   | $0.2335\substack{+0.016\\-0.019}$ | 0.2003    | 0.2679    |

**Table 3.** Summary of the best fit values and main results for various quantities and for the free parameter b, for the  $f_1$ CDM model:  $f(T) = \alpha(-T)^b$  of (2.20), using  $CC + H_0 +$  SNeIa + BAO observational data. The parameter  $\Omega_m$  includes both baryons and cold dark matter, i.e.  $\Omega_m = \Omega_{cdm} + \Omega_b$ , and  $h = H_0/100 \text{ km/s/Mpc}$ .

As we can see, the parameter b which determines the deviation from the  $\Lambda$ CDM scenario is near zero, i.e. the f(T) model at hand constrained by the current data is found to be close to  $\Lambda$ CDM cosmology as expected. However, it is interesting to note that the b = 0 value is only marginally allowed, and hence the observations seem to slightly favor a small but not non-zero deviation from  $\Lambda$ CDM cosmology. This is one of the main results of the present work.

# **4.2** $f_2$ **CDM model:** $f(T) = \alpha T_0 (1 - e^{-p\sqrt{T/T_0}})$

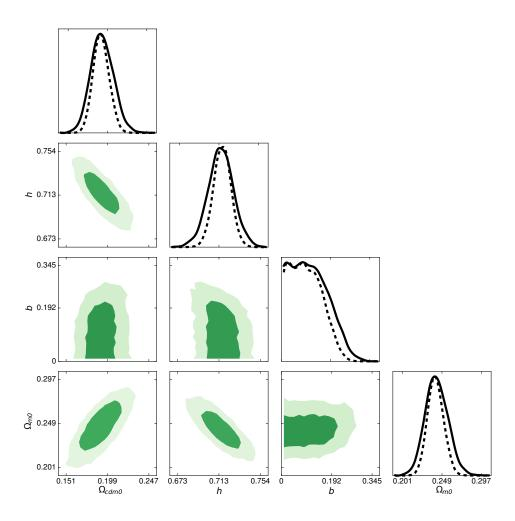
For the case of  $f_2$ CDM model:  $f(T) = \alpha T_0(1 - e^{-p\sqrt{T/T_0}})$  of (2.23), in Fig. 4 we depict the evolution of the various densities between the redshift range  $z \in [0,10000]$ . Similarly to the previous model, the density evolutions are consistent with the thermal history of the universe, i.e. we obtain successively the radiation era, the matter era, and at recent times (the transition is around  $z \sim 0.70$ ) the onset of the dark-energy era and of cosmic acceleration.



**Figure 4.** The evolution of various densities in units of  $Mpc^{-2}$ , multiplied by  $8\pi G/3$ , as a function of the redshift, for the  $f_2CDM$  model:  $f(T) = \alpha T_0(1 - e^{-p\sqrt{T/T_0}})$  of (2.23). We have considered b = 1/p = 0.1, h = 0.68,  $\Omega_{b0} = 0.05$ ,  $\Omega_{cdm0} = 0.24$ ,  $\Omega_{r0} = 10^{-5}$ .

Let us now proceed to constrain this model using two different data sets, namely  $CC + H_0$  and the combination of all data sets  $CC + H_0 + \text{SNeIa} + \text{BAO}$ . In Figs. 5 and 6 we depict the contour plots of various quantities for  $CC + H_0$  and  $CC + H_0 + \text{SNeIa} + \text{BAO}$ , respectively. Additionally, in Tables 4 and 5 we summarize the best fit values for the two data sets respectively.

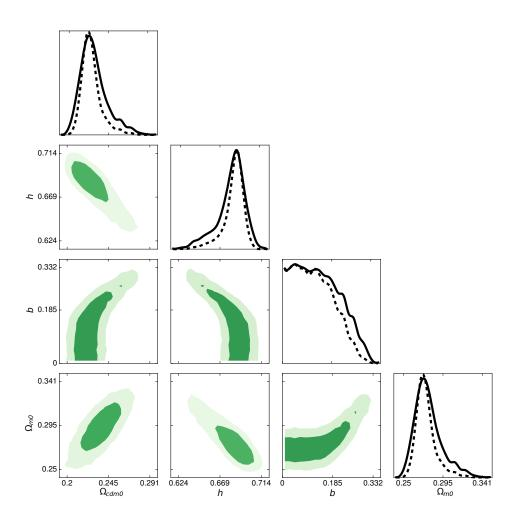
As we can see, the parameter b which determines the deviation from the  $\Lambda$ CDM scenario is near zero, i.e. the f(T) model at hand constrained by the current data is found to be close to  $\Lambda$ CDM cosmology as expected. However, contrary to the  $f_1$ CDM model of the previous subsection, and due to its different functional form, it is interesting to note that the b = 0 value is now inside the  $1\sigma$  region, and hence this model can observationally coincide with  $\Lambda$ CDM cosmology.



**Figure 5.** 68.3% and 95.4% confidence-level contour plots for various quantities and for the free parameter b, for the  $f_2 CDM$  model:  $f(T) = \alpha T_0(1 - e^{-p\sqrt{T/T_0}})$  of (2.23), using only  $CC + H_0$  observational data. The parameter  $\Omega_m$  includes both baryons and cold dark matter, i.e.  $\Omega_m = \Omega_{cdm} + \Omega_b$ , and  $h = H_0/100 \text{ km/s/Mpc}$ . Additionally, we present the marginalized one-dimensional posterior distribution, where the dashed curve stands for the average likelihood distribution.

| Parameter       | best-fit | mean<br>± $1\sigma$        | 95% lower  | 95% upper |
|-----------------|----------|----------------------------|------------|-----------|
| $\Omega_{cdm0}$ | 0.1906   | $0.1928^{+0.014}_{-0.015}$ | 0.1646     | 0.2216    |
| h               | 0.7179   | $0.7153^{+0.013}_{-0.013}$ | 0.6884     | 0.7429    |
| b               | 0.04334  | $0.1115_{-0.11}^{+0.035}$  | 1.68e - 05 | 0.2372    |
| $\Omega_{m0}$   | 0.2406   | $0.2428_{-0.015}^{+0.014}$ | 0.2146     | 0.2716    |

**Table 4.** Summary of the best fit values and main results for various quantities and for the free parameter b, for the  $f_2$ CDM model:  $f(T) = \alpha T_0(1 - e^{-p\sqrt{T/T_0}})$  of (2.23), using  $CC + H_0$  observational data. The parameter  $\Omega_m$  includes both baryons and cold dark matter, i.e.  $\Omega_m = \Omega_{cdm} + \Omega_b$ , and  $h = H_0/100 \text{ km/s/Mpc}$ .



**Figure 6.** 68.3% and 95.4% confidence-level contour plots for various quantities and for the free parameter b, for the  $f_2$  CDM model:  $f(T) = \alpha T_0(1 - e^{-p\sqrt{T/T_0}})$  of (2.23), using CC +  $H_0$  + SNeIa + BAO observational data. The parameter  $\Omega_m$  includes both baryons and cold dark matter, i.e.  $\Omega_m = \Omega_{cdm} + \Omega_b$ , and  $h = H_0/100 \text{ km/s/Mpc}$ . Additionally, we present the marginalized one-dimensional posterior distribution, where the dashed curve stands for the average likelihood distribution.

| Parameter       | best-fit | mean<br>± $1\sigma$                | 95% lower   | 95% upper |
|-----------------|----------|------------------------------------|-------------|-----------|
| $\Omega_{cd0m}$ | 0.2198   | $0.2284^{+0.0097}_{-0.019}$        | 0.1996      | 0.2641    |
| h               | 0.6909   | $0.6819\substack{+0.019\\-0.0093}$ | 0.6435      | 0.7103    |
| b               | 0.04095  | $0.1325_{-0.13}^{+0.043}$          | 1.403e - 05 | 0.2785    |
| $\Omega_{m0}$   | 0.2698   | $0.2784_{-0.019}^{+0.0097}$        | 0.2496      | 0.3141    |

**Table 5.** Summary of the best fit values and main results for various quantities and for the free parameter *b*, for the  $f_2$ CDM model:  $f(T) = \alpha T_0(1 - e^{-p\sqrt{T/T_0}})$  of (2.23), using  $CC + H_0$ + SNeIa + BAO observational data. The parameter  $\Omega_m$  includes both baryons and cold dark matter, i.e.  $\Omega_m = \Omega_{cdm} + \Omega_b$ , and  $h = H_0/100 \text{ km/s/Mpc}$ .

# **4.3** $f_3$ **CDM model:** $f(T) = \alpha T_0 (1 - e^{-pT/T_0})$

For the case of  $f_3$ CDM model:  $f(T) = \alpha T_0(1 - e^{-pT/T_0})$  of (2.27), in Fig. 7 we depict the evolution of the various densities between the redshift range  $z \in [0,10000]$ . Similarly to the previous models, the density evolutions are consistent with the thermal history of the universe, i.e. we obtain successively the radiation era, the matter era, and at recent times (the transition is around  $z \sim 0.70$ ) the onset of the dark-energy era and of cosmic acceleration.

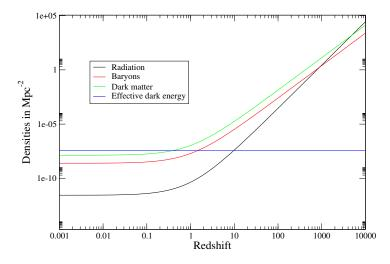


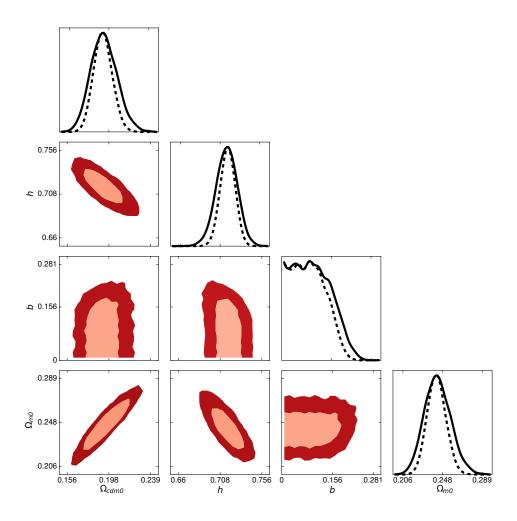
Figure 7. The evolution of various densities in units of  $Mpc^{-2}$ , multiplied by  $8\pi G/3$ , as a function of the redshift, for the  $f_3CDM$  model:  $f(T) = \alpha T_0(1 - e^{-pT/T_0})$  of (2.27). We have considered b = 1/p = 0.1, h = 0.68,  $\Omega_{b0} = 0.05$ ,  $\Omega_{cdm0} = 0.24$ ,  $\Omega_{r0} = 10^{-5}$ .

Let us now proceed to constrain this model using two different data sets, namely  $CC + H_0$  and the combination of all data sets  $CC + H_0 + \text{SNeIa} + \text{BAO}$ . In Figs. 8 and 9 we depict the contour plots of various quantities for  $CC + H_0$  and  $CC + H_0 + \text{SNeIa} + \text{BAO}$ , respectively. Additionally, in Tables 6 and 7 we summarize the best fit values for the two data sets respectively.

As we can see, the parameter b which determines the deviation from the  $\Lambda$ CDM scenario is near zero, i.e. the f(T) model at hand constrained by the current data is found to be close to  $\Lambda$ CDM cosmology as expected. However, similarly to  $f_2$ CDM model, and contrary to the  $f_1$ CDM model, it is interesting to note that the b = 0 value is now inside the  $1\sigma$  region, and hence this model can observationally coincide with  $\Lambda$ CDM cosmology. The similarities in the behavior of  $f_2$ CDM and  $f_3$ CDM models arise from their similar functional form, and as we can see in a cosmological context they are practically and statistically indistinguishable.

# 5 Conclusions

In the present work we have used the recently released cosmic chronometers data in order to impose constraints on the viable and most used f(T) gravity models. In particular, we considered three f(T) models with two parameters, out of which one is independent, that



**Figure 8.** 68.3% and 95.4% confidence-level contour plots for various quantities and for the free parameter b, for the  $f_3 CDM$ :  $f(T) = \alpha T_0(1 - e^{-pT/T_0})$  of (2.27), using only  $CC + H_0$  observational data. The parameter  $\Omega_m$  includes both baryons and cold dark matter, i.e.  $\Omega_m = \Omega_{cdm} + \Omega_b$ , and  $h = H_0/100 \text{ km/s/Mpc}$ . Additionally, we present the marginalized one-dimensional posterior distribution, where the dashed curve stands for the average likelihood distribution.

| Parameter       | best-fit | $mean \pm \sigma$          | 95% lower   | 95% upper |
|-----------------|----------|----------------------------|-------------|-----------|
| $\Omega_{cdm0}$ | 0.1902   | $0.1924_{-0.015}^{+0.013}$ | 0.1647      | 0.2209    |
| h               | 0.7184   | $0.7157^{+0.013}_{-0.013}$ | 0.689       | 0.7417    |
| b               | 0.04622  | $0.106^{+0.052}_{-0.09}$   | 1.228e - 05 | 0.2246    |
| $\Omega_{m0}$   | 0.2402   | $0.2424_{-0.015}^{+0.013}$ | 0.2147      | 0.2709    |

**Table 6.** Summary of the best fit values and main results for various quantities and for the free parameter b, for the  $f_3$ CDM:  $f(T) = \alpha T_0(1 - e^{-pT/T_0})$  of (2.27), using  $CC + H_0$  observational data. The parameter  $\Omega_m$  includes both baryons and cold dark matter, i.e.  $\Omega_m = \Omega_{cdm} + \Omega_b$ , and  $h = H_0/100 \text{ km/s/Mpc}$ .

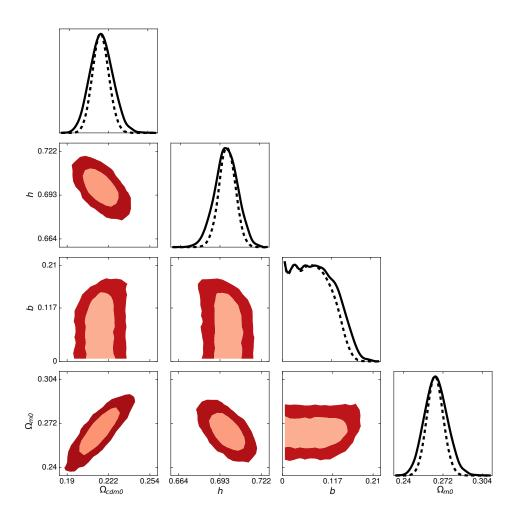


Figure 9. 68.3% and 95.4% confidence-level contour plots for various quantities and for the free parameter b, for the  $f_3 CDM$ :  $f(T) = \alpha T_0(1 - e^{-pT/T_0})$  of (2.27), using  $CC + H_0 + SNeIa + BAO$  observational data. The parameter  $\Omega_m$  includes both baryons and cold dark matter, i.e.  $\Omega_m = \Omega_{cdm} + \Omega_b$ , and  $h = H_0/100 \text{ km/s/Mpc}$ . Additionally, we present the marginalized one-dimensional posterior distribution, where the dashed curve stands for the average likelihood distribution.

| Parameter       | best-fit | $mean \pm \sigma$                   | 95% lower   | 95% upper |
|-----------------|----------|-------------------------------------|-------------|-----------|
| $\Omega_{cdm0}$ | 0.2148   | $0.2162^{+0.0091}_{-0.0099}$        | 0.1973      | 0.235     |
| h               | 0.6993   | $0.698^{+0.0089}_{-0.0084}$         | 0.6807      | 0.7153    |
| b               | 0.03207  | $0.09^{+0.041}_{-0.08}$             | 1.483e - 05 | 0.153     |
| $\Omega_{m0}$   | 0.2648   | $0.2662\substack{+0.0091\\-0.0099}$ | 0.2473      | 0.285     |

**Table 7.** Summary of the best fit values and main results for various quantities and for the free parameter b, for the  $f_3$ CDM:  $f(T) = \alpha T_0(1 - e^{-pT/T_0})$  of (2.27), using  $CC + H_0 +$  SNeIa + BAO observational data. The parameter  $\Omega_m$  includes both baryons and cold dark matter, i.e.  $\Omega_m = \Omega_{cdm} + \Omega_b$ , and  $h = H_0/100$  km/s/Mpc.

are known to pass the basic observational tests, and we quantified their deviation from  $\Lambda$ CDM cosmology through a sole parameter. Hence, we used observational data in order to fit this parameter, as well as various other cosmological quantities.

In our investigation we used (i) the very recently released cosmic chronometer data sets along with the latest measured value of the local Hubble parameter,  $H_0 = 73.02 \pm 1.79$ km/s/Mpc [91], (ii) the Union 2.1 compilation [102], which contains 580 SNeIa data in the redshift range  $0.015 \le z \le 1.41$ , (iii) baryon acoustic oscillation data points. For each specific f(T) model we provided two different sets of values for the model parameters, one arising from the combined data  $CC + H_0$ , and one arising from  $CC + H_0 + \text{SNeIa} + \text{BAO}$ data.

As we saw, for the first model, namely  $f_1$ CDM one, both  $CC + H_0$  as well as  $CC + H_0 +$ SNeIa + BAO analysis seem to slightly favor a small but non-zero deviation from  $\Lambda$ CDM cosmology. On the other hand, for  $f_2$ CDM and  $f_3$ CDM models, deviation from  $\Lambda$ CDM cosmology is also allowed, nevertheless the best-fit value is very close to its  $\Lambda$ CDM one. These results are in qualitative agreement with previous observational studies on f(T) gravity, where the CMB shift parameter alongside with SNeIa + BAO data had been used [84–87], however the incorporation of the novel cosmic chronometer data, as well as the improved BAO ones, has led to smaller statistical errors. Hence, although in the previous analyses all viable f(T) models in the obtained confidence level were found to be practically and statistically indistinguishable from  $\Lambda$ CDM cosmology, in the present work we found that one of them, namely the power-law model  $f_1$ CDM model of [21], may have a slight deviation from  $\Lambda$ CDM paradigm.

In summary, using for the first time the recently released cosmic chronometer data, we were able to fit the viable and most used f(T) gravity models. Clearly, f(T) gravity is consistent with observations, and hence it can still serve as a candidate for modified gravity. It would be interesting to extend the present analysis by including the anisotropy in the cosmic microwave background (CMB), data from large scale structure (LSS), as well as data from weak lensing (WL), in order to obtain more complete results and acquire a clearer picture concerning the possible deviation from  $\Lambda$ CDM cosmology. Such a full combined analysis using dynamical tests is left for a future project.

### Acknowledgments

SP acknowledges the Science and Engineering Research Board (SERB), Govt. of India, for awarding National Post-Doctoral Fellowship (File No: PDF/2015/000640). This article is based upon work from COST Action "Cosmology and Astrophysics Network for Theoretical Advances and Training Actions", supported by COST (European Cooperation in Science and Technology). Finally, the authors would like to thank an anonymous referee for his/her valuable suggestions.

#### References

 A. H. Guth, The Inflationary Universe: A Possible Solution to the Horizon and Flatness Problems, Phys. Rev. D 23, 347 (1981).

- [2] A. D. Linde, A New Inflationary Universe Scenario: A Possible Solution of the Horizon, Flatness, Homogeneity, Isotropy and Primordial Monopole Problems, Phys. Lett. B 108, 389 (1982).
- [3] E. J. Copeland, M. Sami and S. Tsujikawa, Dynamics of dark energy, Int. J. Mod. Phys. D 15, 1753 (2006), [arXiv:hep-th/0603057].
- [4] L. Amendola and S. Tsujikawa, *Dark energy, theory and observations*, Cambridge Univ. Press, Cambridge, England (2010).
- [5] Y. -F. Cai, E. N. Saridakis, M. R. Setare and J. -Q. Xia, Quintom Cosmology: Theoretical implications and observations, Phys. Rept. 493, 1 (2010), [arXiv:0909.2776].
- [6] S. Capozziello and M. De Laurentis, Extended Theories of Gravity, Phys. Rept. 509, 167 (2011), [arXiv:1108.6266].
- [7] S. 'i. Nojiri and S. D. Odintsov, Unified cosmic history in modified gravity: from F(R) theory to Lorentz non-invariant models, Phys. Rept. 505, 59 (2011), [arXiv:1011.0544].
- [8] A. De Felice and S. Tsujikawa, f(R) theories, Living Rev. Rel. 13, 3 (2010), [arXiv:1002.4928].
- [9] S. Nojiri and S. D. Odintsov, Modified Gauss-Bonnet theory as gravitational alternative for dark energy, Phys. Lett. B 631, 1 (2005), [arXiv:hep-th/0508049].
- [10] A. De Felice and S. Tsujikawa, Construction of cosmologically viable f(G) dark energy models, Phys. Lett. B 675, 1 (2009), [arXiv:0810.5712].
- [11] D. Lovelock, The Einstein tensor and its generalizations, J. Math. Phys. 12, 498 (1971).
- [12] N. Deruelle and L. Farina-Busto, The Lovelock Gravitational Field Equations in Cosmology, Phys. Rev. D 41, 3696 (1990).
- [13] P. Horava, Membranes at Quantum Criticality, JHEP 0903, 020 (2009), [arXiv:0812.4287].
- [14] C. de Rham, Massive Gravity, Living Rev. Rel. 17, 7 (2014), [arXiv:1401.4173].
- [15] A. Unzicker and T. Case, Translation of Einstein's attempt of a unified field theory with teleparallelism, [arXiv:physics/0503046].
- [16] C. Möller, Conservation laws and absolute parallelism in general relativity, Mat. Fys. Skr. Dan. Vid. Selsk. 1, 3 (1961).
- [17] C. Pellegrini and J. Plebanski, *Tetrad fields and gravitational fields*, Mat. Fys. Skr. Dan. Vid. Selsk. 2, 1 (1963).
- [18] K. Hayashi and T. Shirafuji, New general relativity, Phys. Rev. D 19, 3524 (1979)
   [Addendum-ibid. D 24, 3312 (1982)].
- [19] R. Aldrovandi and J. G. Pereira, *Teleparallel Gravity: An Introduction*, Springer, Dordrecht (2013).
- [20] J. W. Maluf, The teleparallel equivalent of general relativity, Annalen Phys. 525, 339 (2013), [arXiv:1303.3897].
- [21] G. R. Bengochea and R. Ferraro, Dark torsion as the cosmic speed-up, Phys. Rev. D 79, 124019 (2009), [arXiv:0812.1205].
- [22] E. V. Linder, Einstein's Other Gravity and the Acceleration of the Universe, Phys. Rev. D 81, 127301 (2010), [arXiv:1005.3039].

- [23] Y. F. Cai, S. Capozziello, M. De Laurentis and E. N. Saridakis, f(T) Teleparallel Gravity and Cosmology, [arXiv:1511.07586].
- [24] R. Ferraro and F. Fiorini, Modified teleparallel gravity: Inflation without inflaton, Phys. Rev. D 75, 084031 (2007), [arXiv:gr-qc/0610067].
- [25] R. Ferraro and F. Fiorini, On Born-Infeld Gravity in Weitzenbock spacetime, Phys. Rev. D 78, 124019 (2008), [arXiv:0812.1981].
- [26] K. Bamba, S. Nojiri and S. D. Odintsov, Trace-anomaly driven inflation in f(T) gravity and in minimal massive bigravity, Phys. Lett. B **731**, 257 (2014), [arXiv:1401.7378].
- [27] K. Bamba, G. G. L. Nashed, W. E. Hanafy and S. K. Ibrahim, Bounce inflation in f(T)Cosmology: A unified inflaton-quintessence field, [arXiv:1604.07604].
- [28] K. Bamba, S. D. Odintsov and E. N. Saridakis, Inflationary cosmology in unimodular F(T) gravity, [arXiv:1605.02461].
- [29] S. H. Chen, J. B. Dent, S. Dutta and E. N. Saridakis, Cosmological perturbations in f(T) gravity, Phys. Rev. D 83, 023508 (2011), [arXiv:1008.1250].
- [30] P. Wu and H. W. Yu, The dynamical behavior of f(T) theory, Phys. Lett. B 692, 176 (2010), [arXiv:1007.2348].
- [31] P. Y. Tsyba, I. I. Kulnazarov, K. K. Yerzhanov and R. Myrzakulov, Pure kinetic k-essence as the cosmic speed-up, Int. J. Theor. Phys. 50, 1876 (2011), [arXiv:1008.0779].
- [32] R. -J. Yang, New types of f(T) gravity, Eur. Phys. J. C **71**, 1797 (2011), [arXiv:1007.3571].
- [33] K. Bamba, C. Q. Geng and C. C. Lee, Comment on 'Einstein's Other Gravity and the Acceleration of the Universe, [arXiv:1008.4036].
- [34] R. Myrzakulov, F(T) gravity and k-essence, Gen. Rel. Grav. 44, 3059 (2012), [arXiv:1008.4486].
- [35] J. B. Dent, S. Dutta and E. N. Saridakis, f(T) gravity mimicking dynamical dark energy. Background and perturbation analysis, JCAP **1101**, 009 (2011), [arXiv:1010.2215].
- [36] K. Bamba, C. Q. Geng, C. C. Lee and L. W. Luo, Equation of state for dark energy in f(T) gravity, JCAP 1101, 021 (2011), [arXiv:1011.0508].
- [37] Y. -F. Cai, S. -H. Chen, J. B. Dent, S. Dutta, E. N. Saridakis, *Matter Bounce Cosmology with the f(T) Gravity*, Class. Quant. Grav. 28, 2150011 (2011), [arXiv:1104.4349].
- [38] M. Sharif and S. Rani, F(T) Models within Bianchi Type I Universe, Mod. Phys. Lett. A 26, 1657 (2011), [arXiv:1105.6228].
- [39] H. Wei, H. -Y. Qi and X. -P. Ma, Constraining f(T) Theories with the Varying Gravitational Constant, Eur. Phys. J. C 72, 2117 (2012), [arXiv:1108.0859].
- [40] P. Wu and H. Yu, The Stability of the Einstein static state in f(T) gravity, Phys. Lett. B **703**, 223 (2011), [arXiv:1108.5908].
- [41] K. Karami, A. Abdolmaleki, S. Asadzadeh and Z. Safari, Holographic f(T)-gravity model with power-law entropy correction, Phys. Rev. D 88, 084034 (2013), [arXiv:1111.7269].
- [42] M. Jamil, D. Momeni, N. S. Serikbayev and R. Myrzakulov, FRW and Bianchi type I cosmology of f-essence, Astrophys. Space Sci. 339, 37 (2012), [arXiv:1112.4472].
- [43] K. Karami, A. Abdolmaleki, S. Asadzadeh and Z. Safari, QCD ghost f(T)-gravity model, Eur. Phys. J. C 73, no. 9, 2565 (2013), [arXiv:1202.2278].

- [44] M. R. Setare and M. J. S. Houndjo, *Finite-time future singularities models in* f(T) gravity and the effects of viscosity, Can. J. Phys. **91**, 260 (2013), [arXiv:1203.1315].
- [45] H. Dong, Y. -b. Wang and X. -h. Meng, Extended Birkhoff's Theorem in the f(T) Gravity, Eur. Phys. J. C 72, 2002 (2012), [arXiv:1203.5890].
- [46] N. Tamanini and C. G. Boehmer, Good and bad tetrads in f(T) gravity, Phys. Rev. D 86, 044009 (2012), [arXiv:1204.4593].
- [47] M. H. Daouda, M. E. Rodrigues and M. J. S. Houndjo, Inhomogeneous Universe in f(T) Theory, [arXiv:1205.0565].
- [48] A. Banijamali and B. Fazlpour, Tachyonic Teleparallel Dark Energy, Astrophys. Space Sci. 342, 229 (2012), [arXiv:1206.3580].
- [49] F. Darabi, Reconstruction of f(R), f(T) and f(G) models inspired by variable deceleration parameter, Astrophys. Space Sci. **343**, 499 (2013), [arXiv:1207.0212].
- [50] D. Liu and M. J. Reboucas, *Energy conditions bounds on f(T) gravity*, Phys. Rev. D 86, 083515 (2012), [arXiv:1207.1503].
- [51] M. R. Setare and N. Mohammadipour, Cosmological viability conditions for f(T) dark energy models, JCAP **1211**, 030 (2012), [arXiv:1211.1375].
- [52] S. Chattopadhyay and A. Pasqua, Reconstruction of f(T) gravity from the Holographic dark energy, Astrophys. Space Sci. 344, 269 (2013), [arXiv:1211.2707].
- [53] K. Bamba, J. de Haro and S. D. Odintsov, Future Singularities and Teleparallelism in Loop Quantum Cosmology, JCAP 1302 (2013) 008, [arXiv:1211.2968].
- [54] M. R. Setare and N. Mohammadipour, Can f(T) gravity theories mimic  $\Lambda CDM$  cosmic history, JCAP 1301, 015 (2013), [arXiv:1301.4891].
- [55] J. T. Li, C. C. Lee and C. Q. Geng, Einstein Static Universe in Exponential f(T) Gravity, Eur. Phys. J. C 73, no. 2, 2315 (2013), [arXiv:1302.2688].
- [56] K. Bamba, S. Nojiri and S. D. Odintsov, Effective F(T) gravity from the higher-dimensional Kaluza-Klein and Randall-Sundrum theories, Phys. Lett. B 725, 368 (2013), [arXiv:1304.6191].
- [57] S. Basilakos, S. Capozziello, M. De Laurentis, A. Paliathanasis and M. Tsamparlis, Noether symmetries and analytical solutions in f(T)-cosmology: A complete study, Phys. Rev. D 88, 103526 (2013), [arXiv:1311.2173].
- [58] J. Z. Qi, R. J. Yang, M. J. Zhang and W. B. Liu, Transient acceleration in f(T) gravity, [arXiv:1403.7287].
- [59] G. G. L. Nashed, Exact homogenous anisotropic solution in f(T) gravity theory, Eur. Phys. J. Plus 129, 188 (2014).
- [60] F. Darabi, M. Mousavi and K. Atazadeh, Geodesic deviation equation in f(T) gravity, Phys. Rev. D **91**, 084023 (2015), [arXiv:1501.00103].
- [61] G. L. Nashed, FRW in quadratic form of f(T) gravitational theories, Gen. Rel. Grav. 47, no. 7, 75 (2015), [arXiv:1506.08695].
- [62] V. Fayaz, H. Hossienkhani, A. Pasqua, M. Amirabadi and M. Ganji, f(T) theories from holographic dark energy models within Bianchi type I universe, Eur. Phys. J. Plus 130, no. 2, 28 (2015).

- [63] H. Abedi and M. Salti, Multiple field modified gravity and localized energy in teleparallel framework, Gen. Rel. Grav. 47, no. 8, 93 (2015).
- [64] M. Krššák and E. N. Saridakis, The covariant formulation of f(T) gravity, Class. Quant. Grav. **33**, no. 11, 115009 (2016), [arXiv:1510.08432].
- [65] S. Pan, J. de Haro, A. Paliathanasis and R. J. Slagter, Evolution and Dynamics of a Matter creation model, Mon. Not. Roy. Astron. Soc. 460, no 2, 1445 (2016) [arXiv:1601.03955].
- [66] A. Paliathanasis, J. D. Barrow and P. G. L. Leach, Cosmological Solutions of f(T) Gravity, [arXiv:1606.00659].
- [67] C. -Q. Geng, C. -C. Lee, E. N. Saridakis and Y. -P. Wu, 'Teleparallel' Dark Energy, Phys. Lett. B 704, 384 (2011), [arXiv:1109.1092].
- [68] C. Xu, E. N. Saridakis and G. Leon, Phase-Space analysis of Teleparallel Dark Energy, JCAP 1207, 005 (2012), [arXiv:1202.3781].
- [69] G. Otalora, Scaling attractors in interacting teleparallel dark energy, JCAP 1307, 044 (2013), [arXiv:1305.0474].
- [70] J. de Haro and J. Amorós, Nonsingular Models of Universes in Teleparallel Theories, Phys. Rev. Lett. 110, no. 7, 071104 (2013), [tt arXiv:1211.5336].
- [71] G. Otalora, Cosmological dynamics of tachyonic teleparallel dark energy, Phys. Rev. D 88, 063505 (2013), [arXiv:1305.5896].
- [72] G. Kofinas and E. N. Saridakis, Teleparallel equivalent of Gauss-Bonnet gravity and its modifications, Phys. Rev. D 90, 084044 (2014), [arXiv:1404.2249].
- [73] T. Harko, F. S. N. Lobo, G. Otalora and E. N. Saridakis, Nonminimal torsion-matter coupling extension of f(T) gravity, Phys. Rev. D 89, 124036 (2014), [arXiv:1404.6212].
- [74] T. Harko, F. S. N. Lobo, G. Otalora and E. N. Saridakis,  $f(T, \mathcal{T})$  gravity and cosmology, JCAP 1412, no. 12, 021 (2014), [arXiv:1405.0519].
- [75] A. Jawad, S. Rani and S. Chattopadhyay, *Modified QCD ghost*  $f(T, T_G)$  gravity, Astrophys. Space Sci. **360**, 37 (2015).
- [76] M. A. Skugoreva, E. N. Saridakis and A. V. Toporensky, Dynamical features of scalar-torsion theories, Phys. Rev. D 91, 044023 (2015), [arXiv:1412.1502].
- [77] P. A. Gonzalez and Y. Vasquez, Teleparallel Equivalent of Lovelock Gravity, Phys. Rev. D 92, no. 12, 124023 (2015), [arXiv:1508.01174].
- [78] S. Bahamonde, C. G. Bhmer and M. Wright, Modified teleparallel theories of gravity, Phys. Rev. D 92, no. 10, 104042 (2015) [arXiv:1508.05120].
- [79] S. Bahamonde and M. Wright, Teleparallel quintessence with a nonminimal coupling to a boundary term, Phys. Rev. D 92, no. 8, 084034 (2015) Erratum: [Phys. Rev. D 93, no. 10, 109901 (2016)] [arXiv:1508.06580].
- [80] H. Mohseni Sadjadi, Onset of acceleration in a universe initially filled by dark and baryonic matters in a nonminimally coupled teleparallel model, Phys. Rev. D 92, no. 12, 123538 (2015) [arXiv:1510.02085].
- [81] M. Skugoreva and A. Toporensky, Asymptotic cosmological regimes in scalar-torsion gravity with a perfect fluid, [arXiv:1605.01989].
- [82] G. Otalora and E. N. Saridakis, Modified teleparallel gravity with higher-derivative torsion

terms, [arXiv:1605.04599].

- [83] E. L. B. Junior and M. E. Rodrigues, Generalized Teleparallel Theory, Eur. Phys. J. C 76, no. 7, 376 (2016), [arXiv:1509.03267].
- [84] P. Wu and H. W. Yu, Observational constraints on f(T) theory, Phys. Lett. B 693, 415 (2010), [arXiv:1006.0674].
- [85] S. Nesseris, S. Basilakos, E. N. Saridakis and L. Perivolaropoulos, Viable f(T) models are practically indistinguishable from LCDM, Phys. Rev. D 88, 103010 (2013), [arXiv:1308.6142].
- [86] S. Capozziello, O. Luongo and E. N. Saridakis, Transition redshift in f(T) cosmology and observational constraints, Phys. Rev. D **91**, no. 12, 124037 (2015), [arXiv:1503.02832].
- [87] S. Basilakos, Linear growth in power law f(T) gravity, Phys. Rev. D 93, 083007 (2016), [arXiv:1604.00264].
- [88] L. Iorio and E. N. Saridakis, Solar system constraints on f(T) gravity, Mon. Not. Roy. Astron. Soc. 427 (2012) 1555, [arXiv:1203.5781].
- [89] L. Iorio, N. Radicella and M. L. Ruggiero, Constraining f(T) gravity in the Solar System, JCAP 1508 (2015) no.08, 021 [arXiv:1505.069961].
- [90] G. Farrugia, J. L. Said and M. L. Ruggiero, Solar System tests in f(T) gravity, Phys. Rev. D 93, no. 10, 104034 (2016) [arXiv:1605.07614].
- [91] A. G. Riess et al., A 2.4% Determination of the Local Value of the Hubble Constant, [arXiv:1604.01424].
- [92] E. V. Linder, Exponential Gravity, Phys. Rev. D 80, 123528 (2009), [arXiv:0905.2962].
- [93] P. Wu and H. W. Yu, f(T) models with phantom divide line crossing, Eur. Phys. J. C 71, 1552 (2011), [arXiv:1008.3669].
- [94] R. C. Nunes, S. Pan and E. N. Saridakis, New constraints on interacting dark energy from cosmic chronometers, Phys. Rev. D 94, no. 2, 023508 (2016), [arXiv:1605.01712].
- [95] R. Jimenez and A. Loeb, Constraining cosmological parameters based on relative galaxy ages, Astrophys. J. 573, 37 (2002), [arXiv:astro-ph/0106145].
- [96] M. Moresco et al., A 6% measurement of the Hubble parameter at  $z \sim 0.45$ : direct evidence of the epoch of cosmic re-acceleration, [arXiv:1601.01701].
- [97] M. Moresco, Raising the bar: new constraints on the Hubble parameter with cosmic chronometers at z ~ 2, Mon. Not. Roy. Astron. Soc. 450, no. 1, L16 (2015), [arXiv:1503.01116].
- [98] J. Simon, L. Verde, and R. Jimenez, Constraints on the redshift dependence of the dark energy potential, Phys. Rev. D 71, 123001 (2005), [arXiv:astro-ph/0412269].
- [99] D. Stern, R. Jimenez, L. Verde, M. Kamionkowski and S. A. Stanford, Cosmic Chronometers: Constraining the Equation of State of Dark Energy. I: H(z) Measurements, JCAP 1002, 008 (2010), [arXiv:0907.3149].
- [100] C. Zhang, H. Zhang, S. Yuan, T. J. Zhang and Y. C. Sun, Four new observational H(z) data from luminous red galaxies in the Sloan Digital Sky Survey data release seven, Res. Astron. Astrophys. 14, no. 10, 1221 (2014), [arXiv:1207.4541].
- [101] M. Moresco, R. Jimenez, L. Verde, A. Cimatti, L. Pozzetti, C. Maraston and D. Thomas,

Constraining the time evolution of dark energy, curvature and neutrino properties with cosmic chronometers, [arXiv:1604.00183].

- [102] N. Suzuki et al., The Hubble Space Telescope Cluster Supernova Survey: V. Improving the Dark Energy Constraints Above z > 1 and Building an Early-Type-Hosted Supernova Sample, Astrophys. J. 746, 85 (2012), [arXiv:1105.3470]; http://supernova.lbl.gov/Union/.
- [103] A. J. Ross, L. Samushia, C. Howlett, W. J. Percival, A. Burden and M. Manera, The clustering of the SDSS DR7 main Galaxy sample I. A 4 per cent distance measure at z = 0.15, Mon. Not. Roy. Astron. Soc. 449, no. 1, 835 (2015), [arXiv:1409.3242].
- [104] F. Beutler et al., The 6dF Galaxy Survey: Baryon Acoustic Oscillations and the Local Hubble Constant, Mon. Not. Roy. Astron. Soc. 416, 3017 (2011), [arXiv:1106.3366].
- [105] L. Anderson et al. [BOSS Collaboration], The clustering of galaxies in the SDSS-III Baryon Oscillation Spectroscopic Survey: baryon acoustic oscillations in the Data Releases 10 and 11 Galaxy samples, Mon. Not. Roy. Astron. Soc. 441, no. 1, 24 (2014), [arXiv:1312.4877].
- [106] A. Font-Ribera et al. [BOSS Collaboration], Quasar-Lyman α Forest Cross-Correlation from BOSS DR11 : Baryon Acoustic Oscillations, JCAP 1405, 027 (2014), [arXiv:1311.1767].
- [107] D. Blas, J. Lesgourgues and T. Tram, The Cosmic Linear Anisotropy Solving System (CLASS) II: Approximation schemes, JCAP 1107, 034 (2011), [arXiv:1104.2933].
- [108] B. Audren, J. Lesgourgues, K. Benabed and S. Prunet, Conservative Constraints on Early Cosmology: an illustration of the Monte Python cosmological parameter inference code, JCAP 1302, 001 (2013), [arXiv:1210.7183].