Tradeoffs between Convergence Speed and Reconstruction Accuracy in Inverse Problems

Raja Giryes¹, Yonina C. Eldar², Alex M. Bronstein³, and Guillermo Sapiro⁴

¹School of Electrical Engineering, Tel Aviv University University, Tel Aviv, Israel 69978 raja@tauex.tau.ac.il

² Electrical Engineering Department, Technion - IIT, Haifa, Israel, 32000, yonina@ee.technion.ac.il

³ Computer Science Department, Technion - IIT, Haifa, Israel, 32000, bron@cs.technion.ac.il

⁴ Electrical and Computer Engineering Department, Duke University, Durham, NC, 27708,

guillermo.sapiro@duke.edu

Abstract—Solving inverse problems with iterative algorithms is popular, especially for large data. Due to time constraints, the number of possible iterations is usually limited, potentially affecting the achievable accuracy. Given an error one is willing to tolerate, an important question is whether it is possible to modify the original iterations to obtain faster convergence to a minimizer achieving the allowed error without increasing the computational cost of each iteration considerably. Relying on recent recovery techniques developed for settings in which the desired signal belongs to some low-dimensional set, we show that using a coarse estimate of this set may lead to faster convergence at the cost of an additional reconstruction error related to the accuracy of the set approximation. Our theory ties to recent advances in sparse recovery, compressed sensing, and deep learning. Particularly, it may provide a possible explanation to the successful approximation of the ℓ_1 -minimization solution by neural networks with layers representing iterations, as practiced in the learned iterative shrinkage-thresholding algorithm (LISTA).

I. INTRODUCTION

Consider the setting in which we want to recover a vector $\mathbf{x} \in \mathbb{R}^d$ from linear measurements

$$\mathbf{y} = \mathbf{M}\mathbf{x} + \mathbf{e},\tag{1}$$

where $\mathbf{M} \in \mathbb{R}^{m \times d}$ is the measurement matrix and $\mathbf{e} \in \mathbb{R}^{d}$ is additive noise. This setup appears in many fields including statistics (e.g., regression), image processing (e.g., deblurring and super-resolution), and medical imaging (e.g., CT and MRI), to name just a few.

Often the recovery of x from y is an ill-posed problem. For example, when M has fewer rows than columns (m < n), rendering (1) an underdetermined linear system of equations. In this case, it is impossible to recover x without introducing additional assumptions on its structure. A popular strategy is to assume that x resides in a low dimensional set \mathcal{K} , e.g., sparse vectors [15], [18], [27], [29] or a Gaussian Mixture Model (GMM) [67]. The natural by-product minimization problem then becomes

$$\min_{\mathbf{x}} \|\mathbf{y} - \mathbf{M}\mathbf{x}\|_2^2 \quad \text{s.t.} \quad \mathbf{x} \in \mathcal{K}.$$
(2)

This can be reformulated in an unconstrained form as

$$\min_{\mathbf{x}} \|\mathbf{y} - \mathbf{M}\mathbf{x}\|_{2}^{2} + \lambda f(\mathbf{x}),$$
(3)

where λ is a regularization parameter and $f(\cdot)$ is a cost function related to the set \mathcal{K} . For example, if $\mathcal{K} = \{\mathbf{x} \in \mathbb{R}^d : \|\mathbf{x}\|_0 \leq k\}$ is the set of k-sparse vectors, then a natural choice is $f(\cdot) = \|\cdot\|_0$ or its convex relaxation $f(\cdot) = \|\cdot\|_1$.

A popular technique for solving (2) and (3) is using iterative programs such as proximal methods [13], [22] that include the iterative shrinkage-thresholding algorithm (ISTA) [7], [24], [28] and the alternating direction method of multipliers (ADMM) [14], [34]. This strategy is particularly useful for large dimensions *d*.

Many applications impose time constraints, which limit the number of computations that can be performed to recover x from the measurements. One way to minimize time and computations is to reduce the number of iterations without increasing the computational cost of each iteration. A different approach is to use momentum methods [64] or random projections [48]–[50], [60] to accelerate convergence. Another alternative is to keep the number of iterations fixed while reducing the cost of each iteration. For example, since the complexity of iterative methods rely, among other things, on m, a common technique to save computations is to sub-sample the measurements y, removing "redundant information," to an amount that still allows reconstruction of x. A series of recent works [12], [16], [19], [23], [47], [54] suggest that by obtaining more measurements one can benefit from simple efficient methods that cannot be applied with a smaller number of measurements.

In [12] the generalization properties of large-scale learning systems have been studied showing a tradeoff between the number of measurements and the target approximation. The work in [54] showed how it is possible to make the run-time of SVM optimization decrease as the size of the training data increases. In [23], it is shown that the problem of supervised learning of halfspaces over 3-sparse vectors with trinary values $\{-1, 1, 0\}$ may be solved with efficient algorithms only if the number of training examples exceeds a certain limit. Similar phenomena are encountered in the context of sparse recovery, where efficient algorithms are guaranteed to reconstruct the sparsest vector only if the number of samples is larger than a certain quantity [27], [30], [32]. In [19] it was shown that by having a larger number of training examples it is possible to

design more efficient optimization problems by projecting onto simpler sets. This idea is further studied in [16] by changing the amount of smoothing applied in convex optimization. In [47] the authors show that more measurements may allow increasing the step-size in the projected gradient algorithm (PGD) and thus accelerating its convergence.

While these works studied a tradeoff between convergence speed and the number of available measurements, this paper takes a different route. Consider the case in which due to time constraints we need to stop the iterations before we achieve the desired reconstruction accuracy. For the original algorithm, this can result in the recovery being very far from the optimum. An important question is whether we can modify the original iterations (e.g., those dictated by the shrinkage or ADMM techniques), such that the method convergences to an improved solution with fewer iterations without adding complexity to them. This introduces a tradeoff between the recovery error we are willing to tolerate and the computational cost. As we demonstrate, this goes beyond the trivial relationship between the approximation error and the number of iterations that exists for various iterative methods [7].

Such a tradeoff is experimentally demonstrated by the success of *learned* ISTA (LISTA) [38] for sparse recovery with $f(\cdot) = \|\cdot\|_1$. This technique learns a neural network with only several layers, where each layer is a modified version of the ISTA iteration.¹ It achieves virtually the same accuracy as the original ISTA using one to two orders of magnitude less iterations. The acceleration of iterative algorithms with neural networks is not unique only to the sparse recovery problem and $f(\cdot) = \|\cdot\|_1$. This behavior was demonstrated for other models such as the analysis cosparse and low-rank matrix models [55], Poisson noise [52], acceleration of Eulerian fluid simulation [58], and feature learning [2]. However, a proper theoretical justification to this phenomena is still lacking.

Contribution. In this work, we provide theoretical foundations elucidating the tradeoff between the allowed minimization error and the number of simple iterations used for solving inverse problems. We formally show that if we allow a certain reconstruction error in the solution, then it is possible to change iterative methods by modifying the linear operations applied in them such that each iteration has the same complexity as before but the number of steps required to attain a certain error is reduced.

Such a tradeoff seems natural when working with real data, where both the data and the assumed models are noisy or approximate; searching for the *exact* solution of an optimization problem, where all the variables are affected by measurement or model noise may be an unnecessary use of valuable computational resources. We formally prove this relation for iterative projection algorithms. Interestingly, a related tradeoff exists also in the context of sampling theory, where by allowing some error in the reconstruction we may use fewer samples and/or quantization levels [42]. We argue that the tradeoff we analyze may explain the smaller number of iterations required in LISTA compared to ISTA.

Parallel efforts to our work also provide justification for the success of LISTA. In [45], the fast convergence of LISTA is justified by connecting between the convergence speed and the factorization of the Gram matrix of M. In [65], the convergence speed of ISTA and LISTA is analyzed using the restricted isometry property (RIP) [18], showing that LISTA may reduce the RIP, which leads to faster convergence. A relation between LISTA and approximate message passing (AMP) strategies is drawn in [11].

Our paper differs from previous contributions in three main points: (i) it goes beyond the case of standard LISTA with sparse signals and considers variants that apply to general lowdimensional models; (ii) our theory relies on the concept of inexact projections and their relation to the tradeoff between convergence-speed and recovery accuracy, which differs significantly from other attempts to explain the success of LISTA; and (iii) besides exploring LISTA, we provide acceleration strategies to other programs such as model-based compressed sensing [30] and sparse recovery with side-information.

Organization. This paper is organized as follows. In Section II we present preliminary notation and definitions, and describe the ISTA, LISTA and PGD techniques. Section III introduces a new theory for PGD for non-convex cones. Section IV shows how it is possible to tradeoff between convergence speed and reconstruction accuracy by introducing the inexact projected gradient descent (IPGD) method using spectral compressed sensing [25] as a motivating example. The reconstruction error of IPGD is analyzed as a function of the iterations in Section V. Section VI discusses the relation between our theory and model-based compressed sensing [4] and sparse recovery with side information [33], [41], [61], [62]. Section VII proposes a LISTA version of IPGD, the learned IPGD (LIPGD), and demonstrates its usage in the task of image super-resolution. Section VIII relates the approximation of minimization problems studied here with neural networks and deep learning, providing a theoretical foundation for the success of LISTA and suggesting a "mixture-model" extension of this technique. Section IX concludes the paper.

II. PRELIMINARIES AND BACKGROUND

Throughout this paper, we use the following notation. We write $\|\cdot\|$ for the Euclidian norm for vectors and the spectral norm for matrices, $\|\cdot\|_1$ for the ℓ_1 norm that sums the absolute values of a vector and $\|\cdot\|_0$ for the ℓ_0 pseudo-norm, which counts the number of non-zero elements in a vector. The conjugate transpose of **M** is denoted by \mathbf{M}^* and the orthogonal projection onto the set \mathcal{K} by $\mathcal{P}_{\mathcal{K}}$. The original unknown vector is denoted by **x**, the given measurements by **y**, the measurement matrix by **M** and the system noise by e. The *i*th entry of a vector **v** is denoted by $\mathbf{v}[i]$. The sign function $\operatorname{sgn}(\cdot)$ equals 1, -1 or 0 if its input is positive, negative or zero respectively. The *d*-dimensional ℓ_2 -ball of radius *r* is denoted by \mathbb{B}_r^d .

A. Iterative shrinkage-thresholding algorithm (ISTA)

A popular iterative technique for minimizing (3) is ISTA. Each of its iterations is composed of a gradient step with step

¹ISTA and its variants is one of the most powerful optimization techniques for sparse coding.

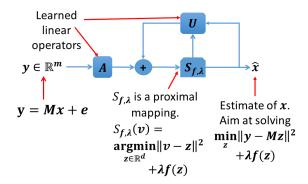


Fig. 1. The LISTA scheme.

size μ , obeying $\frac{1}{\mu} \ge ||\mathbf{M}||$ to ensure convergence [7], followed by a proximal mapping $S_{f,\lambda}(\cdot)$ of the function f, defined as

$$S_{f,\lambda}(\mathbf{v}) = \operatorname{argmin}_{\mathbf{z}} \frac{1}{2} \|\mathbf{z} - \mathbf{v}\| + \lambda f(\mathbf{z}), \tag{4}$$

where λ is a parameter of the mapping. The resulting ISTA iteration can be written as

$$\mathbf{z}_{t+1} = \mathcal{S}_{f,\mu\lambda} \left(\mathbf{z}_t + \mu \mathbf{M}^* (\mathbf{y} - \mathbf{M} \mathbf{z}_t) \right), \tag{5}$$

where z_t is an estimate of x at iteration t. Note that the step size μ multiplies the parameter of the proximal mapping.

The proximal mapping has a simple form for many functions f. For example, when $f(\cdot) = \|\cdot\|_1$, it is an element-wise shrinkage function,

$$\mathcal{S}_{\ell_1,\lambda}(\mathbf{v})[i] = \operatorname{sgn}\left(\mathbf{v}[i]\right) \max(0, |\mathbf{v}[i]| - \lambda).$$
(6)

Therefore, the advantage of ISTA is that its iterations require only the application of matrix multiplications and then a simple non-linear function. Nonetheless, the main drawback of ISTA is the large number of iterations that is typically required for convergence.

Many acceleration techniques have been proposed to speed up convergence of ISTA (see [3], [6], [7], [28], [37], [43], [46], [56], [59], [63] as a partial list of such works). A prominent strategy is LISTA, which has the same structure as ISTA but with different linear operations in (5). Empirically, it is observed that it is able to attain a solution very close to that of ISTA with a significantly smaller fixed number of iterations T. The LISTA iterations are given by²

$$\mathbf{z}_{t+1} = \mathcal{S}_{f,\lambda} \left(\mathbf{A} \mathbf{y} + \mathbf{U} \mathbf{z}_t \right), \tag{7}$$

where **A**, **U** and λ are learned from a set of training examples by back-propagation with the objective being the ℓ_2 -distance between the final ISTA solution and the LISTA one (after *T* iterations) [38]. Other minimization objectives may be used, e.g., training LISTA to minimize (3) directly [55]. Notice that LISTA has a structure of a recurrent neural network as can be seen in Fig. 1.

While other acceleration techniques for ISTA have been proposed together with a thorough theoretical analysis, the powerful LISTA method has been introduced without mathematical justification for its success. In this work, we focus on the PGD algorithm, whose iterations are almost identical to the ones of ISTA but with an orthogonal projection instead of a proximal mapping. We propose an acceleration technique for it, which is very similar to the one of LISTA, accompanied by a theoretical analysis.

B. Projected gradient descent (PGD)

The PGD iteration is given by

$$\mathbf{z}_{t+1} = \mathcal{P}_{\mathcal{K}} \left(\mathbf{z}_t + \mu \mathbf{M}^* (\mathbf{y} - \mathbf{M} \mathbf{z}_t) \right), \tag{8}$$

where $\mathcal{P}_{\mathcal{K}}$ is an orthogonal projection onto a given set \mathcal{K} . For example, if \mathcal{K} is the ℓ_1 -ball then $\mathcal{P}_{\mathcal{K}}$ is simply soft thresholding with a value that varies depending on the projected vector [26]. Note the similarity to the proximal mapping in ISTA with fas the ℓ_1 -norm, which is also the soft thresholding operation but with a fixed threshold (6). This similarity is not unique to the ℓ_1 -norm case but happens also for other types of f such as the ℓ_0 pseudo-norm and the nuclear norm. The step size μ is assumed to be constant for the sake of simplicity, as in (5). In both methods it may vary between iterations.

PGD is a generalization of the iterative hard thresholding (IHT) algorithm, which was developed for \mathcal{K} being the set of sparse vectors [10]. This important method has been analyzed in various works. For example, for standard sparsity in [10], for sparsity patterns that belong to a certain model in [4], for a general union of subspaces in [9], for nonlinear measurements in [5], and more recently in [47] for a set of the form

$$\mathcal{K} = \left\{ \mathbf{z} \in \mathbb{R}^d : f(\mathbf{z}) \le R \right\}$$

The formulation (8) generalizes the special cases above. For example, if $f(\cdot) = \|\cdot\|_0$ and R is the sparsity level then we have the IHT method from [10]; when f counts the number of non-zeros of only certain sparsity patterns, which are bounded by R, we have the model-based IHT of [4]. PGD may also be applied to non-linear inverse problems [47], [66].

Theorem 2.5 below provides convergence guarantees on PGD (it is the noiseless version of Theorem 1.2 in [47]). Before presenting the result, we introduce several properties of the set \mathcal{K} and some basic lemmas.

Definition 2.1 (Descent set and tangent cone): The descent set of the function f at a point x is defined as

$$D_f(\mathbf{x}) = \left\{ \mathbf{h} \in \mathbb{R}^d : f(\mathbf{x} + \mathbf{h}) \le f(\mathbf{x}) \right\}.$$
(9)

The tangent cone $C_f(\mathbf{x})$ at a point \mathbf{x} is the conic hull of $D_f(\mathbf{x})$, i.e., the smallest closed cone $C_f(\mathbf{x})$ satisfying $D_f(\mathbf{x}) \subseteq C_f(\mathbf{x})$.

For concise writing, below we denote $D_f(\mathbf{x})$ and $C_f(\mathbf{x})$ as D and C, respectively.

Lemma 2.2 (Lemma 6.2 in [47]): Let $\mathbf{v} \in \mathbb{R}^d$ and $C \subset \mathbb{R}^d$ be a closed cone. Then

$$\|\mathcal{P}_C(\mathbf{v})\| = \sup_{\mathbf{u}\in C\cap\mathbb{B}^d} \mathbf{u}^*\mathbf{v}.$$
 (10)

Lemma 2.3: If for $\mathbf{x} \in \mathbb{R}^d$, $\mathcal{K} = {\mathbf{z} \in \mathbb{R}^d : f(\mathbf{z}) \le f(\mathbf{x})} \subset \mathbb{R}^d$ is a closed set, then for all $\mathbf{v} \in \mathbb{R}^d$,

$$\mathcal{P}_{\mathcal{K}}(\mathbf{x} + \mathbf{v}) - \mathbf{x} = \mathcal{P}_{\mathcal{K} - \{\mathbf{x}\}}(\mathbf{v}) = \mathcal{P}_D(\mathbf{v}).$$
(11)

 $^{^{2}}$ We present the more general version [55] that can be used for any signal model and not only for sparsity.

Proof: From the definition of the descent cone we have $D = \{\mathbf{h} \in \mathbb{R}^d : f(\mathbf{h} + \mathbf{x}) \leq f(\mathbf{x})\} = \{\mathbf{z} - \mathbf{x} : f(\mathbf{z}) \leq f(\mathbf{x})\} = \{\mathbf{z} - \mathbf{x} : \mathbf{z} \in \mathcal{K}\} = \mathcal{K} - \{\mathbf{x}\}, \text{ where the second equality follows from a simple change of variables, and the last ones from the definitions of the set <math>\mathcal{K}$ and the Minkowski difference. Therefore, projecting onto D is equivalent to a projection onto $\mathcal{K} - \{\mathbf{x}\}.$

Lemma 2.4 (Lemma 6.4 in [47]): Let D and C be a nonempty and closed set and cone, respectively, such that $0 \in D$ and $D \subseteq C$. Then for all $\mathbf{v} \in \mathbb{R}^d$

$$\|\mathcal{P}_D(\mathbf{v})\| \le \kappa_f \, \|\mathcal{P}_C(\mathbf{v})\|\,,\tag{12}$$

where $\kappa_f = 1$ if D is a convex set and $\kappa_f = 2$ otherwise.

We now introduce the convergence rate provided in [47] for PGD. For brevity, we present only its noiseless version.

Theorem 2.5 (Noiseless version of Theorem 1.2 in [47]): Let $\mathbf{x} \in \mathbb{R}^d$, $f : \mathbb{R}^d \to \mathbb{R}$ be a proper function, $\mathcal{K} = \{\mathbf{z} \in \mathbb{R}^d : f(\mathbf{z}) \leq f(\mathbf{x})\}, C = C_f(\mathbf{x})$ the tangent cone of the function f at point \mathbf{x} , $\mathbf{M} \in \mathbb{R}^{m \times d}$ and $\mathbf{y} = \mathbf{M}\mathbf{x}$ a vector containing m linear measurements. Assume we are using PGD with \mathcal{K} to recover \mathbf{x} from \mathbf{y} . Then the estimate \mathbf{z}_t at the tth iteration (initialized with $\mathbf{z}_0 = 0$) obeys

$$\|\mathbf{z}_t - \mathbf{x}\| \le (\kappa_f \rho(C))^t \|\mathbf{x}\|, \tag{13}$$

where κ_f is defined in Lemma 2.4, and

$$\rho(C) = \rho(\mu, \mathbf{M}, f, \mathbf{x}) = \sup_{\mathbf{u}, \mathbf{v} \in C \cap \mathbb{B}^d} \mathbf{u}^* \left(\mathbf{I} - \mu \mathbf{M}^* \mathbf{M} \right) \mathbf{v}, \quad (14)$$

is the convergence rate of PGD.

C. Gaussian mean width

When **M** is a random matrix with i.i.d. Gaussian distributed entries $\mathcal{N}(0, 1)$, it has been shown in [47] that the convergence rate $\rho(C)$ is tightly related to the dimensionality of the set (model) **x** resides in. A very useful expression for measuring the "intrinsic dimensionality" of sets is the (Gaussian) mean width.

Definition 2.6 (Gaussian mean width): The Gaussian mean width of a set Υ is defined as

$$\omega(\Upsilon) = E[\sup_{\mathbf{v}\in\Upsilon\cap\mathbb{B}^d} \langle \mathbf{g}, \mathbf{v} \rangle], \quad \mathbf{g} \sim \mathcal{N}(0, \mathbf{I}).$$
(15)

Two variants of this measure are generally used. The cone Gaussian mean width, $\omega_C = \omega(C)$, which measures the dimensionality of the tangent cone $C = C_f(\mathbf{x})$; and the set Gaussian mean width, $\omega_{\mathcal{K}} = \omega(\mathcal{K} - \mathcal{K})$, which is related directly to the set \mathcal{K} through its Minkowski difference $\mathcal{K} - \mathcal{K} = \{\mathbf{z} - \mathbf{v} : \mathbf{z}, \mathbf{v} \in \mathcal{K}\}$. The cone Gaussian mean width relies on both the set \mathcal{K} (through f) and a specific target point x, while the set Gaussian mean width considers only \mathcal{K} . On the other hand, the dependence of ω_C on \mathcal{K} is indirect via the descent set at the point x. There is a series of works, which developed convergence and reconstruction guarantees for various methods based on ω_C [1], [20], [47], and others that rely on $\omega_{\mathcal{K}}$ [51], [57]. The first (ω_C) is mainly employed in the case of convex functions f, which are used to relax the non-convex set in which \mathbf{x} resides. In this setting, often D is convex and $\mathbf{x} \in \mathcal{K}$.

As an example of ω_C consider the case in which \mathcal{K} is the ℓ_1 -ball and \mathbf{x} is a k-sparse vector. Then $\omega_C \simeq \sqrt{2k \log(d/k)}$. If we add constraints on \mathbf{x} such as having a tree structure, i.e., belonging to the set

$$\hat{\mathcal{K}} = \{ \mathbf{z} \in \mathbb{R}^d : \|\mathbf{z}\|_0 \le \|\mathbf{x}\|_0 \& \mathbf{z} \text{ obeys a tree structure} \}, (16)$$

where an entry may be non-zero only if its parent node is nonzero, then the value of ω_C does not change. Although the definition of $\omega_{\mathcal{K}}$ is very similar to ω_C , it yields different results. For \mathcal{K} the set of k-sparse vectors $\omega_{\mathcal{K}} = O(\sqrt{k \log(d/k)})$, while for (16), $\omega_{\hat{\mathcal{K}}} = O(\sqrt{k})$. The first result is similar to the expression of ω_C for the ℓ_1 ball with a k-sparse vector x, yet, the second provides a better measure of the set $\hat{\mathcal{K}}$ in (16).

D. PGD convergence rate and the cone Gaussian mean width

In [47], it has been shown that the smaller ω_C , the faster the convergence. More specifically, if *m* is very close to ω_C , then we may apply PGD with a step-size $\mu = \frac{1}{(\sqrt{d} + \sqrt{m})^2} \simeq \frac{1}{d}$ and have a convergence rate of (Theorem 2.4 in [47])

$$\rho(C) = 1 - O\left(\frac{\sqrt{m} - \omega_C}{m + d}\right). \tag{17}$$

If ω_C is smaller than \sqrt{m} by a certain constant factor, then we may apply PGD with a larger step size $\mu \simeq \frac{1}{m}$, which leads to improved convergence (Theorem 2.2 in [47])

$$\rho(\mathcal{K}) = O\left(\frac{\omega_C}{\sqrt{m}}\right). \tag{18}$$

These relationships rely on the fact that with larger m the eigenvalues of $\mathbf{I} - \mu \mathbf{M}^T \mathbf{M}$ (after projection onto C, see (14)) are better positioned such that it is possible to improve convergence by increasing μ .

Both (17) and (18) set a limit on the minimal value m for which PGD iterations converge to \mathbf{x} , namely $m = O(\omega_C^2)$. This implies that $m \gtrsim 2k \log(d/k)$ (bigger than approximately $2k \log(d/k)$) for \mathcal{K} as the ℓ_1 -ball and a k-sparse vector \mathbf{x} . This is known to be a tight condition. See more examples for this relationship between ω_C and m in [20].

The connections in (17) and (18) between $\rho(C)$ and ω_C are not unique only to the case that **M** is a random Gaussian matrix. Similar relationships hold for many other types of matrices [47].

III. PGD THEORY BASED ON THE PROJECTION SET

While Theorem 2.5 covers many sets \mathcal{K} , there are interesting examples that are not included in it such as the set of ksparse vectors corresponding to f being the ℓ_0 pseudo-norm, which is not a proper function. Even if we ignore this condition and try to use the result of Theorem 2.5 in the case that **M** is a random Gaussian matrix we face a problem. Using the relationship between $\rho(C)$ and the Gaussian mean width ω_C in (17) and (18), and the fact that in this case $\omega_C = \sqrt{d}$, we get the condition m > d. This demand on m is inferior to existing theory that in this scenario guarantees convergence with $m = O(k \log(d/k) [10]$.

One way to overcome this problem is by considering the convex-hull of the set of k-sparse vectors with bounded ℓ_2

norm. In this case $\omega_C = O(\sqrt{k \log(d/k)})$ [51]. However, as mentioned above, guarantees for PGD exist for the k-sparse case without a bound on the ℓ_2 -norm.

A similar phenomenon also occurs with the set of sparse vectors with a tree structure $\hat{\mathcal{K}}$ (see (16)), where again $\omega_C = \sqrt{d}$ implying m = O(d). Yet, from the work in [4], we know that in this setting it is sufficient to choose m = O(k). Note that for $\hat{\mathcal{K}}$, the set Gaussian mean width is $\omega_{\hat{\mathcal{K}}} = \sqrt{k}$. If we would have relied on it instead of on ω_C in the bound for the required size of m, it would have coincided with [4].

In order to address these deficiencies in the convergence rate, we provide a variant of Theorem 2.5 that relies on the set \mathcal{K} directly through the Minkowski difference $\mathcal{K} - \mathcal{K}$ in lieu of C. For simplicity we present only the noiseless case but the extension to the noisy setting can be performed using the strategy in [47].

Theorem 3.1: Let $\mathbf{x} \in \mathcal{K}$, $\mathcal{K} \subset \mathbb{R}^d$ be a closed cone, $\mathbf{M} \in \mathbb{R}^{m \times d}$ and $\mathbf{y} = \mathbf{M}\mathbf{x}$ a vector containing *m* linear measurements. Assume we are using PGD with \mathcal{K} to recover \mathbf{x} from \mathbf{y} . Then the estimate \mathbf{z}_t at the *t*th iteration (initialized with $\mathbf{z}_0 = 0$) obeys

$$\|\mathbf{z}_t - \mathbf{x}\| \le (\kappa_{\mathcal{K}} \rho(\mathcal{K}))^t \|\mathbf{x}\|, \qquad (19)$$

where $\kappa_{\mathcal{K}} = 1$ if \mathcal{K} is convex and $\kappa_{\mathcal{K}} = 2$ otherwise, and

$$\rho(\mathcal{K}) = \rho(\mu, \mathbf{M}, \mathcal{K}) = \sup_{\mathbf{u}, \mathbf{v} \in (\mathcal{K} - \mathcal{K}) \cap \mathbb{B}^d} \mathbf{u}^* \left(\mathbf{I} - \mu \mathbf{M}^* \mathbf{M} \right) \mathbf{v}, \quad (20)$$

is the convergence rate of PGD.

Proof: We repeat similar steps to the ones in the proof of Theorem 1.2 in [47].

We start by noting that the PGD error at iteration t + 1 is,

$$\begin{aligned} \|\mathbf{z}_{t+1} - \mathbf{x}\| &= \|\mathcal{P}_{\mathcal{K}}\left(\mathbf{z}_{t} + \mu \mathbf{M}^{*}(\mathbf{y} - \mathbf{M}\mathbf{z}_{t})\right) - \mathbf{x}\| \quad (21) \\ &= \|\mathcal{P}_{D}\left(\left(\mathbf{I} - \mu \mathbf{M}^{*}\mathbf{M}\right)\left(\mathbf{z}_{t} - \mathbf{x}\right)\right)\|, \end{aligned}$$

where the last inequality is due to Lemma 2.3 and the fact that $\mathbf{y} = \mathbf{M}\mathbf{x}$. Since \mathcal{K} is a closed cone, also the Minkowski difference $\mathcal{K} - \mathcal{K}$ is a closed cone. Moreover, $D \subset \mathcal{K} - \mathcal{K}$ as $\mathbf{x} \in \mathcal{K}$. Thus, following Lemma 2.4 we have

$$\|\mathbf{z}_{t+1} - \mathbf{x}\| \le \kappa_{\mathcal{K}} \|\mathcal{P}_{\mathcal{K}-\mathcal{K}} \left(\left(\mathbf{I} - \mu \mathbf{M}^* \mathbf{M}\right) \left(\mathbf{z}_t - \mathbf{x}\right) \right) \|$$
(22)

$$\leq \sup_{\substack{\mathbf{v} \in \mathbb{R}^{d} \text{ s.t.} \\ \|\mathcal{P}_{\mathcal{K}}(\mathbf{v}) - \mathbf{x}\| \leq \|\mathbf{z}_{t} - \mathbf{x}\|}} \kappa_{\mathcal{K}} \|\mathcal{P}_{\mathcal{K}-\mathcal{K}}\left((\mathbf{I} - \mu \mathbf{M}^{*}\mathbf{M})\left(\mathcal{P}_{\mathcal{K}}(\mathbf{v}) - \mathbf{x}\right)\right)\|$$

$$\leq \sup_{\substack{\mathbf{v} \in \mathbb{R}^{d} \text{ s.t.} \\ \|\mathcal{P}_{D}(\mathbf{v} - \mathbf{x})\| \leq \|\mathbf{z}_{t} - \mathbf{x}\|}} \kappa_{\mathcal{K}} \|\mathcal{P}_{\mathcal{K}-\mathcal{K}}\left((\mathbf{I} - \mu \mathbf{M}^{*}\mathbf{M})\left(\mathcal{P}_{D}(\mathbf{v} - \mathbf{x})\right)\right)\|,$$

where the second inequality is due to the fact that \mathbf{z}_t is of the form $\mathcal{P}_{\mathcal{K}}(\mathbf{v})$ for some vector \mathbf{v} , and the last inequality follows from Lemma 2.3.

Noticing that the constraint $\|\mathcal{P}_D(\mathbf{v} - \mathbf{x})\| \leq \|\mathbf{z}_t - \mathbf{x}\|$ is equivalent to $\mathbf{v} - \mathbf{x} \in D \cap \mathbb{B}^d_{\|\mathbf{z}_t - \mathbf{x}\|}$ (where $\mathbb{B}^d_{\|\mathbf{z}_t - \mathbf{x}\|}$ is the ℓ_2 -ball of radius $\|\mathbf{z}_t - \mathbf{x}\|$) and using the relation $D \subset \mathcal{K} - \mathcal{K}$ leads to

$$\begin{aligned} \|\mathbf{z}_{t+1} - \mathbf{x}\| & (23) \\ \leq \sup_{\mathbf{v} \in (\mathcal{K} - \mathcal{K}) \cap \mathbb{B}^d} \kappa_{\mathcal{K}} \|\mathcal{P}_{\mathcal{K} - \mathcal{K}} \left((\mathbf{I} - \mu \mathbf{M}^* \mathbf{M}) \mathbf{v} \right) \| \|\mathbf{z}_t - \mathbf{x}\| \\ \leq \sup_{\mathbf{v}, \mathbf{u} \in (\mathcal{K} - \mathcal{K}) \cap \mathbb{B}^d} \kappa_{\mathcal{K}} \|\mathbf{u}^* \left((\mathbf{I} - \mu \mathbf{M}^* \mathbf{M}) \mathbf{v} \right) \| \|\mathbf{z}_t - \mathbf{x}\|, \end{aligned}$$

where the last inequality follows from Lemma 2.2. Using the definition of $\rho(\mathcal{K})$ and applying the inequality in (23) recursively leads to the desired result.

When M is a random Gaussian matrix, the relationships in (17) and (18) hold with $\rho(\mathcal{K})$ and $\omega_{\mathcal{K}}$ replacing $\rho(C)$ and ω_{C} respectively. This implies that we need $m = O(\omega_{\mathcal{K}}^{2})$ for convergence. This result is in line with the conditions on mthat appear in previous works for k-sparse vectors [10], for which $\omega_{\mathcal{K}} = O(\sqrt{k \log(d/k)})$, and for sparse vectors with tree structure [4], where $\omega_{\mathcal{K}} = O(\sqrt{k})$.

As discussed in Section II-C, the measure $\omega_{\mathcal{K}}$ is related directly to the set \mathcal{K} (may be non-convex) in which x resides. Thus, it provides a better measure for the complexity of \mathcal{K} when it is unbounded or has some specific structure as is the case for sparsity with tree structure [57]. In such settings, Theorem 3.1 should be favored over Theorem 2.5.

Notice that if $\mathbf{x} \in \mathcal{K}$, then we have $D \subset \mathcal{K} - \mathcal{K}$. Thus, in the settings that D is convex and $\mathbf{x} \in \mathcal{K}$, we have $C = D \subset \mathcal{K} - \mathcal{K}$ implying that $\omega_C \leq \omega_{\mathcal{K}}$; when **M** is random Gaussian, this also implies $\rho(C) \leq \rho(\mathcal{K})$. Therefore, in this scenario Theorem 2.5 has an advantage over Theorem 3.1.

IV. INEXACT PROJECTED GRADIENT DESCENT (IPGD)

It may happen that the function f or the set \mathcal{K} are too loose for describing x. Instead, we may select a set $\hat{\mathcal{K}}$ that better characterizes x and therefore leads to a smaller ω , resulting in faster convergence. This improvement can be very significant; smaller ω both improves the convergence rate and allows using a larger step-size (see Section II-D).

For example, consider the case of a k-sparse vector \mathbf{x} , whose sparsity pattern obeys a tree structure. If we ignore the structure in \mathbf{x} and choose f as the ℓ_0 or ℓ_1 norms, then the mean widths are $\omega_{\mathcal{K}} = O(k \log(d/k))$ [51] and $\omega_C \simeq 2(k \log(d/k))$ [20] respectively. However, if we take this structure into account and use the set of k-sparse vectors with tree structure (see (16)), then $\omega_{\hat{\mathcal{K}}} = O(k)$ [57]. As mentioned above, this improvement may be significant especially when m is very close to $\omega_{\mathcal{K}}$. Such an approach was taken in the context of model-based compressed sensing [4], where it is shown that faster convergence is achieved by projecting onto the set of k-sparse vectors with tree structure instead of the standard k-sparse set.

A related study [67] showed that it is enough to use a small number of Gaussians to represent all the patches in natural images instead of using a dictionary that spans a much larger union of subspaces. This work relied on Gaussian Mixture Models (GMM), whose mean width scales proportionally to the number of Gaussians used, which is significantly smaller than the mean width of the sparse model.

A. Inexact projection

A difficulty often encountered is that the projection onto \mathcal{K} , which may even be unknown, is more complex to implement than the projection onto \mathcal{K} . The latter can be easier to project onto but provides a lower convergence rate.

Thus, in this work we introduce a technique that compromises between the reconstruction error and convergence speed by using PGD with an inexact "projection" that projects onto a set that is approximately as small as $\hat{\mathcal{K}}$ but yet is as computationally efficient as the projection onto \mathcal{K} . In this way, the computational complexity of each projected gradient descent iteration remains the same while the convergence rate becomes closer to that of the more complex PGD with a projection onto $\hat{\mathcal{K}}$.

The "projection" we propose is composed of a simple operator p (e.g., a linear or an element-wise function) and the projection onto \mathcal{K} , $\mathcal{P}_{\mathcal{K}}$, such that it introduces only a slight distortion into x. In particular, we require the following:

1) The projection condition for convex \mathcal{K} : If \mathcal{K} is convex, then we require

$$\|\mathbf{x} - \mathcal{P}_{\mathcal{K}}(p(\mathbf{x}))\| \le \epsilon \|\mathbf{x}\|.$$
(24)

Due to Lemma 2.3, this is equivalent to

$$\left\|\mathcal{P}_{D}\left(\mathbf{x}-p(\mathbf{x})\right)\right\| \leq \epsilon \left\|\mathbf{x}\right\|.$$
(25)

From the fact that $\|\mathcal{P}_D(\mathbf{x} - p(\mathbf{x}))\| \leq \|\mathbf{x} - p(\mathbf{x})\|$, it is sufficient that

$$\|\mathbf{x} - p(\mathbf{x})\| \le \epsilon \|\mathbf{x}\|, \tag{26}$$

to ensure (24). Examples for projections that satisfy condition (24) are given hereafter in sections IV-B and VI-B.

2) The projection condition for non-convex \mathcal{K} : In the case that \mathcal{K} is non-convex, we require

$$\left\|\mathcal{P}_{\mathcal{K}}\left(p\mathbf{v}-p\mathbf{x}\right)-\mathcal{P}_{\mathcal{K}}\left(p\mathbf{v}-\mathbf{x}\right)\right\|\leq\epsilon\left\|\mathbf{x}\right\|,\forall\mathbf{v}\in\mathbb{R}^{d}.$$
 (27)

Due to Lemma 2.3 and a simple change of variables, (27) is equivalent to

$$\left\|\mathcal{P}_{D}\left(p\mathbf{v}-\mathbf{x}+p\mathbf{x}\right)-\mathcal{P}_{D}\left(p\mathbf{v}\right)\right\|\leq\epsilon\left\|\mathbf{x}\right\|,\forall\mathbf{v}\in\mathbb{R}^{d},\quad(28)$$

which by another simple change of variables is the same as

$$\left\|\mathcal{P}_{D}\left(p\mathbf{v}-\mathbf{x}\right)-\mathcal{P}_{D}\left(p\mathbf{v}-p\mathbf{x}\right)\right\|\leq\epsilon\left\|\mathbf{x}\right\|,\forall\mathbf{v}\in\mathbb{R}^{d}.$$
 (29)

An example for a projection that satisfies condition (27) is provided in Section VI-A.

B. Inexact PGD

Plugging the inexact projection into the PGD step results in the proposed *inexact* PGD (IPGD) iteration (compare to (8))

$$\mathbf{z}_{t+1} = \mathcal{P}_{\mathcal{K}}\left(p\left(\mathbf{z}_{t}\right) + \mu p\left(\mathbf{M}^{*}(\mathbf{y} - \mathbf{M}\mathbf{z}_{t})\right)\right).$$
(30)

To motivate this algorithm consider the problem of spectral compressed sensing [25], in which one wants to recover a sparse representation in a dictionary that has high local coherence. It has been shown that if the non-zeros in the representation are far from each other then it is easier to obtain good recovery [17].

Let M be a two times redundant DCT dictionary and $\tilde{\mathbf{x}}$ be a k-sparse vector, with sparsity k = 2, of dimension d = 128, such that the minimal distance (with respect to the location in the vector) between non-zero neighboring coefficients in it is greater than 5 (indices) and the value in each non-zero coefficient is generated from the normal distribution. We construct the vector \mathbf{x} by adding to $\tilde{\mathbf{x}}$ random Gaussian values with zero mean and variance $\sigma^2 = 0.05$ at

the neighboring coefficients of each non-zero entry in $\tilde{\mathbf{x}}$ with (location) distance 1 or 4 (two different experiments).

As mentioned above, a better reconstruction is achieved by estimating $\tilde{\mathbf{x}}$ from $\mathbf{M}\tilde{\mathbf{x}}$ than by estimating \mathbf{x} from $\mathbf{M}\mathbf{x}$ due to the highly correlated columns in M. A common practice to improve the recovery in such a case is to force the recovery algorithm to select a solution with separated coefficients. In our context it is simply using the IPGD with a projection onto the ℓ_1 ball and $p(\cdot)$ that keeps at most only one dominant entry (in absolute value) in every neighborhood of size 5 in a given representation by zeroing out the other values. The operator p causes an error in the model (with $\epsilon\simeq 0.05\sqrt{2}\simeq 0.1$) and therefore reaches a slightly higher final error than PGD with projection onto the ℓ_1 ball. Compared to PGD, IPGD projects onto a simpler set with a smaller Gaussian mean width, thus, attaining faster convergence at the first iterations, where the approximation error is still significantly larger than ϵ as can be seen in Fig. 2(a). When the coherence is larger (as in the case of added coefficients at distance 1), the advantage of IPGD over PGD is more significant.

In some cases IPGD may even attain a lower final recovery error compared to PGD. For example, consider the case of M being a four times redundant DCT dictionary and x generated as above but with k = 4. Due to the larger redundancy in the dictionary, the coherence is larger in this case. Thus, the recovery of x is harder. Here, PGD with a projection onto the ℓ_1 ball converges slower and reaches a large error due to the high correlations between the atoms. Using IPGD with the ℓ_1 ball and a projection $p(\cdot)$ that keeps at most only one dominant entry (in absolute value) in every neighborhood of size 5, leads both to faster convergence and better final accuracy as can be seen in Fig. 2(b).

V. IPGD CONVERGENCE ANALYSIS

We turn to analyze the performance of IPGD. For simplicity of the discussion, we analyze the convergence of this technique only for a linear operator p and the noiseless setting, i.e., e = 0. The extension to other types of operators and the noisy case is straightforward by arguments similar to those used in [47] for treating the noise term and other classes of matrices.

We present two theorems on the convergence of IPGD. The first result provides a bound in terms of $\rho(C)$ (i.e., depends on ω_C if **M** is a random Gaussian matrix) for the case that D is convex corresponding to $\kappa_f = 1$ in Theorem 2.5; the second provides a bound in terms of $\rho(K)$ (i.e., depends on $\omega_{\mathcal{K}}$ if **M** is a random Gaussian matrix) when \mathcal{K} is a closed cone but not necessarily convex. The proofs of both theorems are deferred to appendices A and B.

Theorem 5.1: Let $\mathbf{x} \in \mathbb{R}^d$, $f : \mathbb{R}^d \to \mathbb{R}$ be a proper function, $\mathcal{K} = \{\mathbf{z} \in \mathbb{R}^d : f(\mathbf{z}) \leq f(\mathbf{x})\}, D = D_f(\mathbf{x}) \text{ and } C = C_f(\mathbf{x})$ the descent set and the tangent cone of the function f at point \mathbf{x} respectively, $p(\cdot)$ a linear operator satisfying (25), $\mathbf{M} \in \mathbb{R}^{m \times d}$ and $\mathbf{y} = \mathbf{M}\mathbf{x}$ a vector containing m linear measurements. Assume we are using IPGD with \mathcal{K} and p to recover \mathbf{x} from \mathbf{y} and that D is convex. Then the estimate \mathbf{z}_t at the tth iteration

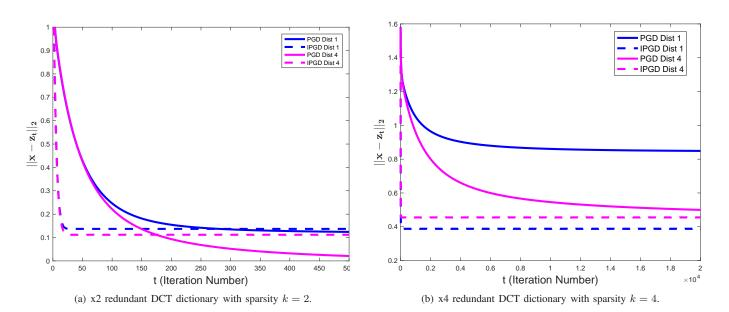


Fig. 2. Reconstruction error as a function of iterations for sparse recovery with a dictionary with high coherence between neighboring atoms. The sparse representation in the dictionary is generated such that there are three correlated neighboring atoms close to each other with location distance 1 or 4. PGD is applied with \mathcal{K} being the ℓ_1 ball. IPGD is used with the same \mathcal{K} and p being a non-linear function that for a given vector keeps at most only one dominant entry in every neighborhood of fixed size (zeroing the smaller values). This shows that IPGD may accelerate convergence compared to PGD and in some cases (right figure) even achieve lower recovery error.

(initialized with $\mathbf{z}_0 = 0$) obeys

$$\|\mathbf{z}_{t} - \mathbf{x}\| \leq \left((\rho_{p}(C))^{t} + \frac{1 - (\rho_{p}(C))^{t}}{1 - \rho_{p}(C)} (2 + \rho_{p}(C))\epsilon \right) \|\mathbf{x}\|,$$

where

$$\rho_p(C) = \rho(\mu, \mathbf{M}, f, p, \mathbf{x})$$

= sup
 $\mathbf{u}, \mathbf{v} \in C \cap \mathbb{B}^d$ $p(\mathbf{u})^* (\mathbf{I} - \mu \mathbf{M}^* \mathbf{M}) p(\mathbf{v})$

is the "effective convergence rate" of IPGD for small ϵ .

Theorem 5.2: Let $\mathbf{x} \in \mathcal{K}$, $\mathcal{K} \subset \mathbb{R}^d$ be a closed cone, $p(\cdot)$ a linear operator satisfying (27), $\mathbf{M} \in \mathbb{R}^{m \times d}$ and $\mathbf{y} = \mathbf{M}\mathbf{x}$ a vector containing m linear measurements. Assume we are using IPGD with \mathcal{K} and p to recover \mathbf{x} from \mathbf{y} . Then the estimate \mathbf{z}_t at the *t*th iteration (initialized with $\mathbf{z}_0 = 0$) obeys

$$\|\mathbf{z}_{t} - \mathbf{x}\| \leq \left(\left(\kappa_{\mathcal{K}} \rho_{p}(\mathcal{K}) \right)^{t} + \frac{1 - \left(\kappa_{\mathcal{K}} \rho_{p}(\mathcal{K}) \right)^{t}}{1 - \kappa_{\mathcal{K}} \rho_{p}(\mathcal{K})} \gamma \right) \|\mathbf{x}\|, \quad (31)$$

where $\kappa_{\mathcal{K}}$ and $\rho(K)$ are defined in Theorem 3.1,

$$\gamma \triangleq (2\rho(\mathcal{K})\kappa_{\mathcal{K}} + \rho_p(\mathcal{K})\kappa_{\mathcal{K}} + 1)\epsilon, \qquad (32)$$

and

$$\rho_p(\mathcal{K}) = \rho(\mu, \mathbf{M}, \mathcal{K}, p)$$
(33)
=
$$\sup_{\mathbf{u}, \mathbf{v} \in (\mathcal{K} - \mathcal{K}) \cap \mathbb{B}^d} p(\mathbf{u})^* (\mathbf{I} - \mu \mathbf{M}^* \mathbf{M}) p(\mathbf{v})$$

is the "effective convergence rate" of IPGD for small ϵ .

Theorems 5.1 and 5.2 imply that if ϵ is small enough (compared to ρ_p^t , where t is the iteration number and ρ_p is defined in (33)) then IPGD has an effective convergence rate of $\rho_p = \rho_p(C)$ when D is convex, and $\rho_p = \kappa_{\mathcal{K}}\rho_p(\mathcal{K})$ in the case that \mathcal{K} is a closed cone but not necessarily convex.

Note that if $p = \mathbf{I}$ then $\epsilon = 0$ and our results coincide with theorems 2.5 and 3.1.

As we shall see hereafter, for some operators p the rate ρ_p may be significantly smaller than $\rho(C)$ and $\rho(\mathcal{K})$. The smaller the set that p maps to, the smaller ρ_p becomes. At the same time, when p maps to smaller sets it usually provides a "coarser estimate" and thus the approximation error ϵ in (25) and (27) increases. Thus, IPGD allows us to tradeoff approximation error ϵ and improved convergence ρ_p .

The error term in theorems 5.1 and 5.2 at iteration t is comprised of two components. The first goes to zero as t increases while the second increases with iterations and is on the order of ϵ . The fewer iterations we perform the larger ϵ we may allow. An alternative perspective is that the larger the reconstruction error we can tolerate, the larger ϵ may be and thus we require fewer iterations. Therefore, the projection p introduces a tradeoff. On the one hand, it leads to an increase in the reconstruction error. On the other hand, it simplifies the projected set, which leads to faster convergence (to a solution with larger error).

The works in [35], [36], [39] use a similar concept of nearoptimal projection (compared to [4] that assumes only exact projections). The main difference between these contributions and ours is that these papers focus on specific models, while we present a general framework that is not specific to a certain low-dimensional prior. In addition, in these papers the projection is performed to make it possible to recover a vector from a certain low-dimensional set, while in this work the main purpose of our inexact projections is to accelerate the convergence within a limited number of iterations. For a larger number of iterations these projections may not lead to a good reconstruction error.

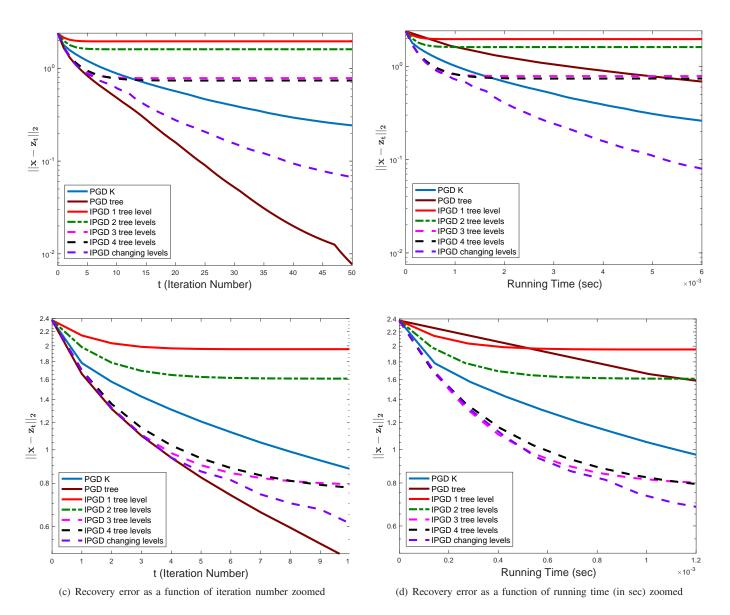


Fig. 3. Reconstruction error as a function of the iterations (left) and the running time (right) for recovering a sparse vector with tree structure. Since we initialize all algorithms with the zero vector, the error at iteration/time zero is $||\mathbf{x}||$. Zoomed version of the first 10 iterations and first 1ms appears in the bottom row. This figure demonstrates the convergence rate of PGD with projections onto the sparse set and sparse tree set compared to IPGD with p that projects onto a certain number of levels of the tree and IPGD with changing p that projects onto an increasing number of levels as the iterations proceed. Note that while PGD with a projection onto a tree structure converges faster than IPGD as a function of the number of iterations (left figure), it converges slower than IPGD if we take into account the actual run time of each iteration, as shown in the right figure, due to the higher complexity of the PGD projections.

VI. EXAMPLES

This section presents examples of IPGD with an operator p that accelerates the convergence of PGD for a given set \mathcal{K} .

A. Sparse recovery with tree structure

To demonstrate our theory we consider a variant of the k-sparse set with tree structure in (16) that has smaller weights in the lower nodes of the tree. We generate a k-sparse vector $\mathbf{x} \in \mathbb{R}^{127}$ with k = 13 and a sparsity pattern that obeys a tree structure. Moreover, we generate the non-zero entries in \mathbf{x} independently from a Gaussian distribution with zero mean and variance $\sigma^2 = 1$ if they are at the first two levels of the tree and $\sigma^2 = 0.2^2$ for the rest. The best way to recover x is by using a projection onto the set $\hat{\mathcal{K}}$ in (16), which is the strategy proposed in the context of model-based compressed sensing [4]. Yet, this projection requires some additional computations at each iteration [4]. Our technique suggests to approximate it by a linear projection onto the first levels of the tree (a simple operation) followed by a projection onto $\mathcal{K} = \{\mathbf{z} : \|\mathbf{z}\|_0 \le k\}$.

The more levels we add in the projection p, the smaller the approximation error ϵ turns out to be. More specifically, it is easy to show that ϵ in (27) is bounded by two times the energy of the entries eliminated from x divided by the total energy of x, i.e., by $2\frac{\|p(\mathbf{x}) - \mathbf{x}\|}{\|\mathbf{x}\|}$. Clearly, the more layers we add the smaller ϵ becomes. Yet, assuming that all nodes in each layer are selected with equal probability, the probability of selecting a node at layer l is equal to $\prod_{i=1}^{l} 0.5^{i-1}$, where we take into account the fact that a node can be selected only if all its forefathers have been chosen. Thus, the upper layers have more significant impact on the values of ϵ .

On the other hand, the convergence rate $\rho_p(\mathcal{K})$ for a projection with l layers is equivalent to the convergence rate for the set of vectors of size 2^l (denoted by \mathcal{K}_l). Thus, we get that $\rho_p(\mathcal{K}) = \rho(\mathcal{K}_l)$, which is dependent on the Gaussian mean width $\omega_{\mathcal{K}_l}$ that scales as $\max(kl, k \log(2^l/k))$. Clearly, when we take all the layers $l = \log(d)$ and we have $\omega_{\mathcal{K}_l} = \omega_{\mathcal{K}} = O(k \log(d/k))$.

Figure 3(a) presents the signal reconstruction error $(||\mathbf{x} - \mathbf{z}_t||_2)$ as a function of the number of iterations for PGD with the sets \mathcal{K} (IHT [10]) and $\hat{\mathcal{K}}$ (model-based IHT [4])³ and for the proposed IPGD with p that projects onto a different number of levels (1-5) of the tree. All algorithms use step size $\mu = \frac{1}{(\sqrt{d} + \sqrt{m})^2}$. It is interesting to note that if p projects only onto the first layer, then the algorithm does not converge as the resulting approximation error ϵ is too large. However, starting from the second layer, we get a faster convergence at the first iterations with p that projects onto a smaller set, which yields a smaller ρ . As the number of iterations increases, the more accurate projections achieve a lower reconstruction error, where the plateau attained is proportional to the approximation error of p as predicted by our theory.

This tradeoff can be used to further accelerate the convergence by changing the projection in IPGD over the iterations. Thus, in the first iterations we enjoy the fast convergence of the coarser projections and in the later ones we use more accurate projections that allow achieving a lower plateau. The last line in Fig. 3 demonstrates this strategy, where at the first iteration p is set to be a projection onto the first two levels, and then every four iterations another tree level is added to the projection until it becomes a projection onto all the tree levels (in this case IPGD coincides with PGD). Note that IPGD converges faster than PGD also when the projection in it becomes onto all the tree levels. This can be explained by the fact that typically convergence of non-linear optimization techniques depends on the initialization point [8].

While here we arbitrarily chose to add another level every fixed number of iterations, in general, a control set can be used for setting the number of iterations to be performed in each training level. We demonstrate this strategy in Section VII.

Since PGD with $\hat{\mathcal{K}}$ does not introduce an error in its projection and projects onto a precise set, it achieves the smallest recovery error throughout all iterations. Yet, as its projection is computationally demanding, it converges slower than IPGD if we take into account the run time of each iteration, as can been seen in Fig. 3(b). This clearly demonstrates the advantage of using simple projections with IPGD compared to accurate but more complex projections with PGD.

B. Sparse recovery with side information

Another possible strategy to improve reconstruction that relates to our framework is using side information about the

 $^3\mathrm{For}$ demonstration purposes we plot only the cases where model-based IHT converges to zero.

with DCT. with Haar. Fig. 4. House Image (top left) and a random patch selected from it (top right)

with the sorted magnitude (in log scale) of the representation of this patch in the DCT (bottom left) and Haar (bottom right) bases.

recovered signal, e.g., from estimates of similar signals. This approach was applied to improve the quality of MRI [31], [40], [62] and CT scans [21], and also in the general context of sparse recovery [33], [41], [61], [62].

We demonstrate this approach, in combination with our proposed framework, for the recovery of a sparse vector under the discrete cosine transform (DCT), given information of its representation under the Haar transform. Our sampling matrix is $\mathbf{M} = \mathbf{A}\mathbf{D}^*$, where $\mathbf{A} \in \mathbb{R}^{700 \times 1024}$ is a random matrix with i.i.d. normally distributed entries, D^* is the (unitary) DCT transform (that is applied on the signal before multiplying the DCT coefficients with the random matrix A) and D is the DCT dictionary. We use random patches of size 32×32 , normalized to have unit ℓ_2 norm, from the standard house image. Note that such a patch is not exactly sparse either in the Haar or the DCT domains. See Fig. 4 for an example of one patch of the house image. Without considering the side information of the Haar transform, one may recover x (a representation of a patch in the DCT basis) by using PGD with the set $\mathcal{K} = \{ \mathbf{z} : \|\mathbf{z}\|_1 \le \|\mathbf{x}\|_1 \}$. Given \mathbf{x} we may recover the patch **D**x.

Assume that someone gives us oracle side information on the set of Haar columns corresponding to the largest coefficients that contain 95% of the energy in a patch **Dx**. While there are many ways to incorporate the side information in the recovery, we show here how IPGD can be used for this purpose. Denoting by $\mathbf{P}_{\mathbf{x},95\%}^{oracle}$ the linear projection onto this set of columns, one may apply IPGD with $p = \mathbf{D}\mathbf{P}_{\mathbf{x},95\%}^{oracle}\mathbf{D}^*$ and \mathcal{K} . As $\|\mathbf{D}\mathbf{x}\| = \|\mathbf{x}\|$ (since **D** is unitary), we have that



(a) House image.

600

400

(c) Patch representation magnitudes

800 1000


10

10-2

10

10-6

200



(b) Patch from house image.

400 600

(d) Patch representation magnitudes

200

10

10

10

10⁻¹

10-20

1000

800

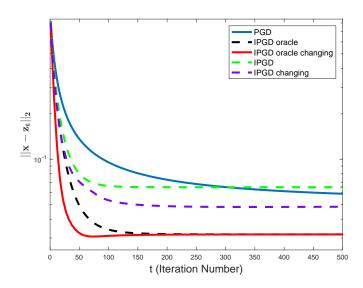


Fig. 5. Reconstruction error as a function of the iterations for sparse recovery with side information. This demonstrates the convergence rate of (i) PGD with a projection onto the ℓ_1 ball compared to (ii) IPGD with oracle side information on the columns of the representation of \mathbf{x} in the Haar basis; (iii) IPGD with oracle side information that projects onto an increasing number of columns from the Haar basis ordered according to their significance in representing \mathbf{x} ; (iv) IPGD with a projection onto the first 512 columns of that Haar basis; and (v) IPGD with a changing p that projects onto an increasing number of columns from the Haar basis.

 $\epsilon = 0.05$ in (24). Figure 5 compares between PGD with \mathcal{K} and IPGD with p and \mathcal{K} . We average over 100 different randomly selected sensing matrices and patches.

The number of columns in Haar that contain 95% of the energy is roughly d/2. Thus, the Gaussian mean width $\omega_p(C)$ in this case is roughly the width of the tangent cone of the ℓ_1 norm at a k-sparse vector in the space of dimension d/2, which is smaller than $\omega(C)_{\ell_1}(\mathbf{x})$. Thus, $\rho_p(C)$ is smaller than $\rho(C)$. Clearly, for less energy preserved in \mathbf{x} (i.e., bigger ϵ) we need less columns from Haar, which implies a smaller Gaussian mean width and a faster convergence rate $\rho_p(\mathcal{K})$. We have here a tradeoff between the approximation error we may allow ϵ and the convergence rate $\rho_p(\mathcal{K})$ that improves as ϵ increases.

Since projections onto smaller sets lead to faster convergence we suggest as in the previous example to apply PGD with an oracle projection that uses less columns from the Haar basis at the first iteration (i.e., has larger ϵ) and then adds columns gradually throughout the iterations. The third (red) line in Fig. 5 demonstrates this option, where the first iterations use a projection onto the columns that contain 50% of the energy of x and then every 5 iterations the next 50 columns correspoding to the coefficients with the largest energy are added. We continue until the columns span 95% of the energy of the signal. Thus, IPGD with changing projections converges faster than IPGD with a constant $p = \mathbf{DP}_{\mathbf{x},95\%}^{oracle}\mathbf{D}^*$ but reaches the same plateau.

Typically, oracle information on the coefficients of x in the Haar basis is not accessible. Even though, it is still possible to use common statistics of the data to accelerate convergence. For example, in our case it is known that most of the energy of the signal is concentrated in the low-resolution Haar filters.

Image	Bicubic	OMP	IHT	LIPGD
baboon	23.2	23.5	23.4	23.6
bridge	24.4	25.0	24.8	25.1
coastguard	26.6	27.1	26.9	27.2
comic	23.1	24.0	23.8	24.2
face	32.8	33.5	33.2	33.6
flowers	27.2	28.4	28.1	28.7
foreman	31.2	33.2	32.3	33.5
lenna	31.7	33.0	32.6	33.2
man	27.0	27.9	27.7	28.1
monarch	29.4	31.1	30.9	31.6
pepper	32.4	34.0	33.6	34.4
ppt3	23.7	25.2	24.6	25.5
zebra	26.6	28.5	28.0	28.9

TABLE I PSNR of super-resolution by bicubic interpolation and a pair of dictionaries with various sparse coding methods.

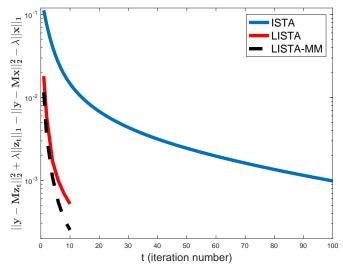


Fig. 6. The ℓ_1 loss as a function of the iterations of ISTA, LISTA and LISTA-MM applied on patches from the *house* image. This demonstrates the faster convergence of the proposed LISTA-MM compared to LISTA and the fast convergence of LISTA compared to ISTA.

Therefore, we propose to use IPGD with a projection p that projects onto the first 512 columns of the Haar basis. As before, it is possible to accelerate convergence by projecting first on a smaller number of columns and then increasing the number as the iterations proceed (in this case we add columns till IPGD coincides with PGD). These two options are presented in the fourth and fifth line of Fig. 5, respectively. Both of these options provide faster convergence, where IPGD with a fixed projection p incurs a higher error as it uses less accurate projections in the last iterations compared to PGD and IPGD with changing projections. The plateau of the latter is the same one of the regular PGD (which is not attained in the graph due to its early stop) but is achieved with a much smaller number of iterations.

VII. LEARNING THE PROJECTION – LEARNED IPGD (LIPGD)

In many scenarios, we may not know what type of simple operator p causes $\mathcal{P}_{\mathcal{K}}(p(\cdot))$ to approximate $\hat{\mathcal{K}}$ in the best

possible way. Therefore, a useful strategy is to learn p for a given dataset. Assuming a linear p, we may rewrite (30) as

$$\mathbf{z}_{t+1} = \mathcal{P}_{\mathcal{K}}\left(p\left(\mu\mathbf{M}^{*}\mathbf{y}\right) + p\left(\left(\mathbf{I} - \mu\mathbf{M}^{*}\mathbf{M}\right)\mathbf{z}_{t}\right)\right).$$
(34)

Instead of learning p directly, we may learn two matrices **A** and **U**, where the first replaces $p\mu \mathbf{M}^*$ and the second $p(\mathbf{I} - \mu \mathbf{M}^*\mathbf{M})$. This results in the iterations

$$\mathbf{z}_{t+1} = \mathcal{P}_{\mathcal{K}} \left(\mathbf{A} \mathbf{y} + \mathbf{U} \mathbf{z}_t \right), \tag{35}$$

which is very similar to those of LISTA in (7). The only difference between (35) and LISTA is the non-linear part, which is an orthogonal projection in the first and a proximal mapping in the second.

We apply this method to replace the sparse coding step in the super-resolution algorithm proposed in [68], where a pair of low and high resolution dictionaries is used to reconstruct the patches of the high-resolution image from the low-resolution one. In the code provided by the authors of [68], orthogonal matching pursuit (OMP) [44] with sparsity 3 is used. The complexity of this strategy corresponds to IHT with 3 iterations. The target sparsity we use with IHT is higher (k = 40) as it was observed to provide better reconstruction results. Note that in IHT, unlike OMP, the number of iterations may be different than the sparsity level. For optimal hyperparameter selection (such as choosing the target sparsity level), we use the training set used for the training of the dictionary in [68], which contains 91 images.

Since IHT does not converge with only 3 iterations, we apply LIPGD to accelerate convergence. We use the same dictionary dimension as in [68] $(30 \times 1000 \text{ and } 81 \times 1000 \text{ for the low and high resolution dictionaries, respectively), and train an LIPGD network to infer the sparse code of the image patches in the low-resolution dictionary. Training of the weights is performed by stochastic gradient descent with batch-size 1000 and Nesterov momentum [46] for adaptively setting the learning rate. We train the network using only the first 85 images in the training set, keeping the last 6 as a validation set. We reduce the training rate by a factor of 2 if the validation error stops decreasing. The initial learning rate is set to 0.001 and the Nesterov parameter to 0.9. We use the sparse representations of the training data calculated by IHT or LIPGD to generate the high-resolution dictionary as in [68].$

Table I summarizes the reconstruction results of regular bicubic interpolation, the OMP-based super-resolution technique of [68] (with 3 iterations) and its version with IHT and LIPGD (replacing OMP). It can be seen clearly that IHT leads to inferior results compared to OMP since it does not converge in 3 iterations. LIPGD improves over both IHT and OMP as the training of the network allows it to provide good sparse approximation with only 3 iterations. This demonstrates the efficiency of the proposed LIPGD technique, which has the same computational complexity of both OMP and IHT.

VIII. LEARNING THE PROJECTION – LISTA MIXTURE MODEL

Though the theory in this paper applies directly only to (35) (with some constraints on A and U that stem from

the constraints on p), the fast convergence of LISTA may be explained by the resemblance of the two methods. The success of LISTA may be interpreted as learning to approximate the set $\hat{\mathcal{K}}$ in an indirect way by learning the linear operators **A** and **U**. In other words, it can be viewed as a method for learning a linear operator that together with the proximal mapping $S_{f,\lambda}$ approximates a more accurate proximal mapping of a true unknown function \hat{f} that leads to much faster convergence.

With this understanding, we argue that using multiple inexact projections may lead to faster convergence as each can approximate in a more accurate way different parts of the set $\hat{\mathcal{K}}$. In order to show this, we propose a LISTA mixture model (MM), similar to the Gaussian mixture model proposed in [67], in which we train several LISTA networks, one for each part of the dataset. Then, once we get a new vector, we apply all the networks on it in parallel (and therefore with negligible impact on the latency, which is very important in many applications) and chose the one that attains the smallest value in the objective of the minimization problem (3).

We test this strategy on the *house* image by extracting from it patches of size 5×5 , adding random Gaussian noise to each of them with variance $\sigma^2 = 25$ and then removing the DC and normalizing each. We take 7/9 of the patches for training and 1/9 for validation and testing. We train LISTA to minimize directly the objective (3) as in [55] and stop the optimization after the error of the validation set increases. For the LISTA-MM we use 6 LISTA networks such that we train the first one on the whole data. We then remove 1/6 of the data whose objective value in (3) is the closest to the one ISTA attains after 1000 iterations. We use this LISTA network as the initialization of the next one that is trained on the rest of the data. We repeat this process by removing in the same way the part of the data with the smallest relative error and then train the next network. After training 6 networks we cluster the data points by selecting for each patch the network that leads to the smallest objective error for it in (3) and fine tune each network for its corresponding group of patches. We repeat this process 5 times. The objective error of (3) as a function of the number of iterations/depth of the networks is presented in Fig. 6. Indeed, it can be seen that partitioning the data, which leads to a better approximation, accelerates convergence.

Our proposed LISTA-MM strategy bears some resemblence to the recently proposed rapid and accurate image super resolution (RAISR) algorithm [53]. In this method, different filters are trained for different types of patches in natural images. This leads to improved quality in the attained upscaled images with only minor overhead in the computational cost, leading to a very efficient super-resolution technique.

IX. CONCLUSION

In this work we suggested an approach to trade-off between approximation error and convergence speed. This is accomplished by approximating complicated projections by inexact ones that are computationally efficient. We provided theory for the convergence of an iterative algorithm that uses such an approximate projection and showed that at the cost of an error in the projection one may achieve faster convergence in the first iterations. The larger the error the smaller the number of iterations that enjoy fast convergence. This suggests that if we have a budget for only a small number of iterations (with a given complexity), then it may be worthwhile to use inexact projections which can result in a worse solution in the long term but make better use of the given computational constraints. Moreover, we showed that even when we can afford a larger number of iterations, it may be worthwhile to use inexact projections in the first iterations and then change to more accurate ones at latter stages.

Our theory offers an explanation to the recent success of neural networks for approximating the solution of certain minimization problems. These networks achieve similar accuracy to iterative techniques developed for such problems (e.g., ISTA for ℓ_1 minimization) but with much smaller computational cost. We demonstrate the usage of this method for the problem of image super-resolution. In addition, our analysis provides a technique for estimating the solution of these minimization problems by using multiple networks but with fewer layers in each of them.

APPENDIX A

PROOF OF THEOREM 5.1

The proof of Theorem 5.1 relies on the following lemma. *Lemma A.1:* Under the same conditions of Theorem 5.1

$$\begin{aligned} \|\mathcal{P}_{C}\left(p\left(\mathbf{I}-\mu\mathbf{M}^{*}\mathbf{M}\right)\left(\mathbf{z}_{t}-\mathbf{x}\right)\right)\| & (36)\\ &\leq \rho_{p}(C)\left\|\mathbf{z}_{t}-\mathbf{x}\right\|+\epsilon(1+\rho_{p}(C))\left\|\mathbf{x}\right\|. \end{aligned}$$

Proof: Since $\mathbf{z}_t = \mathcal{P}_{\mathcal{K}}(p\mathbf{v})$ for a certain vector \mathbf{v} , we have

$$\begin{aligned} \|\mathcal{P}_{C}\left(p\left(\mathbf{I}-\mu\mathbf{M}^{*}\mathbf{M}\right)\left(\mathbf{z}_{t}-\mathbf{x}\right)\right)\| & (37) \\ \leq \sup_{\substack{\mathbf{v}\in\mathbb{R}^{d} \text{ s.t.}\\ \|\mathcal{P}_{\mathcal{K}}(p\mathbf{v})-\mathbf{x}\|\leq\|\mathbf{z}_{t}-\mathbf{x}\|}} \|\mathcal{P}_{C}\left(p\left(\mathbf{I}-\mu\mathbf{M}^{*}\mathbf{M}\right)\left(\mathcal{P}_{\mathcal{K}}(p\mathbf{v})-\mathbf{x}\right)\right)\| \\ = \sup_{\substack{\mathbf{v}\in\mathbb{R}^{d} \text{ s.t.}\\ \|\mathcal{P}_{D}(p\mathbf{v}-\mathbf{x})\|\leq\|\mathbf{z}_{t}-\mathbf{x}\|}} \|\mathcal{P}_{C}\left(p\left(\mathbf{I}-\mu\mathbf{M}^{*}\mathbf{M}\right)\mathcal{P}_{D}(p\mathbf{v}-\mathbf{x})\right)\|, \end{aligned}$$

where the last equality follows from Lemma 2.3. Using the triangle inequality with (37) leads to

$$\begin{aligned} \|\mathcal{P}_{C}\left(p\left(\mathbf{I}-\mu\mathbf{M}^{*}\mathbf{M}\right)\left(\mathbf{z}_{t}-\mathbf{x}\right)\right)\| & (38) \\ \leq \sup_{\substack{\mathbf{v}\in\mathbb{R}^{d} \text{ s.t.}\\ \|\mathcal{P}_{D}(p\mathbf{v}-\mathbf{x})\|\leq\|\mathbf{z}_{t}-\mathbf{x}\|}} & \left\|\mathcal{P}_{C}\left(p\left(\mathbf{I}-\mu\mathbf{M}^{*}\mathbf{M}\right)\frac{\mathcal{P}_{D}(\mathbf{x}-p\mathbf{x})}{\|\mathcal{P}_{D}(\mathbf{x}-p\mathbf{x})\|}\right)\right\| & \left\|\mathcal{P}_{D}(p\mathbf{x}-\mathbf{x})\right\|. \end{aligned}$$

We turn now to bound the first and second terms in the right-hand-side (rhs) of (38). For the second term, note that since $\mathcal{P}_D(\mathbf{x} - p\mathbf{x}) \in D$, we have

$$\begin{aligned} \left\| \mathcal{P}_{C} \left(p \left(\mathbf{I} - \mu \mathbf{M}^{*} \mathbf{M} \right) \frac{\mathcal{P}_{D}(\mathbf{x} - p\mathbf{x})}{\|\mathcal{P}_{D}(\mathbf{x} - p\mathbf{x})\|} \right) \right\| & (39) \\ & \leq \sup_{\mathbf{v} \in D \cap \mathbb{B}^{d}} \left\| \mathcal{P}_{C} \left(p \left(\mathbf{I} - \mu \mathbf{M}^{*} \mathbf{M} \right) \mathbf{v} \right) \right\| \\ & \leq \sup_{\mathbf{v}, \mathbf{u} \in C \cap \mathbb{B}^{d}} \left\| \mathbf{u}^{*} p \left(\mathbf{I} - \mu \mathbf{M}^{*} \mathbf{M} \right) \mathbf{v} \right\| \leq \rho(\mathcal{K}), \end{aligned}$$

where the second inequality follows from Lemma 2.2 and the fact that $D \subset C$. In the last inequality we replace $\mathbf{u}^* p =$

 $\pm co(\mathcal{K}) \|\mathbf{v}\|$

 $(p^*\mathbf{u})^*$ by $\tilde{\mathbf{u}}$ and take the supremum over it instead of over \mathbf{u} . In addition, $\|\mathcal{P}_D(p\mathbf{x} - \mathbf{x})\| \leq \epsilon$ from (25).

For the first term in the rhs of (38) we use the inverse triangle inequality $\|\mathcal{P}_D(p\mathbf{v} - p\mathbf{x})\| - \|\mathcal{P}_D(p\mathbf{x} - \mathbf{x})\| \le \|\mathcal{P}_D(p\mathbf{v} - \mathbf{x})\|$ and (25). Combining the results leads to

$$\begin{aligned} \|\mathcal{P}_{C}\left(p\left(\mathbf{I}-\mu\mathbf{M}^{*}\mathbf{M}\right)\left(\mathbf{z}_{t}-\mathbf{x}\right)\right)\| & (40) \\ \leq \sup_{\mathbf{v}\in\mathbb{R}^{d} \text{ s.t.}} \|\mathcal{P}_{C}\left(p\left(\mathbf{I}-\mu\mathbf{M}^{*}\mathbf{M}\right)\mathcal{P}_{D}(p(\mathbf{v}-\mathbf{x}))\right)\| \\ \|\mathcal{P}_{D}\left(p(\mathbf{v}-\mathbf{x})\right)\| \leq \|\mathbf{z}_{t}-\mathbf{x}\| + \epsilon\|\mathbf{x}\| \\ & +\epsilon\rho(\mathcal{K})\|\mathbf{x}\| \end{aligned}$$

 $= \sup_{\substack{\mathbf{u} \in C \cap \mathbb{B}^{d}, \mathbf{v} \in \mathbb{R}^{d} \\ \text{s.t. } \|\mathcal{P}_{D}(p\mathbf{v})\| \leq 1}} \|\mathbf{u}^{*}p\left(\mathbf{I} - \mu\mathbf{M}^{*}\mathbf{M}\right)\mathcal{P}_{D}(p\mathbf{v})\|\left(\|\mathbf{z}_{t} - \mathbf{x}\| + \epsilon \|\mathbf{x}\|\right)$

$$= \sup_{\mathbf{u}\in C\cap\mathbb{B}^d, p\mathbf{v}\in D\cap\mathbb{B}^d} \|(p\mathbf{u})^* \left(\mathbf{I} - \mu\mathbf{M}^*\mathbf{M}\right) p\mathbf{v} \| \left(\|\mathbf{z}_t - \mathbf{x}\| + \epsilon \|\mathbf{x}\| \right)$$

$$+ \epsilon \rho(\mathcal{K}) \|\mathbf{x}\|$$

$$\leq \sup_{\mathbf{v}, \mathbf{u} \in C \cap \mathbb{B}^d} \|(p\mathbf{u})^* (\mathbf{I} - \mu \mathbf{M}^* \mathbf{M}) p\mathbf{v}\| (\|\mathbf{z}_t - \mathbf{x}\| + \epsilon \|\mathbf{x}\|)$$

$$+ \epsilon \rho(\mathcal{K}) \|\mathbf{x}\|,$$

where the first equality follows from Lemma 2.2 and the second from the definition of a projection onto a set. The last inequality follows from the fact that $\{p\mathbf{v} \in D \cap \mathbb{B}^d\} \subset D \cap \mathbb{B}^d \subset C \cap \mathbb{B}^d$. Reordering the terms and using the definition of $\rho_p(C)$ leads to the desired result.

We turn now to the proof of Theorem 5.1

Proof: The IPGD error at iteration t + 1 is,

$$\|\mathbf{z}_{t+1} - \mathbf{x}\| = \|\mathcal{P}_{\mathcal{K}}\left(p\left(\mathbf{z}_{t} + \mu \mathbf{M}^{*}(\mathbf{y} - \mathbf{M}\mathbf{z}_{t})\right)\right) - \mathbf{x}\|.$$
(41)

Using Lemma 2.3 and the fact that y = Mx we have

$$\begin{aligned} \|\mathbf{z}_{t+1} - \mathbf{x}\| &= \|\mathcal{P}_D\left(p\left(\mathbf{I} - \mu \mathbf{M}^* \mathbf{M}\right)\left(\mathbf{z}_t - \mathbf{x}\right) - \mathbf{x} + p\mathbf{x}\right)\| (42) \\ &\stackrel{(a)}{\leq} \|\mathcal{P}_D\left(p\left(\mathbf{I} - \mu \mathbf{M}^* \mathbf{M}\right)\left(\mathbf{z}_t - \mathbf{x}\right)\right)\| + \|\mathcal{P}_D\left(\mathbf{x} - p\mathbf{x}\right)\| \\ &\stackrel{(b)}{\leq} \|\mathcal{P}_C\left(p\left(\mathbf{I} - \mu \mathbf{M}^* \mathbf{M}\right)\left(\mathbf{z}_t - \mathbf{x}\right)\right)\| + \epsilon \|\mathbf{x}\|, \end{aligned}$$

where (a) follows from the convexity of D and the triangle inequality; and (b) from (25) and Lemma 2.4. Using Lemma A.1 with (42) leads to

$$\|\mathbf{z}_{t+1} - \mathbf{x}\| \le \rho_p(\mathcal{K}) \|\mathbf{z}_t - \mathbf{x}\| + \epsilon (2 + \rho_p(\mathcal{K})) \|\mathbf{x}\|.$$
(43)

Applying the inequality in (43) recursively provides the desired result. $\hfill \Box$

APPENDIX B PROOF OF THEOREM 5.2

The proof Theorem 5.2 relies on the following lemma. *Lemma B.1:* Under the same conditions of Theorem 5.2,

$$\begin{aligned} \|\mathcal{P}_{\mathcal{K}-\mathcal{K}}\left(p\left(\mathbf{I}-\mu\mathbf{M}^{*}\mathbf{M}\right)\left(\mathbf{z}_{t}-\mathbf{x}\right)\right)\| & (44) \\ &\leq \rho_{p}(\mathcal{K}) \|\mathbf{z}_{t}-\mathbf{x}\| + \epsilon(2\rho(\mathcal{K})+\rho_{p}(\mathcal{K})) \|\mathbf{x}\|. \end{aligned}$$

Proof: Using Lemma 2.3 and the fact that $\mathbf{z}_t = \mathcal{P}_{\mathcal{K}}(p\mathbf{v})$ for a certain vector $\mathbf{v} \in \mathbb{R}^d$ and then the triangle inequality, leads to

$$\begin{aligned} \|\mathcal{P}_{\mathcal{K}-\mathcal{K}}\left(p\left(\mathbf{I}-\mu\mathbf{M}^{*}\mathbf{M}\right)\left(\mathbf{z}_{t}-\mathbf{x}\right)\right)\| & (45) \\ \leq \sup_{\substack{\mathbf{v}\in\mathbb{R}^{d} \text{ s.t.} \\ \|\mathcal{P}_{D}(p\mathbf{v}-\mathbf{x})\|\leq \|\mathbf{z}_{t}-\mathbf{x}\| \\ \leq \sup_{\substack{\mathbf{v}\in\mathbb{R}^{d} \text{ s.t.} \\ \|\mathcal{P}_{D}(p\mathbf{v}-\mathbf{x})\|\leq \|\mathbf{z}_{t}-\mathbf{x}\| \\ \|\mathcal{P}_{D}(p\mathbf{v}-\mathbf{x})\|\leq \|\mathbf{z}_{t}-\mathbf{x}\| \\ \\ \|\mathcal{P}_{\mathcal{K}-\mathcal{K}}\left(p\left(\mathbf{I}-\mu\mathbf{M}^{*}\mathbf{M}\right)\frac{\mathcal{P}_{D}(p\mathbf{v}-\mathbf{x})-\mathcal{P}_{D}(p\mathbf{v}-p\mathbf{x})}{\|\mathcal{P}_{D}(p\mathbf{v}-\mathbf{x})-\mathcal{P}_{D}(p\mathbf{v}-p\mathbf{x})\|}\right)\| \\ & \cdot \|\mathcal{P}_{D}(p\mathbf{v}-\mathbf{x})-\mathcal{P}_{D}(p\mathbf{v}-p\mathbf{x})\|\right\|. \end{aligned}$$

Using (29) and the same steps of the proof of Theorem 3.1, we may bound the second term in the rhs of (45) by $2\epsilon\rho(\mathcal{K}) \|\mathbf{x}\|$. This leads to

$$\begin{aligned} \|\mathcal{P}_{\mathcal{K}-\mathcal{K}}\left(p\left(\mathbf{I}-\mu\mathbf{M}^{*}\mathbf{M}\right)\left(\mathbf{z}_{t}-\mathbf{x}\right)\right)\| & (46) \\ \leq \sup_{\substack{\mathbf{v}\in\mathbb{R}^{d} \text{ s.t.}\\ \|\mathcal{P}_{D}(p\mathbf{v}-\mathbf{x})\|\leq \|\mathbf{z}_{t}-\mathbf{x}\|}} \|\mathcal{P}_{\mathcal{K}-\mathcal{K}}\left(p\left(\mathbf{I}-\mu\mathbf{M}^{*}\mathbf{M}\right)\mathcal{P}_{D}(p\mathbf{v}-p\mathbf{x})\right)\| \\ &+2\epsilon\rho(\mathcal{K})\|\mathbf{x}\|.\end{aligned}$$

From the inverse triangle inequality together with (29), we have that $\|\mathcal{P}_D(p\mathbf{v} - \mathbf{x})\| \ge \|\mathcal{P}_D(p\mathbf{v} - p\mathbf{x})\| - \epsilon \|\mathbf{x}\|$. Thus,

$$\begin{aligned} \|\mathcal{P}_{\mathcal{K}-\mathcal{K}}\left(p\left(\mathbf{I}-\mu\mathbf{M}^{*}\mathbf{M}\right)\left(\mathbf{z}_{t}-\mathbf{x}\right)\right)\| & (47) \\ \leq \sup_{\mathbf{V}\in\mathbb{R}^{d} \text{ s.t. }} \|\mathcal{P}_{\mathcal{K}-\mathcal{K}}\left(p\left(\mathbf{I}-\mu\mathbf{M}^{*}\mathbf{M}\right)\mathcal{P}_{D}(p(\mathbf{v}-\mathbf{x}))\right)\| \end{aligned}$$

 $|0\rangle \langle \mathcal{V}\rangle ||_{--}||$

 $\|\mathcal{P}_D(p(\mathbf{v}-\mathbf{x}))\| \leq \|\mathbf{z}_t - \mathbf{x}\| + \epsilon \|\mathbf{x}\|$

$$+2\epsilon\rho(\mathcal{K}) \|\mathbf{x}\| \leq \rho_p(\mathcal{K}) \left(\|\mathbf{z}_t - \mathbf{x}\| + \epsilon \|\mathbf{x}\|\right) + 2\epsilon\rho(\mathcal{K}) \|\mathbf{x}\|,$$

where the last inequality follows from the same line of argument used for deriving (40) in Lemma A.1 (with $\mathcal{K} - \mathcal{K}$ instead of C).

We now turn to the proof of Theorem 5.2.

Proof: Denoting $\tilde{\mathbf{v}} = (\mathbf{I} - \mu \mathbf{M}^* \mathbf{M}) (\mathbf{z}_t - \mathbf{x})$, the IPGD error at iteration t + 1 obeys

$$\|\mathbf{z}_{t+1} - \mathbf{x}\| = \|\mathcal{P}_D \left(p\tilde{\mathbf{v}} - \mathbf{x} + p\mathbf{x} \right)\|$$

$$\stackrel{(c)}{\leq} \|\mathcal{P}_D \left(p\tilde{\mathbf{v}} \right)\| + \|\mathcal{P}_D \left(p\tilde{\mathbf{v}} - \mathbf{x} + p\mathbf{x} \right) - \mathcal{P}_D \left(p\tilde{\mathbf{v}} \right)\|$$

$$\stackrel{(d)}{\leq} \kappa_{\mathcal{K}} \|\mathcal{P}_{K-K} \left(p\tilde{\mathbf{v}} \right)\| + \epsilon \|\mathbf{x}\|,$$

$$(48)$$

where (c) follows from the triangle inequality; and (d) from (28) and Lemma 2.4. Using Lemma B.1 with (48), we get

$$\|\mathbf{z}_{t+1} - \mathbf{x}\|$$

$$\leq \alpha \left(\mathcal{K} \right) \mathbf{x} \| \|\mathbf{z} - \mathbf{x}\| + \epsilon \left(2 \alpha(\mathcal{K}) \mathbf{x} + \alpha \left(\mathcal{K} \right) \mathbf{x} + 1 \right) \| \mathbf{x} \|$$

$$(49)$$

 $\leq \rho_p(\mathcal{K})\kappa_{\mathcal{K}} \|\mathbf{z}_t - \mathbf{x}\| + \epsilon (2\rho(\mathcal{K})\kappa_{\mathcal{K}} + \rho_p(\mathcal{K})\kappa_{\mathcal{K}} + 1) \|\mathbf{x}\|.$

 \square

Applying (49) recursively leads to the desired result.

ACKNOWLEDGMENTS

RG is partially supported by GIF grant no. I-2432-406.10/2016 and ERC-StG grant no. 757497 (SPADE). YE is partially supported by the ERC grant no. 646804-ERC-COG-BNYQ. AB is partially supported by ERC-StG RAPID. GS is partially supported by ONR, NSF, NGA, and ARO. We thank Dr. Pablo Sprechmann for early work and insights into this line of research, and Prof. Ron Kimmel and Prof. Gilles Blanchard for insightful comments.

REFERENCES

- D. Amelunxen, M. Lotz, M. B. McCoy, and J. A. Tropp. Living on the edge: phase transitions in convex programs with random data. *Information and Inference*, 3(3):224–294, 2014.
- [2] M. Andrychowicz, M.and Denil, S. Gómez, M. W. Hoffman, D. Pfau, T. Schaul, and N. de Freitas. Learning to learn by gradient descent by gradient descent. In *Advances in Neural Information Processing Systems* (*NIPS*), pages 3981–3989. 2016.
- [3] J.-F. Aujol and C. Dossal. Stability of over-relaxations for the forwardbackward algorithm, application to FISTA. *SIAM Journal on Optimization*, 25(4):2408–2433, 2015.
- [4] R. G. Baraniuk, V. Cevher, M.F. Duarte, and C. Hegde. Model-based compressive sensing. *IEEE Trans. Inf. Theory*, 56(4):1982–2001, April 2010.
- [5] A. Beck and Y. C. Eldar. Sparsity constrained nonlinear optimization: Optimality conditions and algorithms. *SIAM Optimization*, 23(3):1480– 1509, Oct. 2013.
- [6] A. Beck and M. Teboulle. Fast gradient-based algorithms for constrained total variation image denoising and deblurring problems. *IEEE Transactions on Image Processing*, 18(11):2419–2434, Nov 2009.
- [7] A. Beck and M. Teboulle. A fast iterative shrinkage-thresholding algorithm for linear inverse problems. *SIAM J. Img. Sci.*, 2(1):183–202, Mar. 2009.
- [8] D. P. Bertsekas. Nonlinear programming. Athena Scientific, 1999.
- [9] T. Blumensath. Sampling and reconstructing signals from a union of linear subspaces. *IEEE Trans. Inf. Theory*, 57(7):4660–4671, 2011.
- [10] T. Blumensath and M. E. Davies. Iterative hard thresholding for compressed sensing. *Appl. Comput. Harmon. Anal*, 27(3):265 – 274, 2009.
- [11] M. Borgerding and P. Schniter. Onsager-corrected deep learning for sparse linear inverse problems. arXiv:1607.05966, 2016.
- [12] L. Bottou and O. Bousquet. The tradeoffs of large scale learning. In Advances in Neural Information Processing Systems (NIPS), pages 161– 168, 2008.
- [13] L. Bottou, F. E. Curtis, and J. Nocedal. Optimization methods for largescale machine learning. arXiv:1606.04838, 2016.
- [14] S. Boyd, N. Parikh, E. Chu, B. Peleato, and J. Eckstein. Distributed optimization and statistical learning via the alternating direction method of multipliers. *Found. Trends Mach. Learn.*, 3(1):1–122, January 2011.
- [15] A. M. Bruckstein, D. L. Donoho, and M. Elad. From sparse solutions of systems of equations to sparse modeling of signals and images. *SIAM Review*, 51(1):34–81, 2009.
- [16] J. J. Bruer, J. A. Tropp, V. Cevher, and S. R. Becker. Designing statistical estimators that balance sample size, risk, and computational cost. *IEEE Journal of Selected Topics in Signal Processing*, 9(4):612–624, June 2015.
- [17] E. J. Candès and C. Fernandez-Granda. Towards a mathematical theory of super-resolution. *Communications on Pure and Applied Mathematics*, 67(6):906–956, 2014.
- [18] E.J. Candès and T. Tao. Decoding by linear programming. *IEEE Trans. Inf. Theory*, 51(12):4203 – 4215, dec. 2005.
- [19] V. Chandrasekaran and M. I. Jordan. Computational and statistical tradeoffs via convex relaxation. *Proceedings of the National Academy* of Sciences (PNAS), 110(13):E1181–E1190, 2013.
- [20] V. Chandrasekaran, B. Recht, P. A. Parrilo, and A. S. Willsky. The convex geometry of linear inverse problems. *Foundations of Computational Mathematics*, 12(6):805–849, 2012.
- [21] G.-H. Chen, J. Tang, and S. Leng. Prior image constrained compressed sensing (PICCS): A method to accurately reconstruct dynamic CT images from highly undersampled projection data sets. *Medical Physics*, 35(2):660–663, Mar. 2008.
- [22] P. L. Combettes and J.-C. Pesquet. Proximal splitting methods in signal processing. In H. H. Bauschke, S. R. Burachik, L. P. Combettes, V. Elser, R. D. Luke, and H. Wolkowicz, editors, *Fixed-Point Algorithms for Inverse Problems in Science and Engineering*, pages 185–212. Springer New York, 2011.
- [23] A. Daniely, N. Linial, and S. Shalev-Shwartz. More data speeds up training time in learning halfspaces over sparse vectors. In *International Conference on Neural Information Processing Systems (NIPS)*, pages 145–153, 2013.
- [24] I. Daubechies, M. Defrise, and C. De Mol. An iterative thresholding algorithm for linear inverse problems with a sparsity constraint. *Commu*nications on Pure and Applied Mathematics, 57(11):1413–1457, 2004.
- [25] M. F. Duarte and R. G. Baraniuk. Spectral compressive sensing. Appl. Comput. Harmon. Anal., 35(1):111 – 129, 2013.

- [26] J. Duchi, S. Shalev-Shwartz, Y. Singer, and T. Chandra. Efficient projections onto the *l*₁-ball for learning in high dimensions. In *Proceedings of the 25th Annual International Conference on Machine Learning (ICML)*, 2008.
- [27] M. Elad. Sparse and Redundant Representations: From Theory to Applications in Signal and Image Processing. Springer Publishing Company, Incorporated, 1st edition, 2010.
- [28] M. Elad, B. Matalon, and M. Zibulevsky. Coordinate and subspace optimization methods for linear least squares with non-quadratic regularization. *Appl. Comput. Harmon. Anal.*, 23(3):346 – 367, 2007.
- [29] Y. C. Eldar. Sampling Theory: Beyond Bandlimited Systems. Cambridge University Press, 2015.
- [30] Y. C. Eldar and G. Kutyniok. Compressed Sensing: Theory and Applications. Cambridge University Press, 2012.
- [31] J. A. Fessler, N. H. Clinthorne, and W. L. Rogers. Regularized emission image reconstruction using imperfect side information. *IEEE Trans. Nucl. Sci.*, 39(5):1464–1471, Oct. 1992.
- [32] S. Foucart and H. Rauhut. A Mathematical Introduction to Compressive Sensing. Springer Publishing Company, Incorporated, 1st edition, 2013.
- [33] M. P. Friedlander, H. Mansour, R. Saab, and O. Yilmaz. Recovering compressively sampled signals using partial support information. *IEEE Trans. Inf. Theory*, 58(2):1122–1134, Feb 2012.
- [34] D. Gabay and B. Mercier. A dual algorithm for the solution of nonlinear variational problems via finite element approximation. *Computers and Mathematics with Applications*, 2(1):17–40, 1976.
- [35] R. Giryes, S. Nam, M. Elad, R. Gribonval, and M.E. Davies. Greedylike algorithms for the cosparse analysis model. *Linear Algebra and its Applications*, 441(0):22 – 60, 2014. Special Issue on Sparse Approximate Solution of Linear Systems.
- [36] R. Giryes and D. Needell. Greedy signal space methods for incoherence and beyond. Appl. Comput. Harmon. Anal., 39(1):1 – 20, 2015.
- [37] T. Goldstein and S. Osher. The split bregman method for 11-regularized problems. SIAM Journal on Imaging Sciences, 2(2):323–343, 2009.
- [38] K. Gregor and Y. LeCun. Learning fast approximations of sparse coding. In Proceedings of the International Conference on Machine Learning (ICML), 2010.
- [39] C. Hegde, P. Indyk, and L. Schmidt. Approximation-tolerant modelbased compressive sensing. In ACM Symposium on Discrete Algorithms (SODA), 2014.
- [40] A. O. Hero, R. Piramuthu, J. A. Fessler, and S. R. Titus. Minimax emission computed tomography using high-resolution anatomical side information and b-spline models. *IEEE Trans. Inf. Theory*, 45(3):920– 938, Apr. 1999.
- [41] M. A. Khajehnejad, W. Xu, A. S. Avestimehr, and B. Hassibi. Weighted ℓ_1 minimization for sparse recovery with prior information. In *IEEE International Symposium on Information Theory (ISIT)*, pages 483–487, June 2009.
- [42] A. Kipnis, Y. C. Eldar, and A. J. Goldsmith. Sampling stationary signals subject to bitrate constraints. arXiv:1601.06421, 2016.
- [43] P. Machart, S. Anthoine, and L. Baldassarre. Optimal computational trade-off of inexact proximal methods. In *Multi-Trade-offs in Machine Learning (NIPS workshop)*, 2012.
- [44] S. Mallat and Z. Zhang. Matching pursuits with time-frequency dictionaries. *IEEE Trans. Signal Process.*, 41:3397–3415, 1993.
- [45] T. Moreau and J. Bruna. Understanding neural sparse coding with matrix factorization. *ICLR*, 2017.
- [46] Y. Nesterov. A method of solving a convex programming problem with convergence rate $o(1/k^2)$. Soviet Mathematics Doklady, 27(2):372 376, 1983.
- [47] S. Oymak, B. Recht, and M. Soltanolkotabi. Sharp time-data tradeoffs for linear inverse problems. *to appear in IEEE Trans. Inf. Theory*, 2018.
- [48] M. Pilanci and M. J. Wainwright. Newton sketch: A lineartime optimization algorithm with linear-quadratic convergence. arXiv:1505.02250, 2015.
- [49] M. Pilanci and M. J. Wainwright. Randomized sketches of convex programs with sharp guarantees. *IEEE Trans. Inf. Theory*, 61(9), 2015.
- [50] M. Pilanci and M. J. Wainwright. Iterative hessian sketch: Fast and accurate solution approximation for constrained least-squares. *Journal* of Machine Learning Research (JMLR), (17), 2016.
- [51] Y. Plan and R. Vershynin. Robust 1-bit compressed sensing and sparse logistic regression: A convex programming approach. *IEEE Trans. Inf. Theory*, 59(1):482–494, Jan. 2013.
- [52] T. Remez, O. Litany, and A. M. Bronstein. A picture is worth a billion bits: Real-time image reconstruction from dense binary pixels. In 18th International Conference on Computational Photography (ICCP), 2015.

- [53] Y. Romano, J. Isidoro, and P. Milanfar. RAISR: Rapid and accurate image super resolution. *IEEE Trans. on Computational Imaging*, 3(1):110–125, Mar. 2017.
- [54] S. Shalev-Shwartz and N. Srebro. Svm optimization: Inverse dependence on training set size. In *International Conference on Machine Learning* (*ICML*), pages 928–935, 2008.
- [55] P. Sprechmann, A. M. Bronstein, and G. Sapiro. Learning efficient sparse and low rank models. *IEEE Trans. Pattern Analysis and Machine Intelligence*, 37(9):1821–1833, Sept. 2015.
- [56] W. Su, S. Boyd, and E. J. Candès. A differential equation for modeling nesterovs accelerated gradient method: Theory and insights. In Advances in Neural Information Processing Systems (NIPS), 2014.
- [57] T. Tirer and R. Giryes. Generalizing cosamp to signals from a union of low dimensional linear subspaces. arXiv abs/1703.01920, 2017.
- [58] J. Tompson, K. Schlachter, P. Sprechmann, and K. Perlin. Accelerating Eulerian fluid simulation with convolutional networks. *Proceedings of* the International Conference on Machine Learning (ICML), 2017.
- [59] E. Treister and I. Yavneh. A multilevel iterated-shrinkage approach to ℓ_1 penalized least-squares minimization. *IEEE Trans. Signal Process.*, 60(12):6319–6329, Dec. 2012.
- [60] S. Tu, S. Venkataraman, and M. I. Jordan B. Recht A. C. Wilson, A. Gittens. Breaking locality accelerates block Gauss-Seidel. arXiv:1701.03863, 2017.
- [61] N. Vaswani and W. Lu. Modified-CS: Modifying compressive sensing for problems with partially known support. *IEEE Trans. Sig. Proc.*, 58(9):4595–4607, Sept 2010.
- [62] L. Weizman, Y. C. Eldar, and D. Ben Bashat. Compressed sensing for longitudinal MRI: An adaptive-weighted approach. *Medical Physics journal*, 42(9):5195–5208, Aug. 2015.
- [63] A. Wibisono, A. C. Wilson, and M. I. Jordan. A variational perspective on accelerated methods in optimization. *National Academy of Sciences* (*PNAS*), 230(8):E7351–E7358, 2016.
- [64] A. C. Wilson, B. Recht, and M. I. Jordan. A lyapunov analysis of momentum methods in optimization. arXiv:1611.02635, 2016.
- [65] B. Xin, Y. Wang, W. Gao, and D. Wipf. Maximal sparsity with deep networks? In *NIPS*, 2016.
- [66] Z. Yang, Z. Wang, H. Liu, Y. C. Eldar, and T. Zhang. Sparse nonlinear regression: Parameter estimation and asymptotic inference under nonconvexity. In *International Conference on Machine Learning* (*ICML*), 2016.
- [67] G. Yu, G. Sapiro, and S. Mallat. Solving inverse problems with piecewise linear estimators: From Gaussian mixture models to structured sparsity. *IEEE Trans. on Image Processing*, 21(5):2481 –2499, may 2012.
- [68] R. Zeyde, M. Elad, and M. Protter. On single image scale-up using sparse-representations. In *Proceedings of the 7th international conference on Curves and Surfaces*, pages 711–730, Berlin, Heidelberg, 2012. Springer-Verlag.