Multi-PeV Signals from a New Astrophysical Neutrino Flux Beyond the Glashow Resonance

Matthew D. Kistler^{1,*} and Ranjan Laha^{2,1,†}

¹Kavli Institute for Particle Astrophysics and Cosmology, Department of Physics, Stanford University, Stanford, California 94035 and SLAC National Accelerator Laboratory, Menlo Park, California 94025

²PRISMA Cluster of Excellence and Mainz Institute for Theoretical Physics,

Johannes Gutenberg-Universität Mainz, 55099 Mainz, Germany

(Dated: June 27, 2018)

The IceCube neutrino discovery was punctuated by three showers with $E_{\nu}\approx 1-2$ PeV. Interest is intense in possible fluxes at higher energies, though a deficit of $E_{\nu}\approx 6$ PeV Glashow resonance events implies a spectrum that is soft and/or cutoff below \sim few PeV. However, IceCube recently reported a through-going track depositing 2.6 ± 0.3 PeV. A muon depositing so much energy can imply $E_{\nu_{\mu}}\gtrsim 10$ PeV. Alternatively, we find a tau can deposit this much energy, requiring $E_{\nu_{\tau}}\sim 10\times$ higher. We show that extending soft spectral fits from TeV–PeV data is unlikely to yield such an event, while an $\sim E_{\nu}^{-2}$ flux predicts excessive Glashow events. These instead hint at a new flux, with the hierarchy of ν_{μ} and ν_{τ} energies implying astrophysical neutrinos at $E_{\nu}\sim 100$ PeV if a tau. We address implications for ultrahigh-energy cosmic-ray (UHECR) and neutrino origins.

PACS numbers: 98.70.-f, 98.70.Rz, 98.70.Sa, 95.85.Ry

Introduction. The discovery of astrophysical neutrinos by IceCube [1–9] allows for new characterizations of the highenergy universe. Neutrinos can arise from cosmic-ray interactions within sources (e.g., [10–12]) and with extragalactic photon backgrounds (e.g., [13–20]). The fluxes vary greatly depending on assumptions and data may yield insight into the inner workings of UHECR accelerators [21] or unexpected physical effects [22, 23].

Along with dozens of \sim 10–100 TeV events, IceCube detected three contained-vertex showers with deposited energy $E_{\rm dep} \approx$ 1–2 PeV (likely with $E_{\nu} \approx E_{\rm dep}$) [1, 3]. The neutrino spectrum indicated below PeV energies is significantly softer than E_{ν}^{-2} , reaching a sharp upper limit at $E_{\nu} \gtrsim 5$ PeV (5×10⁶ GeV; Fig. 1) due to a lack of \sim 6 PeV showers from on-shell $\bar{\nu}_e e \rightarrow W^-$ Glashow resonance [24] scattering.

However, IceCube recently reported an upgoing throughgoing track depositing $E_{\rm dep}{=}\,2.6{\pm}0.3$ PeV [7–9]. We will see that the required E_{ν} to produce this event is $\gg\!E_{\rm dep}$, significantly larger than even the PeV shower events. This highest-energy event raises important questions concerning astrophysical neutrinos, including, subtly: what flavor of neutrino produces such a track?

We first consider the standard assumption that the track is a muon. We show: (i) soft astrophysical neutrino spectra (e.g., $E_{\nu}^{-2.6}$) are unlikely to produce such muons; (ii) harder spectra (e.g., $\sim E_{\nu}^{-2}$) overproduce Glashow shower rates. This motivates us to better characterize the super-Glashow energy regime. We examine heuristic spectral models covering a variety of production scenarios and their expected signals.

We also consider an intriguing possibility of a track left by a tau lepton. Though detection methods for ν_{τ} have been discussed over many years (e.g., [35–46]), no distinct τ -like event has yet been identified by IceCube [47]. Energy deposition by taus within the detector leads to many possible signals (see [46]). However, through-going tau tracks are little discussed and energy-loss stochasticity presents difficulty in individually identifying PeV tracks as muons or very-long-lived

taus with decay length $\gamma_{\tau} c \tau_{\tau} \approx (E_{\tau}/20 \text{ PeV}) \text{ km}$.

For either scenario, we deduce a harder, higher-energy astrophysical neutrino flux than previously measured is more likely present. A tau track traversing the $\sim\!\!1$ km detector without decaying would imply a much-higher parent neutrino energy, and give an unexpected window into astrophysical neutrinos at $\sim\!\!100$ PeV. We address differences in the energy spectrum and angular distribution of tau and muon events and discuss implications for outstanding problems in UHECR and neutrino physics.

Multi-PeV Tracks. Analytic methods have been presented for charged- (CC) and neutral-current (NC) shower event rates in IceCube [48, 49] and muon fluxes from ν_{μ} interactions [50–52], though these cannot be directly applied to long-lived taus.

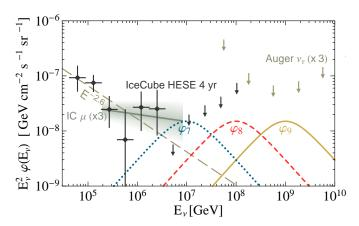


FIG. 1: IceCube 4 yr contained HESE data [5] (which do *not* include the $E_{\rm dep}=2.6$ PeV track event), IceCube 6 yr ν_{μ} band (assumes the PeV track is a muon [9]), and Auger ν_{τ} upper limits [25]. Also, an $E_{\nu}^{-2.6}$ flux (long-dashed) and extragalactic spectral models peaking near 10^7 GeV (φ_7 ; dotted), 10^8 GeV (φ_8 ; dashed), and 10^9 GeV (φ_9 ; solid). Models φ_7 and φ_8 resemble BL Lac AGN models, while rescaled combinations of φ_7 and φ_9 approximate GZK neutrinos from EBL and CMB interactions. All data and fluxes are summed over flavors (and $\nu + \bar{\nu}$), assuming $\varphi_{\nu_e} = \varphi_{\nu_{\mu}} = \varphi_{\nu_{\tau}}$ and $\varphi_{\nu} = \varphi_{\bar{\nu}}$.

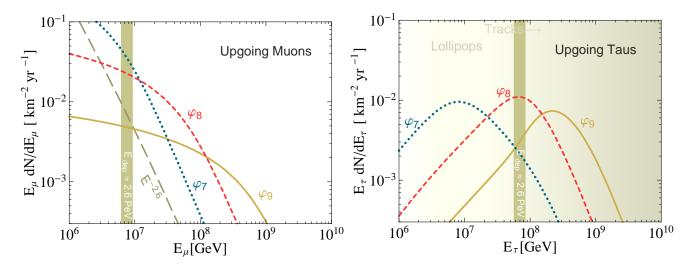


FIG. 2: Left: Spectra of upgoing muons (with E_{μ} entering detector) from neutrino models in Fig. 1. To deposit \sim 2.6 PeV suggests $E_{\mu} \gtrsim 8$ PeV (vertical band), with a \gtrsim 10 PeV energy of the ν_{μ} . Right: The same for taus, denoting ranges of dominant entering-tau event topologies. Through-going tau deposition of \sim 2.6 PeV suggests $E_{\tau} \gtrsim$ 70 PeV (vertical band), a much larger E_{ν} than a muon depositing the same energy.

We determine the tau flux spectrum dN_{τ}/dE_{τ} in ice using a volumetric source term $Q(E_{\tau})$ for taus produced by ν_{τ}

$$\frac{d}{dE_{\tau}} \left[b_{\tau}(E_{\tau}) \frac{dN_{\tau}}{dE_{\tau}} \right] + \frac{m_{\tau}}{c \tau_{\tau} E_{\tau}} \frac{dN_{\tau}}{dE_{\tau}} = Q(E_{\tau}), \quad (1)$$

with tau energy loss $b_{\tau}(E_{\tau}) = dE_{\tau}/dX$, mass m_{τ} , and lifetime τ_{τ} . We find $b_{\tau}(E_{\tau}) = b_0 \, \rho \, (E_{\tau}/{\rm GeV})^{\kappa_{\tau}}$, within density ρ with $b_0 = -4.6 \times 10^{-9} \, {\rm GeV \ cm^2 \ g^{-1}}$ and $\kappa_{\tau} = 5/4$, adequately approximates parametrized Monte Carlo results of [45] in our E_{τ} range of interest. This form is simple to implement in solving Eq. (1) via an integrating factor solution (e.g., [53]). After simplification, we obtain

$$\frac{dN_{\tau}}{dE_{\tau}} = \frac{1}{-b_{\tau}(E_{\tau})} \exp\left[\frac{m_{\tau}}{c \tau_{\tau} \kappa_{\tau} b_{\tau}(E_{\tau})}\right] \times \int_{E_{\tau}}^{E^{\max}} dE \, Q(E) \exp\left[-\frac{m_{\tau}}{c \tau_{\tau} \kappa_{\tau} b_{\tau}(E)}\right]. (2)$$

For muons, the exponential terms vanish $(\tau_{\mu} \gg \tau_{\tau})$ and $b_{\mu}(E_{\mu}) = -\alpha_{\mu} - \beta_{\mu}E_{\mu}$, using a stochastic loss fit [54]: $\alpha_{\mu} = 2.49 \times 10^{-3} \, \mathrm{GeV} \, \mathrm{cm}^2 \, \mathrm{g}^{-1}$ and $\beta_{\mu} = 4.22 \times 10^{-6} \, \mathrm{cm}^2 \, \mathrm{g}^{-1}$.

We first consider downgoing events, where fluxes are simpler. At PeV and greater energies the differential νN charged-current cross section $d\sigma_{\rm CC}/dy$ is strongly peaked at y=0 [55]. We use $E_{\tau}{=}\langle 1-y\rangle E_{\nu}$, approximating $\langle 1-y\rangle {=}\, 0.8 {=}\, q$ (ignoring weak E_{ν} dependence [55]),

$$Q(E_{\tau}) \approx N_A \rho \, \varphi_{\tau}(E_{\tau}/q) \, \sigma_{\rm CC}(E_{\tau}/q)/q, \tag{3}$$

where $N_A \, \rho$ is the molar density of ice. We find this adequately approximates the birth spectrum of taus (and muons) using the differential cross section.

 $E^{\rm max}$ relates the energy at the detector to a birth energy at the surface. The particle range from arbitrary energy losses

can be inverted (see [56]), though the b(E) above allow for analytic solutions. For taus, $E_{\tau}^{\max} = [E_{\tau}^{-1/4} + b_0 \ell(\theta)/4]^{-4}$, where $\ell(\theta)$ is the column depth to the surface at θ in cm water-equivalent (we assume a 2 km depth). For muons, $E_{\mu}^{\max} = \{\exp[\beta_{\mu}\ell(\theta)](\alpha_{\mu} + \beta_{\mu}E_{\mu}) - \alpha_{\mu}\}/\beta_{\mu}$.

For upgoing fluxes, effectively $E^{\max} \to \infty$. We use $\ell_{\oplus}(\theta)$ [57] for attenuation, $e^{-\tau_{\oplus}}$, with $\tau_{\oplus} = N_A \, \ell_{\oplus}(\theta) \, \sigma_{\mathrm{tot}}(E_{\nu})$. For ν_e and ν_{μ} , $\sigma_{\mathrm{tot}} = \sigma_{\nu N}$, with $\sigma_{\mathrm{tot}} = \sigma_{\bar{\nu} N}$ for $\bar{\nu}_{\mu}$. For $\bar{\nu}_e$ we must add $\sigma_{\bar{\nu}_e e}$, which practically excludes a $W^- \to \mu^- \bar{\nu}_{\mu}$ origin of the 2.6 PeV track.

Upgoing ν_{τ} fluxes are complicated by regeneration, decays of taus produced within Earth back into ν_{τ} . The total ν_{τ} number flux is conserved, although the spectrum is distorted towards lower $E_{\nu_{\tau}}$. We estimate the surviving ν_{τ} flux by converting the interacting fraction for each $E_{\nu_{\tau}}$ into a continuous distribution based on [44] (neglecting regenerated ν_{μ}/ν_{e}).

Super-Glashow Fluxes. E_{ν} probed by a fully-throughgoing track event depends on the parent neutrino flavor. If the 2.6 PeV track event is from a muon, estimating $E_{\rm dep}$ in \sim 1 km by integrating $b_{\mu}(E_{\mu})$ implies $E_{\mu} \gtrsim$ 8 PeV upon entering IceCube (Fig. 2; *left*).

Compared to a muon with the same energy, the energy loss rate of a tau is much smaller. Depositing $E_{\rm dep}=2.6~{\rm PeV}$ in $\sim\!1~{\rm km}$ from $b_{\tau}(E_{\tau})$ alone (i.e., not including any energy from the ν_{τ} interaction or tau decay, both assumed to occur outside the detector) implies $E_{\tau}\approx 67~{\rm PeV}$. The light yield may even be less than a muon of this $E_{\rm dep}$ dependent upon photonuclear losses [46]. Since $E_{\tau}\!\gg\!E_{\mu}$, the difference in neutrino energy required for a through-going tau track is significant.

Fig. 2 shows spectra of muons (*left*) and taus (*right*) versus energy entering the detector. We see that an $E_{\nu}^{-2.6}$ spectrum similar to IceCube fits [4, 5] (Fig. 1) implies a very-low rate of multi-PeV muons (and a negligible tau rate not shown). A prompt PeV neutrino flux should be steeper with a lower nor-

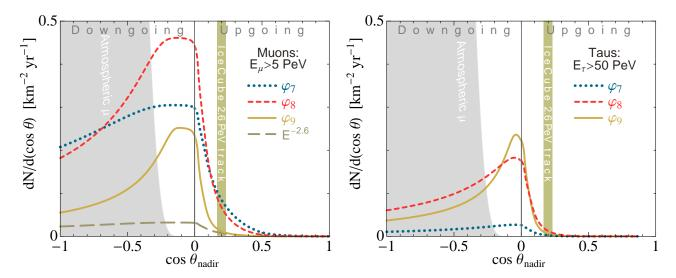


FIG. 3: Left: Angular distribution of $E_{\mu} > 5$ PeV muons for neutrino models in Fig. 1. Right: The same for $E_{\tau} > 50$ PeV taus. The cutoffs towards larger upgoing angles are due to Earth attenuation, while the decline to larger downgoing angles is due to the finite ice depth. Both are compared to the direction of the track event ($\theta_{\rm nadir} \approx 78.5^{\circ}$) and background atmospheric muons with $E_{\mu} > 5$ PeV at the detector (shaded).

malization than the $E_{\nu}^{-2.6}$ model [5, 58, 59], with < 0.01% probability of an atmospheric origin for the track event [7–9]. A quantitative comparison with plausible astrophysical models can provide flux levels yielding more adequate rates.

The neutrino spectrum from pp scattering roughly traces the proton spectrum within the source. Spectra from $p\gamma$ scattering, set by protons and target photons above the photopion threshold, tend to be hard prior to being broken and/or cutoff.

We consider spectra to examine super-Glashow neutrino flux levels at Earth described as

$$\varphi_i(E_\nu) = f_i \left[\left(E_\nu / E_i \right)^{\alpha \eta} + \left(E_\nu / E_i \right)^{\beta \eta} \right]^{1/\eta} , \qquad (4)$$

with $\alpha=-1$, $\beta=-3$, broken at $E_i=10^7, 10^8$, and 10^9 GeV corresponding to Models φ_7 , φ_8 , and φ_9 , respectively, with $\eta=-1$ to smoothly mimic source variation and cosmic evolution. One could instead use exponential cutoffs, though the spectral peak, rather than high-energy tail, mostly sets rates.

The φ_i spectra (Fig. 1) use equal peak normalization, though each can be rescaled and/or summed for model-dependent descriptions (e.g., [60–64]). Model φ_7 peaks near E_{ν_μ} for a minimal muon interpretation of the 2.6 PeV track. It also approximates the $p\gamma$ spectral shape in High-energy-peaked BL Lac (HBL) AGN models, while φ_8 resembles Low-energy-peaked BL Lac (LBL) [11, 61]. Model φ_9 approximates the GZK (cosmogenic) neutrino spectrum from $p\gamma$ interactions on the CMB and φ_7 for lower-energy proton interactions with the extragalactic background light (EBL), which can be combined for various cosmogenic scenarios [26].

Multi-PeV Rates. Fig. 2 shows upgoing muon and tau spectra from φ_i models (Fig. 1). Muon and tau energy deposition are more or less stochastic (e.g., [54, 65]). For concreteness, we consider $E_{\mu} > 5$ PeV and $E_{\tau} > 50$ PeV rates (and in Fig. 3). This still corresponds to tau energies allowing traversal of IceCube before decaying.

Downgoing muons and taus are also relevant from the angular region where background is low enough to safely assume an astrophysical origin. A PeV muon flux is expected from atmospheric cosmic-ray interactions. We estimate this background relating the muon spectrum at the surface to that reaching the detector accounting for energy loss (e.g., [50]). Being concerned with PeV energies and above, we use a spectrum approximating prompt muons [66], $dN/dE_{\mu} \propto E_{\mu}^{-3}$, neglecting muon bundles (discussed by IceCube [66]). Fig. 3 shows the angular distribution of atmospheric muons with $E_{\mu} > 5$ PeV at detector depth. The ice effectively eliminates these $\lesssim 10^{\circ}$ above the "horizon".

Fig. 3 compares the angular distributions of $E_{\mu} > 5$ PeV muons and $E_{\tau} > 50$ PeV taus. Table I shows rates in 5 km² yr, with showers for 5 km³ yr calculated as in [48, 49], including downgoing tracks within $-0.2 < \cos\theta_{\rm nadir} < 0$. Adding to upgoing rates yields \sim 0.5–1 one total muon/tau track for each of φ_7 , φ_8 , and φ_9 , while $E_{\nu}^{-2.6}$ remains small. We see for $\varphi_7 \rightarrow \varphi_8 \rightarrow \varphi_9$ the tau/muon track ratio approaches unity.

The Fig. 2 spectra do not attempt to correct for IceCube energy resolution. While for muons this is fairly straightforward, with reconstruction yielding better resolution at high energies [65], for taus the correspondence between energy and decay length complicates event topologies. Fig. 2 illustrates energies characteristic of entering-tau classes: "lollipops" in which a tau enters the detector and decays (i.e., in its last \sim 1 km), transitioning (via shading) to "tracks" traversing the entire detector. Overestimating E_{τ} , for instance, does not result in an increase in actual range and would not change the topology.

The energies required to deposit $\sim\!2.6$ PeV calculated here are indicative. Uncertainty in tau photonuclear losses affects the visible signal [46] and a more thorough investigation should be carried out by IceCube. Even with a more precise calculation, our conclusion will remain valid: the energy of a

TABLE I: Events in 5 km ² yr (tracks: E_{μ} >5 PeV or E_{τ} >50 PeV;
upgoing or downgoing within $\cos \theta_{\rm nadir} > -0.2$) and 5 km ³ yr (show-
ers: $E_{\rm em} > 5 {\rm PeV}$).

	$E_{\nu}^{-2.13}$	$E_{\nu}^{-2.13}$ e	$E_{\nu}^{-2.6}$	$E_{\nu}^{-2.6}$ c	φ_7	φ_8	φ_9
upgoing μ	0.05	0.04	0.05	0.02	0.22	0.25	0.08
down μ	0.05	0.04	0.08	0.01	0.30	0.46	0.25
$\text{upgoing } \tau$	_	_	_	_	0.01	0.08	0.07
$\operatorname{down} \tau$	_	_		_	0.03	0.17	0.19
track sum	0.1	0.08	0.13	0.03	0.56	0.96	0.59
$\bar{\nu}_e e$ shower	3.0	1.6	1.0	1.0	2.6	0.36	0.04
$\nu_e + \bar{\nu}_e$ CC	0.48	0.28	0.26	0.16	0.87	0.50	0.12
$\nu + \bar{\nu}$ NC	0.01	0.01	0.05	0.0	0.18	0.42	0.16

tau must be much larger than that of a muon in order to deposit the same amount of track energy. The τ -track signal is often neglected (cf., [35]), and even if this track turns out to favor a muon, we encourage optimizing tools for through-going taus.

Implications and Conclusions. IceCube discovered astrophysical neutrinos via an abundance of $\lesssim {\rm PeV}$ events. Even a single highly-energetic $E_{\nu}\gtrsim 10~{\rm PeV}$ event is a first direct hint of neutrinos beyond the Glashow resonance, though a deficit of $\sim\!6~{\rm PeV}$ Glashow showers precludes a simple power-law description spanning these regimes. A tau track event would give insight into the astrophysical neutrino spectrum approaching $E_{\nu}\!\sim\!100~{\rm PeV}.$

Whither Glashow?: A "successful" model should yield sufficient track rates to account for the event depositing 2.6 PeV, without overproducing multi-PeV showers. The rates from our nominal φ_i models are in plausible ranges to source a track event; however, puzzles remain.

 φ_7 : The minimal model such to yield $E_{\mu} \gtrsim 5$ PeV muons, though disfavored at $\gtrsim 99\%$ by Glashow rates unless the normalization is greatly reduced. This would suppress track rates.

 φ_8 : Yields fewer muons than φ_7 , though much fewer Glashow events and a sizable τ -track fraction. We find via a likelihood calculation that φ_8 with a slightly decreased normalization is most favored [26]. A tau track identification would point to such a model.

 φ_9 : Though less likely for \sim 2.6 PeV tracks, shower rates are small. The upgoing tau spectrum peaks at $E_\tau \sim 200$ PeV. We note an ANITA 600 ± 400 PeV shower event could be an upgoing tau decaying above the ice, though at $\sim\!20^\circ$ upgoing is perplexing [67]. While φ_9 itself is viable, an accompanying φ_7 -like GZK flux [26] disfavors many combinations.

We find that $E_{\nu}^{-2.6}$ is disfavored at the \sim 90% level due to low track rates. We also find that Glashow rates (Table I) disfavor the best fit $E_{\nu}^{-2.13}$ spectrum (cutoff at 10 PeV; Fig. 1) from IceCube muon studies [9] at \gtrsim 99% [26]. Intermediate models $E_{\nu}^{-2.13} \exp[-E_{\nu}/6.9\,\mathrm{PeV}]$ or $E_{\nu}^{-2.6}$ cutoff at 10 PeV perform no better (in Table I models " $E_{\nu}^{-2.13}$ e" and " $E_{\nu}^{-2.6}$ c", respectively; see [26]). Importantly, examining muons alone cannot account for the Glashow shower deficit, while pure power-law fits miss spectral transitions.

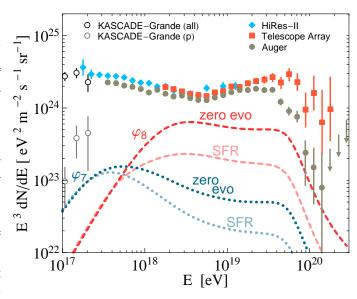


FIG. 4: Ultrahigh-energy cosmic-ray data [79–82] and proton fluxes associated with neutrino Models φ_7 (*dotted*) and φ_8 (*dashed*) assuming zero (*dark*) or star formation rate (*light*) source evolution.

In IceCube-Gen2 [68, 69] Glashow shower rates can be $\sim 20 \times$ higher. Many through-going tau tracks in IceCube would instead be contained, resolving more distinctive topologies [36, 41, 46]. An extended surface array [70] allows greater veto coverage for downgoing tracks [71]. Such combinations would discriminate [48, 49, 72, 73] between intrinsically small trans-Glashow fluxes and exotic scenarios, such as cooled-muon models yielding neutrino spectra from π^+ decays with $\varphi_{\nu} \gg \varphi_{\bar{\nu}}$ and negligible Glashow rates (see [48]).

Standard Model and Beyond: While we quote event rates for all low-background directions, the 2.6 ± 0.3 PeV track comes from a relatively-large angle below the horizon. This becomes suspicious if similar tracks are not soon detected from downgoing and shallower angles. We have seen that the cutoffs in Fig. 3 angular distributions are flattened if Earth opacity is decreased. This could arise from new physics or if $\sigma_{\rm CC}(E_{\nu})$ saturates at \gtrsim PeV due to small-x QCD effects [74].

New-physics effects are also confronted. E.g., for Lorentz invariance violating scenarios [75] the multi-PeV track significantly extends previous bounds.

UHECR Connections: For our neutrino emissivities [26] we assume $\pi^{\pm}\mu^{\pm}$ decays yield six neutrinos for each neutron of $E_n \sim 20~E_{\nu}$ decaying to a proton with $E_p \approx E_n$ [48]. Taking optically-thin sources, such as BL Lacs [61] motivating φ_7 and φ_8 , we calculate proton spectra [48], imposing no cutoff to the high-energy $\beta=-3$ spectrum. We do not use φ_9 (motivated by GZK neutrinos and thus implicitly connected to UHECR).

Fig. 4 shows the UHECR proton flux from φ_7 and φ_8 for zero evolution, as often assumed for BL Lacs, or cosmic star formation rate [76–78] evolution. These fall below the data [79–82], though φ_8 is close at $\gtrsim 10^{18}\,\mathrm{eV}$ where the composition is light [83–85]. Fewer pions per neutron would raise the

flux [48], though saturation would leave no room for UHECR mechanisms besides neutron escape from IceCube sources.

Conclusions. The $E_{\rm dep}\!pprox\!2.6$ PeV IceCube track event implies the highest E_{ν} interaction to date. If this track is from a muon, it may indicate a $\gtrsim 10$ PeV neutrino energy. Alternatively, we find through-going taus leaving such tracks imply neutrino energy in the $\sim\!100$ PeV range, giving a glimpse of astrophysical neutrinos from unexpectedly-high energies.

Our calculations show such tracks are unlikely from extending a soft neutrino flux yielding the $\gtrsim\!\!40$ TeV IceCube events. Fluxes like the $\sim\!\!E_{\nu}^{-2.1}$ spectrum from analyses of IceCube muons alone imply excessive Glashow shower rates. We conclude that this combination of low track rates from soft spectra and a deficit of $\sim\!\!6$ PeV shower detections favors a new hard astrophysical neutrino flux beyond the Glashow resonance.

The huge separation of parent ν_{μ}/ν_{τ} energies producing a through-going track depositing the same energy highlights the importance of developing charged lepton flavor identification for individual tracks. The models that we considered suggest the IceCube multi-PeV track is the tip of a super-Glashow iceberg and detectors such as IceCube Gen-2 [68], ARIANNA [86], and ARA [87] can improve prospects of addressing flavor ratios, the birthplaces of UHECR, and more.

We thank Markus Ahlers, Basudeb Dasgupta, Tyce DeYoung, Amol Dighe, Alex Friedland, Tom Gaisser, Raj Gandhi, Francis Halzen, Naoko Kurahashi-Neilson, Claudio Kopper, John Learned, Shirley Li, Kohta Murase, Hans Niederhausen, Kenny C.Y. Ng, Dave Seckel, Justin Vandenbroucke, Nathan Whitehorn, Donglian Xu, and especially John Beacom and Hasan Yuksel for discussions and INT Program INT-15-2a "Neutrino Astrophysics and Fundamental Properties" for hospitality early in this project. MDK and RL acknowledge support provided by Department of Energy contract DE-AC02-76SF00515 and the KIPAC Kavli Fellowship made possible by The Kavli Foundation. RL is supported by the German Research Foundation (DFG) under Grants No. EXC-1098, No. KO 4820/1-1, and No. FOR 2239, and from the European Research Council (ERC) under the European Unions Horizon 2020 research and innovation program (Grant No. 637506, " ν Directions") awarded to Joachim Kopp.

- * Electronic address: kistler@stanford.edu
- † Electronic address: ranjalah@uni-mainz.de
- [1] M. G. Aartsen, *et al.* [IceCube Collaboration], Phys. Rev. Lett. **111**, 021103 (2013).
- [2] M. G. Aartsen, et al., Science 342, 1242856 (2013).
- [3] M. G. Aartsen, et al., Phys. Rev. Lett. 113, 101101 (2014).
- [4] M. G. Aartsen, et al., Astrophys. J. 809, 98 (2015).
- [5] C. Kopper [IceCube Collaboration], arXiv:1510.05223.
- [6] M. G. Aartsen, et al., Phys. Rev. Lett. 115, 081102 (2015).
- [7] S. Schoenen and L. Raedel, L. [IceCube Collaboration], Astronomer's Telegram, 7856, 1 (2015).
- [8] M. G. Aartsen et al., arXiv:1607.05886.
- [9] M. G. Aartsen et al., arXiv:1607.08006.
- [10] J. N. Bahcall and S. C. Frautschi, Phys. Rev. 135, 788 (1964);

- V. S. Berezinsky and A. Y. Smirnov, Astrophys. Space Sci. 32, 461 (1975); F. W. Stecker, C. Done, M. H. Salamon and P. Sommers, Phys. Rev. Lett. 66, 2697 (1991); J. P. Rachen and P. Meszaros, Phys. Rev. D 58, 123005 (1998); E. Waxman and J. N. Bahcall, Phys. Rev. D 59, 023002 (1999); K. Mannheim, R. J. Protheroe, and J. P. Rachen, Phys. Rev. D 63, 023003 (2001).
- [11] A. Muecke, R. J. Protheroe, R. Engel, J. P. Rachen and T. Stanev, Astropart. Phys. 18, 593 (2003).
- [12] K. Greisen, Ann. Rev. Nucl. Part. Sci. 10, 63 (1960); F. Reines, Ann. Rev. Nucl. Part. Sci. 10, 1 (1960); M. A. Markov, and I. Zheleznykh, Nucl. Phys. 27, 385 (1961); T. K. Gaisser, F. Halzen and T. Stanev, Phys. Rept. 258, 173 (1995); J. G. Learned and K. Mannheim, Ann. Rev. Nucl. Part. Sci. 50, 679 (2000); F. Halzen and D. Hooper, Rept. Prog. Phys. 65, 1025 (2002). J. K. Becker, Phys. Rept. 458, 173 (2008); P. Meszaros, Ann. Rev. Nucl. Part. Sci. 67, 45 (2017).
- [13] V. S. Berezinsky and G. T. Zatsepin, Phys. Lett. B 28, 423 (1969).
- [14] F. W. Stecker, Astrophys. J. 228, 919 (1979).
- [15] C. T. Hill and D. N. Schramm, Phys. Rev. D 31, 564 (1985).
- [16] S. Yoshida and M. Teshima, Prog. Theor. Phys. 89, 833 (1993).
- [17] R. Engel, D. Seckel and T. Stanev, Phys. Rev. D **64**, 093010 (2001).
- [18] H. Yüksel and M. D. Kistler, Phys. Rev. D 75, 083004 (2007).
- [19] G. B. Gelmini, O. Kalashev and D. V. Semikoz, JCAP 1201, 044 (2012).
- [20] R. Aloisio, D. Boncioli, A. di Matteo, A. F. Grillo, S. Petrera and F. Salamida, JCAP 1510, no. 10, 006 (2015).
- [21] A. M. Hillas, Ann. Rev. Astron. Astrophys. 22, 425 (1984).
- [22] S. Pakvasa, A. Joshipura and S. Mohanty, Phys. Rev. Lett. 110, 171802 (2013); P. Baerwald, M. Bustamante and W. Winter, JCAP 1210, 020 (2012); K. C. Y. Ng and J. F. Beacom, Phys. Rev. D 90, 065035 (2014); J. F. Cherry, A. Friedland and I. M. Shoemaker, arXiv:1605.06506; B. Dutta, Y. Gao, T. Li, C. Rott and L. E. Strigari, Phys. Rev. D 91, 125015 (2015); U. K. Dey and S. Mohanty, arXiv:1505.01037; B. Feldstein, A. Kusenko, S. Matsumoto and T. T. Yanagida, Phys. Rev. D 88, 015004 (2013); C. Rott, K. Kohri and S. C. Park, Phys. Rev. D 92, 023529 (2015); Y. Ema, R. Jinno and T. Moroi, Phys. Lett. B 733, 120 (2014); A. Esmaili, S. K. Kang and P. D. Serpico, JCAP 1412, 054 (2014); K. Murase, R. Laha, S. Ando, and M. Ahlers, Phys. Rev. Lett. 115, 071301 (2015).
- [23] M. D. Kistler, arXiv:1511.05199.
- [24] S. L. Glashow, Phys. Rev. 118, 316 (1960).
- [25] A. Aab et al. [Pierre Auger Collaboration], Phys. Rev. D 91, 092008 (2015).
- [26] Supplemental Material contains discussion of Galactic, source, and cosmogenic emission, neutrino emissivities, and likelihoods.
- [27] F. Krauss et al., Astron. Astrophys. 566, L7 (2014).
- [28] P. Padovani and E. Resconi, Mon. Not. Roy. Astron. Soc. 443, 474 (2014)
- [29] S. Adrian-Martinez *et al.* [ANTARES and TANAMI Collaborations], Astron. Astrophys. **576**, L8 (2015).
- [30] M. Kadler et al., arXiv:1602.02012.
- [31] S. van Velzen, H. Falcke, P. Schellart, N. Nierstenhoefer and K. H. Kampert, Astron. Astrophys. 544, A18 (2012).
- [32] F. Acero, et al., Astrophys. J. Suppl. 218, 23 (2015).
- [33] I. Taboada, Astronomer's Telegram, 7868, 1 (2015).
- [34] M. G. Aartsen *et al.* [IceCube Collaboration], arXiv:1710.01191 [astro-ph.HE].
- [35] J. G. Learned, Proceedings of the 1980 International DUMAND Symposium, 2, 272 (1980).

- [36] J. G. Learned and S. Pakvasa, Astropart. Phys. 3, 267 (1995).
- [37] D. Fargion, astro-ph/9704205.
- [38] F. Halzen and D. Saltzberg, Phys. Rev. Lett. 81, 4305 (1998).
- [39] S. I. Dutta, M. H. Reno and I. Sarcevic, Phys. Rev. D 62, 123001 (2000).
- [40] J. F. Beacom, P. Crotty and E. W. Kolb, Phys. Rev. D 66, 021302 (2002).
- [41] J. F. Beacom, N. F. Bell, D. Hooper, S. Pakvasa and T. J. Weiler, Phys. Rev. D 68, 093005 (2003).
- [42] J. Jones, I. Mocioiu, M. H. Reno and I. Sarcevic, Phys. Rev. D 69, 033004 (2004).
- [43] S. Yoshida, R. Ishibashi and H. Miyamoto, Phys. Rev. D 69, 103004 (2004).
- [44] E. Bugaev, T. Montaruli, Y. Shlepin and I. A. Sokalski, Astropart. Phys. 21, 491 (2004).
- [45] S. I. Dutta, Y. Huang and M. H. Reno, Phys. Rev. D 72, 013005 (2005)
- [46] T. DeYoung, S. Razzaque and D. F. Cowen, Astropart. Phys. 27, 238 (2007).
- [47] M. G. Aartsen *et al.* [IceCube Collaboration], Phys. Rev. D 93, 022001 (2016).
- [48] M. D. Kistler, T. Stanev, and H. Yuksel, Phys. Rev. D 90, 123006 (2014).
- [49] R. Laha, J. F. Beacom, B. Dasgupta, S, Horiuchi, and K. Murase, Phys. Rev. D 88, 043009 (2013).
- [50] T. K. Gaisser, Cosmic Rays and Particle Physics, (Cambridge Univ. Press, Cambridge, 1990).
- [51] M. D. Kistler and J. F. Beacom, Phys. Rev. D 74, 063007 (2006).
- [52] J. F. Beacom and M. D. Kistler, Phys. Rev. D 75, 083001 (2007).
- [53] G. B. Arfken and H. J. Weber, Mathematical Methods for Physicists, (Academic Press, San Diego, 2001).
- [54] J. H. Koehne, K. Frantzen, M. Schmitz, T. Fuchs, W. Rhode, D. Chirkin and J. Becker Tjus, Comput. Phys. Commun. 184, 2070 (2013).
- [55] R. Gandhi, C. Quigg, M. H. Reno and I. Sarcevic, Astropart. Phys. 5, 81 (1996); Phys. Rev. D 58, 093009 (1998).
- [56] M. D. Kistler, arXiv:1511.00723.
- [57] A. M. Dziewonski and D. L. Anderson, Phys. Earth Planet. Interiors 25, 297 (1981).
- [58] A. Bhattacharya, R. Enberg, M. H. Reno, I. Sarcevic and A. Stasto, JHEP 1506, 110 (2015).
- [59] R. Laha and S. J. Brodsky, Phys. Rev. D 96, 123002 (2017).
- [60] F. W. Stecker, Phys. Rev. D 88, 047301 (2013); C. D. Dermer, K. Murase and Y. Inoue, JHEAp 3-4, 29 (2014); M. Petropoulou, S. Dimitrakoudis, P. Padovani, A. Mastichiadis and E. Resconi, Mon. Not. Roy. Astron. Soc. 448, 2412 (2015); P. Padovani, E. Resconi, P. Giommi, B. Arsioli and Y. L. Chang, arXiv:1601.06550.
- [61] P. Padovani, M. Petropoulou, P. Giommi and E. Resconi, Mon. Not. Roy. Astron. Soc. 452, 1877 (2015).
- [62] P. Baerwald, M. Bustamante and W. Winter, Astrophys. J. 768, 186 (2013); I. Tamborra and S. Ando, Phys. Rev. D 93, 053010 (2016); D. Xiao, P. Meszaros, K. Murase and Z. g. Dai, arXiv:1604.08131; M. D. Kistler and H. Yuksel, arXiv:1704.00072.
- [63] K. Murase, M. Ahlers, and B. C. Lacki, Phys. Rev. D 88, 121301 (2013); W. Winter, Phys. Rev. D 90, 103003 (2014).
 K. Emig, C. Lunardini and R. Windhorst, JCAP 1512, 029 (2015); S. Ando, I. Tamborra, and F. Zandanel, Phys. Rev. Lett. 115, 221101 (2015); K. Bechtol, M. Ahlers, M. Di Mauro, M. Ajello and J. Vandenbroucke, arXiv:1511.00688.
- [64] M. D. Kistler, arXiv:1511.01530.

- [65] M. G. Aartsen *et al.* [IceCube Collaboration], JINST 9, P03009 (2014).
- [66] M. G. Aartsen et al., Astropart. Phys. 78, 1 (2016).
- [67] P. W. Gorham et al., Phys. Rev. Lett. 117, 071101 (2016).
- [68] M. G. Aartsen et al., arXiv:1412.5106.
- [69] E. Blaufuss, C. Kopper, C. Haack [IceCube Collaboration], arXiv:1510.05228.
- [70] K. Jero, D. Tosi [IceCube Collaboration], arXiv:1510.05225.
- [71] S. Euler, J. Gonzalez, B. Roberts [IceCube Collaboration], arXiv:1510.05228.
- [72] L. A. Anchordoqui, V. Barger, I. Cholis, et al., JHEA 1, 1 (2014); F. Vissani, G. Pagliaroli and F. L. Villante, JCAP 1309, 017 (2013); S. Palomares-Ruiz, A. C. Vincent and O. Mena, Phys. Rev. D 91, 103008 (2015); A. C. Vincent, S. Palomares-Ruiz and O. Mena, arXiv:1605.01556.
- [73] C. Y. Chen, P. S. Bhupal Dev and A. Soni, Phys. Rev. D 92, 073001 (2015).
- [74] E. M. Henley and J. Jalilian-Marian, Phys. Rev. D 73, 094004 (2006).
- [75] F. W. Stecker and S. T. Scully, Phys. Rev. D 90, 043012 (2014); J. S. Diaz, A. Kostelecky and M. Mewes, Phys. Rev. D 89, 043005 (2014); L. A. Anchordoqui, V. Barger, H. Goldberg, J. G. Learned, D. Marfatia, S. Pakvasa, T. C. Paul and T. J. Weiler, Phys. Lett. B 739, 99 (2014); J. G. Learned and T. J. Weiler, arXiv:1407.0739; G. Tomar, S. Mohanty and S. Pakvasa, JHEP 1511, 022 (2015).
- [76] A. M. Hopkins and J. F. Beacom, Astrophys. J. **651**, 142 (2006).
- [77] H. Yüksel, M. D. Kistler, J. F. Beacom, and A. M. Hopkins, Astrophys. J. 683, L5 (2008).
- [78] M. D. Kistler, H. Yuksel, and A. M. Hopkins, arXiv:1305.1630.
- [79] W. D. Apel, et al., Astropart. Phys. 47, 54 (2013).
- [80] R. U. Abbasi et al., Phys. Rev. Lett. 100, 101101 (2008).
- [81] P. Abreu et al., arXiv:1307.5059.
- [82] T. Abu-Zayyad et al., Astrophys. J. 768, L1 (2013); D. Bergman [TA Collaboration], Proc. 33rd Intl. Cosmic Ray Conf., Rio de Janeiro, 1, 0221 (2013).
- [83] R. U. Abbasi et al., Astrophys. J. 622, 910 (2005).
- [84] R. U. Abbasi et al., Phys. Rev. Lett. 104, 161101 (2010).
- [85] J. Abraham et al., Phys. Rev. Lett. 104, 091101 (2010).
- [86] S. W. Barwick et al., Astropart. Phys. 70, 12 (2015).
- [87] P. Allison et al., Astropart. Phys. 35, 457 (2012).

Multi-PeV Signals from a New Astrophysical Neutrino Flux Beyond the Glashow Resonance

Supplementary Material

Matthew D. Kistler and Ranjan Laha

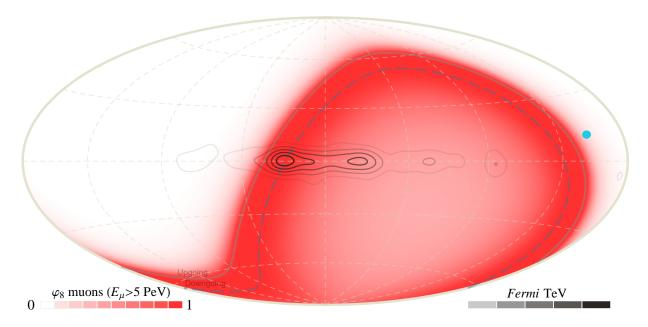


FIG. S1: Sky density of $E_{\mu} > 5$ PeV muons from model φ_8 (in Galactic coordinates; *shaded*). The horizon (*solid*) demarcates upgoing and downgoing directions, with the rough 10° downgoing boundary for atmospheric muons (*dashed*). The $E_{\rm dep} \approx 2.6$ PeV IceCube track event (*blue dot*) and contours of $E_{\gamma} > 1$ TeV *Fermi* emission smoothed by 5° from [23] are shown for reference.

Multi-PeV Origins: Fig. S1 shows the muon sky density arising from our φ_8 flux model, with a dashed curve 10° above the horizon. We have assumed isotropic neutrino fluxes here and elsewhere, although if the multi-PeV IceCube track arose from emission within the Milky Way or a particularly bright source conclusions could be rather different.

Could this event actually be Galactic? $E_{\nu} \gtrsim 10$ PeV implies a proton energy $E_p \gtrsim 10^{17}$ eV, well beyond the cosmic-ray proton knee (for nuclei of mass number A, we would need to consider E/A). If such neutrino emission resembles that of TeV gamma rays in *Fermi* ([23]; see Fig. S1), we would expect a much higher rate nearer the Galactic Center (GC). Such a flux gradient outwards from the GC also increases the expected downgoing/upgoing ratio due to the location of IceCube. That being said, while a location $\sim 12^{\circ}$ from the Galactic plane does not indicate Galactic emission, it is somewhat unlikely if projecting a $\sim \pm 10^{\circ}$ band around the IceCube horizon.

BL Lac origins have been discussed for each of the three $E_{\rm dep} \approx 1-2$ PeV shower events (e.g., [27–30]), though the angular resolution of such events is limited to $\gtrsim 10^{\circ}$. However, the 2.6 PeV track is localized to 1° at 99% uncertainty [7, 9].

Around the best-fit IceCube track position we do not identify any notable object within 1° . At $\sim 2^{\circ}$ is PMN J0717+0941, a relatively-nearby (~ 123 Mpc) radio galaxy [31]. At $\sim 3^{\circ}$ is the nearest *Fermi* BL Lac, 4C 14.23 [32]. No gamma-ray source was reported by HAWC [33]. This event could be from a faint source, though there is no obvious indication of a prominent super-Glashow neutrino source that would violate an assumption of a diffuse, perhaps cosmogenic, flux.

Multi-PeV Fluxes: We formed neutrino spectra φ_i from smoothly-broken power laws for simplicity, not attempting to match details of specific models. For instance, $\alpha=-1$ in Eq. (4) is somewhat softer than typical GZK fluxes from interactions with the CMB (see, e.g., Fig. 4 of [18]), although including the EBL leads to further softening. We also chose $\beta=-3$ for a decline, though we could have used exponential cutoffs, the spectral peaks being most relevant for event rates. For convenience, the normalizations in Eq. (4) are $f_7=3\times 10^{-22}$, $f_8=3\times 10^{-24}$, and $f_9=3\times 10^{-26}$, all in terms of GeV $^{-1}$ cm $^{-2}$ s $^{-1}$ sr $^{-1}$.

Cosmic neutrino emissivities for each φ_i can be obtained from a suitable source dN_{ν}/dE_{ν} as

$$\varphi_{\nu}(E_{\nu}) = \frac{c}{4\pi} \int_0^{z_{\text{max}}} \frac{dN_{\nu}}{dE'_{\nu}} \frac{dE'_{\nu}}{dE_{\nu}} \frac{\mathcal{W}(z)}{dz/dt} dz, \qquad (S1)$$

where $dz/dt = H_0 (1+z) [\Omega_m (1+z)^3 + \Omega_{\Lambda}]^{1/2}$, ($\Omega_m = 0.3$, $\Omega_{\Lambda} = 0.7$, and $H_0 = 70$ km/s/Mpc), and $dE'_{\nu}/dE_{\nu} = (1+z)$, accounting for source evolution with redshift, W(z), with appropriate adjustments of the spectral parameters (see [64]).

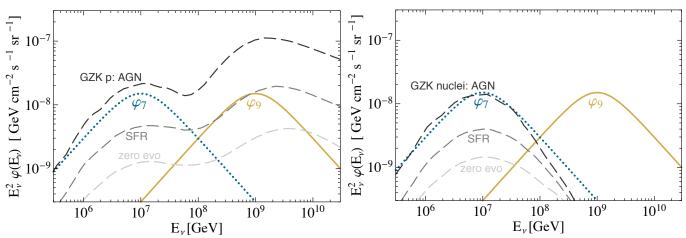


FIG. S2: Left: Cosmogenic neutrino models (dashed lines) for either AGN, SFR, or zero cosmic evolution assuming a proton dominated UHECR composition up to $\gtrsim 10^{20}$ eV [20]. The peak at $\sim 10^7$ GeV is due to interactions with the EBL, while the $\gtrsim 10^9$ GeV peak is from the CMB. These are compared to our fiducial models φ_7 and φ_9 from Fig. 1. For example, $\varphi_{\rm SFR} \approx 0.3 \, \varphi_7 + \varphi_9$. Right: The same for cosmogenic neutrinos assuming a mixed nuclear composition with the same evolutions [20]. These have a shape strongly resembling our φ_7 .

As mentioned in the main text, Model φ_9 approximates the cosmogenic spectrum from $p\gamma$ interactions on the CMB, with the shape of φ_7 roughly that of lower-energy proton interactions with the extragalactic background light (EBL), so that $\varphi_{\rm GZK} \approx C_7\varphi_7 + C_9\varphi_9$. The particular combination in Fig. 1 does not correspond to any physical model, though rescaling can approximate various scenarios. Fig. S2 shows models from [20] assuming either proton-dominated (*Left*) or mixed nuclear (*Right*) UHECR compositions up to $E_p \gtrsim 10^{20}$ eV. We see that, e.g., $C_7 \sim 0.3$ and $C_9 \sim 1$ approximates proton-dominated SFR source evolution. Though the φ_9 shape somewhat underestimates fluxes at $E_\nu \gtrsim 10^9$ GeV for these particular models from Ref. [20], these energies are not of great relevance for our present study. Using $C_7 \sim 1$ and $C_9 \sim 0$ incidentally very-well describes a mixed nuclear composition with AGN evolution. Other combinations can be made as desired to examine neutrino event rates using the values in the main text.

Statistics: We formed neutrino spectra φ_i from smoothly-broken power laws for simplicity, not attempting to match details of specific models. This allows for freedom to examine whether fluxes in various energy ranges are most likely to account for high-energy neutrino data.

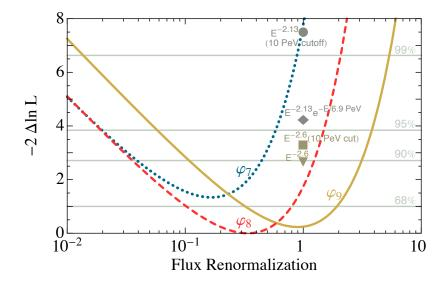


FIG. S3: Likelihood analysis based on Eq. (S2) with varied the flux normalizations for models φ_7 , φ_8 , and φ_9 . We find that intermediate models, such as $\varphi_{7.5}$ or $\varphi_{8.5}$ (not shown), reside between these curves. We also show values obtained from several power-law models with fixed normalization.

The Poisson likelihood for each φ_i can be obtained via standard techniques (e.g., [73]) as

$$\mathcal{L}_i = \prod_j \frac{e^{-\lambda_j} \lambda_j^{n_j}}{n_j!} \,, \tag{S2}$$

where j corresponds to energy bins containing measured counts n_j and predicted event rates based on exposure and methods discussed in the main text.

Exact values will of course vary depending upon choices of binning and exposure. The IceCube High-Energy Starting Event (HESE) analysis focussed on finding lower-energy events down to $\lesssim 100$ TeV, with the effective volume for ν_e showers already saturating at ~ 0.4 km³ by ~ 200 TeV [2]. Meanwhile, their Extremely-High Energy (EHE) search is principally looking for cosmogenic neutrinos with \gtrsim EeV energies, with cuts used by the latest EHE analysis leading to the exclusion of even the famed 1-2 PeV showers ("Bert", "Ernie", and "Big Bird") from the EHE event sample [8]. Unfortunately, the Glashow energy range does not appear to have yet been optimized in an existing search. It does appear very likely, though, that a shower with $\gtrsim 6$ PeV energy deposition would be detected within the ~ 1 km³ instrumented IceCube volume in the last ~ 7 yr of operation. We use nominal values of 5 km² yr for tracks and 5 km³ yr for showers to estimate the present sensitivity, though it is straightforward to consider a range if effective areas and volumes can be simply rescaled by a common factor in forming exposures.

We consider here rates of all events with $E_{\mu}>3$ PeV, $E_{\rm em}>3$ PeV, and $E_{\tau}>50$ PeV. We use bins covering $3< E_{\mu}<30$ PeV, $E_{\mu}>30$ PeV, $50< E_{\tau}<200$ PeV, $E_{\tau}>200$ PeV, and $E_{\rm em}>3$ PeV. These bins are motivated by the observed track data and the existing degeneracy between muon and tau tracks in this range, for which we thus sum the muon and tau track rates. Fig. S3 shows the likelihoods obtained from varying the nominal flux normalization of each model considered. Most notably, φ_8 with a slightly lower normalization than our nominal value is most preferred, while our nominal φ_7 model is strongly disfavored. Even decreased φ_7 normalizations do not fare well because of the predicted Glashow shower rates. If considered alone, φ_9 is quite consistent, though GZK scenarios with a significant φ_7 -like component are degraded accordingly. An intermediate " $\varphi_{8.5}$ " model would also fare very well on its own.

Using the same bins and exposure, we calculate values for several models based on power-law spectra with various cutoff assumptions. We note that extending down to $E_{\mu}=3$ PeV, rather than $E_{\mu}=5$ PeV, actually advantages these models due to their softer spectra, yet still does not compensate for their low rate of tracks and/or high rate of showers. The power law models are taken to have a fixed normalization and we show that they are a poorer fit to the data in the energy region that we consider. Further data will clarify the neutrino flux at these high energies. Upcoming radio array experiments like ARIANNA will also have the sensitivity to probe this interesting region [86].

Note added: IceCube collaboration presented new analysis in ICRC 2017 [34]. They did not detect any new through going track event with deposited energy \gtrsim PeV and the HESE search did not detect any new event with deposited energy \gtrsim 200 TeV. These new results do not affect our conclusions.