Optical-lattice-assisted magnetic phase transition in a spin-orbit-coupled Bose-Einstein condensate

Giovanni I. Martone,^{1,2,*} Tomoki Ozawa,³ Chunlei Qu,³ and Sandro Stringari³

¹Dipartimento di Fisica and MECENAS, Università di Bari, I-70126 Bari, Italy

² Istituto Nazionale di Fisica Nucleare (INFN), Sezione di Bari, I-70126 Bari, Italy

³INO-CNR BEC Center and Dipartimento di Fisica, Università di Trento, I-38123 Povo, Italy

(Dated: March 15, 2019)

We investigate the effect of a periodic potential generated by a one-dimensional optical lattice on the magnetic properties of a S = 1/2 spin-orbit-coupled Bose gas. We point out the occurrence of a magnetic phase transition between a polarized and an unpolarized Bloch wave phase, characterized by a significant enhancement of the contrast of the density fringes. If the lattice wave vector is chosen close to the roton momentum, the transition could take place at very small lattice intensities, revealing the strong enhancement of the response of the system to a weak density perturbation. By solving the Gross-Pitaevskii equation in the presence of a three-dimensional trapping potential, we shed light on the possibility of observing the phase transition in currently available experimental conditions.

PACS numbers: 67.85.Bc,67.85.Hj,03.75.Mn,05.30.Rt

I. INTRODUCTION

Spin-orbit-coupled Bose-Einstein condensates (BECs) are characterized by a rich variety of quantum phases, which have already been the subject of theoretical and experimental investigations (see the recent reviews [1-6]and the references therein). In particular, by tuning the value of the Raman coupling between two different internal spin states of a Bose-Einstein condensed atomic gas, it is possible to explore different phase transitions. For relatively large values of the Raman coupling, of the order of the recoil energy, a spin-1/2 Bose gas with equal Rashba [7] and Dresselhaus [8] couplings exhibits a second-order phase transition between the so-called plane-wave phase, where all the atoms occupy a singleparticle state with finite momentum and magnetic polarization, and the single-minimum phase, where the atoms populate the zero-momentum state [9, 10]. This transition is associated with a divergent behavior of the magnetic susceptibility and with a large increase of the effective mass. At a dynamic level the transition is characterized by the softening of the sound velocity [11-13] and of the frequency of the collective oscillations in the presence of harmonic trapping [14, 15]. When one decreases the value of the Raman coupling the plane-wave phase eventually disappears in favor of the so-called striped phase [10, 16-20], characterized by the appearance of density modulations, whose contrast depends on the value of the Raman coupling. In the absence of an effective magnetic field the magnetic polarization vanishes in the striped phase. The phase transition between the plane-wave and the striped phase has a first-order nature and is characterized by the appearance, on the side of the plane-wave phase, of a rotonic structure in the excitation spectrum,

whose minimum energy becomes smaller and smaller as one approaches the transition [11–13, 21]. The occurrence of the striped phase is one of the most interesting features exhibited by spin-orbit-coupled BECs, due to its direct link to the long sought phenomenon of supersolidity [22], where two continuous symmetries (gauge symmetry and translational invariance) are spontaneously broken. So far the striped phase has not been identified directly in experiments because of the very small contrast of the density fringes in the available experimental conditions [23].

The occurrence of the roton excitation in the planewave phase and the emergence of the striped phase are deeply related physical phenomena. In this paper we emphasize more explicitly this link by exploring the nonlinear response of the system to a static periodic potential applied to the system in the plane-wave phase. When the wave vector of the perturbation is close to the roton minimum, even a tiny static field is capable to induce a magnetic phase transition to a fully unpolarized configuration, with the appearance of highly contrasted density modulations and strong magnetic fluctuations. For wave vectors different from the roton minimum, the magnetic phase transition takes place at larger intensities of the optical lattice.

II. SPIN-ORBIT-COUPLED BOSE-EINSTEIN CONDENSATES

We first recall the properties of a spin-orbit-coupled Bose-Einstein condensate in the absence of the static optical lattice. The single-particle Hamiltonian first realized in the experiment of [9] reads (we set $\hbar = 1$)

$$h_0 = \frac{1}{2m} \left[(p_x - k_0 \sigma_z)^2 + p_\perp^2 \right] + \frac{\Omega}{2} \sigma_x + \frac{\delta}{2} \sigma_z , \qquad (1)$$

^{*} Giovanni.Martone@ba.infn.it

and acts on two-component spinors describing bosons with pseudospin up (\uparrow) and down (\downarrow). Equation (1) accounts for the presence of a bias magnetic field and of two counterpropagating and linearly polarized Raman lasers, which provide transitions between different hyperfine levels of the atoms. The Raman coupling strength is quantified by Ω , while k_0 is the momentum transfer due to the lasers. The linear Zeeman term δ represents an effective magnetic field, given by the sum of the Raman detuning and of the physical external magnetic field (see, for example, [11]). Finally, σ_i with i = x, y, z denotes the *i*-th Pauli matrix.

For vanishing δ , when the Raman coupling Ω is smaller than $4E_r$, where $E_r \equiv k_0^2/2m$ is the Raman recoil energy, the lower branch of the single-particle dispersion exhibits two degenerate minima at $p_x = \pm k_1^0$, with

$$k_1^0 \equiv k_0 \sqrt{1 - \left(\frac{\Omega}{4E_r}\right)^2},\tag{2}$$

while for $\Omega \geq 4E_r$ it has one single minimum at $p_x = 0$.

We now discuss the effects of the two-body interactions. In the Gross-Pitaevskii mean-field approach, the energy of an interacting system of N spin-orbit-coupled bosons enclosed in a volume V is given by

$$E\left[\Psi\right] = \int_{V} \mathrm{d}\boldsymbol{r} \left\{\Psi^{\dagger}(\boldsymbol{r})h_{0}\Psi(\boldsymbol{r}) + g_{1}n^{2}(\boldsymbol{r}) + g_{2}s_{z}^{2}(\boldsymbol{r}) + g_{3}n(\boldsymbol{r})s_{z}(\boldsymbol{r})\right\},$$
(3)

where Ψ denotes the two-component condensate wave function, $n(\mathbf{r}) = \Psi^{\dagger}(\mathbf{r})\Psi(\mathbf{r})$ is the total density obeying the normalization condition $\int_{V} d\mathbf{r} n(\mathbf{r}) = N$, and $s_{z}(\mathbf{r}) = \Psi^{\dagger}(\mathbf{r})\sigma_{z}\Psi(\mathbf{r})$ is the longitudinal spin density. The coupling constants in Eq. (3) correspond to the combinations $g_{1} \equiv (g_{\uparrow\uparrow} + g_{\downarrow\downarrow} + 2g_{\uparrow\downarrow})/8$, $g_{2} \equiv (g_{\uparrow\uparrow} + g_{\downarrow\downarrow} - 2g_{\uparrow\downarrow})/8$ and $g_{3} \equiv (g_{\uparrow\uparrow} - g_{\downarrow\downarrow})/4$ of the intraspecies and interspecies interaction strengths $g_{\alpha\beta} (\alpha, \beta = \uparrow, \downarrow)$, which are related to the corresponding *s*-wave scattering lengths $a_{\alpha\beta}$ via $g_{\alpha\beta} = 4\pi a_{\alpha\beta}/m$. In the following, unless otherwise specified, we shall assume a vanishing effective magnetic field δ and equal intraspecies interactions $g_{\uparrow\uparrow} = g_{\downarrow\downarrow} \equiv g$, yielding $g_{3} = 0$.

In the presence of antiferromagnetic spin-dependent interactions $(g_2 > 0)$, when the Raman coupling Ω is small, the ground state of the many-body system corresponds to the so-called striped phase, characterized by density modulations in the form of stripes, which appear as a consequence of the spontaneous breaking of translational invariance, and by the absence of magnetic polarization along $z \ [\langle \sigma_z \rangle \equiv \int_V d\mathbf{r} s_z(\mathbf{r}) = 0]$. When Ω is above a critical value $\Omega_{\rm tr}$, given in the low-density limit by the density-independent expression [10, 18]

$$\Omega_{\rm tr} = 4E_r \sqrt{\frac{2g_2}{g_1 + 2g_2}},\tag{4}$$

the ground state instead corresponds to the so-called polarized plane-wave phase. In this phase the condensate order parameter is given by the plane-wave function $\exp(ik_1x)$ [or $\exp(-ik_1x)$] times a spinor whose components have relative weights fixed by the value of the Raman coupling. Hence, the density is uniform and the longitudinal magnetic polarization takes the finite value $\langle \sigma_z \rangle = Nk_1/k_0$ (or $\langle \sigma_z \rangle = -Nk_1/k_0$) [10, 18]. The momentum k_1 in the previous formulas does not actually coincide with its single-particle value k_1^0 given by Eq. (2) because of the spin-dependent interactions proportional to g_2 ; one finds [10]

$$k_1 = k_0 \sqrt{1 - \left[\frac{\Omega}{4(E_r - \bar{n}g_2)}\right]^2},$$
 (5)

with $\bar{n} \equiv N/V$ the average density of the gas. To simplify the discussion, in this work we shall not account for the small difference between k_1 and k_1^0 , which is negligible in the conditions of current experiments. The plane-wave phase spontaneously breaks two \mathbb{Z}_2 symmetries exhibited separately by the energy functional (3) in the case of vanishing δ and g_3 , namely $\sigma_x \mathcal{P}$ and $\sigma_z \mathcal{T}$, with \mathcal{P} the parity and \mathcal{T} the time-reversal operator; the invariance under the product $(\sigma_x \mathcal{P})(\sigma_z \mathcal{T})$ of the two symmetries is, however, still ensured [24]. This spontaneous breaking mechanism is similar to the one taking place in usual ferromagnetic configurations and gives rise to the twofold degeneracy of the plane-wave phase highlighted above. The transition between the striped and the plane-wave phases is of first order and has an important magnetic character [11, 15], that has been pointed out experimentally in [9, 25]. By increasing further the Raman coupling Ω the system enters the single-minimum phase, with vanishing condensation momentum and magnetic polarization [26]. We finally mention that, if the spin-dependent interactions have a ferromagnetic nature $(q_2 < 0)$, only the plane-wave and the single-minimum phases appear in the phase diagram of the BEC, the striped phase being always energetically unfavored.

A peculiar property of the plane-wave phase is the existence of a low-energy roton minimum in the excitation spectrum, occurring at a momentum close to $2k_1$ [11– 13, 21]. The energy of the roton becomes smaller and smaller as Ω approaches (from above) the critical value $\Omega_{\rm tr}$, providing the onset of the transition to the striped phase. The roton minimum is responsible for a peculiar behavior of the static density response, i.e., the compressibility $\chi(q)$. According to the linear response theory, the compressibility can be calculated by adding, to the single-particle Hamiltonian (1), a small static periodic perturbation of the form $V_{\lambda} = -\lambda \rho_q + h.c.$, where $\rho_q = \int_V \mathrm{d}\boldsymbol{r} \,\mathrm{e}^{-\mathrm{i}qx} \hat{n}(\boldsymbol{r})$ and $\hat{n}(\boldsymbol{r})$ is the density operator. Then $\chi(q) \equiv \lim_{\lambda \to 0} \langle \rho_q \rangle / \lambda$. One finds that the function $\chi(q)$ exhibits a significant enhancement when q is close to the roton minimum [11]. A similar effect is known to characterize the static response of superfluid helium [27]. The effect is highly enhanced when one approaches the

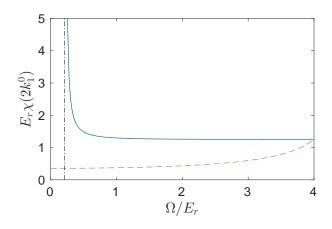


FIG. 1. Static response at $q = 2k_1^0$ of a spin-orbit-coupled BEC in the plane-wave phase (blue solid line) and of a BEC in the absence of spin-orbit coupling (red dashed line) as a function of the Raman coupling Ω . The vertical black dash-dot line identifies the value of Ω at which the transition to the striped phase takes place. The parameters are $\bar{n}g_1/E_r = 0.4$ and $g_2/g_1 = 0.0012$.

phase transition to the striped phase at $\Omega = \Omega_{\rm tr}$. In Fig. 1 we show the value of the static response calculated at $q = 2k_1^0$ in uniform matter, for a choice of the average density \bar{n} and of the ratio $g_2/g_1 = 0.0012$ corresponding to current experiments with ⁸⁷Rb BECs (see also the discussion at the end of Sec. III). In such conditions, Eq. (4) yields the value $\Omega_{\rm tr}/E_r = 0.19$ for the critical Raman coupling. One can notice that, for small Ω , the response takes extremely high values as compared to those obtained in the absence of spin-orbit coupling, which are also reported in the figure. In the latter case the value of $\chi(q = 2k_1^0)$ for small Ω is well approximated by the asymptotic, large-q behavior $\chi(q) \to 4m/q^2$.

The large value of the static response suggests that nonlinear effects will emerge soon in the response even in the presence of a tiny periodic perturbation. They are expected to give rise to highly contrasted density modulations and to important effects in the magnetic polarization of the gas, as we will discuss in the following.

III. MAGNETIC PHASE TRANSITION IN THE PRESENCE OF AN OPTICAL LATTICE

Let us now explore the behavior of a spin-orbit-coupled BEC when a one-dimensional sinusoidal periodic potential of the form

$$V(\boldsymbol{r}) = sE_{\text{latt}} \sin^2 \frac{qx}{2} \tag{6}$$

is added to the single-particle Hamiltonian (1). Here q is the momentum transferred by the two lasers generating the optical lattice oriented along the x axis, and s is a dimensionless parameter fixing the strength of the periodic potential in units of the lattice recoil energy $E_{\text{latt}} \equiv (q/2)^2/2m$. We will focus on the case of relatively

weak lattice intensities, such that the Gross-Pitaevskii mean-field description is still applicable.

There have been already several studies on spin-orbitcoupled Bose systems in the presence of a shallow optical lattice [28–38]. In this work we point out the existence of a magnetic phase transition induced by the periodic potential.

To study the ground state of the BEC in the presence of the one-dimensional lattice (6) we write the condensate wave function in the Bloch form

$$\Psi(\mathbf{r}) = \sqrt{\bar{n}} \,\mathrm{e}^{\mathrm{i}kx} \sum_{\bar{K}} C_{k+\bar{K}} \begin{pmatrix} \cos\theta_{k+\bar{K}} \\ -\sin\theta_{k+\bar{K}} \end{pmatrix} \mathrm{e}^{\mathrm{i}\bar{K}x}.$$
(7)

Here k is the quasi-momentum, \bar{K} are the reciprocal lattice vectors having values $\{\bar{m}q\}_{\bar{m}\in\mathbb{Z}}$, and $\theta_{k+\bar{K}}$ and $C_{k+\bar{K}}$ are parameters characterizing the coefficients of the Bloch wave expansion, which satisfy the constraint $\sum_{\bar{K}} |C_{k+\bar{K}}|^2 = 1$, thus ensuring the normalization condition $\int_{V} d\mathbf{r} \Psi^{\dagger}(\mathbf{r})\Psi(\mathbf{r}) = N$ of the order parameter (7). Henceforth we will take k in the first Brillouin zone.

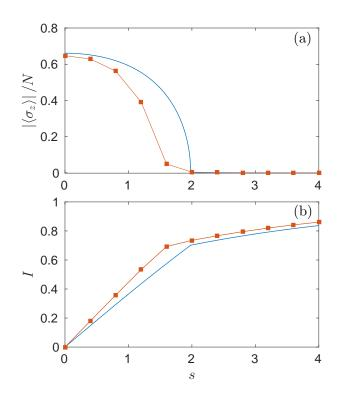
It is worth noticing that, in the absence of the optical lattice (i.e., for s = 0), the ansatz (7) is well suited to study the polarized plane-wave phase, which is reproduced by setting $k = k_1$ (or $k = -k_1$) with k_1 given by (5), $C_k = 1$, and $C_{k+\bar{K}} = 0$ for $\bar{K} \neq 0$. At finite *s* one expects that also the plane-wave components with $\bar{K} \neq 0$ in (7) are populated, which results in the formation of fringes in the density profile of the gas. The fringes are characterized by their periodicity $2\pi/q$, fixed by the wave vector of the external lattice potential (6), and by their contrast

$$I \equiv \frac{n_{\max} - n_{\min}}{n_{\max} + n_{\min}},$$
(8)

where n_{max} and n_{min} are the maximum and the minimum value, respectively, taken by the density during its spatial oscillations.

For a given value of k_0 , Ω , \bar{n} , the ratio of the interaction strengths g_2/g_1 and the lattice parameters q and s, the ground state is found by inserting the ansatz (7) into (3) and minimizing the resulting expression for the energy with respect to the variational parameters k, $\theta_{k+\bar{K}}$ and $C_{k+\bar{K}}$. In particular, we focus on values of Ω such that the ground state of the system, in the absence of the lattice, is in the plane-wave phase (see the discussion in Sec. II). We have checked that the results given by this variational procedure agree with those obtained by directly solving the Gross-Pitaevskii equation in a box configuration.

The properties of the ground state are determined by the competition between the density-density interaction term in the energy (3), proportional to g_1 , the lattice potential with strength s, and the Raman coupling Ω . At very small values of s the interactions favor a configuration where the atoms dominantly occupy the $\bar{K} = 0$ state in the superposition (7), the populations $|C_{k+\bar{K}}|^2$ of the terms with $\bar{K} \neq 0$ being much smaller. In this



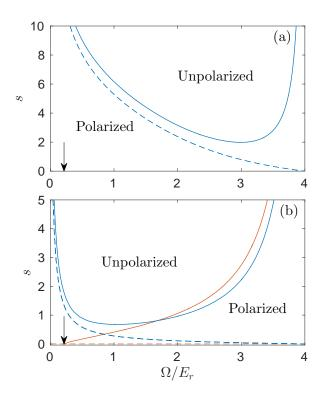


FIG. 2. Magnetic polarization (a) and contrast of the fringes (b) as a function of the dimensionless lattice strength s for $\Omega/E_r = 3.0$ and $q = 3k_1^0 = 1.98 k_0$. The blue solid line corresponds to the case of an infinite system with $\bar{n}g_1/E_r =$ 0.4 and $g_2/g_1 = 0.0012$. The red squares are the results for a three-dimensional trapped gas in the conditions described below in the main text, yielding a density at the center of the trap equal to the average density \bar{n} of the infinite system.

phase, which smoothly connects to the plane-wave phase at s = 0, the ground state is still twofold degenerate. In particular, the quasi-momentum hosting the condensate can assume two opposite values $k = \pm k_1$, with k_1 given by (5) in the absence of the periodic potential; correspondingly, two opposite finite values of the magnetic polarization $\langle \sigma_z \rangle$ are allowed. This degeneracy has the same origin as the one of the plane-wave phase at s = 0, as it stems from the spontaneous breaking of the $\sigma_x \mathcal{P}$ and $\sigma_z \mathcal{T}$ symmetries discussed in Sec. II, which are not affected by the addition of the lattice potential (6). We will refer to this state as to the polarized Bloch wave phase.

As one increases s, the states with $\bar{K} \neq 0$ in (7) become more and more populated at the expense of the $\bar{K} = 0$ state. At the same time, the condensation quasimomentum k_1 moves in the direction of the wave vector q/2, dictated by the optical potential [39]. This results in a monotonic decrease of the magnitude of the magnetic polarization $|\langle \sigma_z \rangle|$ and in the increase of the contrast of the fringes (8). The behavior of these two quantities as a function of s is shown in Fig. 2 for a fixed value of the Raman coupling Ω and for $q = 3k_1^0$.

At the critical lattice strength $s_{\rm cr}$, whose value de-


FIG. 3. Phase diagram as a function of the Raman coupling Ω and of the dimensionless lattice strength s for $q = 3k_1^0$ [(a), blue solid line], $q = 2.2k_1^0$ [(b), blue solid line] and $q = 2k_1^0$ [(b), red solid line]. For each of the above values of q, the prediction of the ideal gas model are also given (dashed lines). The vertical black arrow indicates the value of Ω where the transition to the striped phase takes place at s = 0. The parameters are $\bar{n}g_1/E_r = 0.4$ and $g_2/g_1 = 0.0012$.

pends on Ω (see Fig. 3), the quasi-momentum k_1 , where Bose-Einstein condensation takes place, coincides with the wave vector of the periodic potential, i.e., with the edge of the first Brillouin zone, where the states having quasi-momentum $k = \pm q/2$ become physically identical, which yields the vanishing of the magnetic polarization [see Fig. 2(a)]. As a consequence, the system undergoes a second-order transition to an unpolarized Bloch wave phase. In this latter phase the populations of the various plane-wave states of (7) are balanced such that $|C_{k+\bar{K}}|^2 = |C_{-k-\bar{K}}|^2$ and $\theta_{-k-\bar{K}} = \pi/2 - \theta_{k+\bar{K}}$ for any \bar{K} ; hence, the $\sigma_x \mathcal{P}$ and the $\sigma_z \mathcal{T}$ symmetries are restored in the unpolarized state. Concerning the contrast, it still grows with s, although more slowly than in the polarized phase, as shown in Fig. 2(b). Notice that even in the case $q = 2k_1^0$, where the transition, for small values of Ω [see Fig. 3(b)], takes place at extremely small values s of the optical lattice strength, the contrast of the fringes is much larger than the typical values exhibited in the striped phase in the absence of the lattice.

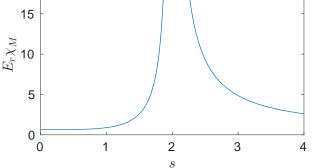
In Fig. 3 we show the phase diagram of the system in the Ω -s plane, for a fixed value of the average density \bar{n} and of the interaction parameters g_1 and g_2 , and for three different values of q [$q = 3k_1^0$ (a), $q = 2.2k_1^0$ and $q = 2k_1^0$ (b)]. In the same figure we show the prediction obtained using the ideal Bose gas model (see Appendix). One can notice that, in the $q = 3k_1^0$ and $q = 2.2k_1^0$ cases, the value of $s_{\rm cr}$ exhibits a non-monotonous behavior as a function of Ω if interactions are included. The large values exhibited by $s_{\rm cr}$ at small Ω can be understood noting that, in this case, the system is strongly polarized in the absence of the lattice, and hence large lattice intensities are required to achieve the transition to the unpolarized phase. In this regime the contribution of the interaction energy, which is essentially proportional to $\bar{n}g_1$, is much smaller than the one of the lattice potential with strength sE_{latt} , and consequently the interactions do not change qualitatively the behavior with respect to the prediction of the ideal Bose gas model (dashed lines). In the opposite limit of large Ω the transition takes place at low values of s in the ideal gas model; on the other hand, since $k_1^0/k_0 \ll 1$, the energy scale E_{latt} associated with the lattice potential is very small, and the interactions play an important role in determining the properties of the gas, thus leading to an increase of $s_{\rm cr}$ with respect to the prediction of the ideal Bose gas model. As $q \to 2k_1^0$ the phase diagram shows quite a different behavior, the value of $s_{\rm cr}$ exhibiting a monotonous increasing dependence on Ω for $\Omega > \Omega_{\rm tr}$. The difference with respect to the $q = 3k_1^0$ and $q = 2.2k_1^0$ cases can be understood taking into account that the ideal gas model, for $q = 2k_1^0$, gives rise to an unpolarized phase as soon as $s \neq 0$. The increase of $s_{\rm cr}$ with Ω is hence a pure effect of the two-body interactions.

It is also interesting to understand how, for a fixed Raman coupling Ω , the critical value $s_{\rm cr}$ depends on the density and on the interaction strengths. For a fixed ratio g_2/g_1 , a larger density \bar{n} tends to enhance the effects of the density-density interactions, thus favoring the polarized phase, and increasing the value of $s_{\rm cr}$. Concerning the role of the coupling constants, it is worth recalling that, if we reduce the ratio g_2/g_1 , from Eq. (4) we find that the critical Raman coupling yielding the transition from the striped to the polarized phase at s = 0 decreases, and thus the vertical black arrow in Fig. 3 moves to the left, the main properties of the phase diagram at larger Ω remaining the same.

A further important signature of the transition occurring in our system is given by the behavior of the magnetic susceptibility χ_M . This can be evaluated in a way similar to the one described in Sec. II for the compressibility, i.e., by adding a small perturbation $V_{\lambda} = -\lambda \sigma_z$ to the single-particle Hamiltonian (1) and calculating the expectation value $\langle \sigma_z \rangle_{\lambda}$ of the longitudinal spin operator on the perturbed ground state; the magnetic susceptibility is then given by $\chi_M \equiv d\langle \sigma_z \rangle_\lambda / d\lambda |_{\lambda=0}$. The results show that the magnetic susceptibility exhibits a divergent behavior at the transition between the polarized and the unpolarized Bloch wave phases (see Fig. 4). Furthermore, χ_M takes very large values for all values of s if one considers values of q too close to the roton minimum, revealing the occurrence of strong magnetic fluctuations; as a consequence the curve $\langle \sigma_z \rangle$ vs s of Fig. 2(a) and the phase



5



20

FIG. 4. Magnetic susceptibility χ_M as a function of the dimensionless lattice strength s. The parameters are the same as those for the infinite system in Fig. 2.

diagram of Fig. 3 are significantly affected by the presence of an additional external magnetic field or by an even tiny difference between the coupling parameters $g_{\uparrow\uparrow}$ and $g_{\downarrow\downarrow}$, as in the case of ⁸⁷Rb. The phase diagram is instead much more stable if one works with values of qdifferent from $2k_1^0$.

The results discussed so far were based on a calculation in uniform matter. It is important to understand how these results are modified if one includes a trapping potential of harmonic type. In Fig. 2 we have also included the predictions (red squares) obtained through the numerical solution of the three-dimensional Gross-Pitaevskii equation for a gas of $N=1.8\times 10^5~^{87}{\rm Rb}$ atoms in the presence of a harmonic trap having frequencies $(\omega_x, \omega_y, \omega_z) = 2\pi \times (50, 50, 140) \,\mathrm{Hz}$, with $k_0 = 5.52 \,\mu\mathrm{m}^{-1}$ and the scattering lengths $a_{\uparrow\uparrow} = 100.83 \, a_B$ and $a_{\downarrow\downarrow} =$ $a_{\uparrow\downarrow} = 100.37 a_B, a_B$ being the Bohr radius; all these parameters correspond to the conditions of the experiment of [9]. The value of the Rabi coupling $\Omega/E_r = 3.0$ and of the momentum transfer $q = 3k_1^0 = 1.98 k_0$ are equal to those used in the same figure for the uniform matter calculations. Our results for the magnetic polarization and the contrast of the fringes in the integrated density $n_1(x) = \int dy dz n(\mathbf{r})$ close to the center of the sample clearly show that the emergence of the magnetic phase transition can be detected also in trapped configurations. Furthermore we have checked that, differently from the choice $q = 2k_1^0$, i.e., when q is close to the roton minimum, the results of the simulations are not significantly perturbed by the inclusion of a small additional magnetic field.

The density at the center of the trapped BEC described above coincides with the average density \bar{n} employed for the uniform matter calculations of Figs. 1–4. However, by comparing the two sets of data in Fig. 2, one immediately sees that the results for the two systems are slightly different from the quantitative point of view. Indeed, as a consequence of the spatially varying density, the values of the magnetic polarization in the trapped gas are smaller than in the uniform matter case, and they decrease more rapidly with increasing s. The qualitative behavior is however very similar to the one in the absence of the trap.

IV. CONCLUSION

The static response to a weak density perturbation of a spin-orbit-coupled Bose-Einstein condensate in the plane-wave phase acquires a very large value close to the transition to the striped phase, which is related to the vanishing of the energy of the roton minimum and reveals the presence of important highly nonlinear effects. By studying the properties of the system in the presence of a one-dimensional optical lattice, we have shown that such effects manifest themselves in the occurrence of a second-order phase transition to an unpolarized Bloch wave phase, where the contrast of the density modulations can achieve much larger values than in the striped phase appearing at low Raman couplings in the absence of the lattice. The phase transition is also characterized by a divergent behavior of the magnetic susceptibility. The stability of the system against magnetic fluctuations can be enhanced by considering large values of the Raman coupling and choosing the momentum transfer due to the optical lattice far enough from the roton momentum. Our predictions for infinite systems have been confirmed also by Gross-Pitaevskii calculations in a threedimensional trap with realistic parameters, which opens to the possibility of exploring these nonlinear phenomena in current experiments.

Appendix: Band structure of the ideal Bose gas

As pointed out in Sec. III, by increasing the intensity s of the periodic potential one forces the system to adapt its minima, which in the absence of the periodic potential would occur at $k = \pm k_1$ with k_1 given by (5), to become closer to the wave vector q/2 of the external periodic potential. Eventually, when the separation between the two minima coincides with q, i.e., when the two minima coincide with the edges of the Brillouin zone, they correspond to the same physical state, with the consequent disappearance of the magnetic polarization. This mechanism is simply understood in the ideal Bose gas model described by the spin-orbit Hamiltonian (1) with the addition of the lattice potential (6) [30]. In Fig. 5 we show the lowest-lying band of the single-particle dispersion for $\Omega/E_r = 3.0, q = 3k_1^0$ and two different values of s. For the smaller value of s the distance of the two minima significantly differs from q, and they carry opposite magnetic polarizations given by $\sim \pm k_1/k_0$. By increasing the value of s the two minima eventually approach the edge of the Brillouin zone and the polarization disappears.

It is worth noting that, if one chooses $q = 2k_1^0$, the single-particle dispersion minima are located at the edge

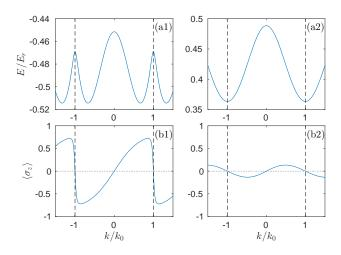


FIG. 5. Lowest-lying band of the single-particle dispersion of a spin-orbit-coupled Bose gas [(a1)-(a2)] and the corresponding magnetic polarization [(b1)-(b2)] as a function of the quasi-momentum k, for $\Omega/E_r = 3.0$, $q = 3k_1^0 = 1.98 k_0$. The left and right panels correspond to the results for s = 0.1and s = 3.0, respectively. The region between the vertical dashed lines corresponds to the first Brillouin zone.

of the Brillouin zone for any nonvanishing value of s. Thus, the ground state in the ideal Bose gas model is unpolarized as soon as $s \neq 0$.

ACKNOWLEDGMENTS

Useful correspondence and discussions with Peter Engels, Amin Khamehchi and Yun Li are acknowledged. This work has been partially supported by the PRIN Grant No. 2010LLKJBX "Collective quantum phenomena: from strongly correlated systems to quantum simulators", by the QUIC grant of the Horizon2020 FET program, by the EU-FET Proactive grant AQuS (Project No. 640800) and by Provincia Autonoma di Trento.

Note added — During the final preparation of the present work we became aware of a paper [40] investigating the ground state of a spin-orbit-coupled BEC in an optical lattice, where the emergence of the magnetic phase transition is also discussed.

- J. Dalibard, F. Gerbier, G. Juzeliūnas, and P. Öhberg, Rev. Mod. Phys. 83, 1523 (2011).
- [2] V. Galitski and I. B. Spielman, Nature 494, 49 (2013).
- [3] X. Zhou, Y. Li, Z. Cai, and C. Wu, J. Phys. B: At. Mol.

Opt. Phys. 46, 134001 (2013).

- [4] N. Goldman, G. Juzeliūnas, P. Öhberg, and I. B. Spielman, Rep. Prog. Phys. 77, 126401 (2014).
- [5] H. Zhai, Rep. Progr. Phys. 78, 026001 (2015).
- [6] Y. Li, G. I. Martone, and S. Stringari, "Spin-Orbit-Coupled Bose-Einstein condensates", in *Annual Review* of Cold Atoms and Molecules, Vol. 3 (World Scientific, 2015), chap. 5, pp. 201–250.
- [7] Y. A. Bychkov and E. I. Rashba, J. Phys. C 17, 6039 (1984).
- [8] G. Dresselhaus, Phys. Rev. 100, 580 (1955).
- [9] Y.-J. Lin, K. Jimenez-Garcia, and I. B. Spielman, Nature 471, 83 (2011).
- [10] Y. Li, L. P. Pitaevskii, and S. Stringari, Phys. Rev. Lett. 108, 225301 (2012).
- [11] G. I. Martone, Y. Li, L. P. Pitaevskii, and S. Stringari, Phys. Rev. A 86, 063621 (2012).
- [12] W. Zheng, Z.-Q. Yu, X. Cui, and H. Zhai, J. Phys. B 46, 134007 (2013).
- [13] S.-C. Ji, L. Zhang, X.-T. Xu, Z. Wu, Y. Deng, S. Chen, and J.-W. Pan, Phys. Rev. Lett. **114**, 105301 (2015).
- [14] J.-Y. Zhang, S.-C. Ji, Z. Chen, L. Zhang, Z.-D. Du, B. Yan, G.-S. Pan, B. Zhao, Y.-J. Deng, H. Zhai, S. Chen, and J.-W. Pan, Phys. Rev. Lett. **109**, 115301 (2012).
- [15] Y. Li, G. I. Martone, and S. Stringari, EPL 99, 56008 (2012).
- [16] C. Wang, C. Gao, C.-M. Jian, and H. Zhai, Phys. Rev. Lett. 105, 160403 (2010).
- [17] C.-J. Wu, I. Mondragon-Shem, and X.-F. Zhou, Chin. Phys. Lett. 28, 097102 (2011).
- [18] T.-L. Ho and S. Zhang, Phys. Rev. Lett. 107, 150403 (2011).
- [19] S. Sinha, R. Nath, and L. Santos, Phys. Rev. Lett. 107, 270401 (2011).
- [20] Y. Li, G. I. Martone, L. P. Pitaevskii, and S. Stringari, Phys. Rev. Lett. **110**, 235302 (2013).
- [21] M. A. Khamehchi, Y. Zhang, C. Hamner, T. Busch, and P. Engels, Phys. Rev. A 90, 063624 (2014).
- [22] M. Boninsegni and N. V. Prokof'ev, Rev. Mod. Phys. 84, 759 (2012).

- [23] G. I. Martone, Y. Li, and S. Stringari, Phys. Rev. A 90, 041604 (2014).
- [24] Notice that the energy functional (3) is invariant under $(\sigma_x \mathcal{P})(\sigma_z \mathcal{T})$ even for nonvanishing values of δ and g_3 .
- [25] S.-C. Ji, J.-Y. Zhang, L. Zhang, Z.-D. Du, W. Zheng, Y.-J. Deng, H. Zhai, S. Chen, and J.-W. Pan, Nat. Phys. 10, 314 (2014).
- [26] This description of the phase diagram of a spin-orbitcoupled BEC with $g_2 > 0$ holds for densities \bar{n} smaller than the critical value $\bar{n}_{cr} = E_r g_1/[2g_2(g_1 + g_2)]$. For $\bar{n} > \bar{n}_{cr}$ the plane-wave phase disappears and one has a direct first-order transition between the striped and the zero-momentum phases.
- [27] F. Dalfovo and S. Stringari, Phys. Rev. B 46, 13991 (1992).
- [28] J. Larson, J.-P. Martikainen, A. Collin, and E. Sjöqvist, Phys. Rev. A 82, 043620 (2010).
- [29] H. Sakaguchi and B. Li, Phys. Rev. A 87, 015602 (2013).
- [30] Y. Zhang and C. Zhang, Phys. Rev. A 87, 023611 (2013).
- [31] Y. V. Kartashov, V. V. Konotop, and F. Kh. Abdullaev, Phys. Rev. Lett. **111**, 060402 (2013).
- [32] Y. Cheng, G. Tang, and S. K. Adhikari, Phys. Rev. A 89, 063602 (2014).
- [33] W. Han, G. Juzeliūnas, W. Zhang, and W.-M. Liu, Phys. Rev. A 91, 013607 (2015).
- [34] M. Salerno and F. Kh. Abdullaev, arXiv:1501.07296.
- [35] C. Hamner, Y. Zhang, M. A. Khamehchi, M. J. Davis, and P. Engels, Phys. Rev. Lett. **114**, 070401 (2015).
- [36] W. Li, L. Chen, Z. Chen, Y. Hu, Z. Zhang, and Z. Liang, Phys. Rev. A 91, 023629 (2015).
- [37] Y. Zhang, Y. Xu, and T. Busch, Phys. Rev. A 91, 043629 (2015).
- [38] J. T. F. Poon and X.-J. Liu, arXiv:1505.06687.
- [39] The last statement is true as long as the value of q is not much smaller or much larger than $2k_1^0$. In the opposite case a different behavior can take place, i.e., the condensation quasi-momentum k_1 moves toward the center of the Brillouin zone at k = 0. This effect never occurs for the values of q considered in the present work, hence we will not discuss it further.
- [40] Z. Chen and Z. Liang, Phys. Rev. A 93, 013601 (2016).