# A hybrid approach for cooperative output regulation with sampled compensator and its application in micro-grid \*

Chao Yang<sup>1</sup>, Zhi-Hong Guan<sup>1,†</sup>, Ming Chi<sup>1</sup>, Gui-Lin Zheng<sup>2</sup>

<sup>1</sup>College of Automation, Huazhong University of Science and Technology, Wuhan, 430074, P. R. China

<sup>2</sup>Department of Automation, School of Power and mechanical engineering

Wuhan University, Wuhan, 430072, P. R. China

#### Abstract

This work investigates the cooperative output regulation problem of linear multi-agent systems with hybrid sampled data control. Due to the limited data sensing and communication, in many practical situations, only sampled data are available for the cooperation of multi-agent systems. To overcome this problem, a distributed hybrid controller is presented for the cooperative output regulation, and cooperative output regulation is achieved by well designed state feedback law. Then it proposed a method for the designing of sampled data controller to solve the cooperative output regulation problem with continuous linear systems and discrete-time communication data. Finally, numerical simulation example for cooperative tracking and a simulation example for optimal control of micro-grids are proposed to illustrate the result of the sampled data control law.

Keywords hybrid system, cooperative output regulation, sampled data, multi-agent system, micro-grid.

# 1 Introduction

Since the beginning of this century, cooperative control problems of multi-agent systems have received considerable attention, such as consensus, formation, flocking and rendezvous problems etc. [1, 2, 3, 4]. Since coordinating autonomous agents can achieve some challenging tasks which are impossible for single agent, cooperative control of multi-agent systems has been applied in many areas, for instants, formation of spacecraft, scheduling of traffic systems and optimal dispatch of distributed generation [7, 8, 9]. Besides consensus, formation and flocking, various cooperative control techniques has been developed, such as optimal coordination [26, 10], cooperative learning [39, 20] and cooperative output regulation problem [5].

Output regulation is a fundamental problem in control systems, there are some classic works studied this problem [11, 12, 13]. It aims to meet requirement of output tracking and disturbance rejection of controlled plants. The reference signal for tracking or the disturbance for rejection are generated by some exosystems.

Recently, output regulation problem for multi-agent systems receives much attention due to their advantage in dealing with cooperation problem of heterogeneous plants. Xiang et al applied output regulation on the synchronization control of identical subsystems [14], in this work, output of each subsystems was regulated and tracked the signal converged to synchronous manifold. Then in [15], a more relaxable condition for these systems was carried out. In [5], a progressive method was developed to solve the output regulation of heterogeneous multi-agent systems by Su and Huang. Wieland, et.al. proposed a control method to solve the problem of leaderless consensus for heterogeneous plants. They handled the problem by setting

<sup>\*</sup>This work was supported in part by the National Natural Science Foundation of China under Grant 61272069 and 61272114. <sup>†</sup>Corresponding author. E-mail address: zhguan@mail.hust.edu.cn(Z.-H.Guan).

up a virtual leader and what worth to mention they gave a necessary and sufficient condition for the linear output synchronization of heterogeneous multi-agent systems. There were lots of worthy works studied this problem in different perspectives, some considered the uncertainty of subsystems [16, 17], others considered the switching of network topology [18]. Moreover, there were numerous works studied output regulation for identical or heterogeneous nonlinear systems [19, 21, 22].

This paper aims to study the cooperative output regulation with sampled data information from neighboring agents and exosystem. Generally, cooperation of autonomous agents are physical plants coordinating with each other via cyber networks (communication or sensing networks). Thus most multi-agent systems are typical cyber-physical systems (CPSs) [27]. A general modeling framework for CPSs is hybrid system [28]. In coordination, the task and role assignment and cooperative always proceed in discrete time. Meanwhile, the sub tasks of every plants are accomplished in continuous time. For instant, in distributed generation, dispatch interval of renewable energy resources is at an hourly timescale, but the distributed generators are operated in continuous time [40]. The research of stabilization for this kind of hybrid system is long-standing. In the classic work [29] presented by Kalman, et.al., the physical plants are modelled by continuous differential equations, and the control signal is generated by a hybrid system with continuous part and discrete part. Thus, in this work we study the sampled data cooperative output regulation of linear multi-agent systems with a hybrid control approach. This hybrid control method is implemented by a sampled data compensator.

The remainder of the article is organised as follows. In Section 2, some preliminaries are given, and the problem to be solved is formulated. In Section 3, a distributed sampled data feedback controller is proposed, and conditions for the cooperative output regulation are derived. Simulation examples are given in Section 4, concluding a numerical simulation example and an application example of micro-grid control, and finally, Section 5 concludes the article.

# 2 Mathematic preliminaries and problem formulation

#### 2.1 Mathematic preliminaries

First of all, some basic mathematic notations should be presented.  $\mathbb{C}$  denotes the set of complex numbers,  $\mathbb{C}^+$  denotes the set of complex numbers with positive or zero real parts, i.e.  $\mathbb{C}^+ := \{\lambda \in C | Re(\lambda) \ge 0\}$ , conversely,  $\mathbb{C}^-$  denotes the set of complex numbers with negative real parts, i.e.  $\mathbb{C}^- := \{\lambda \in C | Re(\lambda) < 0\}$ .  $\mathbb{R}$  denotes the set of real numbers,  $\mathbb{R}^n$  denotes the n-dimensional Euclidean space. For  $x \in \mathbb{R}^n$ , and  $x^T$ denotes its transpose.  $\mathbb{R}^{m \times n}$  are the set of real matrices with *m* rows and *n* columns.  $\mathbf{1}_N$  denotes a  $N \times 1$ column vector whose elements are all 1,  $\mathbf{0}_{m \times n}$  notes a zero matrix *m* rows and *n* columns and  $I_{mn}$  notes a identity matrix with  $m \cdot n$  rows and columns.

For a matrix  $A \in \mathbb{R}^{n \times n}$ ,  $\lambda_i(A)$  is the *i*th eigenvalues of A and  $\sigma(A)$  denotes its spectrum.  $\sigma_{max}(A)$  denotes the maximum spectrum of A. A square matrix A is said to be  $A \in \mathcal{D}_1$  if and only if  $\sigma(A) < 1$ .  $\iota$  denote the imagine unit  $\sqrt{-1}$ . For the complex number  $\alpha \in \mathbb{C}$ , its modulus is denoted as  $|\alpha|$ ,  $\Re(\alpha)$  and  $\Im(\alpha)$  denotes the real part and the imaginary part of  $\alpha$ . For a real number series  $a_i \in \mathbb{R}$  (i = 1, ..., n),  $\min(a_i)$  denotes the minimum number of  $a_i$ .

 $f(t^+)$  denotes  $\lim_{\varepsilon \to 0^+} f(t-\varepsilon)$  assuming that the right limit exists.  $\mathbf{f}(\cdot)$  represent a function vector, and  $f_i(\cdot)$  is the *i*th component of the vector.

For  $A = (a_{ij}) \in \mathbb{R}^{n \times m}$ ,  $B = (b_{ij}) \in \mathbb{R}^{p \times q}$ , the Kronecker product of A and B is defined as

$$A \otimes B = \begin{pmatrix} a_{11}B & \cdots & a_{1m}B \\ \vdots & \ddots & \vdots \\ a_{n1}B & \cdots & a_{nm}B \end{pmatrix},$$

Another well-known results on Kronecker product should listed in the following.

Assuming the A and B are square matrices, with n dimensions and q dimensions respectively.  $\lambda_i(A), (i = 1, ..., n)$  are the eigenvalues of A,  $\lambda_j(B), (j = 1, ..., q)$  are the eigenvalues of B. The eigenvalue of  $A \otimes B$  are  $\lambda_i(A) \cdot \lambda_j(B), i = 1, ..., n, j = 1, ..., q$ .

#### 2.2 Preliminaries of graph theory

The graph theory has been presented many works about multi-agent system [1], but for the convenience, we should explain it as follows. We consider the heterogeneous linear system consisting of N + 1 systems with extra reference signal generated by an exosystem. The interaction topology of connection between N + 1 agents is described by an undirected graph  $\mathcal{G} = (\mathcal{V}, \mathcal{E})$ , where  $\mathcal{V} = \{0, 1, \ldots, N\}$  represent the node set (in this paper 0 node represents the exosystem, and node  $i = 1, \ldots, N$  note the agents), and  $\mathcal{E} \subseteq \mathcal{V} \times \mathcal{V}$  notes the edge set. The weight adjacency matrix of  $\mathcal{G}$  is denoted by  $\mathcal{A} = [a_{ij}] \in \mathbb{R}^{(N+1)\times(N+1)}$ , where  $a_{ii} = 0$  and  $a_{ij} = a_{ji} \ge 0$  for  $i \ne j$ . Moreover,  $a_{ij} = a_{ji} > 0$  if and only if there exists an edge between node i and node j. If there is an edge between two nodes, the two nodes are called neighbors. The set of neighbors of node i is denoted by  $\mathcal{N}_i = \{j \in \mathcal{V} : (i, j) \in \mathcal{E}, i \ne j\}$ . The degree matrix of  $\mathcal{G}$  is  $\mathcal{D} = diag(d_0, \ldots, d_N) \in \mathbb{R}^{N+1 \times N+1}$ , where  $d_i = \sum_{j=1}^N a_{ij}$  for  $i = 0, \ldots, N$ . Then the Laplacian of the weighted graph is defined as  $\mathcal{L} = \mathcal{D} - \mathcal{A}$ .

In the network  $\mathcal{G} = (\mathcal{V}, \mathcal{E})$ , the subset of nodes  $\overline{\mathcal{V}} = \{1, \ldots, N\}$  can be divided into two sets, one set of nodes which can access the exogenous signal w, we set  $a_{i0} > 0$ , otherwise  $a_{i0} = 0$  for the set which can not access the exogenous signal.

Additionally, by removing all edges between the node 0 and the nodes in  $\overline{\mathcal{V}}$ . The left edges and node set  $\overline{\mathcal{V}}$  construct a subgraph  $\overline{\mathcal{G}} = (\overline{\mathcal{V}}, \overline{\mathcal{E}})$ . We use  $\overline{\mathcal{L}}$  denotes the Laplacian of  $\overline{\mathcal{G}}$ . For node  $i = 1, \ldots, N$ , the set of neighbors of node i in the subgraph  $\overline{\mathcal{G}}$  is denoted by  $\overline{\mathcal{N}}_i$ .

The Laplacian  $\mathcal{L}$  of  $\mathcal{G}$  can be partitioned as follows

$$\mathcal{L} = \left(\begin{array}{c|c} \sum_{j=1}^{N} a_{0j} & [a_{01}, \dots, a_{0N}] \\ \hline -\Delta \mathbf{1}_{N} & H \end{array}\right)$$

where  $\Delta$  be an  $N \times N$  diagonal matrix, with *i*th diagonal element is  $a_{i0}$  for  $i = 1, \ldots, N$ .

Worth to mention,  $H = \overline{\mathcal{L}} + \Delta$  and  $H \cdot \mathbf{1}_N = \Delta \cdot \mathbf{1}_N$ , since  $\mathcal{L}\mathbf{1}_N = 0$ . These results and the following Lemma can be found in [5].

**Lemma 1** All the nonzero eigenvalues of H, if any, have positive real parts. Furthermore, H is nonsingular if and only if the digraph  $\mathcal{G}$  contains a directed spanning tree with the node 0 as its root.

For Lemma 1, some explanation should be given. If the graph  $\mathcal{G}$  contains an sequence of edges in this form  $(0, i_1), (i_1, i_2), \ldots, (i_{l-1}, i_l)$ , then the set  $(0, i_1), (i_1, i_2), \ldots, (i_{l-1}, i_l)$  is called a path of  $\mathcal{G}$  from node 0 to node  $i_l$ , and  $i_l$  is reachable from node 0. If each node  $i \in \overline{\mathcal{V}}$  has exactly one parent and is reachable from 0, moreover 0 has no parents. Then the digraph  $\mathcal{G}$  contains a directed spanning tree with the node 0 as its root.

Another important Lemma should given are as follows, which are rephrased from Lemma 1 of [30].

Lemma 2 Considering the cascade of two hybrid linear systems as follows

$$\begin{cases} \dot{z}(t) = F(t)z(t) + G(t)w(t) \\ \dot{w}(t) = Sw(t) \\ z(t_k^+) = Mz(t_k) + Nw(t_k) \\ w(t_k^+) = Jw(t_k) \end{cases}, \quad t \in (t_k, t_{k+1}]$$
(1)

where F(t) and G(t) are continuous matrix-valued functions,  $z(t) \in \mathbb{R}^n$ ,  $w(t) \in \mathbb{R}^s$ ,  $z(t_k^+) \in \mathbb{R}^n$  and  $w(t_k^+) \in \mathbb{R}^s$ . The interval of jump period  $h := (t_{k+1} - t_k) > 0$ , and  $h := (t_{k+1} - t_k) > 0$ ,  $\lim_{k \to +\infty} t_k = +\infty$ . And  $\phi(h)$  is defined as  $\phi(h) = \exp(F \cdot h)$ .

Assume that

$$\sigma(M\phi(h)) \cap \sigma(J\exp(S \cdot h)) = \emptyset$$
<sup>(2)</sup>

then there exist a unique continuously differentiable solution  $\Pi(t): (t_k, t_{k+1}] \to \mathbb{R}^{n \times s}$  to the equations

$$\frac{d\Pi(t)}{dt} = F(t)\Pi(t) - \Pi(t)S + G, \quad t \in (t_k, t_{k+1}]$$
(3)

and the  $\Pi(t_k^+)$  satisfied

$$0 = M\Pi(t_k) - \Pi(t_k^+)J + N \tag{4}$$

as a consequence, the set  $\mathcal{M}_1 = \{z | z(t) = \Pi(t)w(t)\}$  is invariant for (1), Furthermore, if  $M\phi(h) \in \mathcal{D}_1$  then the set  $\mathcal{M}$  in (1) is globally exponentially stable for  $\mathcal{M}_1$ .

#### 2.3 Problem formulation

In this technical note, we will further study the cooperative continuous time heterogeneous linear multiagent systems with partial states consensus with sample compensator of the following form. Consider Nnonidentical state-space models

$$\dot{x}_i = A_i x_i + B_i u_i + P w_i$$
  

$$e_i = C_i x_i + Q_i w, \qquad i = 1, \dots, N$$
(5)

where  $x_i \in \mathbb{R}^{n_i}$ ,  $e_i \in \mathbb{R}^{p_i}$ , and  $u_i \in \mathbb{R}^{m_i}$  are the state vectors, error vectors, and input vectors of the *i*th subsystem. And  $w \in \mathbb{R}^q$  is the exogenous signal representing the reference input to be tracked which generated by an exosystem with the dynamic as follows

$$\dot{w} = Sw \tag{6}$$

The objective here is to design a distributed control law such that for all the agents  $i \in \overline{\mathcal{V}}$  the tracking error approaches to zero asymptotically. Additionally, the a distributed control law using only sampled data from *i*th agents states and their neighbors, and the sampled data from exosystem for some agents can access the information of reference system (6). This problem with continuous control law has been studied in [5], and was called cooperative output regulation problem.

As mentioned in section 2.2, the *i*th agents (i = 1, ..., N) in (5) can be classified into two sets of agents. One set of agents consists of those agents whose controller can access the reference signal, and the other set of agents consists of the rest of the agents which cannot access the exogenous signal as a part of the input. Then we introduce our distributed control law with sampled data as follows.

As in [32],  $H_i(t)$  is a fixed *h*-periodic hold function which defined in terms of a pair of matrix  $C_{Hi}$  and  $A_{Hi}$ , via

$$H_i(t) = C_{Hi} \exp(A_{Hi}(t)), \quad t \in (t_k, t_{k+1}],$$

and

$$u_i = H_i(t)u_i(k),$$

Worth to mention that,  $H_i(t)$ ,  $C_{Hi}$  and  $A_{Hi}$  has no strictly requirement on dimension, they only need to make sure  $u_i \in \mathbb{R}^{m_i}$  and  $A_{Hi}$  is nonsingular square matrix.

We introduce intermediate variable  $\xi_i(t)$  to express the h-periodic hold control signal, then the sampled data controller of agent *i* can be represented as the following hybrid distribute controller

$$\begin{aligned} \dot{x}_{i}(t) &= A_{i}x_{i}(t) + B_{i}C_{Hi}\xi_{i}(t), \quad t \in (t_{k}, t_{k+1}] \\ \dot{\xi}_{i}(t) &= A_{Hi}\xi_{i}(t), \quad t \in (t_{k}, t_{k+1}] \\ \xi_{i}(t_{k}^{+}) &= f_{i}(\xi_{i}(t_{k}), \eta_{i}(t_{k}), x_{i}(t_{k}))) \\ \dot{\eta}_{i}(t) &= S\eta_{i}(t), \quad t \in (t_{k}, t_{k+1}] \\ \eta_{i}(t_{k}^{+}) &= \eta_{i}(t_{k}) - \mu \left(\sum_{j \in \mathcal{N}_{i}} a_{ij}(\eta_{j}(t_{k}) - \eta_{i}(t_{k})) + a_{i0}(w(t_{k}) - \eta_{i}(t_{k}))\right) \right) \quad i = 1, 2, ..., N, \end{aligned}$$

$$\begin{aligned} &i = 1, 2, ..., N, \\ \dot{w} &= Sw \\ e_{i} &= C_{i}x_{i} + Q_{i}w_{i} \end{aligned}$$

$$(7)$$

where  $\eta_i \in \mathbb{R}^q$ , and  $\mu$  is some positive number.

Then we proposed the following definition which derive from the definition 1 in [5].

**Definition 1** Cooperative Output Regulation Problem (CORP) with sample compensator: Systems (5) and System (6) is said to achieve cooperative output regulation with compensator (7) if the following condition holds: For any initial condition  $x_i(0)$ ,  $\eta_i(0)$ , and w(0), the tracking error

$$\lim_{t \to \infty} e_i(t) = 0, \quad i \in 1, 2, ..., N.$$
(8)

# 3 Solvability of the problem

Before discuss the solution of CORP, some basic assumptions of the sampled data controller for this problem should be list in following lines.

Assumption 1 S has no eigenvalues with negative real parts, i.e.  $\sigma(S) \in \mathbb{C}^+$ .

**Assumption 2** the digraph  $\mathcal{G}$  contains a directed spanning tree with the node 0 as the root.

Without of generality, we assume  $f_i(x_i, \eta_i)$  in (7) has the following form

$$f_i(\xi_i(t_k), \eta_i(t_k), x_i(t_k)) = K_{1i}x_i(t_k) + K_{2i}\eta_i(t_k),$$

where  $K_{1i} \in \mathbb{R}^{m_i \times n_i}$ , and  $K_{2i} \in \mathbb{R}^{m_i \times q_i}$  are gain matrices to be determined. For the *i*th agent  $(i \in \overline{\mathcal{V}})$ , letting  $z_i(t) = [x_i^T(t), \xi_i^T(t)]^T$  when  $t \in (t_k, t_{k+1}]$ , and  $z_i(t_k) = [x_i^T(t_k), \xi_i^T(t_k)]^T$ .

Then, we note 
$$F_i = \begin{bmatrix} A_i & B_i C_{Hi} \\ 0 & A_{Hi} \end{bmatrix}$$
 and  $G_i = \begin{bmatrix} P_i \\ 0 \end{bmatrix}, M_i = \begin{bmatrix} I_{ni} & 0 \\ K_{1i} & 0 \end{bmatrix}, \Gamma_i = \begin{bmatrix} 0 \\ K_{2i} \end{bmatrix}$ , and  $\hat{C}_i = \begin{bmatrix} C_i & 0 \end{bmatrix}$  (where  $\hat{C}_i \in \mathbb{R}^{(n_i+q) \times n_i}$ ), for  $i = 1, \dots N$ .

If the interior structure of above matrices are not taken in to consideration, we have a generalized hybrid multi-agents system as

$$\begin{pmatrix} \dot{z}_i(t) \\ \dot{\eta}_i(t) \end{pmatrix} = \begin{bmatrix} F_i & 0 \\ 0 & S \end{bmatrix} \begin{pmatrix} z_i(t) \\ \eta_i(t) \end{pmatrix} + \begin{bmatrix} G_i \\ 0 \end{bmatrix} w(t), \quad t \in (t_k, t_{k+1}]$$
(9)

and

$$\begin{pmatrix} z_i(t_k^+)\\ \eta_i(t_k^+) \end{pmatrix} = \begin{bmatrix} M_i & \Gamma_i\\ 0 & I \end{bmatrix} \begin{pmatrix} z_i(t_k)\\ \eta_i(t_k) \end{pmatrix} + \begin{bmatrix} 0\\ \mu \end{bmatrix} \left( \sum_{j \in N_i} a_{ij}(\eta_j(t_k) - \eta_i(t_k)) + a_{i0}(w(t_k) - \eta_i(t_k)) \right).$$
(10)

Then let  $\widetilde{F} = \text{blockdiag}(F_1, \ldots, F_n), \widetilde{G} = \text{blockdiag}(G_1, \ldots, G_n), \widetilde{S} = I_N \otimes S, \widetilde{M} = \text{blockdiag}(M_1, \ldots, M_n), \widetilde{\Gamma} = \text{blockdiag}(\Gamma_1, \ldots, \Gamma_n).$ 

Let  $z = [z_1^T, \ldots, z_N^T]$ ,  $\eta = [\eta_1^T, \ldots, \eta_N^T]$ , and  $\tilde{w} = 1_N \otimes w$ . Thus, the multi-agent under control can be separated in to continuous time system (11) when  $t \in (t_k, t_{k+1}]$ , and discrete time system (12) as follows

$$\begin{pmatrix} \dot{z}(t) \\ \dot{\eta}(t) \end{pmatrix} = \begin{bmatrix} \tilde{F} & 0 \\ 0 & \tilde{S} \end{bmatrix} \begin{pmatrix} z(t) \\ \eta(t) \end{pmatrix} + \begin{bmatrix} \tilde{G} \\ 0 \end{bmatrix} \tilde{w}(t), \quad t \in (t_k, t_{k+1}],$$
(11)

and

$$\begin{pmatrix} z(t_k) \\ \eta(t_k) \end{pmatrix} = \begin{bmatrix} \tilde{M} & \tilde{\Gamma} \\ 0 & I_{qN} - \mu(H \otimes I_q) \end{bmatrix} \begin{pmatrix} z(t_k) \\ \eta(t_k) \end{pmatrix} + \begin{bmatrix} 0 \\ \mu(H \otimes I_q) \end{bmatrix} \tilde{w}(t_k).$$
(12)

Before we introduce the detailed designing method of sampled data compensator, we carry out the cooperative output regulation condition of hybrid system above ((11) and (12)) though theorem 1. **Theorem 1** Under Assumptions 1 and 2, if  $M_i \cdot \exp(F_i \cdot h) \in \mathcal{D}_1$ , additionally, for each plant, the continuous matrix-value functions  $\Pi_i(t)$  satisfying

$$0 = \hat{C}_i \Pi_i(t) - Q_i, \quad i = 1, \dots, N.$$
(13)

where  $\Pi_i(t)$  defined as

$$\Pi_i(t) = \{ \exp(F_i \cdot t) \Pi_i(t_k) + \int_0^t \exp[F_i(t-\theta)] \cdot G_i \cdot \exp(S \cdot \theta) d\theta \} \exp(-S \cdot t).$$

Then the CORP for (9) and (10) can be solved by choosing appropriate positive real number  $\mu$  and h such that

$$0 < \mu < \frac{4 \cdot \min(\Re(\lambda(H)))}{\sigma_{max}^2(H)}.$$
(14)

**Proof.** We separate the proof in to two parts, the regulation requirement (RF) condition part and the stability requirement (SF) condition part. RF is corresponding to equation (3) and (4) is established in lemma 2 for the networked hybrid system (11) and (12). SF is corresponding to the requirement of  $M\phi(h) \in \mathcal{D}_1$  in lemma 2.

Firstly, we verify condition RF is full filled.

For each pair  $F_i$ ,  $G_i$   $(i \in \overline{\mathcal{V}})$  there exists an continuously differentiable solution to the equations

$$\frac{d\Pi_i(t)}{dt} = F_i \Pi_i(t) - \Pi_i(t)S + G_i, t \in (t_k, t_{k+1}],$$
(15)

and  $\Pi_i(t) = [\exp(F_i \cdot t)\Pi_i(t_k) + L_i(\tau)] \exp(-S \cdot \tau)$ , where  $L_i(t) = \int_0^t \exp[F_i(t-\theta)] \cdot G_i \cdot \exp(S\theta) d\theta$ .

We note  $\Pi(t) = \text{blockdiag}(\Pi_1(t), \dots, \Pi_N(t))$  and let  $\tilde{\Pi}(t) = \begin{pmatrix} \Pi(t) \\ I_{qN} \end{pmatrix}$ . Then the following equation (16) is established

$$\frac{d\tilde{\Pi}}{dt} = \begin{bmatrix} \tilde{F} & 0\\ 0 & \tilde{S} \end{bmatrix} \tilde{\Pi} - \tilde{\Pi} \begin{bmatrix} \tilde{S} & 0\\ 0 & \tilde{S} \end{bmatrix} + \begin{bmatrix} \tilde{G}\\ 0 \end{bmatrix}.$$
(16)

With appropriately designed  $M_i$  and h choosing rightly, we can make sure that  $M_i \exp(F_i \cdot h) \in \mathcal{D}_1$ , and according to assumption 1, we have  $\exp(S \cdot h) \notin \mathcal{D}_1$ , then there exist an unique  $\prod_i (t_k^+)$  which satisfied the following equation

$$M_i \exp(F_i h) \Pi_i(t_k^+) - \Pi_i(t_k^+) \exp(Sh) + \Gamma_i \exp(Sh) + M_i L_i(h),$$
(17)

and equation (18) is obviously established.

$$(I_{qN} - \mu(H_i \otimes I_q)) \exp(\tilde{S}h) I_{qN} - I_{qN} \exp(\tilde{S}h) + \mu(H \otimes I_q) \exp(\tilde{S}h) = 0.$$
(18)

With equation (17) and (18), we can get (19),

$$\begin{bmatrix} \tilde{M} & \tilde{\Gamma} \\ 0 & I_{qN} - \mu(H \otimes I_q) \end{bmatrix} \exp\left(\begin{bmatrix} \tilde{F} & 0 \\ 0 & \tilde{S} \end{bmatrix} \cdot h\right) \tilde{\Pi}(t_k) - \tilde{\Pi}(t_k) \exp\left(\begin{bmatrix} \tilde{F} & 0 \\ 0 & \tilde{S} \end{bmatrix} \cdot h\right) \\ + \begin{bmatrix} 0 \\ I_{qN} - \mu(H \otimes I_q) \end{bmatrix} \exp\left(\begin{bmatrix} \tilde{S} & 0 \\ 0 & \tilde{S} \end{bmatrix} \cdot h\right) + \begin{bmatrix} \tilde{M} & \tilde{\Gamma} \\ 0 & \mu(H \otimes I_q) \end{bmatrix} \tilde{L}(h) \quad (19)$$

where  $\tilde{L}(h) = \begin{bmatrix} L^T(h) & 0 \end{bmatrix}^T$ , in which  $L(h) = blockdiag(L_1(h), \dots, L_N(h))$ .

Then we have the RF condition is full filled for networked hybrid system (11) and (12).

Secondly, we check the SF condition is full filled.

For each agent, if  $M_i \cdot \exp(F_i \cdot h) \in \mathcal{D}_i$  is satisfied with appropriately designed  $M_i$  and h chose wisely, then we have  $\tilde{M} \cdot \exp(\tilde{F} \cdot h) \in \mathcal{D}_i$ .

We note  $\mathbf{M}_1 = [I_{qN} - \mu(H \otimes I_q)] \cdot \exp(\tilde{S} \cdot h)$ , then we have

$$\mathbf{M}_{1} = [I_{qN} - \mu(H \otimes I_{q})] \cdot \exp(\tilde{S} \cdot h)$$
  

$$= [I_{qN} - \mu(H \otimes I_{q})] \cdot [I_{N} \otimes \exp(S \cdot h)]$$
  

$$= [(I_{N} - \mu H) \otimes I_{q}] \cdot [I_{N} \otimes \exp(S \cdot h)]$$
  

$$= (I_{N} - \mu H) \otimes \exp(S \cdot h)$$
(20)

For the matrix  $\mathbf{M}_1$ , each eigenvalue  $\lambda_l(\mathbf{M}_1) = [1 - \mu \lambda_i(H)] \cdot \lambda_v(\exp(S \cdot h)(i = 1, \dots, N, v = 1, \dots, q))$ , we have  $\sigma_l(\mathbf{M}_1) \leq \sigma_i[I - \mu(H)] \cdot \sigma_v(\exp(S \cdot h)(i = 1, \dots, N, v = 1, \dots, q))$ .

Without loss of generality, we assume the  $\lambda_i(H) = a_i + b_i \iota, (a_i, b_i \in \mathbb{R})$ . Then we have  $\sigma_i[I - \mu(H)] = \sqrt{(1 - \mu a_i)^2 + (\mu b_i)^2}$ . With Assumption 1 satisfied, we have  $\sigma_v^2(\exp(S \cdot h) \ge 1$ . By using Lemma 1, with the Assumption 2 satisfied, each eigenvalue of H has a positive real part, i.e.

By using Lemma 1, with the Assumption 2 satisfied, each eigenvalue of H has a positive real part, i.e. a > 0.

Letting  $c_v = \sigma_v^2(\exp(S \cdot h))$ , for i = 1, ..., N, v = 1, ..., q, we have the following result

$$\sigma_{l}(\mathbf{M}_{1}) < 1 \quad \Leftarrow \quad \sigma_{i}[I - \mu(H)] \cdot \sigma_{v}(\exp(S \cdot h) < 1 \Leftrightarrow \sigma_{i}^{2}[I - \mu(H)] \cdot \sigma_{v}^{2}(\exp(S \cdot h) < 1$$

$$\Leftrightarrow \quad [(1 - \mu a_{i})^{2} + (\mu b_{i})^{2}] \cdot \sigma_{v}^{2}(\exp(S \cdot h) < 1$$

$$\Leftrightarrow \quad [(1 - \mu a_{i})^{2} + (\mu b_{i})^{2}] < \frac{1}{\sigma_{v}^{2}(\exp(S \cdot h)}$$

$$\Leftrightarrow \quad \frac{2a - \sqrt{4a_{i}^{2} - 4(a_{i}^{2} + b_{i}^{2})(1 - c_{v})}}{(a_{i}^{2} + b_{i}^{2})} < \mu < \frac{2a + \sqrt{4a_{i}^{2} - 4(a_{i}^{2} + b_{i}^{2})(1 - c_{v})}}{(a_{i}^{2} + b_{i}^{2})}$$

$$\Leftrightarrow \quad \frac{2a - \sqrt{4a_{i}^{2}}}{(a_{i}^{2} + b_{i}^{2})} < \mu < \frac{2a + \sqrt{4a_{i}^{2}}}{(a_{i}^{2} + b_{i}^{2})} \\ \Leftrightarrow \quad 0 < \mu < \frac{4a_{i}}{(a_{i}^{2} + b_{i}^{2})} \\ \Leftrightarrow \quad 0 < \mu < \frac{4\min(a_{i})}{\sigma_{max}^{2}(H)}. \quad (21)$$

With  $0 < \mu < \frac{4 \cdot \min(\Re(\lambda(H)))}{\sigma_{max}^2(H)}$ , then for any value of h, we have  $\sigma_i[I - \mu(H)] \cdot \sigma_v(\exp(S \cdot h) < 1$ , i.e.,  $\mathbf{M}_1 = (I_{qN} - \mu(H \otimes I_q)) \cdot \exp(\tilde{S} \cdot h)$  is Shur stable.

Therefore, with  $\tilde{M} \cdot \exp(\tilde{F} \cdot h) \in \mathcal{D}_i$  and  $(I_{qN} - \mu(H \otimes I_q)) \cdot \exp(\tilde{S} \cdot h)$  is Shur stable, the following result is established

$$\begin{bmatrix} \tilde{M} & \tilde{\Gamma} \\ 0 & I - \mu(H \otimes I_q) \end{bmatrix} \exp\left(\begin{bmatrix} \tilde{F} & 0 \\ 0 & \tilde{S} \end{bmatrix} \cdot h\right) \in \mathcal{D}_1$$
(22)

Then we can conclude that the SF condition is full filled.

According to (19) and (22), and Lemma 2, with RF and SF condition both full filled, then there exist an invariant set  $\mathcal{M} = \{z | z(t) = \tilde{\Pi}(t)\tilde{w}(t)\}$  for system (11) and (12), and it is is globally exponentially stable for system (11) and (12).

Considering (13) is established, then we have

$$\lim_{t \to \infty} e_i(t) = 0, \quad i \in 1, 2, \dots, N$$

The proof is completed.

#### 3.1 Sampled data cooperative controller

In this section, we discuss the sampled data control for CORP with (7) in detail. Firstly, some essential assumptions for sampled data control should be introduced.

**Assumption 3** For each plant, the pairs  $(A_i, B_i)$  are controllable, and sampling frequency is non-pathological, (i.e.  $A_i$  and S do not have two eigenvalue with equal real parts and imaginary parts that coincide with the  $a \cdot h, a \in \mathbb{Z}$ )[33]. **Assumption 4** For each plant i, all  $\lambda \in \sigma(S)$ , the following equation is established

$$rank \left( \begin{array}{cc} A_i - \lambda I & B_i \\ C_i & Q_i \end{array} \right) = n + p \quad .$$

For each plant (7), we choose  $A_{Hi} = 0$  and  $C_{Hi} = I_{ni}$ , then we have the distribute zero-order hold  $H_i(t) = I_m$  sampled data controller as follows

$$\begin{aligned} \dot{x}_{i}(t) &= A_{i}x_{i}(t) + B_{i}\xi_{i}(t) + Pw, \quad t \in (t_{k}, t_{k+1}] \\ \xi_{i}(t) &= \xi_{i}(t_{k}^{+}), \quad t \in (t_{k}, t_{k+1}] \\ \xi_{i}(t_{k}^{+}) &= K_{1i}x_{i}(t_{k}) + K_{2i}\eta_{i}(t_{k}) \\ \dot{\eta}_{i}(t) &= S\eta_{i}(t), \quad t \in (t_{k}, t_{k+1}] \\ \eta_{i}(t_{k}^{+}) &= \eta_{i}(t_{k}) - \mu \left(\sum_{j \in N_{i}} a_{ij}(\eta_{j}(t_{k}) - \eta_{i}(t_{k})) + a_{i0}(w(t_{k}) - \eta_{i}(t_{k}))\right) \right) \quad i = 1, 2, ..., N, \end{aligned}$$

$$\begin{aligned} & \dot{w} = Sw \\ e_{i} &= C_{i}x_{i} + Q_{i}w_{i} \end{aligned}$$

$$(23)$$

where  $K_{1i}$  and  $K_{2i}$  are gain matrices to be determined.

Considering the ith plant under control (23), can be divided into the continuous part and the discontinuous part, for the continuous part, we have

$$\begin{bmatrix} x_i(t) \\ \xi_i(t) \\ \eta_i(t) \end{bmatrix} = \begin{bmatrix} A_{Di}(t) + B_{Di}(t)K_{1i} & 0 & B_{Di}(t)K_{2i} \\ K_{1i} & 0 & K_{2i} \\ 0 & 0 & S_{Di}(t) \end{bmatrix} \begin{bmatrix} x_i(t_k^+) \\ \xi_i(t_k^+) \\ \eta_i(t_k^+) \end{bmatrix} + \begin{bmatrix} P_{Di}(t) \\ 0 \\ 0 \end{bmatrix} w(t_k^+), \quad t \in (t_k, t_{k+1}], \quad (24)$$

and the discontinuous part

$$\begin{bmatrix} x_{i}(t_{k}^{+}) \\ \xi_{i}(t_{k}^{+}) \\ \eta_{i}(t_{k}^{+}) \end{bmatrix} = \begin{bmatrix} I & 0 & 0 \\ K_{1i} & 0 & K_{2i} \\ 0 & 0 & I \end{bmatrix} \begin{bmatrix} x_{i}(t_{k}) \\ \xi_{i}(t_{k}) \\ \eta_{i}(t_{k}) \end{bmatrix} + \begin{bmatrix} 0 \\ 0 \\ \mu \end{bmatrix} \begin{pmatrix} \sum_{j \in N_{i}} a_{ij}(\eta_{j}(t_{k}) - \eta_{i}(t_{k})) + a_{i0}(w(t_{k}) - \eta_{i}(t_{k})) \end{pmatrix}.$$
(25)

where  $A_{Di}(t) = \exp(A \cdot t)$ ,  $B_{Di}(t) = \int_{t_k}^t \exp(A_i \cdot (t-s))B_i ds$ ,  $S_{Di}(t) = \exp(S \cdot t)$  and  $P_{Di} = \int_{t_k}^t \exp(A_i \cdot (t-s))P_i \exp(S \cdot s) ds$ . Moreover if t = h, we have

$$\begin{bmatrix} x_i(t_{k+1}) \\ \xi_i(t_{k+1}) \\ \eta_i(t_{k+1}) \end{bmatrix} = \begin{bmatrix} A_{Di}(h) + B_{Di}(h)K_{1i} & 0 & B_{Di}(h)K_{2i} \\ K_{1i} & 0 & K_{2i} \\ 0 & 0 & S_{Di}(t) \end{bmatrix} \begin{bmatrix} x_i(t_k^+) \\ \xi_i(t_k^+) \\ \eta_i(t_k^+) \end{bmatrix} + \begin{bmatrix} P_{Di}(h) \\ 0 \\ 0 \end{bmatrix} w(t_k^+), \quad t \in (t_k, t_{k+1}],$$
(26)

According to Theorem 3.2.2 in [33], under Assumption 3, for each agents i  $(i \in 1, ..., N)$ ,  $(A_{Di}(h), B_{Di}(h))$  are controllable. Then there exist  $K_{1i}$  such that  $A_{Di}(h) + B_{Di}(h)K_{1i}$  are Shur stable, let  $K_{2i}$  be as follows

$$K_{2i} = -K_{1i}\Pi_i,$$
 (27)

where  $\Pi_i$  are decided by following equation

$$\Pi_i S = A_i \Pi_i + P_i 0 = C_i \Pi_i + Q_i$$
(28)

Then we proposed the following theorem for the sampled data CORP.

**Theorem 2** Under Assumptions 1 to 4, the CORP can be solved by the sampled distributed feedback control law (23) with  $K_{1i}, K_{2i}$  being such that (26) is Schur stable and (27) is established, and with the real number  $\mu$  such that

$$0 < \mu < \frac{4 \cdot \min(\Re(\lambda(H)))}{\sigma_{max}^2(H)}.$$
(29)

#### Proof.

We separate the proof in to two parts, the regulation requirement (RF) part and the stability requirement (SF) part. RF is corresponding to equation (3) and (4) in lemma 2 for the networked multi-agent system (23), SF is corresponding to the requirement of  $M\phi(h) \in \mathcal{D}_1$ .

Firstly, let us verify that requirement (RF) is fulled.

To this aim, let  $\widetilde{A}$  = blockdiag $(A_1, \ldots, A_N)$ ,  $\widetilde{B}$  = blockdiag $(B_1, \ldots, B_N)$ ,  $\widetilde{P}$  = blockdiag $(P_1, \ldots, P_N)$ and  $\widetilde{S} = I_N \otimes S$ . Additionally, let feedback  $\widetilde{K}_1$  = blockdiag $(K_{11}, \ldots, K_{1N})$ ,  $\widetilde{K}_2$  = blockdiag $(K_{21}, \ldots, K_{2N})$ and states  $x(t) = [x_1^T(t), \ldots, x_N^T(t)]$ ,  $\eta(t) = [\eta_1^T(t), \ldots, \eta_N^T(t)]$ , and  $\widetilde{w}(t) = \mathbf{1}_N \otimes w(t)$ . Then from (23) we have

$$\begin{bmatrix} \dot{x}(t)\\ \dot{\xi}(t)\\ \dot{\eta}(t) \end{bmatrix} = \begin{bmatrix} A & B & 0\\ 0 & 0 & 0\\ 0 & 0 & \tilde{S}_{Di}(t) \end{bmatrix} \begin{bmatrix} x(t)\\ \xi(t)\\ \eta(t) \end{bmatrix} + \begin{bmatrix} \dot{P}\\ 0\\ 0 \end{bmatrix} \tilde{w}(t), \quad t \in (t_k, t_{k+1}], \tag{30}$$

and similarly we have

$$\begin{bmatrix} x(t_k^+)\\ \xi(t_k^+)\\ \eta(t_k^+) \end{bmatrix} = \begin{bmatrix} I & 0 & 0\\ \tilde{K}_1 & 0 & \tilde{K}_2\\ 0 & 0 & I - \mu(H \otimes I_q) \end{bmatrix} \begin{bmatrix} x(t_k)\\ \xi(t_k)\\ \eta(t_k) \end{bmatrix} + \begin{bmatrix} 0\\ 0\\ \mu(\Delta \otimes I_q) \end{bmatrix} \tilde{w}(t_k).$$
(31)

With Assumption 4, for each agents there exist a unique  $\Pi_i$  satisfied equation (28) (Theorem 1.9 in [12]). Let  $\Pi = \text{blockdiag}(\Pi_1, \dots, \Pi_N)$  and then let  $\tilde{\Pi} = \begin{pmatrix} \Pi \\ 0 \\ I_{aN} \end{pmatrix}$ . Thus, from (30) the following two equations is

established

$$\tilde{\Pi} \cdot \tilde{S} = \begin{bmatrix} \tilde{A} & \tilde{B} & 0\\ 0 & 0 & 0\\ 0 & 0 & \tilde{S} \end{bmatrix} \cdot \tilde{\Pi} + \begin{bmatrix} \tilde{P} \\ 0\\ 0 \end{bmatrix}, \quad t \in (t_k, t_{k+1}],$$

and with  $(\Delta \otimes I_q)(\mathbf{1}_N \otimes w) = (H \otimes I_q)(\mathbf{1}_N \otimes w)$  from (31) we have

$$0 = \begin{bmatrix} I & 0 & 0 \\ \tilde{K}_1 & 0 & -\tilde{K}_1 \Pi \\ 0 & 0 & I - \mu(H \otimes I_q) \end{bmatrix} \cdot \tilde{\Pi} - \tilde{\Pi} \cdot I_{qN} + \begin{bmatrix} 0 \\ 0 \\ \mu(H \otimes I_q) \end{bmatrix}.$$

In this case,  $\tilde{\Pi}(t) = \tilde{\Pi}(t_k^+) = \tilde{\Pi}$ , then we have the requirement (RF) is fulled.

Secondly, we prove the stability requirement (SF) part is satisfied.

Let  $\widetilde{A}_D(t) = \text{blockdiag}(A_{D1}(t), \dots, A_{Dn}(t)), \widetilde{B}_D(t) = \text{blockdiag}(B_{D1}(t), \dots, B_{Dn}(t)), \widetilde{S}(t) = I_N \otimes S_{Di}(t).$ Further more, let feedback  $\widetilde{K}_1 = \text{blockdiag}(K_{11}, \dots, K_{1n}), \widetilde{K}_2 = \text{blockdiag}(K_{21}, \dots, K_{2n})$  and states  $x = [x_1^T(t), \dots, x_N^T(t)], \eta = [\eta_1^T(t), \dots, \eta_N^T(t)], \text{ and } \widetilde{w}(t_k) = \mathbf{1}_N \otimes w(t_k).$  Then (24) imply

$$\begin{bmatrix} x(t) \\ \xi(t) \\ \eta(t) \end{bmatrix} = \begin{bmatrix} \tilde{A}_D(t) + \tilde{B}_D(t)\tilde{K}_1 & 0 & \tilde{B}_D(t)\tilde{K}_2 \\ \tilde{K}_1 & 0 & \tilde{K}_2 \\ 0 & 0 & \tilde{S}_{Di}(t) \end{bmatrix} \begin{bmatrix} x(t_k^+) \\ \xi(t_k^+) \\ \eta(t_k^+) \end{bmatrix} + \begin{bmatrix} \tilde{P}_{Di} \\ 0 \\ 0 \end{bmatrix} \tilde{w}(t_k), \quad t \in (t_k, t_{k+1}], \quad (32)$$

With (31) and (32) we have the following matrix, coordinating to  $M\phi(h) \in \mathcal{D}_1$  in lemma 2, we note

$$\mathbf{M}_{2} = \begin{bmatrix} \tilde{A}_{D}(h) + \tilde{B}_{D}(h)\tilde{K}_{1} & 0 & \tilde{B}_{D}(h)\tilde{K}_{2} \cdot [I - \mu(H \otimes I_{q})] \\ \tilde{K}_{1} & 0 & \tilde{K}_{2} \cdot [I - \mu(H \otimes I_{q})] \\ 0 & 0 & \tilde{S}_{Di}(h) \cdot [I - \mu(H \otimes I_{q})] \end{bmatrix}.$$
(33)

According to the properties of partitioned matrices the eigenvalues of  $\lambda(\mathbf{M}_2)$  of (33) are the eigenvalues of  $\begin{bmatrix} \tilde{A}_D(h) + \tilde{B}_D(h)\tilde{K}_1 & 0\\ \tilde{K}_1 & 0 \end{bmatrix}$  and  $\tilde{S}_{Di}(h) \cdot [I_{qN} - \mu(H \otimes I_q)].$ 

Which has been mentioned before, Assumption 3 implies  $(A_{Di}(h), B_{Di}(h))$  are controllable. Thus, for each agents  $i, (i \in 1, ..., N)$ , there exist  $K_{1i}$  such that  $A_{Di}(h) + B_{Di}(h)K_{1i}$  are Shur stable. Then we have

$$\sigma\left(\left[\begin{array}{cc}\tilde{A}_D(h)+\tilde{B}_D(h)\tilde{K}_1 & 0\\ \tilde{K}_1 & 0\end{array}\right]\right)<0.$$
(34)

Since  $\tilde{S}_{Di}(t) = \exp\left(\tilde{S} \cdot h\right)$ , we have

$$\tilde{S}_{Di}(h) \cdot [I - \mu(H \otimes I_q)] = [I_N \otimes \exp(S \cdot h)] \cdot [I_{qN} - \mu(H \otimes I_q)] = \exp(S \cdot h) \otimes (I_N - \mu H)$$

With the result in (21), and (29) is satisfied, then we have

$$\sigma\left(\tilde{S}_{Di}(h)\cdot\left[I-\mu(H\otimes I_q)\right]\right)<1.$$
(35)

Then with (34) and (35) are established, we have

$$\sigma\left(\mathbf{M}_{2}\right) < 1$$

Then we have the SF condition is satisfied for the system (30) and (31).

With the RF and SF condition satisfied for the system (30) and (31), according to Lemma 2, we can conclude that there exist an invariant set  $\mathcal{M} = \{z | z(t) = \tilde{\Pi}(t)\tilde{w}(t)\}$  for system (30) and (31), and it is is globally exponentially stable for system (30) and (31).

Moreover, with  $0 = C_i \Pi_i + Q_i$ , we have

$$\lim_{t \to \infty} e_i(t) = 0, \quad i \in 1, 2, ..., N.$$
(36)

The proof is completed.

## 4 Simulation example

In follows section, we provide two example to illustrate the cooperative output regulation with sampled compensator.

#### 4.1 Numerical simulation example

Firstly, we consider cooperative output regulation for five agents with reference signal generated by an an unforced harmonic oscillator. The five agents with dynamics given by (5) and their parameters given by the following matrices

$$A_{i} = \begin{bmatrix} 0 & 1 & 0 \\ 0 & 0 & 1 \\ -1 & 2 & 3 \end{bmatrix} \quad B_{i} = \begin{bmatrix} 0 \\ 0 \\ 1 \end{bmatrix}, \text{ for } i = 1, \dots, 5$$

and

$$C = \begin{bmatrix} 1 & 1 & 1 \end{bmatrix}, \quad Q = -C\Pi_i, \quad P = \begin{bmatrix} 0 & 0 \\ 0 & 0 \\ 0 & 1 \end{bmatrix}, \quad \text{for} \quad i = 1, \dots, 5.$$

The reference system is described by the following equation

$$\dot{w}(t) = \left[ \begin{array}{cc} 0 & -2 \\ 2 & 0 \end{array} \right] w(t).$$

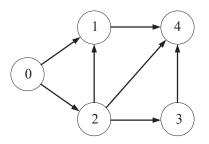


Figure 1: Observed value of  $B'_{ij}$ 

The topology of the network is the same as the example in [5], for your convenience, it is shown in fig. 1.

The Laplacian matrix for the subgraph for the follower nodes (containing only node 1,2,3,4 and the connection between them) is given as

$$\mathcal{L} = \begin{bmatrix} 1 & -1 & 0 & 0 \\ 0 & 0 & 0 & 0 \\ 0 & -1 & 1 & 0 \\ -1 & -1 & -1 & 3 \end{bmatrix}$$

and the connection from node 0 is as follows

It is obviously that Assumptions from 1 and 4 are satisfied. There exist

$$\Pi_i = \left[ \begin{array}{rrr} -0.0901 & -0.0976 \\ -0.1951 & 0.1801 \\ 0.3603 & 0.3903 \end{array} \right],$$

which satisfied  $\Pi_i S = A_i \Pi_i + P_i$ .

According to Theorem 2, the distributed sampled data compensator of the form (23) can solve the CORP. In (23), the feedback  $K_{1i}$  (for i = 1, ..., 4) are express as

$$K_{1i} = [-8.9637, -10.3322, -10.7802;];$$

Additionally, we choose the sampling interval as 0.1s, and  $\mu = 0.1$  relevant to the sampling interval and topology of  $\mathcal{G}$ .

Initial state  $x_i(0)$  and  $w_i(0)$  and  $\eta_i(0)$  are random chosen.

The simulation results are represent by fig. 2, they represent the errors with the reference system and output of each system. Fig.2(a) shows the output of agents 1 to 4, it can be seen that their output  $Cx_i$ converge to the same trajectory which generated by the reference signal  $\Pi_i w$ . Fig.2(b) shows that the tracking errors of all the agents converge to zero. The sampled data of  $x_i$  is shown in Fig.2(c) which is used in the feedback controller. The trajectory of dynamic compensators  $\eta_i$  is shown in Fig.2(d), in Fig.2(d) it can be seen that they converge to the reference signal w.

#### 4.2 An application example in economic dispatch and frequency control of micro grid

We introduce this example to illustrate why the sampled compensator for CORP is needed.

As mentioned in [35], to improve the overall micro-grids (MGs) performance, i.e., reliability and effectiveness, a control scheme that combines the advantages of economic dispatch and frequency control is a hierarchical architecture. It can be express by the fig.3.

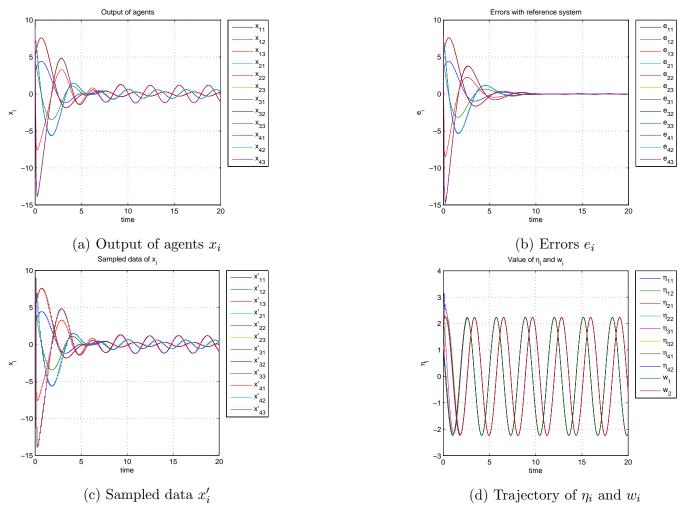


Figure 2: Example results.

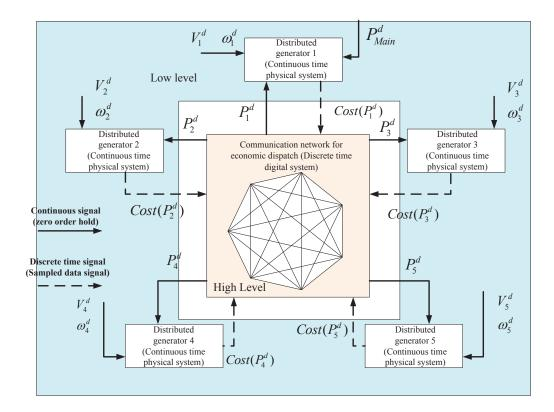


Figure 3: line outage detection test in 39buses

Table 1: The value of parameters of outage lines

MGs	$lpha_i$	$\beta_i$	$P_i^r(0)$	$a_{i0}$
1	561	7.92	200	0.0005
2	310	7.85	150	0
3	78	7.8	100	0
4	561	7.92	100	0
5	78	7.8	100	0

At the high level of the MGs architecture, we apply a distributed strategy for the economic dispatch problem (EDP), which has been introduced detailedly in [37]. The EDP belongs to the resource dispatch problem [36] which can be solved by the discrete incremental cost consensus algorithm. Here we rephrase the discrete algorithm and the example in section V-B from [37] into the following equations

$$\Lambda_{i}(t_{k}^{+}) = \Lambda_{i}(t_{k}) - \left(\mu_{i} \cdot \sum_{j \in \mathcal{N}_{i}} a_{ij}(\Lambda_{i}(t_{k}) - \Lambda_{j}(t_{k})) + a_{i0}(\sum_{i=1}^{N} P_{i}^{r}(t_{k}) - P_{main}^{r}(t_{k}))\right), \text{ for } i, j = 1, \dots, 5, \quad (37)$$

and

$$P_i^r(t_k^+) = \frac{1}{\alpha_i} (\Lambda_i(t_k^+) - \beta_i), \text{ for } i, j = 1, \dots, 5,$$
(38)

where  $\Lambda_i(t_k^+)$  notes the incremental cost(IC) of *i*th MGs,  $P_i^r$  denotes the energy desired by *i*th MGs.  $\alpha_i$ and  $\beta_i$  are the coefficients of incremental cost function of *i*th MGs. For each MGs, the value of  $\mu_i$  are taken as  $\sum_{j=1}^n |l_{ij}|, j = 1, \ldots, N$ .  $P_{main}^r$  is the power desired by the main grid which can only be accessed by the micro-grid 1 in this example (i.e.  $a_{10} = 0.0005$ , otherwise  $a_{i0} = 0$ ). The value of these parameters are list in table 1. The Laplacian matrix  $\mathcal{L}_c$  of the communication network is as follows

$$\mathcal{L}_{c} = \begin{bmatrix} 4 & -1 & -1 & -1 & -1 \\ -1 & 1 & 0 & 0 & 0 \\ -1 & 0 & 1 & 0 & 0 \\ -1 & 0 & 0 & 1 & 0 \\ -1 & 0 & 0 & 0 & 1 \end{bmatrix}.$$

At the low level of the MGs architecture, the physical system of *i*th inverter-based micro grid (i = 1, 2, ..., n) can be represented as the following model [38]

$$\begin{aligned} \delta_i(t) &= \omega_i(t), \\ \dot{\omega}_i(t) &= -\frac{1}{\tau_{pi}} (\omega_i(t) - \frac{1}{\tau_{pi}} \omega^d) - \frac{k_{pi}}{\tau_{pi}} (P_i(t) - P_i^d(t)), & t \in (t_k, t_{k+1}] \\ \dot{V}_i(t) &= -\frac{1}{\tau_{Vi}} (V_i(t) - \frac{1}{\tau_{Vi}} V_i^d) - \frac{k_{Vi}}{\tau_{pi}} (Q_i(t) - Q_i^d(t)). \end{aligned} \tag{39}$$

the physical meaning of the variable can be found in [38].  $\delta_i$  notes the phase angle of *i*th MG,  $\omega_i$  notes the frequency of *i*th MG and  $V_i$  notes the frequency of *i*th MG.  $P_i$  is the active power of *i*th MG,  $Q_i$  is the reactive power of *i*th MG.  $\omega^d$  notes the desired frequency of all MGs which is the same frequency of main grid and  $V_i^d$  notes the desired voltage of *i*th MG. They optimal value are both  $\frac{\sqrt{2}}{2}P_i^r(t_k^+)$  [35], where  $P_i^r(t_k^+)$  are generated by (37) and (38).  $\tau_{pi}$  and  $\tau_{Vi}$  are the time constant of a low-pass filter.

More over we introduce differential control for  $P_i$  and  $Q_i$  as follows

$$\begin{cases} \dot{P}_i(t) = -k_1(P_i(t) - P_i^d(t)) = -k_1(P_i(t) - \frac{\sqrt{2}}{2}P_i^d(t)), \\ \dot{Q}_i(t) = -k_2(Q_i(t) - Q_i^d(t)) = -k_1(P_i(t) - \frac{\sqrt{2}}{2}P_i^d(t)). \end{cases} \quad t \in (t_k, t_{k+1}]$$

$$\tag{40}$$

Combine (39) and (40) with zero-order hold for  $P_i^r(t) = P_i^r(t_k^+)$ , letting  $\Delta \omega_i(t) = \omega_i(t) - \omega^d$ ,  $\Delta V_i(t) = V_i(t) - V_i^d(t)$ , then we have

$$\frac{d}{dt} \begin{bmatrix} \delta_i(t) \\ \Delta \omega_i(t) \\ \Delta \dot{V}_i(t) \\ P_i(t) \\ Q_i(t) \end{bmatrix} = \begin{bmatrix} 0 & 1 & 0 & 0 & 0 \\ 0 & -\frac{1}{\tau_{pi}} & 0 & -\frac{k_{pi}}{\tau_{pi}} & 0 \\ 0 & 0 & -\frac{1}{\tau_{pi}} & 0 & -\frac{k_{qi}}{\tau_{pi}} \\ 0 & 0 & 0 & -k_1 & 0 \\ 0 & 0 & 0 & 0 & -k_2 \end{bmatrix} \begin{bmatrix} \delta_i(t) \\ \Delta \omega_i(t) \\ \Delta \dot{V}_i(t) \\ P_i(t) \\ Q_i(t) \end{bmatrix} + \begin{bmatrix} 0 \\ \frac{\sqrt{2}k_{pi}}{2\tau_{pi}} \\ \frac{\sqrt{2}k_{qi}}{2\tau_{pi}} \\ -\frac{\sqrt{2}}{2}k_1 \\ -\frac{\sqrt{2}}{2}k_2 \end{bmatrix} P_i^r(t_k^+), \quad t \in (t_k, t_{k+1}] \quad (41)$$

It is easy to obtain that SF condition is full filled for the above system (37) and (41) with positive  $\tau_{pi}$ ,  $\tau_{vi}$ ,  $k_1$ ,  $k_{pi}$  and  $k_{qi}$ . According to (37), S = 0 for the reference system, then there always exist  $\Pi_i(t) = 0$ , and an unique  $\Pi_i(t_k^+)$  satisfied make the RF condition is full filled. With theorem 1, the CORP of (37) and (41) can be achieved. Moreover, in this case, the problem is degenerated as cooperative tracking for an constant value.

The economic dispatch and frequency control result are shown in fig.4. The units of time is second (s), the units of energy  $R_{main}^r$  and  $P_i^d + Q_i^d$  are MWh, the units of incremental cost is MWh, the units of frequency is Hz.

Fig.4(a) shows the energy provided by each MG. Fig.4(b) shows the summation of the energy provided by MGs even the energy requirement of main grid, the requirement with an initial value of 650 and change to 850 at 2.3s. Fig.4(c) shows the IC converge to a common value which means the economic dispatch problem is solved. Finally, Fig.4(d) shows the frequency of each MG is converging to the frequency of main grid.

### 5 Conclusion

In this work, we have investigated the cooperative output regulation problem of continuous-time multi-agent systems with sampled data compensator and discrete-time communication. Firstly, we have discussed the

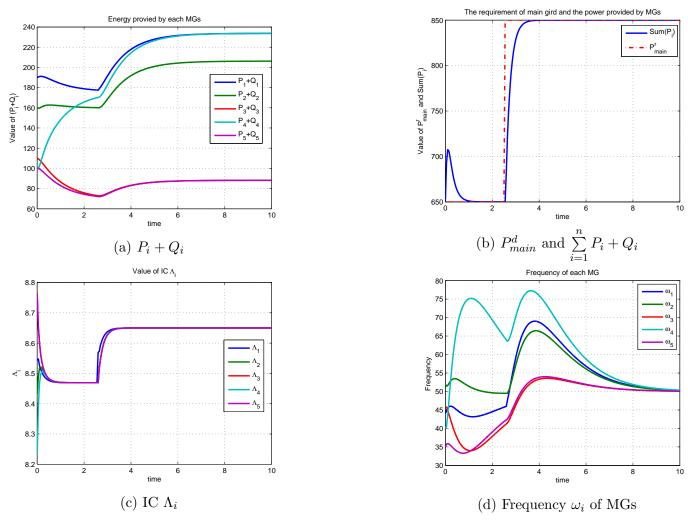


Figure 4: Example results

problem generally via a hybrid internal model principle method. Then we presented a detailed sampled data compensator designing method for this problem.

In this paper, the ripple problem is not taken into consideration, so there are still some ripples in the trajectory of errors in fig.2(b). It will be our first consideration in future work. Another future work need to be done is that we should extend the research to systems with parameter uncertainty and extra disturbance not generated by the reference system. Moreover, research of controller with only output information is needed to be done, too.

In general, more effort should be given in the research of CPS. The CPS consists of physical plants cooperative with each others with digital communication will be very common whose signal flow has the hybridity in time. And the research of CPS modeled by hybrid system will be more and more popular in future.

# References

- R. Olfati-Saber, A. Fax, R M. Murray, Consensus and cooperation in networked multi-agent systems. Proceedings of the IEEE, 95(1): 215-233, 2007.
- [2] R. Olfati-Saber, Flocking for multi-agent dynamic systems: Algorithms and theory. IEEE Transactions on Automatic Control, 51(3): 401-420, 2006.
- [3] M. B. Egerstedt, X. Hu, Formation constrained multi-agent control, *IEEE Transactions on Robotics* and Automation, 17(6): 947-951, 2001.
- [4] Z. W. Liu, Z. H. Guan, X. Shen, G. Feng, Consensus of multi-agent networks with aperiodic sampled communication via impulsive algorithms using position-only measurements. *IEEE Transaction on Automatic Control*, 57:(10), 2639-2643, 2012.
- [5] Y. Su, J. Huang, Cooperative output regulation of linear multi-agent systems. *IEEE Transactions on Automatic Control*, 57(4): 1062-1066, 2012.
- [6] R. Olfati-Saber, P. Jalalkamali, Coupled distributed estimation and control for mobile sensor networks. IEEE Transactions on Automatic Control, 2012, 57(10): 2609-2614.
- [7] W. Ren, R. W. Beard, Formation feedback control for multiple spacecraft via virtual structures. IET Control Theory and Applications, 151(3): 357-368, 2004.
- [8] J. T. Krasemann, Design of an effective algorithm for fast response to the re-scheduling of railway traffic during disturbances. Transportation Research Part C: Emerging Technologies, 20(1): 62-78, 2012.
- [9] Z. Zhang, M. Y. Chow, Convergence analysis of the incremental cost consensus algorithm under different communication network topologies in a smart grid. *IEEE Transactions on Power Systems*, 27(4): 1761-1768, 2012.
- [10] Y. Qian, X. Wu, J. L, et al. Second-order consensus of multi-agent systems with nonlinear dynamics via impulsive control. *Neurocomputing*, 125: 142-147, 2014.
- [11] B. A. Francis, The linear multivariable regulator problem. SIAM J. Control Optim, 15:486-505, 1977.
- [12] J. Huang, Nonlinear output regulation: Theory and applications, SIAM, Philadelphia, PA, 2004.
- [13] C. I. Byrnes, F. D. Priscoli, A. Isidori, Output regulation of uncertain nonlinear systems, Springer Science & Business Media, New York, 2012.
- [14] J. Xiang, W. Wei, Y. Li, Synchronized output regulation of networked linear systems. IEEE Transactions on Automatic Control, 54(6): 1336-1341, 2009.

- [15] J. Huang, Remarks on synchronized output regulation of linear networked systems. IEEE Transactions on Automatic Control, 56(3):630-631, 2011.
- [16] Y. F. Su, Y. G. Hong, J. Huang, A general result on the robust cooperative output regulation for linear uncertain multi-agent systems. *IEEE Transactions on Automatic Control*, 58(5): 1275-1279, 2013.
- [17] H. Liang, H. Zhang, Z. Wang, et al. Output regulation of state-coupled linear multi-agent systems with globally reachable topologies. *Neurocomputing*, 123: 337-343, 2014.
- [18] Y. Su, J. Huang, Cooperative output regulation with application to multi-agent consensus under switching network. IEEE Transactions on Systems, Man, and Cybernetics, Part B: Cybernetics, 42(3): 864-875, 2012.
- [19] Y. Dong , J. Huang, Cooperative global output regulation for a class of nonlinear multi-agent systems. IEEE Transactions on Automatic Control, 59(5): 1348-1354, 2014.
- [20] H. Papadopoulos, Reliable probabilistic classification with neural networks. Neurocomputing, 107: 59-68, 2013.
- [21] D. Xu, Y. Hong, X. Wang, Distributed output regulation of nonlinear multi-agent systems via host internal model. *IEEE Transactions on Automatic Control*, 59(10): 2784-2789, 2014.
- [22] A. Isidori, L. Marconi, G. Casadei, Robust output synchronization of a network of heterogeneous nonlinear agents via nonlinear regulation theory. *IEEE Transactions on Automatic Control*, 59(10): 2680-2691, 2014.
- [23] E. Semsar-Kazerooni, K. Khorasani, Multi-agent team cooperation: A game theory approach. Automatica, 45(10): 2205-2213, 2009.
- [24] K. H. Movric, F. L. Lewis, Cooperative optimal control for multi-agent systems on directed graph topologies. *IEEE Transactions on Automatic Control*, 2014, 59(3): 769-774.
- [25] K. G. Vamvoudakis, F. L. Lewis, G. R. Hudas, Multi-agent differential graphical games: Online adaptive learning solution for synchronization with optimality. *Automatica*, 48(8): 1598-1611, 2012.
- [26] M. I. Abouheaf, F. L. Lewis and K. G. Vamvoudakis, et al. Multi-agent discrete-time graphical games and reinforcement learning solutions. *Automatica*, 50(12): 3038-3053, 2014.
- [27] J. Sztipanovits, X. Koutsoukos and G. Karsai, et al, Toward a science of cyberCphysical system integration. Proceedings of the IEEE, 100(1): 29-44, 2012.
- [28] P. Derler, E. Lee, A. S. Vincentelli, Modeling cyber-physical systems. Proceedings of the IEEE, 100(1): 13-28, 2012.
- [29] R. E. Kalman, J. E. Bertram, General synthesis procedure for computer control of single-loop and multiloop linear systems (An optimal sampling system). Transactions of the American Institute of Electrical Engineers, Part II: Applications and Industry, 77(6): 602-609, 1959.
- [30] L. Marconi, A. R. Teel, Internal model principle for linear systems with periodic state jumps. *IEEE Transactions on Automatic Control*, 58(11): 2788-2802, 2013.
- [31] M. A. Pai, Energy Function Analysis for Power System Stability, Kluwer Academic Publishers, 1989.
- [32] Y. Yamamoto, A function space approach to sampled data control systems and tracking problems. *IEEE Transactions on Automatic Control*, 39(4): 703-713, 1994.
- [33] T. Chen, B. A. Francis. Optimal sampled-data control systems. Springer-Verlag, London, 1995.

- [34] B. Castillo, S. Di Gennaro, S. Monaco, et al. On regulation under sampling. IEEE Transactions on Automatic Control, 42(6): 864-868, 1997.
- [35] E. Mojica-Nava, C. A. Macana, N. Quijano, Dynamic population games for optimal dispatch on hierarchical microgrid control. *IEEE Transactions on Systems, Man, and Cybernetics: Systems*, 44(3): 306-317, 2014.
- [36] B. Wollenberg, A. Wood, Power generation, operation and control. John Wiley & Sons, Inc, 1996.
- [37] Z. Zhang, M. Y. Chow Convergence analysis of the incremental cost consensus algorithm under different communication network topologies in a smart grid. *IEEE Transactions on Power Systems*, 27(4): 1761-1768, 2012.
- [38] J. Schiffer, R. Ortega and A. Astolfi, et al. Conditions for stability of droop-controlled inverter-based microgrids. Automatica, 50(10): 2457-2469, 2014.
- [39] H. M. La, R. Lim, W. Sheng, Multirobot cooperative learning for predator avoidance. IEEE Transactions on Control Systems Technology, 23(1): 52-63, 2015.
- [40] H. Gangammanavar, S. Sen, V. M. Zavala, Stochastic optimization of sub-hourly economic dispatch with wind energy. *IEEE Transactions on Power System*, 30(6):1-11, 2015.