Full Flow: Optical Flow Estimation By Global Optimization over Regular Grids

Qifeng Chen Stanford University

Abstract

We present a global optimization approach to optical flow estimation. The approach optimizes a classical optical flow objective over the full space of mappings between discrete grids. No descriptor matching is used. The highly regular structure of the space of mappings enables optimizations that reduce the computational complexity of the algorithm's inner loop from quadratic to linear and support efficient matching of tens of thousands of nodes to tens of thousands of displacements. We show that one-shot global optimization of a classical Horn-Schunck-type objective over regular grids at a single resolution is sufficient to initialize continuous interpolation and achieve state-of-the-art performance on challenging modern benchmarks.

1. Introduction

Optical flow is a vital source of information for visual perception. Animals use optical flow to track and control self-motion, to estimate the spatial layout of the environment, and to perceive the shape and motion of objects [36, 43]. In computer vision, optical flow is used for visual odometry, three-dimensional reconstruction, object segmentation and tracking, and recognition.

The classical approach to dense optical flow estimation is to optimize an objective of the form

$$E(\mathbf{f}) = E_{\text{data}}(\mathbf{f}) + \lambda E_{\text{reg}}(\mathbf{f}), \qquad (1)$$

where **f** is the estimated flow field, E_{data} is a data term that penalizes association of visually dissimilar areas, and E_{reg} is a regularization term that penalizes incoherent motion [22]. Traditionally, this objective is optimized by iterative local refinement that maintains and updates a single candidate flow [39]. This local refinement does not optimize the objective globally over the full space of flows and is prone to local minima.

Global optimization of the flow objective has generally been considered intractable unless significant restrictions are imposed [38]. Menze et al. [30] achieved impressive results with a discrete optimization approach, but had Vladlen Koltun Intel Labs

to heuristically prune the space of flows using descriptor matching.

In this work, we develop a global optimization approach that optimizes the classical flow objective (1) over the full space of mappings between discrete grids. Our work demonstrates that a direct application of global optimization over full regular grids has significant benefits. Since the highly regular structure of the space of mappings is preserved, we can employ optimizations that take advantage of this structure to reduce the computational complexity of the algorithm's inner loop. The overall approach is simple and does not involve separately-defined descriptor matching modules: simply optimizing the classical flow objective over full grids is sufficient. We show that this minimalistic approach yields state-of-the-art accuracy on both the Sintel [8] and the KITTI 2015 [29] optical flow benchmarks.

2. Background

The variational approach to optical flow originates with Horn and Schunck [22]. This elegant approach posits a clear global objective (1) and produces a dense flow field connecting the two images. Since the space of flows is so large, the variational objective has traditionally been optimized locally. Starting with a simple initialization, the flow is iteratively updated by gradient-based steps [4, 6, 39]. Through these iterations, a single candidate flow is maintained. While this local refinement approach can be accurate when displacements are small [3, 39], it does not optimize the objective globally over the full space of flows and is prone to local minima.

Recent methods have used descriptor matching and nearest neighbor search to initialize the continuous refinement [7, 45, 11, 44, 32, 2]. This more sophisticated initialization is known to significantly improve results in the presence of large displacements. However, the descriptor matching module is trained separately, does not optimize a coherent objective over the provided correspondence sets, and can yield globally suboptimal initializations. We show that state-of-the-art accuracy can be achieved by globally optimizing the classical objective (1), with no separately trained or designed descriptors.

A number of approaches to global optimization for op-

1

tical flow estimation have been proposed. Steinbrücker et al. [37] use an alternating scheme to optimize a quadratic relaxation of the global objective. This formulation relies on the assumption that the regularizer is convex. A number of subsequent approaches use functional lifting to map the problem into a higher-dimensional space, where the optimization reduces to estimating a collection of hypersurfaces [20, 19, 38]. These schemes likewise impose certain assumptions on the model, such as requiring the data term or the regularizer to be convex. In general, these approaches have not been shown to produce state-of-the-art results on modern benchmarks.

Our approach treats objective (1) as a Markov random field and uses discrete optimization techniques. The Markov random field perspective on optical flow estimation dates back to the 80s and discrete optimization techniques have been applied to the problem in different forms since that time [26, 21]. Glocker et al. [18, 17] applied MRF optimization to sets of control points in coarse-to-fine schemes. In contrast, we operate on dense grids with large twodimensional label spaces. A number of works considered a simplified MRF formulation that decomposes the horizontal and vertical components of the flow [34, 27, 47]. In contrast, we demonstrate the feasibility of operating on much larger models with two-dimensional label spaces. Lempitsky et al. [28] iteratively improved the estimated flow field by generating proposals and integrating them using the QPBO algorithm. In contrast, we optimize over the full space of mappings between discrete grids. Komodakis et al. [25] evaluated MRF optimization on optical flow estimation with small displacements. In contrast, we show that global optimization over full two-dimensional label spaces is tractable and yields state-of-the-art performance on challenging large-displacement problems.

Menze et al. [30] pruned the space of flows using feature descriptors and optimized an MRF on the pruned label space. In contrast, we argue that operating on the full space is both feasible and desirable. First, we avoid heuristic pruning and the reliance on separately-defined feature descriptors that are not motivated by the flow objective itself. Second, pruning destroys the highly regular structure of the space of mappings. We show that optimization over the full space can be significantly accelerated due to the regularity of the space. In particular, the full regular structure enables the use of highly optimized min-convolution algorithms that reduce the complexity of message passing from quadratic to linear [15, 9].

3. Model

Let $I_1, I_2 : \Omega \to \mathbb{R}^3$ be two color images, where $\Omega \subset \mathbb{Z}^2$ is the image domain. Let $\mathbf{f} = (\mathbf{f}^1, \mathbf{f}^2) : \Omega \to [-\varsigma, \varsigma]^2$ be a flow field that maps each pixel p in I_1 to $(p + f_p)$ in an augmented domain $\overline{\Omega} \supset \Omega$, which contains Ω and a large

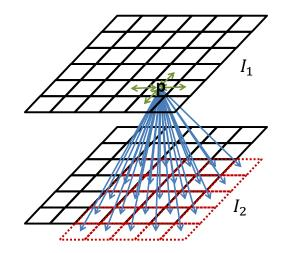


Figure 1. Optical flow over regular grids. Each pixel p in I_1 is spatially connected to its four neighbors in I_1 and temporally connected to $(2\varsigma + 1)^2$ pixels in I_2 .

surrounding buffer zone. The buffer zone absorbs pixels that flow out of the visual field. The augmented domain $\overline{\Omega} \subset \mathbb{Z}^2$ is the Minkowski sum of Ω and $[-\varsigma, \varsigma]^2 \cap \mathbb{Z}^2$, where ς is the maximal empirical displacement magnitude. The maximal empirical displacement magnitude is measured by taking the maximal displacement observed in a training set. For example, the maximal displacement magnitude on the KITTI training set [16, 29] is 242 pixels. We perform the optimization on 1/3-resolution images, so $\varsigma = 81$ for the KITTI dataset.

Our objective function is

$$E(\mathbf{f}) = \sum_{p \in I_1} \rho_D(p, f_p, I_1, I_2)$$

+
$$\lambda \sum_{\{p,q\} \in \mathcal{N}} w_{p,q} \rho_S(f_p - f_q), \qquad (2)$$

where $\mathcal{N} \subset \Omega^2$ is the 4-connected pixel grid. See Figure 1 for illustration. The data term $\rho_D(p, f_p, I_1, I_2)$ penalizes flow fields that connect dissimilar pixels p and $(p+f_p)$. We use truncated normalized cross-correlation [41]:

$$\rho_D(p, f_p, I_1, I_2) = 1 - \max(NCC, 0),$$
(3)

where NCC is the normalized cross-correlation between two patches, one centered at p in I_1 and one centered at $(p+f_p)$ in I_2 , computed in each color channel and averaged. The truncation at zero prevents penalization of negatively correlated patches. If $(p + f_p)$ is in the buffer zone $\overline{\Omega} \setminus \Omega$, the data term is set to a constant penalty ζ .

Our optimization approach assumes that the regularization term has the following form:

$$\rho_S(f) = \min\left(\rho(f^1) + \rho(f^2), \tau\right),$$
(4)

where f^1 , f^2 are the two components of vector f and $\rho(\cdot)$ is a penalty function, such as the L^1 norm or the Charbonnier penalty. Our formulation and the general solution strategy can accomodate non-convex functions ρ , such as the Lorentzian and the generalized Charbonnier penalties. The reduction of message passing complexity from quadratic to linear, described in Section 4.2, applies to such functions as well [9]. The highly efficient min-convolution algorithm described in Section 4.3 will assume that the function ρ is convex. Other linear-time algorithms can be used if this assumption doesn't hold [9].

Note that the regularization term (4) couples the horizontal and vertical components of the flow. We apply a Laplace weight to attenuate the regularization along color discontinuities:

$$w_{p,q} = \exp\left(-\frac{\|I_1(p) - I_2(q)\|}{\beta}\right)$$

4. Optimization

Objective (2) is a discrete Markov random field with a two-dimensional label space [5]. At first glance, global optimization of this model may appear intractable. The number of nodes and the number of labels are both in the tens of thousands. The most sophisticated prior application of discrete optimization to this problem resorted to pruning of the label space to bring the size of the problem under control [30]. We show that the full problem is tractable.

4.1. Message passing algorithm

The label space of the model is $[-\varsigma,\varsigma]^2 \cap \mathbb{Z}^2$. Let $N = |\Omega|$ be the number of nodes and let $M = (2\varsigma + 1)^2$ be the size of the label space. To optimize the model, we use TRW-S, which optimizes the dual of a natural linear programming relaxation of the problem [42, 24]. We choose TRW-S due to its effectiveness in optimizing models with large label spaces [40, 10]. Note that TRW-S optimizes the dual objective and will generally not yield the optimal solution to the primal problem.

For notational simplicity, we omit the weights $w_{p,q}$, although incorporating the weights into the presented method is straightforward. We first write down objective (2) as an equivalent discrete labeling problem. Let $L = [-\varsigma, \varsigma]^2 \cap \mathbb{Z}^2$ be the candidate flow vectors and $|L| = M = (2\varsigma + 1)^2$. We optimize the following objective with respect to the labeling $\mathbf{l} : \Omega \to L$:

$$\begin{aligned} \boldsymbol{\theta}(\mathbf{l}) &= \sum_{p \in \Omega} \theta_p(l_p) + \sum_{\{p,q\} \in \mathcal{N}} \theta_{pq}(l_p, l_q), \quad (5) \\ \theta_p(s) &= \rho_D(p, s, I_1, I_2), \\ \theta_{pq}(s, t) &= \rho_S \left(s - t\right). \end{aligned}$$

 θ are the potentials for the data and pairwise terms. Instead of directly minimizing objective (5), TRW-S maximizes a

lower bound that arises from a reparametrization of θ . $\tilde{\theta}$ is said to be a reparametrization of θ iff $\tilde{\theta}(1) \equiv \theta(1)$. TRW-S constructs reparameterizations of the following form:

$$\begin{split} \tilde{\theta}_p(s) &= \theta_p(s) + \sum_{\{p,q\} \in \mathcal{N}} m_{q \to p}(s) \\ \tilde{\theta}_{pq}(s,t) &= \theta_{pq}(s,t) - m_{q \to p}(s) - m_{p \to q}(t), \end{split}$$

where $m_{p \to q}$ is a message (a vector of size M) that pixel p sends to its neighbor q [24]. Given a reparameterization $\tilde{\theta}$, a lower bound for $\theta(\mathbf{l})$ can be obtained by summing the minima of all the potentials:

$$\Phi(\tilde{\boldsymbol{\theta}}) = \sum_{p \in \Omega} \min_{s} \tilde{\theta}_{p}(s) + \sum_{\{p,q\} \in \mathcal{N}} \min_{s,t} \tilde{\theta}_{pq}(s,t).$$

TRW-S maximizes $\Phi(\bar{\theta})$ by first iterating over all pixels in a given order (e.g., in scanline order or by sweeping a diagonal wavefront from one corner of the image to its antipode). When pixel p is reached, the following message update rule is applied to each $m_{p\to q}$ for which q has not been visited yet:

$$m_{p \to q}(t) = \min_{s} \left(\frac{1}{2} \left(\theta_p(s) + \sum_{r} m_{r \to p}(s) \right) - m_{q \to p}(s) + \theta_{pq}(s, t) \right).$$
(6)

The pixels are then visited in reverse order with analogous message update rules. This completes one forwardbackward pass, considered to be one iteration. A number of iterations are performed.

Given updated messages **m**, we can compute a solution 1 greedily [24]. We determine the labels sequentially in a given order. Upon reaching pixel p, we choose a label assignment l_p that minimizes $\theta_p(l_p) + \sum_{q < p} \theta_{pq}(l_p, l_q) + \sum_{p < q} m_{q \to p}(l_p)$, where p < q means that p precedes q in the order.

4.2. Complexity reduction

A brute-force implementation of a message update requires $O(M^2)$ operations as there are M elements in each message and computing each element directly requires O(M) operations according to update rule (6). We now show that a message update can be performed using O(M) operations in our model. This builds on the min-convolution acceleration scheme developed by Felzenszwalb and Huttenlocher [14, 15]. A general treatment of the one-dimensional case was presented by Chen and Koltun [9].

We begin by rewriting the message update rule (6) as

$$m_{p \to q}(t) = \min_{s} \left(\phi_{pq}(s) + \theta_{pq}(s, t) \right), \tag{7}$$

$$\phi_{pq}(s) = \frac{1}{2} \left(\theta_{p}(s) + \sum_{r} m_{r \to p}(s) \right) - m_{q \to p}(s).$$

Each $\phi_{pq}(s)$ can be computed using O(1) operations, thus ϕ_{pq} can be computed using O(M) operations in total. We now show that, given ϕ_{pq} , all elements of the message $m_{p\to q}$ can be computed in O(M) operations as well. Recall that $\theta_{pq}(s,t) = \rho_S(t-s)$ and that $\rho_S(\cdot)$ has the form given in equation (4). Rearranging terms, we obtain

$$m_{p \to q}(t) = \min \Big(\mathcal{D}_{pq}(t), T_{pq} \Big),$$

where

$$\mathcal{D}_{pq}(t) = \min_{s} \left(\phi_{pq}(s) + \rho(t^{1} - s^{1}) + \rho(t^{2} - s^{2}) \right), T_{pq} = \min_{s} \left(\phi_{pq}(s) + \tau \right).$$

 T_{pq} can be computed using O(M) operations given ϕ_{pq} . We now show that \mathcal{D}_{pq} can also be computed using O(M) operations in total. Note that s and t are 2D vectors. Abusing notation somewhat, we can rewrite $\mathcal{D}_{pq}(t)$ as a two-dimensional min-convolution:

$$\mathcal{D}_{pq}(t^1, t^2) = \min_{s^1, s^2} \left(\phi_{pq}(s^1, s^2) + \rho(t^1 - s^1) + \rho(t^2 - s^2) \right)$$
$$= \min_{s^2} \left(\min_{s^1} \left(\phi_{pq}(s^1, s^2) + \rho(t^1 - s^1) \right) + \rho(t^2 - s^2) \right).$$

This can be decomposed into two sets of $O(\sqrt{M})$ one-dimensional min-convolutions:

$$\mathcal{D}_{pq}(t^1, t^2) = \min_{s^2} \mathcal{D}_{pq|s^2}(t^1) + \rho(t^2 - s^2), \quad (8)$$

$$\mathcal{D}_{pq|s^2}(t^1) = \min_{s^1} \phi_{pq}(s^1, s^2) + \rho(t^1 - s^1).$$
(9)

For each s^2 , $\mathcal{D}_{pq|s^2}(t^1)$ can be computed for all t_1 by a 1D min-convolution. Then, for each t^1 , $\mathcal{D}_{pq}(t^1, t^2)$ can be computed for all t^2 by a 1D min-convolution. Each min-convolution can be evaluated in $O(\sqrt{M})$ operations, for a total complexity of O(M).

4.3. Further acceleration

A min-convolution has the following general form:

$$h(i) = \min_{i} g(j) + \rho(i-j).$$
 (10)

It is well-known that the min-convolution can be computed using O(n) operations, where $n = \sqrt{M} = 2\varsigma + 1$ [9]. However, commonly used algorithms require computing intersections of shifted copies of the function ρ . While each intersection can be computed in time O(1), this computation can be numerically intensive for some penalty functions. Since this computation is in the inner loop, it can slow the optimization down. We now review an alternative algorithm that can be used to compute the min-convolution without computing intersections. This algorithm relies on the assumption that ρ is convex, which is otherwise not necessary. Related algorithms are reviewed by Eppstein [13].

The algorithm is based on totally monotone matrix searching [1]. Let A be an $n \times n$ matrix, such that $A(i, j) = g(j) + \rho(i - j)$. Let $\operatorname{ind}_A(i)$ be the column index of the minimal element in the *i*th row of A. The min-convolution h can be defined as $h(i) = A(i, \operatorname{ind}_A(i))$. The challenge is to evaluate ind_A in time O(n) without explicitly constructing the matrix A.

The convexity of ρ implies that A is totally monotone. The totally monotone matrix search algorithm computes ind_A in O(n) operations by divide-and-conquer. The algorithm first constructs an $\frac{n}{2} \times n$ submatrix B by removing every other row of A. Then B is reduced to an $\frac{n}{2} \times \frac{n}{2}$ submatrix C by removing columns that do not contain minima of the rows of B. The minima ind_C are computed recursively, after which the missing elements of ind_A are filled in. As shown by Aggarwal et al. [1], all steps can be performed in time O(n). Crucially, all steps can be performed without explicitly constructing A.

5. Implementation

Parallelization. To reduce wall-clock time, we implemented a parallelized TRW-S solver. This general-purpose solver along with the rest of our implementation will be made freely available. At each step of TRW-S, a pixel is ready to be processed if all of its predecessors have already been updated during the current iteration. Thus at any time there is a wavefront of pixels that can be processed in parallel. A grid can be swept diagonally. In the first step only one node can be processed, but the size of the wavefront grows rapidly and all nodes on the wavefront can be processed in parallel. This parallelization scheme has previously been explored on special-purpose hardware for stereo matching [12]. We have implemented the scheme on generalpurpose processors. Our implementation is evaluated on a workstation with a 6-core Intel i7-4960X CPU. Parallelization with hyper-threading reduces the running time of each iteration of TRW-S from 256 to 39 seconds, a factor of 6.6. Since the size of the wavefront is $\Theta(\varsigma)$ for most of the iteration, increased hardware parallelism is expected to directly translate to reduction in wall-clock time. We also refer the reader to the concurrent work of Shekhovtsov et al. [35], who developed a parallelized energy minimization scheme that may be applicable to our setting.

Occlusion handling. Some pixels in I_1 may not have corresponding points in I_2 . The computed flow field on these occlusion pixels is likely incorrect. We adopt the common tactic of forward-backward consistency checking: compute the forward flow from I_1 to I_2 and the backward flow from I_2 to I_1 , and discard inconsistent matches [31]. Given the forward flow field **f** and the backward flow field




Figure 2. Postprocessing. (a) shows the average of two input images. (b) shows the optimized flow field after forward-backward consistency checking. (c) shows the result after EpicFlow interpolation. (e) and (f) show the corresponding EPE maps, truncated at 10 pixels.

f', the following criterion is used to determine whether a match is consistent. For each pixel p in I_1 and its match $(p + f_p)$ in I_2 , f_p is said to be consistent if there is a pair $(q + f'_q, q) \in I_1 \times I_2$ that is close to the pair $(p, p + f_p)$. Specifically, for each f_p , we check if there exists f'_q for which

$$||p - (q + f'_q)||^2 + ||(p + f_p) - q||^2 < \delta.$$

This test can be performed by finding nearest neighbors across two point sets: $\{(p, p + f_p)\}_{p \in \Omega}$ and $\{(q + f'_q, q)\}_{q \in \Omega}$.

Postprocessing. We optimize the model described in Section 3, remove inconsistent matches as described in the previous paragraph, and then interpolate the results to get subpixel-resolution flow. We use the EpicFlow interpolation scheme [32], which has become a common postprocessing step in recent state-of-the-art pipelines [2, 30]. Since an interpolation step is necessary to obtain subpixel-accurate flow, the discrete optimization need not operate at the highest resolution. We found that optimizing the presented model on 1/3-resolution images still yields state-of-the-art performance. We attribute this both to the power of the presented global optimization approach and to the effectiveness of the EpicFlow interpolation scheme. The postprocessing is illustrated in Figure 2.

6. Experiments

The presented approach is implemented in Matlab, with a C++ wrapper for the parallelized TRW-S solver. Our Matlab code is less than 50 lines long, not including the generalpurpose solver.

The experiments are performed on two challenging optical flow datasets, MPI Sintel [8] and KITTI 2015 [29]. We use a workstation with a 6-core Intel i7-4960X 3.6GHz CPU and 64GB of RAM. The computation of the 1.3 billion values in the unary cost volume takes 51 seconds. We use 3×3 patches for NCC in 1/3-resolution images. Performing 3 iterations of TRW-S using the general optimization framework described in Section 4 takes about 2 minutes on either Sintel or KITTI images, downsampled by a factor of 3, with any penalty function ρ . When the penalty function is the L^1 norm, we can accelerate the optimization further with the L^1 distance transform [15], which reduces the running time to about 30 seconds for 3 iterations of TRW-S. EpicFlow interpolation takes 3 seconds. For each dataset, we train the parameters on 5% of the training set by grid search. We use the same parameters for the 'final' and 'clean' sequences in the Sintel dataset.

6.1. Comparison to prior work

In experiments reported in this section, we use the L^1 norm for regularization ($\rho(x) = |x|$) and no truncation ($\tau = \infty$). This decision is motivated by the controlled experiments reported in Section 6.2.

MPI Sintel. MPI Sintel is a dataset for largedisplacement optical flow [8]. There are two types of sequences in the dataset, clean and final. The clean sequences exhibit a variety of illumination and shading effects including specular reflectance and soft shadows. The final sequences additionally have motion blur, depth of field, and atmospheric effects.

The experimental results are provided in Table 1. We use the 10 metrics reported by Bailer et al. [2], including all, noc, occ, d0-10, and s40+ for both clean and final test sequences. All the errors are measured as endpoint error (EPE), which is the Euclidean distance between the estimated flow vector and the ground truth. Since some error metrics are extremely close for different methods, and because the average EPE is sensitive to outliers (the top methods generally have errors of 20 to 40 pixels on a number

	Final pass					Clean pass				
	all	noc	occ	d0-10	s40+	all	noc	occ	d0-10	s40+
FlowFields [2]	5.810	2.621	31.799	4.851	33.890	3.748	1.056	25.700	2.784	23.602
FullFlow	5.895	2.838	30.793	4.905	35.592	3.601	1.296	22.424	2.944	20.612
DiscreteFlow [30]	6.077	2.937	31.685	5.106	36.339	3.567	1.108	23.626	3.398	20.906
EpicFlow [32]	6.285	3.060	32.564	5.205	38.021	4.115	1.360	26.595	3.660	25.859
TF+OFM [23]	6.727	3.388	33.929	5.544	39.761	4.917	1.874	29.735	3.676	31.391
NNF-Local [11]	7.249	2.973	42.088	4.896	44.866	5.386	1.397	37.896	2.722	36.342
PH-Flow [46]	7.423	3.795	36.960	5.550	44.926	4.388	1.714	26.202	3.612	27.997
Classic+NL [39]	9.153	4.814	44.509	7.215	60.291	7.961	3.770	42.079	6.191	57.374

Table 1. Endpoint errors of different methods on the MPI Sintel test set. This table lists the most accurate methods and the Classic+NL baseline. 'all' = over the whole image. 'noc' = non-occluded pixels. 'occ' = occluded pixels. 'd0-10' = within 10 pixels of an occlusion boundary. 's40+' = displacements larger than 40 pixels.

of challenging sequences), we highlight every method that achieves within 1% of the lowest reported error as one of the top methods according to that error metric.

Our approach outperforms EpicFlow [32], TF+OFM [23], NNF-Local [11], PH-Flow [46], and Classic+NL [39] on almost all metrics. Our approach ranks 2nd on the key EPE-all metric for both final and clean sequences. Compared to EpicFlow, our approach reduces EPE-all by 6.2% on the final sequences and by 12.5% on the clean sequences.

KITTI 2015. KITTI Optical Flow 2015 is an optical flow dataset that comprises outdoor images of dynamic scenes captured from a car [16, 29]. The car is equipped with a LiDAR sensor and color cameras. Ground-truth flow is obtained by rigid alignment of the static environment and by fitting CAD models to moving objects. Ground-truth correspondences are sparse. The dataset contains 200 training sequences and 200 test sequences. A flow vector is considered an outlier if its endpoint error is 3 pixels or higher. Table 2 lists the most accurate methods on this dataset, along with the classical Horn-Schunck algorithm for reference. Note that SOF [33] was developed concurrently with our work and uses substantially more information at training time, at the cost of generality.

	all	non-occluded
SOF [33]	16.81%	10.86%
DiscreteFlow [30]	22.38%	12.18%
FullFlow	24.26%	15.35%
EpicFlow [32]	27.10%	17.61%
DeepFlow [44]	29.18%	19.15%
Horn-Schunck [39]	42.18%	34.13%

Table 2. Accuracy of different methods on the KITTI 2015 test set. This table lists the percentage of outliers on all pixels and on non-occluded pixels.

Qualitative results. In Figure 4, we compare our visual results to EpicFlow and DiscreteFlow on three scenes from

MPI Sintel and three scenes from KITTI 2015. On MPI Sintel, our approach performs well on regions with large displacements (we rank first on s40+ in Table 1). This is also reflected in the visual results. See the flapping wings in scene 1 and the flying butterfly in scene 2. In scene 3, all three methods fail but our approach and DiscreteFlow recover more of the flow field than EpicFlow. On KITTI 2015, our approach is visually similar to DiscreteFlow in most street scenes (for example, scene 1). In some cases, our approach is visually more accurate (scene 2), but not on others (outliers on the white line in scene 3). Both our approach and DiscreteFlow are visually more accurate than EpicFlow.

6.2. Controlled experiments

The generality of the presented optimization framework enables a comprehensive evaluation of different data terms and regularization terms. We perform such an evaluation using 5% of the MPI Sintel training set (final pass). In all conditions, we optimize variants of the model presented in Section 3 using the method presented in Sections 4 and 5. We evaluate two data terms: the patch-based truncated NCC term given in equation (3) and the classical pixelwise Horn-Schunck data term given by the squared Euclidean distance in RGB color space. We also evaluate three penalty functions for the regularization term (equation 4): $L^1(\rho(x) = |x|)$, squared $L^2(\rho(x) = x^2)$, and Charbonnier $(\rho(x) = \sqrt{x^2 + \varepsilon^2}$, where $\varepsilon = 5$). For each penalty function, we evaluate a truncated regularizer (τ is determined by grid search) and a non-truncated convex form ($\tau = \infty$). All free parameters are determined by grid search.

The results are shown in Table 3, which provides the average EPE over the images used for the evaluation for each combination of the three factors (data term, penalty function, truncation). The results suggest that the data term is of primary importance: the patch-based truncated NCC term is much more effective than the pixelwise Horn-Schunck data term, irrespective of the regularizer. Note that the non-truncated HS+ L^2 condition corresponds to global optimiza-

	Truncated	Non-truncated
$NCC+L^1$	2.710	2.710
NCC+Charbonnier	2.883	2.888
NCC+ L^2	2.896	2.976
$HS+L^1$	5.972	6.523
HS+Charbonnier	5.847	6.181
$HS+L^2$	6.337	6.529

Table 3. Controlled evaluation of the data term, penalty function, and truncation. Lower is better. The patch-based NCC data term is much more effective than the pixelwise HS data term.

tion of the classical Horn-Schunck model. The results for the non-truncated NCC+ L^2 condition indicate that by replacing the pixelwise Horn-Schunck data term with patch-based truncated NCC, retaining the classical non-truncated quadratic regularizer, and globally optimizing the objective we come within 10% of the accuracy achieved by our top-performing variant. The key factors are global optimization and a patch-based data term.

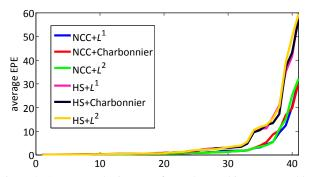


Figure 3. Average endpoint error for each tested image, sorted by magnitude in each condition. Lower is better. The tested images are sorted independently for each condition: for example, image #40 is not the same for different conditions.

Figure 3 provides a more detailed visualization of the results. For each condition, the figure shows the average endpoint error for each tested image, sorted by magnitude. This figure shows models with truncation in the regularizer. The plots indicate that for most tested images the accuracy achieved by global optimization is high in all conditions, irrespective of the tested factors. The different conditions, specifically the two data terms, are distinguished by their robustness when accuracy is low. The patch-based NCC data term limits the error on challenging images much more effectively than the pixelwise HS data term.

To summarize, the presented optimization approach was designed to support global optimization with very general data and regularization terms. The generality of the presented framework enabled a controlled evaluation of global optimization with different data terms and regularizers. The results indicate that within a global optimization framework the detailed form of the regularizer is less important than the data term, the classical quadratic regularizer yields competitive performance, and the highest accuracy is achieved using the L^1 penalty.

7. Conclusion

We have shown that optimizing a classical Horn-Schunck-type objective globally over full regular grids is sufficient to initialize continuous interpolation and obtain state-of-the-art accuracy on challenging modern optical flow benchmarks. In particular, this demonstrates that state-of-the-art accuracy on large-displacement optical flow estimation can be achieved without externally defined descriptors. The flow objective itself is sufficiently powerful to produce accurate mappings even in the presence of large displacements. We have shown that optimizing the objective globally over the full space of mappings between regular grids is feasible and that the regular structure of the space enables significant optimizations.

Our Matlab implementation is less than 50 lines long, excluding the general-purpose TRW-S solver. We hope that the simplicity of our approach will support further advances. More advanced data terms can easily be integrated into our global optimization framework and are likely to yield even more accurate results. In addition, we believe that there is scope for further improvement in continuous interpolation accuracy, building on the impressive performance of the interpolation scheme of Revaud et al. [32]. The output of the presented global optimization approach can serve as a canonical initialization for benchmarking such continuous interpolation schemes.

References

- A. Aggarwal, M. M. Klawe, S. Moran, P. W. Shor, and R. E. Wilber. Geometric applications of a matrix-searching algorithm. *Algorithmica*, 2, 1987. 4
- [2] C. Bailer, B. Taetz, and D. Stricker. Flow fields: Dense correspondence fields for highly accurate large displacement optical flow estimation. In *ICCV*, 2015. 1, 5, 6
- [3] S. Baker, D. Scharstein, J. P. Lewis, S. Roth, M. J. Black, and R. Szeliski. A database and evaluation methodology for optical flow. *IJCV*, 92(1), 2011.
- [4] M. J. Black and P. Anandan. The robust estimation of multiple motions: Parametric and piecewise-smooth flow fields. *Computer Vision and Image Understanding*, 63(1), 1996.
- [5] A. Blake, P. Kohli, and C. Rother. Markov Random Fields for Vision and Image Processing. MIT Press, 2011. 3
- [6] T. Brox, A. Bruhn, N. Papenberg, and J. Weickert. High accuracy optical flow estimation based on a theory for warping. In *ECCV*, 2004. 1
- [7] T. Brox and J. Malik. Large displacement optical flow: Descriptor matching in variational motion estimation. *PAMI*, 33(3), 2011.




Figure 4. Qualitative comparison on three scenes from the MPI Sintel training set (top) and three scenes from the KITTI 2015 training set (bottom). Two rows of images per scene. (a) shows the average of two input images. (b-d) show the flow fields, and (f-h) show the corresponding EPE maps, truncated at 10 pixels. The arrangement of images is the same for each scene.

- [8] D. J. Butler, J. Wulff, G. B. Stanley, and M. J. Black. A naturalistic open source movie for optical flow evaluation. In *ECCV*, 2012. 1, 5
- [9] Q. Chen and V. Koltun. Fast MRF optimization with application to depth reconstruction. In CVPR, 2014. 2, 3, 4
- [10] Q. Chen and V. Koltun. Robust nonrigid registration by convex optimization. In *ICCV*, 2015. 3
- [11] Z. Chen, H. Jin, Z. Lin, S. Cohen, and Y. Wu. Large displacement optical flow from nearest neighbor fields. In *CVPR*, 2013. 1, 6
- [12] J. Choi and R. A. Rutenbar. FPGA acceleration of Markov random field TRW-S inference for stereo matching. In *MEM-CODE*, 2013. 4
- [13] D. Eppstein. Sequence comparison with mixed convex and concave costs. J. Algorithms, 11(1), 1990. 4
- [14] P. F. Felzenszwalb and D. P. Huttenlocher. Efficient belief propagation for early vision. *IJCV*, 70(1), 2006. 3
- [15] P. F. Felzenszwalb and D. P. Huttenlocher. Distance transforms of sampled functions. *Theory of Computing*, 8(1), 2012. 2, 3, 5
- [16] A. Geiger, P. Lenz, C. Stiller, and R. Urtasun. Vision meets robotics: The KITTI dataset. *International Journal* of Robotics Research, 32(11), 2013. 2, 6
- [17] B. Glocker, T. H. Heibel, N. Navab, P. Kohli, and C. Rother. TriangleFlow: Optical flow with triangulation-based higherorder likelihoods. In *ECCV*, 2010. 2
- [18] B. Glocker, N. Paragios, N. Komodakis, G. Tziritas, and N. Navab. Optical flow estimation with uncertainties through dynamic MRFs. In *CVPR*, 2008. 2
- [19] B. Goldluecke, E. Strekalovskiy, and D. Cremers. Tight convex relaxations for vector-valued labeling. *SIAM J. Imaging Sciences*, 6(3), 2013. 2
- [20] T. Goldstein, X. Bresson, and S. Osher. Global minimization of Markov random fields with applications to optical flow. *Inverse Problems and Imaging*, 6(4), 2012. 2
- [21] F. Heitz and P. Bouthemy. Multimodal estimation of discontinuous optical flow using Markov random fields. *PAMI*, 15(12), 1993. 2
- [22] B. K. P. Horn and B. G. Schunck. Determining optical flow. *Artificial Intelligence*, 17(1-3), 1981.
- [23] R. Kennedy and C. J. Taylor. Optical flow with geometric occlusion estimation and fusion of multiple frames. In *EMM-CVPR*, 2015. 6
- [24] V. Kolmogorov. Convergent tree-reweighted message passing for energy minimization. *PAMI*, 28(10), 2006. 3
- [25] N. Komodakis, N. Paragios, and G. Tziritas. MRF energy minimization and beyond via dual decomposition. *PAMI*, 33(3), 2011. 2
- [26] J. Konrad and E. Dubois. Multigrid Bayesian estimation of image motion using stochastic relaxation. In *ICCV*, 1988. 2
- [27] K. J. Lee, D. Kwon, I. D. Yun, and S. U. Lee. Optical flow estimation with adaptive convolution kernel prior on discrete framework. In *CVPR*, 2010. 2
- [28] V. S. Lempitsky, C. Rother, S. Roth, and A. Blake. Fusion moves for Markov random field optimization. *PAMI*, 32(8), 2010. 2

- [29] M. Menze and A. Geiger. Object scene flow for autonomous vehicles. In CVPR, 2015. 1, 2, 5, 6
- [30] M. Menze, C. Heipke, and A. Geiger. Discrete optimization for optical flow. In *GCPR*, 2015. 1, 2, 3, 5, 6, 8
- [31] A. S. Ogale, C. Fermüller, and Y. Aloimonos. Motion segmentation using occlusions. *PAMI*, 27(6), 2005. 4
- [32] J. Revaud, P. Weinzaepfel, Z. Harchaoui, and C. Schmid. EpicFlow: Edge-preserving interpolation of correspondences for optical flow. In *CVPR*, 2015. 1, 5, 6, 7, 8
- [33] L. Sevilla-Lara, D. Sun, V. Jampani, and M. J. Black. Optical flow with semantic segmentation and localized layers. In *CVPR*, 2016. 6
- [34] A. Shekhovtsov, I. Kovtun, and V. Hlavác. Efficient MRF deformation model for non-rigid image matching. *Computer Vision and Image Understanding*, 112(1), 2008. 2
- [35] A. Shekhovtsov, C. Reinbacher, G. Graber, and T. Pock. Solving dense image matching in real-time using discretecontinuous optimization. In *Proc. Computer Vision Winter Workshop*, 2016. 4
- [36] M. V. Srinivasan. Honeybees as a model for the study of visually guided flight, navigation, and biologically inspired robotics. *Physiological Reviews*, 91(2), 2011. 1
- [37] F. Steinbrücker, T. Pock, and D. Cremers. Large displacement optical flow computation without warping. In *ICCV*, 2009. 2
- [38] E. Strekalovskiy, A. Chambolle, and D. Cremers. Convex relaxation of vectorial problems with coupled regularization. *SIAM J. Imaging Sciences*, 7(1), 2014. 1, 2
- [39] D. Sun, S. Roth, and M. J. Black. A quantitative analysis of current practices in optical flow estimation and the principles behind them. *IJCV*, 106(2), 2014. 1, 6
- [40] R. Szeliski, R. Zabih, D. Scharstein, O. Veksler, V. Kolmogorov, A. Agarwala, M. F. Tappen, and C. Rother. A comparative study of energy minimization methods for Markov random fields with smoothness-based priors. *PAMI*, 30(6), 2008. 3
- [41] C. Vogel, S. Roth, and K. Schindler. An evaluation of data costs for optical flow. In *GCPR*, 2013. 2
- [42] M. J. Wainwright, T. Jaakkola, and A. S. Willsky. MAP estimation via agreement on trees: message-passing and linear programming. *IEEE Transactions on Information Theory*, 51(11), 2005. 3
- [43] W. H. Warren. Self-motion: Visual perception and visual control. In *Perception of Space and Motion*. Academic Press, 1995. 1
- [44] P. Weinzaepfel, J. Revaud, Z. Harchaoui, and C. Schmid. DeepFlow: Large displacement optical flow with deep matching. In *ICCV*, 2013. 1, 6
- [45] L. Xu, J. Jia, and Y. Matsushita. Motion detail preserving optical flow estimation. *PAMI*, 34(9), 2012. 1
- [46] J. Yang and H. Li. Dense, accurate optical flow estimation with piecewise parametric model. In CVPR, 2015. 6
- [47] C. Zach. A principled approach for coarse-to-fine MAP inference. In CVPR, 2014. 2