Privacy-Preserving Human Activity Recognition from Extreme Low Resolution

Michael S. Ryoo^{1,2}, Brandon Rothrock³, Charles Fleming⁴, Hyun Jong Yang^{2,5}

¹Indiana University, Bloomington, IN

²EgoVid Inc., Ulsan, South Korea

³Jet Propulsion Laboratory, California Institute of Technology, Pasadena, CA

⁴Xi'an Jiaotong-Liverpool University, Suzhou, China

⁵Ulsan National Institute of Science and Technology, Ulsan, South Korea

mryoo@indiana.edu


Abstract

Privacy protection from surreptitious video recordings is an important societal challenge. We desire a computer vision system (e.g., a robot) that can recognize human activities and assist our daily life, yet ensure that it is not recording video that may invade our privacy. This paper presents a fundamental approach to address such contradicting objectives: human activity recognition while only using extreme low-resolution (e.g., 16x12) anonymized videos. We introduce the paradigm of inverse super resolution (ISR), the concept of learning the optimal set of image transformations to generate multiple low-resolution (LR) training videos from a single video. Our ISR learns different types of sub-pixel transformations optimized for the activity classification, allowing the classifier to best take advantage of existing high-resolution videos (e.g., YouTube videos) by creating multiple LR training videos tailored for the problem. We experimentally confirm that the paradigm of inverse super resolution is able to benefit activity recognition from extreme low-resolution videos.

Introduction

Cameras are becoming increasingly ubiquitous and pervasive. Millions of surveillance cameras are recording people's everyday behavior at public places, and people are using wearable cameras designed for lifelogging (e.g., GoPro and Narrative Clips) to obtain large collections of egocentric videos. Furthermore, robots at public places are equipped with multiple cameras for their operation and interaction.

Simultaneously, such abundance of cameras is also causing a big societal challenge: privacy protection from unwanted video recordings. We want a camera system (e.g., a robot) to recognize important events and assist human daily life by understanding its videos, but we also want to ensure that it is not intruding the user's or others' privacy. This leads to two contradicting objectives. More specifically, we want to (1) prevent the camera system from obtaining detailed visual data that may contain private information (e.g., faces), desirably at the hardware-level. Simultaneously, we want to (2) make the system capture as much detailed information as possible from its video, so that it understands surrounding objects and ongoing events for surveillance, lifelogging, and intelligent services.





(b) LR image with a different camera transformation

Figure 1: Even though LR images in both (a) and (b) are from the same original scene, because of the inherent limitation of pixels, the two LR images show very different visual structures when the camera projection is slightly different. The pixel values corresponding to objects (red box: a human / magenta box: a can) differ significantly in these two LR images, making their visual features also different.

There have been previous studies corresponding to such societal needs. Templeman et al. (2014) studied scene recognition from images captured with wearable cameras, detecting locations where the privacy needs to be protected (e.g., restrooms). This will allow the device to be automatically turned off at sensitive locations. One may also argue that limiting the device to only process/transfer feature information (e.g., HOG and CNN) instead of visual data will make it protect privacy. However, recent studies on feature "visualizations" (Vondrick et al. 2015) showed that it actually is possible to recover a good amount of visual information (i.e., images and videos) from the feature data. Furthermore, all these methods described above rely on software-level processing of original high-resolution videos (which may already contain privacy sensitive data), and there is a possibility of these original videos being snatched by cyber attacks.

A more fundamental solution toward the construction of a privacy-preserving vision system is the use of *anonymized* videos. Typical examples of anonymized videos are videos made to have extreme low resolution (e.g., 16x12) by using low resolution (LR) camera hardware, or based on image operations like Gaussian blurring and superpixel clustering (Butler et al. 2015). Instead of obtaining high-resolution videos and trying to process them, this direction simply limits itself to only obtain anonymized videos. The idea is that, if we are able to **develop reliable computer vision approaches that only utilize such anonymized videos**, we will be able to do the recognition while preserving privacy. Such a concept may even allow cameras that can intelligently select their resolution; it will use high-resolution cameras only when it is necessary (e.g., emergency), determined based on extreme low-resolution video analysis.

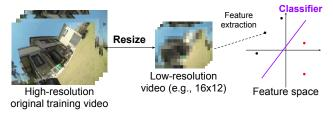
There were previous attempts under such paradigm: (Dai et al. 2015). This conventional approach was to resize the original training videos to fit the target resolution, making training videos to visually look similar to the testing videos. However, there is an intrinsic problem: because of natural limitations of what a pixel can capture in a LR video, features being extracted from LR videos change a lot depending on sub-pixel camera viewpoint changes even when they contain the exact same object/human: Figure 1. This makes the decision boundary learning unstable.

In this paper, we introduce the novel concept of inverse super resolution to overcome such limitations. Super resolution reconstructs a single high-resolution image from a set of low-resolution images. Inverse super resolution is the reverse of this process: we learn to generate a set of informative LR images from one HR image. Although it is natural to assume that the system obtains only one low-resolution 'testing' video for privacy protection, in most cases, the system has an access to a rich set of high-resolution 'training' videos publicly available (e.g., YouTube). The motivation behind inverse super resolution is that, if it really is true that a set of low-resolution images contains comparable amount of information to a high-resolution image, then we can also generate a set of LR training images from a HR image so that the amount of training information is maintained. Our approach learns the optimal set of LR transformations to make such generation possible, and uses the generated LR videos to obtain LR decision boundaries (Figure 2).

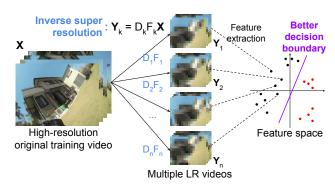
Related works

Human activity recognition is a computer vision area with a great amount of attention (Aggarwal and Ryoo 2011). There not only have been studies to recognize activities from YouTube-style videos (Ng et al. 2015) or surveillance videos, but also first-person videos from wearable cameras (Kitani et al. 2011; Pirsiavash and Ramanan 2012; Lee, Ghosh, and Grauman 2012; Li, Fathi, and Rehg 2013; Poleg, Arora, and Peleg 2014) and robots (Ryoo and Matthies 2013). However, they only focused on developing features/methods for more reliable recognition, without any privacy aspect consideration.

On the other hand, as mentioned in the introduction, there are research works whose goal is to specifically address privacy concerns regarding unwanted video taking. Templeman et al. (2014) designed a method to automatically detect locations where the cameras should be turned off. (Tran et



(a) Conventional low resolution learning framework



(b) Our proposed learning using inverse-super-resolution

Figure 2: A figure comparing (a) the conventional learning framework for low-resolution videos vs. (b) our learning framework using the proposed inverse super resolution.

al. 2016) was similar. Dai et al. (2015) studied human activity recognition from extreme low resolution videos, different from conventional activity recognition literature that were focusing mostly on methods for images and videos with sufficient resolutions. Although their work only focused on recognition from 3rd-person videos captured with static cameras, they showed the potential that computer vision features and classifiers can also work with very low resolution videos. However, they followed the 'conventional paradigm' described in Figure 2 (a), simply resizing original training videos to make them low resolution. (Shokri and Shmatikov 2015) studied privacy protection for convolutional neural networks (CNNs), but they consider the privacy protection only at the training phase and not at the testing phase, unlike ours.

Inverse super resolution

Inverse super resolution (ISR) is the concept of generating a set of low-resolution training images from a single high-resolution image, by 'learning' different image transforms optimized for the recognition task. Such transforms may include sub-pixel translation, scaling, rotation, and other affine transforms emulating possible camera motion.

Our ISR targets the realistic scenario where the system is prohibited from obtaining high-resolution videos in the *testing* phase due to privacy protection but has an access to a rich set of high-resolution training videos publicly available (e.g., YouTube). Instead of trying to enhance the resolution of the testing video (which is not possible with our scale factor x20), our approach is to make the system learn to benefit from high-resolution training videos by imposing multiple

different sub-pixel transformations. This enables us to better estimate the decision boundary in the low-resolution feature space, as illustrated in Figure 2.

From the super resolution perspective, this is a different way of using the super resolution formulation, whose assumption is that multiple LR images may contain a comparable amount of information to a single HR image. It is called 'inverse' super resolution since it follows the super resolution formulation, while the input and the output is the reverse of the original super resolution.

Inverse super resolution formulation

The goal of the super resolution process is to take a series of low resolution images Y_k , and generate a high resolution output image X (Yang and Huang 2010). This is done by considering the sequence of images Y_k to be different views of the high resolution image X, subject to camera motion, lens blurring, down-sampling, and noise. Each of these effects is modeled as a linear operator, and the sequence of low resolution images can be written as a linear function of the original high resolution image:

$$Y_k = D_k H_k F_k X + V_k, \quad k = 1 \dots n \tag{1}$$

where F_k is the motion transformation, H_k models the blurring effects, D_k is the down-sampling operator, and V_k is the noise term. X and Y_k are both images flattened into 1D vectors. In the original super resolution problem, none of these operators are known exactly, resulting in an ill-posed, ill-conditioned, and most likely rank deficient problem. Super resolution research focuses on estimating these operators and the value of X by adding additional constraints to the problem, such as smoothness requirements.

Our inverse super resolution formulation can be described as its inverse problem. We want to generate multiple (i.e., n) low resolution images (i.e., Y_k) for each high resolution training image X, by applying the optimal set of transforms F_k , H_k , and D_k . We can simplify our formulation by removing the noise term V_k and the lens blur term H_k , since there is little reason to further contaminate the resulting low-resolution images and confuse the classifiers in our case:

$$Y_k = D_k F_k X, \quad k = 1 \dots n. \tag{2}$$

In principle, F_k , the camera motion transformation, can be any affine transformation. We particularly consider combinations of shifting, scaling, and rotation transforms as our F_k . We use the standard average downsampling as our D_k .

The main technical challenge here is that we need to learn the set of different motion transforms $S = \{F_k\}_{k=1}^n$ from a very large pool, which is expected to maximize the recognition performance when applied to generate the training set for classifiers. Such learning should be done based on training data and should be dependent on the features and the classifiers being used, solving the optimization problem in the feature space.

Once S is learned, the inverse super resolution allows generation of multiple low resolution images Y_k from a single high resolution image X by following Equation 2. Low resolution 'videos' can be generated in a similar fashion to the case of images. We simply apply the same D_k and F_k for

each frame of the video X, and concatenate the results to get the new video Y_k .

Recognition with inverse super resolution

Given a set of transforms $S=\{F_k\}_{k=1}^n$, the recognition framework with our inverse super resolution is as follows: For each of original high resolution training video X_i , we apply Equation 2 to generate n number of $Y_{ik}=D_kF_kX_i$. Let us denote the ground truth label (i.e., activity class) of the video X_i as y_i . Also, we describe the feature vector of the video Y_{ik} more simply as x_{ik} . The features extracted from all LR videos generated using inverse super resolution become training data. That is, the training set T_n can be described as $T(S)=\cup_i\{\langle x_{ik},y_i\rangle\}_{k=0}^n$ where n is the number of LR training samples to be generated per original video. x_{i0} is the original sample resized to LR as is.

Based on T(S), a classification function f(x) with the parameters θ is learned. The proposed approach can cope with any types of classifiers in principle. In the case of SVMs with the non-linear kernels we use in our experiments,

$$f_{\theta}(x) = \sum_{j} \alpha_{j} y_{j} K(x, x_{j}) + b \tag{3}$$

where α_j and b are SVM parameters, x_j are support vectors, and K is the kernel function being used.

Transformation learning

In the previous section, we presented a new framework that takes advantage of LR training videos generated from HR videos assuming a 'given' set of transforms. In this section, we present methods to 'learn' the optimal set of such motion transforms $S = \{F_k\}_{k=1}^n$ based on video data. Such S learned from video data is expected to perform superior to transforms randomly selected or uniformly selected, which we further confirm in our experiments.

Method 1 - decision boundary matching

Here, we present a Markov chain Monte Carlo (MCMC)-based search approach to find the optimal set of transforms providing the ideal activity classification decision boundaries. The main idea is that, if we have an infinite number of transforms F_k generating LR training samples, we would be able to learn the best low-resolution classifiers for the problem. Let us denote such ideal decision boundary as f_{θ^*} . By trying to minimize the distance between f_{θ^*} and the decision boundary that can be learned with our transforms, we want to find a set of transformations S^* :

$$S^* = \underset{S}{\operatorname{arg\,min}} \left| f_{\theta^*} - f_{\theta(S)} \right|$$

$$\approx \underset{S}{\operatorname{arg\,min}} \sum_{x \in A} \left| f_{\theta^*}(x) - f_{\theta(S)}(x) \right| \qquad (4)$$
s.t. $|S^*| = n$

where $f_{\theta(S)}(x)$ is a classification function (i.e., a decision boundary) learned from the training set T(S) (i.e., LR videos generated using transforms in S). A is a validation set with activity videos, being used to measure the empirical similarity between two classification functions.

In our implementation, we further approximate the above equation, since learning $f_{\theta^*}(x)$ conceptually requires an infinite (or very large) number of transform filters F_k . That is, we assume $f_{\theta^*}(x) \approx f_{\theta(S_L)}(x)$ where S_L is a set with a large number of transforms. We also use S_L as the 'pool' of transforms we consider: $S \subset S_L$.

We take advantage of a MCMC sampling method with Metropolis-Hastings algorithm, where each MCMC action is adding or removing a particular motion transform filter F_k to/from the current set S^t . The transition probability a is defined as

$$a = \frac{\pi(S') \cdot q(S', S^t)}{\pi(S^t) \cdot q(S^t, S')}$$

$$(5)$$

where the target distribution $\pi(S)$ is computed by

$$\pi(S) \propto e^{-\sum_{x \in A} \left| f_{\theta^*}(x) - f_{\theta(S)}(x) \right|},\tag{6}$$

which is based on the arg min term of Equation 4. We model the proposal density $q(S', S^{(t)})$ with a Gaussian distribution $|S'| \sim N(n, \sigma^2)$ where n is the number of inverse super resolution samples we are targeting (i.e., the number of filters). The proposal S' is accepted with the transition probability a, and it becomes S^{t+1} once accepted.

Using the above MCMC formulation, our approach goes through multiple iterations from $S^0 = \{\}$ to S^m where m is the number of maximum iterations we consider. Based on the sampled S^0, \ldots, S^m , the one with the maximum $\pi(S)$ value is finally chosen as our transforms: $S^* = \arg\max_{S^t} \pi(S^t)$ with the condition $|S| \leq n$.

Method 2 - maximum entropy

In this subsection, we propose an alternative methodology to learn the optimal set of transform filters S^* . Although the above methodology of directly comparing the classification functions provides us a good solution for the problem, a fair number of MCMC sampling iterations is needed for a reliable solution. It also requires a separate validation set A, which often means that the system is required to split the provided training set into the real training set and the validation set. This makes the transformation set learning itself to use less training data in practice.

Here, we present another approach of using the *entropy* measure. Entropy is an information-theoretic measure that represents the amount of information needed, and it is often used to measure uncertainty (or information gain) in machine learning (Settles 2010). Our idea is to learn the set S^* by iteratively finding transform filters $F_{1\cdots n}$ that will provide us the maximum amount of information gain when applied to the (original HR) training videos we have.

We formulate the problem similar to the active learning problem. At each iteration, we select F_k that will generate new LR samples with the most uncertainty (i.e., maximum entropy) measured based on the current classifier trained with the current set of transforms: $f_{\theta(S^t)}$. Adding such samples to the training set makes the new classifier to have the most information gain. That is, we iteratively update our set

as
$$S^{t+1} = S^t \cup \{F_*^t\}$$
 where
$$F_*^t = \arg\max_k \sum_i H(D_k F_k X_i)$$

$$= \arg\max_k - \sum_i \sum_j P_{\theta(S^t)}(y_j | D_k F_k X_i)$$

$$\log P_{\theta(S^t)}(y_j | D_k F_k X_i).$$
(7)

Here, X_i is each video in the training set, and $P_{\theta(S^t)}$ is the probability computed from the classifier $f_{\theta(S^t)}$. We are essentially searching for the filter that will provide the largest amount of information gain when added to the current transformation set S^t . More specifically, we sum the entropy H (i.e., uncertainty) of all low resolution training videos that can be generated with the filter F_k : $H(D_kF_kX_i)$.

The approach iteratively adds one transform F_*^t at every iteration t, which is the greedy strategy based on the entropy measure, until it reaches the nth round: $S^* = S^n$. Notice that such entropy can be measured with any videos with/without ground truth labels. This makes the proposed approach suitable for the unsupervised (transform) learning scenarios as well.

Experiments

We confirm the effectiveness of inverse super resolution using low resolution version (16x12 and 32x24) of three different datasets (HMDB, DogCentric, and JPL-Interaction).

Resized datasets

We selected three public datasets and resized them to obtain low resolution (e.g., 16x12) videos.

HMDB dataset (Kuehne et al. 2011) is a dataset popularly used for video classification. It is composed of videos with 51 different action classes, containing \sim 7000 videos. The videos include short clips, mostly from movies, obtained from YouTube. DogCentric dataset (Iwashita et al. 2014) and JPL-Interaction dataset (Ryoo and Matthies 2013) are the first-person video datasets taken with wearable/robot cameras. They are smaller scale datasets, having ~ 200 videos and ~ 10 activity classes. DogCentric activity dataset is composed of first-person videos taken from a wearable camera mounted on top of a dog interacting with humans and surroundings. The dataset contains a significant amount of ego-motion, and it serves as a benchmark to test whether an approach is able to capture information in activities while enduring/capturing strong camera ego-motion. JPL-Interaction dataset contains human-robot activity videos taken from a robot's point-of-view.

We emphasize once more that we made all these videos in the datasets have significantly lower resolution (Figure 3), which is a much more challenging setting compared to the original datasets with their full resolution. Our main video resolution setting was 16x12, and we also tested the resolution of 32x24. For the resizing, we used the approach of averaging pixels in the original high-resolution videos that fall within LR pixel boundaries. A video cropping was used for the videos with non-4:3 aspect ratio.



(a) Videos from HMDB dataset resized to 16x12



(b) Videos from DogCentric dataset resized to 16x12



(c) Videos from JPL-Interaction dataset resized to 16x12

Figure 3: The original resolution videos (top) and their 16x12 resized videos (bottom) from the three datasets used. We can confirm that the videos are properly anonymized (i.e., we cannot distinguish human faces) by resizing them to extreme low resolution, but activity recognition from them is becoming more challenging due to the loss of details.

Implementation

Feature descriptors/representation: We extracted three different types of popular video features and tested our inverse super resolution with each of them and their combinations. The three features are (i) histogram of oriented gradients (HOG), (ii) histogram of optical flows (HOF), and (iii) convolutional neural network (CNN) features. These feature descriptors were extracted from each frame of the video. In order to make the CNN handle our low-resolution frames, we newly designed and utilized a 3-layer network with dense convolution and minimal pooling, illustrated in Figure 4. Next, we use Pooled Time Series (PoT) feature representation (Ryoo, Rothrock, and Matthies 2015) with temporal pyramids of level 1 or 4 on top of these four descriptors.

Classifier: Standard SVM classifiers with three different kernels were used: a linear kernel and two non-linear multichannel kernels (χ^2 and the histogram-intersection kernels).

Baselines: The conventional approach for low resolution activity recognition is to simply resize original training videos to fit the target resolution (Figure 2 (a)). We use this as our baseline, while making it utilize the identical features and representation. The parameters were tuned for each system individually. In addition, we implemented the *data augmentation* (DA) approach similar to (Karpathy et al. 2014) that

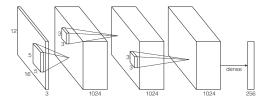


Figure 4: CNN architecture for extracting 256-D features from very low resolution images.

Table 1: Performances (%) of different methods tested with 16x12 DogCentric dataset, using three different kernels. n=16 and PoT level 1 was used with all features. Standard deviations were ~ 0.3 , and the behaviors were very consistent.

	Linear	χ^2	Histogram
Baseline (PoT)	58.47	63.33	58.98
DA	60.86	63.36	62.08
DA + rotation	60.94	64.17	62.85
Uniform	60.56	63.95	62.29
ISR-method1	61.73	64.85	63.35
ISR-method2	61.96	64.91	63.61

randomly selects LR transformations to increase the number of training samples. We added random rotation transformations to the data augmentation as well (DA+rotation), and also tested the uniform transformation selection strategy.

Evaluation

We conducted experiments with the videos downsampled to 16x12 (or 32x24) as described above. We followed the standard evaluation setting for each of the datasets. In the HMDB experiment, we used the provided 3 training/testing splits and performed the 51-class classification. In the experiments with the DogCentric dataset, multiple rounds of random half-half training/test splits were used to measure the accuracy. In the case of JPL-Interaction dataset with robot videos, 12-fold leave-one-set-out cross validation was used.

16x12 DogCentric dataset In this experiment, we used 4 types of features, 3 different types of kernels (i.e., linear, χ^2 , and histogram-intersection), and 6 different settings for the number of LR samples generated per original video (i.e., n). For each of the settings, five different types of sample generation methods were tested: data augmentation, data augmentation with rotations, uniform sampling, and our ISR transform learning methods (method1 and method2).

Figure 5 shows the results of our ISR tested with multiple different features while using a linear kernel, and Table 1 shows the results with three different kernels. We are able to observe that our method1 always performs superior to conventional approaches including data augmentation or uniform transform selection, very reliably. Our method2 performance was less consistent due to that it only uses information gain instead of taking advantage of sample ground truth labels when learning transforms. Nevertheless, method2 showed an overall performance meaningfully superior to the other approaches (e.g., method2 - 62.0 vs. data augmentation - 60.9 with a linear kernel).

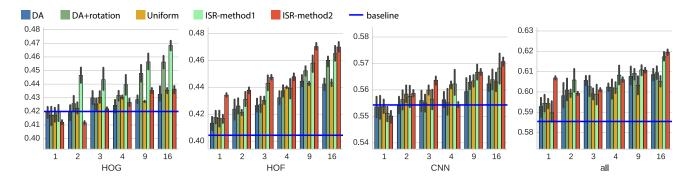


Figure 5: Experimental results with different features on 16x12 DogCentric dataset. X-axis shows the number of LR samples obtained using ISR or data augmentation (i.e., n), and Y-axis is the classification accuracy (%). The blue horizontal line in each plot shows the activity classification performance without ISR. ISR shows a superior performance in all cases.

Table 3: HMDB performances with and without our ISR. Classification accuracies (%) on 16x12 and 32x24 are reported. We show means and standard deviations of repeated experiments. The best performance per feature is indicated with bold.

-	16x12 video resolution			32x24 video resolution						
	base	ISR n=1	ISR n=2	ISR n=4	ISR n=9	base	ISR n=1	ISR n=2	ISR n=4	ISR n=9
HOG	18.05±0.45	19.05±0.83	19.81±0.45	20.36±0.37	20.76±0.12	20.91±0.39	22.41±0.46	22.65±0.21	23.06±0.21	23.50±0.14
HOF	12.14±0.74	13.28±0.43	13.91±0.40	14.35 ± 0.23	14.68±0.36	16.62±0.40	17.66±0.32	18.26 ± 0.39	18.98 ± 0.38	19.46±0.26
CNN	18.95±0.45	19.78±0.36	20.10±0.26	20.61 ± 0.20	20.81±0.21	18.99±0.12	20.00±0.22	20.22±0.43	20.66±0.19	20.97±0.12
all	26.57±0.21	27.58±0.34	28.17±0.49	28.68±0.18	28.51±0.08	28.52±0.20	30.59±0.21	31.15±0.19	31.97±0.13	32.15±0.12

Table 2: 16x12 DogCentric dataset result comparison: Notice that (Wang and Schmid 2013) was not able to extract any trajectories from 16x12 videos. For the PoT and our ISR, we are reporting the result with χ^2 kernel with PoT level 4.

Approach	Resolution	Accuracy
Iwashita et al. (2014)	320x240	60.5 %
Wang and Schmid (2013)	320x240	67.6 %
PoT (Ryoo et al. 2015)	320x240	73.0 %
Iwashita et al. (2014)	16x12	46.2 %
Wang and Schmid (2013)	16x12	10.0 %
PoT (HOG + HOF + CNN)	16x12	64.6 %
ISR $(n = 16)$	16x12	67.4 %

Table 2 compares our approach with other state-of-the-art approaches. The best performance report on the DogCentric dataset is 73% with 320x240 videos using the PoT feature representation (Ryoo, Rothrock, and Matthies 2015), but this method only obtains the accuracy of 64.6% with 16x12 anonymized videos. Our inverse super resolution is further improving it to 67.4% while using the same features, representation, and classifier.

Tiny-HMDB dataset: 16x12 and 32x24 Table 3 shows the results with our ISR-method2. The result clearly suggests that inverse super resolution improves low resolution video recognition performances in all cases. Even with a small number of additional ISR samples (e.g., n=2), the performance improved by a meaningful amount compared to the same classifier without inverse super resolution. Naturally, the classification accuracies with 32x24 videos were

higher than those with 16x12. CNN performances were similar in both 16x12 and 32x24, since our CNN takes 16x12 resized videos as inputs.

Notice that even with 16x12 downsampled videos, where visual information is lost and the use of trajectory-based features are prohibited, our methods were able to obtain performance superior to several previous methods such as the standard HOF/HOG classifier (20.0% (Kuehne et al. 2011)) and ActionBank (26.9% (Sadanand and Corso 2012)). That is, although we are extracting features from 16x12 videos where a person is sometimes as small as a few pixels, it is performing superior to certain methods using the original HR videos (i.e., videos larger than 320x240). The approach (Wang and Schmid 2013) obtaining state-of-the-art performance of 57.2% with 320x240 HR videos got the performance of $\sim 2\%$ in LR videos, since no trajectories could be extracted from 16x12 or 32x24.

16x12 JPL-Interaction dataset We also conducted experiments with the segmented version of JPL-Interaction dataset (Ryoo and Matthies 2013), containing robot-centric videos. Figure 3 (c) shows examples of its 16x12 version, where we can observe that human faces are anonymized.

Table 4 shows the results. We are able to confirm once more that the proposed concept of inverse resolution benefits low resolution video recognition. Surprisingly, probably due to the fact that each activity in the dataset shows very distinct appearance/motion different from the others, we were able to obtain the activity classification accuracy comparable to the state-of-the-arts while only using 16x12 extreme low resolution videos.

Table 4: Recognition performances of our approach tested with 16x12 resized JPL-Interaction dataset. Although our result is based on extremely low resolution 16x12 videos, it obtained comparable performance to the other methods (Ryoo and Matthies 2013; Wang and Schmid 2013; Narayan, Kankanhalli, and Ramakrishnan 2014) tested using much higher resolution 320x240 videos.

Approach	Resolution	Accuracy
Ryoo and Matthies (2013)	320x240	89.6 %
Wang and Schmid (2013)	320x240	96.1 %
Narayan et al. (2014)	320x240	96.7 %
Ryoo and Matthies (2013)	16x12	74.5 %
PoT	16x12	92.9 %
Ours (PoT + ISR)	16x12	96.4 %

Conclusion

We present an *inverse super resolution* method for improving classification performance on extreme low resolution video. We experimentally confirm its effectiveness using three different public datasets. The overall recognition was particularly successful with first-person video datasets, where capturing ego-motion is the most important. Our approach is also computationally efficient in practice, requiring learning iterations linear in the number of ISR samples when using our method 2. In contrast, to achieve similar performance with traditional data augmentation, an order of magnitude more examples are needed (e.g., n=16 vs. n=175).

Discussions

One natural question is whether the resolution in our testing videos is small enough to prevent the human/machine recognition of faces (i.e., whether our videos are really privacy-preserving videos).

The state-of-the-art low resolution face recognition (i.e., face identification) algorithm using convolutional neural networks (Wang et al. 2016) obtained around 50~60% accuracy with 16x16 human face images. This 50~60% classification accuracy is based on the dataset with 180 subjects, and the performance is expected to go even lower in realworld environments with more subjects to be considered for the classification. On the other hand, in our extreme low resolution videos (i.e., 16x12 videos), the resolution of human face is at most 5x7. In often cases, the face resolution was as small as 2x2 or even 1x1. This suggests that reliable face recognition from our extreme low resolution videos will be difficult for both machines and humans. Furthermore, there is a user study (Butler et al. 2015) reporting that anonymizing videos in a way similar to what we have done significantly lowers human's privacy sensitivity.

Another relevant question is whether enhancing the resolution of the testing video (i.e., recovering high resolution faces from LR images) is possible with our extreme LR videos. In order to confirm that such recovery is not possible due to the information loss, we applied the state-of-the-art deep learning-based recovery approach (Kim, Lee, and Lee 2016) to the video frames. Figure 6 illustrates the



Figure 6: Example resolution enhancement attempts using (Kim, Lee, and Lee 2016). We can observe that face details are not being recovered properly, even after the x4 scale enhancement. This is particularly so with our 16x12 videos.

results. Notice that these images are based on the scale factor of x4. Any attempt with the higher scale factor gave us worse results. We observe that this deep learning-based resolution enhancement is not recovering the face details, particularly in 16x12 videos. The algorithm sharpens the edges compared to bicubic interpolation, but fails to recover actual details.

Acknowledgement

Ryoo and Yang's research in this work was conducted as a part of EgoVid Inc.'s research activity on privacy-preserving computer vision. Ryoo and Yang are the corresponding authors.

References

- Aggarwal, J. K., and Ryoo, M. S. 2011. Human activity analysis: A review. *ACM Computing Surveys* 43:16:1–16:43.
- Butler, D. J.; Huang, J.; Roesner, F.; and Cakmak, M. 2015. The privacy-utility tradeoff for remotely teleoperated robots. In *ACM/IEEE International Conference on Human-Robot Interaction*, 27–34.
- Dai, J.; Saghafi, B.; Wu, J.; Konrad, J.; and Ishwar, P. 2015. Towards privacy-preserving recognition of human activities. In *ICIP*.
- Iwashita, Y.; Takamine, A.; Kurazume, R.; and Ryoo, M. S. 2014. First-person animal activity recognition from egocentric videos. In *ICPR*.
- Karpathy, A.; Toderici, G.; Shetty, S.; Leung, T.; Sukthankar, R.; and Fei-Fei, L. 2014. Large-scale video classification with convolutional neural networks. In *CVPR*.
- Kim, J.; Lee, J. K.; and Lee, K. M. 2016. Deeply-recursive convolutional network for image super-resolution. In *CVPR*.
- Kitani, K. M.; Okabe, T.; Sato, Y.; and Sugimoto, A. 2011. Fast unsupervised ego-action learning for first-person sports videos. In *CVPR*.
- Kuehne, H.; Jhuang, H.; Garrote, E.; Poggio, T.; and Serre, T. 2011. HMDB: a large video database for human motion recognition. In *ICCV*
- Lee, Y. J.; Ghosh, J.; and Grauman, K. 2012. Discovering important people and objects for egocentric video summarization. In *CVPR*.
- Li, Y.; Fathi, A.; and Rehg, J. M. 2013. Learning to predict gaze in egocentric video. In *ICCV*.
- Narayan, S.; Kankanhalli, M. S.; and Ramakrishnan, K. R. 2014. Action and interaction recognition in first-person videos. In *CVPRW*.
- Ng, J. Y.; Hausknecht, M. J.; Vijayanarasimhan, S.; Vinyals, O.; Monga, R.; and Toderici, G. 2015. Beyond short snippets: Deep networks for video classification. In *CVPR*.
- Pirsiavash, H., and Ramanan, D. 2012. Detecting activities of daily living in first-person camera views. In *CVPR*.
- Poleg, Y.; Arora, C.; and Peleg, S. 2014. Temporal segmentation of egocentric videos. In *CVPR*.
- Ryoo, M. S., and Matthies, L. 2013. First-person activity recognition: What are they doing to me? In *CVPR*.
- Ryoo, M. S.; Rothrock, B.; and Matthies, L. 2015. Pooled motion features for first-person videos. In *CVPR*.
- Sadanand, S., and Corso, J. 2012. Action bank: A high-level representation of activity in video. In *CVPR*.
- Settles, B. 2010. Active learning literature survey. *University of Wisconsin, Madison* 52(55-66):11.
- Shokri, R., and Shmatikov, V. 2015. Privacy-preserving deep learning. In *ACM Conference on Computer and Communications Security (CCS)*.
- Templeman, R.; Korayem, M.; Crandall, D.; and Kapadia, A. 2014. PlaceAvoider: Steering first-person cameras away from sensitive spaces. In *Network and Distributed System Security Symposium (NDSS)*.
- Tran, L.; Kong, D.; Jin, H.; and Liu, J. 2016. Privacy-cnh: A framework to detect photo privacy with convolutional neural network using hierarchical features. In *AAAI*.
- Vondrick, C.; Khosla, A.; Pirsiavash, H.; Malisiewicz, T.; and Torralba, A. 2015. Visualizing object detection features. *arXiv* 1502.05461.

- Wang, H., and Schmid, C. 2013. Action recognition with improved trajectories. In *ICCV*.
- Wang, Z.; Chang, S.; Yang, Y.; Liu, D.; and Huang, T. S. 2016. Studying very low resolution recognition using deep networks. In *CVPR*.
- Yang, J., and Huang, T. 2010. Image super-resolution: historical overview and future challenges. In Milanfar, P., ed., *Super-resolution imaging*. CRC Press.