On Optimizing Cooperative Cognitive User Performance under Primary QoS Constraints

Adel M. Elmahdy[†], Amr El-Keyi[†], Tamer ElBatt^{†§} and Karim G. Seddik^{*}

†Wireless Intelligent Networks Center (WINC), Nile University, Giza, Egypt.

§Dept. of EECE, Faculty of Engineering, Cairo University, Giza, Egypt.

*Electronics and Communications Engineering Department, American University in Cairo, New Cairo 11835, Egypt.

Email: adel.elmahdy@ieee.org, aelkeyi@nu.edu.eg, telbatt@ieee.org, kseddik@aucegypt.edu

Abstract-We study the problem of optimizing the performance of cognitive radio users with opportunistic real-time applications subject to primary users quality-of-service (QoS) constraints. Two constrained optimization problems are formulated; the first problem is maximizing the secondary user throughput while the second problem is minimizing the secondary user average delay, subject to a common constraint on the primary user average delay. In spite of the complexity of the optimization problems, due to their non-convexity, we transform the first problem into a set of linear programs and the second problem into a set of quasiconvex optimization problems. We prove that both problems are equivalent with identical feasible sets and optimal solutions. We show, through numerical results, that the proposed cooperation policy represents the best compromise between enhancing the secondary users QoS and satisfying the primary users QoS requirements.

I. INTRODUCTION

The concept of cognitive radio was stimulated by the problem of severe underutilization of the licensed spectrum, in addition to the spectrum scarcity [1]. The cognitive radio technology aims at exploiting the spectrum holes and, hence, efficiently utilizing the precious wireless spectrum. Cognitive radio networks consist of licensed primary users (PUs), who may not transmit data the whole time, and unlicensed secondary users (SUs) having sensing capability of the spectrum in order to detect and exploit the spectrum holes for the transmission of their packets. The coexistence of SUs with PUs is subject to the condition that a certain level of QoS is guaranteed to the PUs.

The notion of cooperative wireless communications hinges on the broadcast nature of the wireless medium. A data transmission between a source and a destination might be received and decoded by intermediate nodes that could act as "relays" [2], [3]. One of the advantages of cooperative communications is improving the performance of wireless networks since the relay can retransmit packets that are not successfully decoded by the destination. A significant part of the literature was dedicated to studying the idea of cooperative communications from the perspective of the physical (PHY) layer, e.g., [4], [5]. On the other hand, leveraging cooperative communications

This work was made possible by grants number NPRP 4-1034-2-385 and NPRP 5-782-2-322 from the Qatar National Research Fund (a member of Qatar Foundation). The statements made herein are solely the responsibility of the authors

within the context of cognitive radio networks has promised considerable performance gains and has been studied in the literature at the medium access control (MAC) layer. Recently, there has been growing interest in cognitive relaying networks where the SU can assist the PU in delivering its packets to the destination, e.g., [6]-[10]. Such cooperation would be beneficial to both the PU and the SU. The PU will reliably transmit its packet to the destination through the SU when the data is lost over the direct link. Therefore, the number of time slots, in which the SU can access the channel and transmit its own packets, will increase. For example, a cognitive interference channel is studied in [6] where the SU acts as a relay for the PU traffic. A power allocation scheme at the SU is designed in order to maximize the stable throughput of the secondary link for a fixed throughput of the primary link. It should be noted that the optimization problem does not impose any constraints on the average packet delay encountered by the PU. In [7], two cooperative cognitive multiple-access protocols are proposed in a network that consists of M source terminals, a relay node, and a common destination node. The performance gains of the proposed protocols over conventional relaying strategies are demonstrated in terms of the maximum stable throughput region and the delay performance. In [8], the stable throughput region is characterized for a cooperative cognitive network with a fixed scheduling probability. Specifically, the secondary link is allowed to share the channel along with the primary link, and the secondary node cooperatively relays those packets that it decodes successfully from the primary node, but are not decoded by the primary destination.

The motivation of this paper is the emergence of opportunistic real-time (ORT) traffic in cognitive radio networks, in general, and cooperative cognitive radio networks in particular. This arises in operating regimes where the PUs and SUs are using multimedia applications, demanding high throughput and stringent delay requirements. An example from the cooperative communications perspective is a protocol-level cooperation, proposed in [11], for a wireless multiple-access system with probabilistic transmission success. The system comprises N users and a common destination. Each user is considered as a source and, at the same time, a potential relay. For the two-user case, user 1 has one queue for its own packets while user 2 has two queues; one for its own packets and the other for the relayed packets from user 1. The proposed cooperation

policy always gives user 1 higher priority than user 2 to access the channel and transmit its packets. The shortcoming of applying this policy in the framework of cooperative cognitive radio networks is giving strict priority to user 1 (PU) packets, possibly yielding average PU packet delay much stricter than it can tolerate (i.e., over designing the system for the PU). In other words, according to this policy, user 2 (or SU) packets may experience severe delay while PU packets can tolerate higher delays (e.g., delay-insensitive traffic).

Another example from the perspective of cognitive relaying is a non-work-conserving (non-WC) cooperation policy, proposed in [9], for a cooperative cognitive radio network with two tunable parameters. The first one is the probabilistic relaying parameter (i.e., probabilistic admission control of the PU packets in the SU relaying queue), and the second one is the randomized service parameter at the SU (i.e., probabilistic selection between two queues; one for the SU packets and the other for the relayed PU packets). The fundamental delaythroughput tradeoff is studied and two optimization problem are formulated; the first problem is to minimize the average packet delay encountered by the PU subject to queues stability constraints. The second problem is to minimize the average packet delay encountered by the SU subject to the same constraints. It should be noted that the problem of optimizing the SU performance does not take into consideration the the average delay of the PU. Thus, the optimal values of the randomized service and probabilistic relaying parameters result in severe delay for the PU packets. It is needless to mention that the essence of cognitive radio networks is maintaining a certain level of QoS for the PU while serving the SU. In [10], the authors characterize the stable throughput region of the system in [9] when the relaying queue at the SU has limited capacity. In addition, the packet admission and queue selection probabilities are dependent on the relaying queue length at each time slot.

In summary, the portion of time at which the PU uses delay-insensitive traffic (e.g., web browsing), the PU can tolerate some delay to provide better quality to the SU delay-sensitive traffic (e.g., video streaming) in exchange for some incentives. Therefore, the network resources are efficiently utilized and the cognitive user performance is optimized with primary user QoS provisioning.

Unlike [9]–[11], this paper optimizes the QoS of real-time applications of SUs while preserving the QoS of PUs in cooperative cognitive radio networks. The main contributions of this paper are as follows. We formulate two distinct optimization problems. The first problem maximizes the SU throughput while the second problem minimizes the average packet delay encountered by the SU. Both problems are subject to a constraint on the average delay encountered by the PU packets. Although the formulation of each problem yields a non-convex optimization problem, the first problem is transformed into a set of linear programs, whereas the second problem is transformed into a set quasiconvex optimization problems. In addition, we prove that the problem of optimizing the SU throughput is equivalent to optimizing the SU delay for

the studied system and they have the same feasible solution set. The numerical results show that the proposed optimal cooperation policy guarantees that the throughput and the average packet delay of the SU are enhanced, while honoring the average PU packet delay constraint.

The rest of this paper is organized as follows. The system model is given in Section II. The SU throughput and the average SU packet delay are characterized in Section III. The problem of optimizing the SU performance subject to a constraint on the PU delay is formulated and solved in Section IV. The numerical results are presented and discussed in Section V. Finally, the paper is concluded in Section VI.

II. SYSTEM MODEL

We consider the cooperative cognitive radio network depicted in Fig. 1. The network comprises two users (e.g., two mobile stations), a PU and a SU, and a common destination (e.g., a base station). The PU is equipped with a queue, Q_p , for the primary user packets. On the contrary, the SU has two queues, Q_s and Q_{sp} . Q_s is intended for the secondary user packets, whereas Q_{sp} is intended for the packets that are overheard, decoded and enqueued from the PU. All queues are assumed to be of infinite length. The assumption of infinite queue length is reasonable when the queue size is much larger than the packet size.

We assume a time-slotted system where the transmission of a packet takes exactly one time slot. The packet arrival processes at Q_p and Q_s are modelled as Bernoulli random processes with rates λ_p and λ_s packets per time slot, respectively, where $0 \le \lambda_p \le 1$ and $0 \le \lambda_s \le 1$. The packet arrival processes are assumed independent from each other and packet arrivals at each queue are independent and identically distributed (i.i.d.) across time slots. The evolution of the length of the j^{th} queue is characterized as

$$Q_j^{t+1} = \left(Q_j^t - Y_j^t\right)^+ + X_j^t, \text{ for } j \in \{p, sp, s\}, \qquad (1)$$

where $(\cdot)^+ = \max(\cdot,0)$. Q_j^t denotes the number of packets of the j^{th} queue at time slot t. X_j^t and Y_j^t are binary random variables that represent the number of packets that arrive at (or depart from) the j^{th} queue at time slot t, respectively. A positive acknowledgment packet (ACK) is sent by a receiving node that successfully decodes a packet, and it is heard by all other nodes in the network. In the cooperative cognitive radio network illustrated in Fig. 1, an ACK is sent from either the destination or the SU. The length of an ACK is assumed to be very short compared to the slot duration. It is also assumed that the errors as well as the delay in the acknowledgment feedback channel are negligible. This assumption is justified by employing low rate codes in the feedback channel.

The prime causes of the degradation of wireless link quality are multipath fading, additive noise, and signal attenuation. We assume that the random processes modeling the channel gains and noise are stationary. The probability of wireless link outage is the probability that the transmission rate of a source exceeds the instantaneous link capacity. For fixed-rate transmission over the primary and secondary links, the

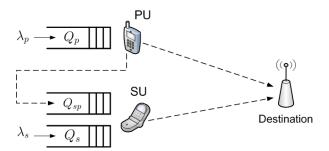


Fig. 1: The system model. The dashed lines represent communication links between nodes.

link outage probability is inversely proportional to the average signal-to-noise ratio (SNR) at the receiver. Therefore, the link outage occurs when the average SNR is below the threshold at which the receiver can decode the incoming packets without errors. Throughout this paper, the quality of wireless links is abstracted by the likelihood that a node correctly decodes a packet. The probability of successful packet reception, i.e., the probability of no link outage, between the PU and the destination, the SU and the destination, and the PU and the SU are denoted by $h_{pd}, \, h_{sd}$ and h_{ps} , respectively.

Similar to [7], [9], [10], the SU is assumed to perfectly know the state of the PU of whether it is backlogged or idle and, hence, there is no interference in our system. A possible approach to accomplish this objective is via sensing the communication channel by the SU in order to detect the time slots at which the PU is idle. This can be achieved by using detectors that have high detection probability at the SU. If the SU causes interference to the PU due to a misdetection, the interference structure could be leveraged in the detection process. Nevertheless, this is beyond the scope of this paper.

We adopt the following cooperation policy at the MAC layer.

A. When the PU is backlogged

 Q_p immediately transmits the head-of-line (HOL) packet to the destination since it is the spectrum owner. Three potential cases arise:

- If the packet is successfully decoded by the destination, an ACK is broadcast and the packet is dropped from the system, regardless of whether the SU successfully decodes it or not.
- If the packet is successfully decoded by the SU, but is not decoded by the destination, the packet is stored in Q_{sp} with probability a. If admitted, the SU broadcasts an ACK and the packet is dropped from Q_p .
- If neither the SU nor the destination decodes the packet, then it is kept in Q_p for future retransmission.

B. When the PU is idle

- The channel is accessed by the SU and a packet is transmitted either from Q_s with probability b or from Q_{sp} with probability 1-b.
- If the destination successfully decodes the packet, an ACK is broadcast and the packet is dropped from the

system. Otherwise, the packet is kept in its respective queue for future retransmission.

It is worth noting that the aforementioned cooperation policy is non-WC [12]. The reason lies behind the possibility that the system might have packets in its queues, yet the slot is wasted. A typical case occurs when the SU accesses the channel and an empty queue is selected for transmission while the other queue is non-empty. It should be noted that we focus in this paper on the aforementioned non-WC cooperation policy, due to its mathematical tractability [9].

III. BACKGROUND: THROUGHPUT AND AVERAGE DELAY CHARACTERIZATION

In this section, we characterize the service rates for various queues as well as the arrival rate for the relay queue at the SU with the aid of different probabilistic events for the cooperative cognitive radio network depicted in Fig. 1. Next, the stability of the queues of the network is established. Finally, the expressions for average packet delay of the PU and SU are presented.

A packet departs Q_p in two cases: 1) if it is decoded by the destination (i.e., the direct link is not in outage), or 2) if it is not decoded by the destination, yet, is decoded by the SU and admitted by Q_{sp} . Thus, the service rate of Q_p , μ_p , is given by

$$\mu_p = h_{pd} + (1 - h_{pd}) h_{ps} a. \tag{2}$$

On the other hand, a packet in Q_s is served when Q_p is empty, Q_s is selected for transmission, and there is no channel outage between the SU and the destination. Therefore, the service rate of Q_s , μ_s , is given by

$$\mu_s = bh_{sd} \left(1 - \frac{\lambda_p}{\mu_p} \right). \tag{3}$$

Similarly, the service rate of Q_{sp} , μ_{sp} , is given by

$$\mu_{sp} = (1 - b) h_{sd} \left(1 - \frac{\lambda_p}{\mu_p} \right). \tag{4}$$

Furthermore, a packet is buffered at Q_{sp} when Q_p is nonempty, the direct link is in outage but the link between the PU and SU is not in outage, and the packet is admitted by Q_{sp} . Consequently, the packet arrival rate to Q_{sp} , λ_{sp} , is defined as

$$\lambda_{sp} = a \left(1 - h_{pd} \right) h_{ps} \frac{\lambda_p}{\mu_p}. \tag{5}$$

The stability of a queue is characterized by Loynes' theorem [13]. When the arrival and service processes of a queue are stationary, the queue is stable if and only if the packet arrival rate is strictly less than the packet service rate. Otherwise, the queue is unstable. Accordingly, the stability of the queues for the studied network is characterized by the following inequalities

$$\lambda_p < \mu_p, \quad \lambda_s < \mu_s, \quad \lambda_{sp} < \mu_{sp}.$$
 (6)

The average delay experienced by the PU packets and the SU packets can be characterized by applying Little's law [14]

as follows

$$D_p = \frac{N_p + N_{sp}}{\lambda_p}, \quad D_s = \frac{N_s}{\lambda_s}, \tag{7}$$

where N_p , N_{sp} and N_s are the average queue length of Q_p , Q_{sp} and Q_s , receptively. N_p is obtained by direct application of the Pollaczek-Khinchine formula [14] on Q_p , a discrete-time M/M/1 queue with Bernoulli arrival rate λ_p and geometrically distributed service rate μ_p ; it is given by

$$N_p = \frac{\lambda_p - \lambda_p^2}{\mu_p - \lambda_p}. (8)$$

On the other hand, the expressions for N_{sp} and N_s , in terms of μ_p , are given by

$$N_{sp} = \frac{\lambda_p(\mu_p - h_{pd}) \left(\overline{b} h_{sd} \overline{\mu_p} \lambda_p - (\mu_p - h_{pd}) \mu_p \lambda_p - h_{pd} \lambda_p + \mu_p^2 \right)}{\mu_p(\mu_p - \lambda_p) \left(\overline{b} h_{sd} (\mu_p - \lambda_p) - \lambda_p (\mu_p - h_{pd}) \right)},$$

$$(9)$$

$$(\mu_p - \lambda_p) \left(b h_{sd} (\mu_p - \lambda_p) - \lambda_s \mu_p \right)$$

$$N_s = \frac{(\mu_p - \lambda_p)(bh_{sd}(\mu_p - \lambda_p) - \lambda_s \mu_p)}{bh_{sd}\lambda_p \lambda_s \overline{\mu_p} + (\lambda_s - \lambda_s^2)(\mu_p - \lambda_p)\mu_p},$$
(10)

where $\overline{b}=1-b$ and $\overline{\mu_p}=1-\mu_p$. The proof of these expressions directly follows the approach in [15]. In particular, N_{sp} and N_s are evaluated by applying the moment generating function approach and analyzing the interaction of the joint lengths of the dependent queues Q_p and Q_{sp} , and Q_p and Q_s , respectively [9].

IV. OPTIMIZING THE SECONDARY USER PERFORMANCE WITH PRIMARY QOS PROVISIONING

In this section, the problem of optimizing the SU QoS under the PU QoS constraints is formulated and solved. In the first part, the SU throughput is optimized subject to a constraint on the average PU delay. In the second part, the average SU delay is optimized subject to the same constraint.

A. Optimizing the Secondary User Throughput

In this subsection, we investigate the problem of maximizing the SU throughput subject to a constraint on the average PU packet delay, D_p . It is worth mentioning that introducing a constraint on D_p is stricter than the stability constraint and, hence, implies the stability of Q_p , i.e., the queue length is guaranteed not to grow to infinity. Therefore, there is no need for a Q_p stability constraint in the sought formulation. Consequently, the target constrained optimization problem is formulated as

P1:
$$\max_{a,b} b h_{sd} \left(1 - \frac{\lambda_p}{\mu_p} \right)$$
s.t.
$$0 \le a \le 1$$

$$0 \le b \le 1$$

$$\mu_p = h_{pd} + (1 - h_{pd}) h_{ps} a$$

$$\frac{N_p + N_{sp}}{\lambda_p} \le \psi,$$
(11)

where the objective function is simply the SU packet service rate, μ_s . N_p and N_{sp} are given by (8) and (9), respectively, whereas ψ specifies the maximum average packet delay that

the PU can tolerate. In real systems, the delay sensitivity of the PU applications should map to the value of ψ accordingly. **P1** is non-convex since the Hessian of the objective function is not negative semidefinite. Our goal is to convert **P1** to a set of linear programs that can be solved for the optimal in an iterative manner as shown next.

Towards this objective, we go through a number of steps. First, the range of possible values of μ_p is defined as

$$h_{pd} \le \mu_p \le h_{pd} + (1 - h_{pd}) h_{ps}.$$
 (12)

This inequality can be readily verified from (2). The service rate of the PU packets, μ_p , depends on the packet admission probability, a. Since $0 \le a \le 1$, we can accordingly specify the lower and upper bounds on μ_p as shown in (12). Second, we fix μ_p and then run **P1** iteratively for every possible value of μ_p . Therefore, the only variable in the reformulated optimization problem is b, while μ_p , and consequently a, would be constant in each iteration where the optimization problem is solved. It is evident from (3) that μ_s is an affine function in b. On the other hand, it can be shown through (8) and (9) that D_p is a quasiconvex function in b since it is a convex over concave function. As a result, the constraint on the delay encountered by the PU packets is the ψ -sublevel set of the quasiconvex function D_p , which can be represented as the 0-sublevel set of the convex function ϕ_{ψ} that is given by

$$\phi_{\psi} = \lambda_{p}(\mu_{p} - h_{pd}) \left(\overline{b} h_{sd} \overline{\mu_{p}} \lambda_{p} - (\mu_{p} - h_{pd}) \mu_{p} \lambda_{p} - h_{pd} \lambda_{p} + \mu_{p}^{2} \right) - \mu_{p}(\mu_{p} - \lambda_{p}) \left(\overline{b} h_{sd} (\mu_{p} - \lambda_{p}) - \lambda_{p} (\mu_{p} - h_{pd}) \right) (\lambda_{p} \psi - N_{p}) ,$$

$$(13)$$

where N_p is given by (8). Note that ϕ_{ψ} is an affine function of b. Thus, **P1** can be cast as the following optimization problem

for
$$\mu_p = h_{pd}: \delta: h_{pd} + (1 - h_{pd}) h_{ps}$$
 do
$$\textbf{P2:} \quad g_2(\mu_p) = \max_b \quad b \, h_{sd} \left(1 - \frac{\lambda_p}{\mu_p}\right)$$
 s.t. $0 \leq b \leq 1$ $\phi_\psi \leq 0$ (14)

 $\begin{array}{ll} {\bf end} \ {\bf for} \\ {\bf return} \ \max_{\mu_p} g_2(\mu_p), \end{array}$

where δ is a pre-specified increment value for μ_p . We can see that this optimization problem is a low complexity line search in the interval $[h_{pd},\,h_{pd}+(1-h_{pd})\,h_{ps}]$. Since the objective and constraint functions of **P2** are all affine, **P2** is a linear program for each iteration on μ_p [16]. Note that, for a given μ_p , we can calculate a from (2). A closed-form expression of the solution of **P2** is characterized by the following lemma.

Lemma 1. For a given μ_p , the optimal solution of **P2**, $b^*(\mu_p)$, is given by (15) (shown on the next page).

Proof: It is evident that the objective function of **P2** monotonically increases with b, where $0 \le b \le 1$. However, $b^*(\mu_p)$ must satisfy the constraint $\phi_{\psi} \le 0$, which can be

$$b^{*}(\mu_{p}) = \min \left(1, \ 1 - \frac{\lambda_{p}^{2} (\mu_{p} - h_{pd}) \left(\frac{-h_{pd}}{\mu_{p}} - (\mu_{p} - h_{pd}) \right) + \lambda_{p} \mu_{p} (\mu_{p} - h_{pd}) - (\lambda_{p} \psi - N_{p}) (\mu_{p} - h_{pd}) \left(\lambda_{p}^{2} - \lambda_{p} \mu_{p} \right)}{-h_{sd} \left(\frac{\lambda_{p}^{2}}{\mu_{p}} (\mu_{p} - h_{pd}) (1 - \mu_{p}) - (\lambda_{p} \psi - N_{p}) \left(\lambda_{p}^{2} - 2\lambda_{p} \mu_{p} + \mu_{p}^{2} \right) \right)} \right).$$
 (15)

rewritten, via simple algebraic manipulations, as $b \leq f(\mu_p, \psi)$, where $f(\mu_p, \psi)$ is the second term of the min expression in (15). Combining these two statements yields the result of the lemma.

B. Optimizing the Secondary User Delay

In this subsection, we shift our attention to opportunistic spectrum access in networks supporting real-time traffic, i.e., ORT traffic, which have received attention only recently [1]. Towards this objective, we investigate the problem of minimizing the average delay encountered by SU packets, D_s , subject to a constraint on the average PU packet delay, D_p .

We follow the same analysis presented in the previous subsection. It is worth noting that the minimization of D_s guarantees the stability of Q_s unless the problem is infeasible. Therefore, Q_s and Q_p stability conditions will be redundant and, hence, omitted from the problem formulation. This step reduces the complexity of the optimization problem. Consequently, the target constrained optimization problem is formulated as

P3:
$$\min_{a,b} \quad \frac{N_s}{\lambda_s}$$
s.t.
$$0 \le a \le 1$$

$$0 \le b \le 1$$

$$\mu_p = h_{pd} + (1 - h_{pd}) h_{ps} a$$

$$\frac{N_p + N_{sp}}{\lambda_p} \le \psi,$$
(16)

where the objective function is the SU packet delay, D_s , and N_s is given by (10). **P3** is non-convex. However, we can exploit the structure of **P3** to convert it to a set of quasiconvex optimization problems that can be solved for the optimal in an iterative manner as shown next. Following the same approach applied in the previous subsection, **P3** can be solved iteratively as follows

for
$$\mu_p=h_{pd}:\delta:h_{pd}+(1-h_{pd})\,h_{ps}$$
 do
$$\mathbf{P4:} \quad g_4(\mu_p)=\min_b \quad \frac{N_s}{\lambda_s}$$
 s.t. $0\leq b\leq 1$ $\phi_\psi\leq 0$ (17)

end for return $\max_{\mu_p} g_4(\mu_p)$.

Once again, we can see that this optimization problem is a low complexity line search in the interval $[h_{pd},\ h_{pd}+(1-h_{pd})\ h_{ps}]$. It can be shown through (10) that D_s is quasiconvex in b. Since the objective function of ${\bf P4}$ is

quasiconvex and the constraints are convex, **P4** is a quasiconvex optimization problem for each iteration on μ_p [16], and its solution is characterized by the following lemma.

Lemma 2. For a given μ_p , the optimal solution of **P4**, $b^*(\mu_p)$, is equal to the the optimal solution of **P2**.

Proof: In pursuance of solving **P4**, we delve into the relationship between the optimization problems **P2** and **P4**. In the former problem, it is obvious that we maximize an objective function that monotonically increases with b. However, in the latter problem, we minimize an objective function that monotonically decreases with b. This can be readily verified by evaluating the first derivative of D_s with respect to b. It can be shown that

$$\frac{\partial D_{s}}{\partial b} = \frac{-h_{sd} \mu_{p} \left(\lambda_{p} \lambda_{s}^{2} \left(1 - \mu_{p}\right) \left(\mu_{p} - \lambda_{p}\right) + \left(\lambda_{s} - \lambda_{s}^{2}\right) \left(\mu_{p} - \lambda_{p}\right)^{3}\right)}{\lambda_{s} \left(\lambda_{s} \mu_{p} \left(\mu_{p} - \lambda_{p}\right) - h_{sd} \left(\mu_{p} - \lambda_{p}\right)^{2} b\right)^{2}},$$
(18)

which is negative definite irrespective of the choice of b and, hence, D_s monotonically decreases with b. Taking into consideration that both problems have the same constraints, it can be asserted that **P2** and **P4** are equivalent optimization problems; the feasible sets and the optimal solutions of both problems are identical. In other words, the problem of maximizing the SU throughput is equivalent to the problem of minimizing the SU packet delay for the adopted system model and cooperation policy. This completes the proof of the lemma.

V. NUMERICAL RESULTS

In this section, we evaluate the performance of the proposed optimal cooperation policy for the cognitive radio network depicted in Fig. 1. We compare the proposed policy to a baseline cooperation policy (BL), coined "unconstrained partial cooperation policy" [9]. In BL, the SU probabilistically cooperates with the PU in delivering its packets in Q_{sp} with no constraint on the delay encountered by the PU packets. BL can be formulated using the same objective functions of P1 and P3, yet, subject only to queues stability constraints. It should be emphasized that the BL yields better throughput and packet delay for the SU because it optimizes these performance metrics subject to the less stringent queues stability constraints. However, this, in turn, gives rise to poor PU performance in terms of arbitrarily large delays, as reported in [9], since there is no delay constraint on the PU packets. On the other hand, the proposed cooperation policy aims at optimizing the performance of the SU subject to a more stringent constraint, that is, the PU packet delay. Therefore, unlike [9], the proposed optimization problems balance the tradeoff between protecting the QoS of PUs and enhancing the QoS of SUs.

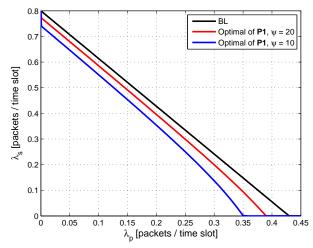


Fig. 2: The stable throughput region.

For the numerical results presented next, the following system parameters are used. The successful packet reception probabilities between the nodes of the network are $h_{pd}=0.3$, $h_{ps}=0.4$, and $h_{sd}=0.8$. Note that we set $h_{sd}>h_{pd}$ since the cooperation of the SU in delivering the PU packets does not make sense when $h_{sd} \leq h_{pd}$ and it would be better to transmit the PU packets to the destination through the direct link in such a case. Furthermore, we solve **P1** and **P3** for different constraint values on the PU delay, $D_p \leq \psi$ where $\psi=10$ and 20.

In the first part of this section, we investigate the maximum stable throughput, i.e., the boundary of the stable throughput region, for the proposed optimal cooperation policy. In Fig. 2, we plot the stable throughput region of the system for different constraint values on the average delay experienced by the PU packets, D_p . Under the BL scheme, the SU enjoys higher throughput since there is no constraint on D_p . However, the PU experiences huge packet delay, i.e., $D_p \to \infty$. It is worth mentioning that the violation of the QoS requirements of PUs (spectrum owners) is a serious problem in cognitive radio networks. On the contrary, in the proposed optimal cooperation policy, when the PU delay constraint is introduced in P1, e.g, $D_p \leq 20$, the average packet delay experienced by the PU is guaranteed not to exceed $\psi = 20$. Moreover, the system does not lose much in terms of the stable throughput region. Hence, the proposed problem formulation optimizes the SU throughput, but, at the same time, maintains a certain level of QoS for the PU. However, protecting the PU QoS comes at the expense of a decrease in the SU stable throughput compared to the BL. Furthermore, when the constraint on D_p in P1 becomes tighter, i.e., ψ decreases, the stable throughput region shrinks in order to satisfy this constraint.

Next, we shift our attention to the delay performance of the PUs and SUs for the proposed optimal cooperation policy. We set $\lambda_p=0.2$ in Figs. 3 and 4, and $\lambda_s=0.2$ in Fig. 5. The average delays are computed via the optimal solution of **P3** and the queue simulation (QSim). The packet delays are averaged over 10^5 time slots in the QSim. The results of the optimal solution of **P3** coincide with those obtained from

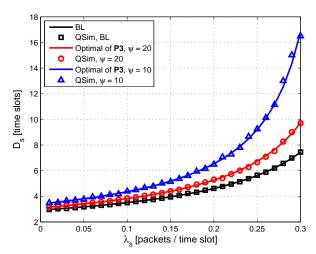


Fig. 3: The delay-throughput tradeoff at the SU, $\lambda_p = 0.2$.

the QSim as shown in Figs. 3 to 5.

Fig. 3 depicts the delay-throughput tradeoff at the SU for different constraint values on the average delay experienced by the PU packets, D_p . It is obvious that D_s monotonically increases with λ_s for all cooperation policies. Furthermore, we can see that the SU delay of the BL is lower than the SU delay introduced by the proposed optimal cooperation policy. However, the corresponding PU packet delay of the BL takes arbitrarily large values, i.e., $D_p \to \infty$. Unlike BL, the proposed optimal cooperation policy minimizes the SU delay and guarantees that the PU packet delay remains bounded, i.e., less than or equal to ψ , as shown in Fig. 4. In other words, assuring a certain level of QoS for the PU while enhancing the SU QoS comes at the expense of an increase in the SU delay compared to the BL. We can also see from Fig. 3 that when the constraint on D_p becomes tighter, i.e., ψ decreases, the resulting value of the objective function of **P3**, D_s , increases. The reason for this behavior lies behind the strict constraint on the PU delay that forces the system to choose Q_{sp} more often and, hence, a lower probability of choosing Q_s is obtained from the solution of P3, i.e., lower b, in order to satisfy the constraint. Therefore, D_s increases.

Fig. 4 shows the average delay of the PU packets, D_p , versus the arrival rate of the SU packets, λ_s , for different constraint values on D_p . It should be noted that the PU delay of the BL takes arbitrarily large values, i.e., $D_p \to \infty$, since there is no delay constraint on the PU packets in the BL. In the proposed optimal cooperation policy, on the other hand, it is evident that the PU delay constraint is always satisfied with equality, i.e., $D_p = \psi$. In other words, the constraint on D_p is satisfied at the boundary of the feasible set of **P3** in order to reach the minimum value of the objective function, i.e., the minimum SU delay.

Fig. 5 captures the delay-throughput tradeoff at the PU for different constraint values on the average delay encountered by the PU packets, D_p . We can see that there is a maximum value for λ_p after which **P3** becomes infeasible, e.g., the sudden jump of D_p at $\lambda_p=0.29$ when $\psi=20$, and at

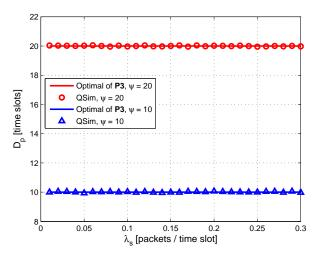


Fig. 4: The average PU packet delay versus the arrival rate of the SU packets, $\lambda_p=0.2$. The corresponding PU delay of the BL takes arbitrarily large values [9] and, hence, it is not plotted.

 $\lambda_p=0.27$ when $\psi=10$. In other words, there are no values for a and b that stabilize the queues of the system under the PU delay constraint. Furthermore, when the constraint on D_p becomes tighter, the value of λ_p at which the system reaches the unstable state becomes smaller. It is worth noting that these values of λ_p for the different constraint values on D_p are consistent with the stable throughput region plotted in Fig. 2 when $\lambda_s=0.2$.

VI. CONCLUSION

In this paper, we studied cooperative cognitive radio networks with the objective of optimizing the QoS of SUs that support opportunistic real-time traffic while sustaining the typical QoS of PUs. We formulated two optimization problems subject to a common constraint on the maximum packet delay that the PU can tolerate for a non-work-conserving (non-WC) cooperation policy, motivated by its mathematical tractability. The objective of the first problem is to maximize the SU throughput, whereas the objective of the second problem is to minimize the SU average packet delay. We proved that both optimization problems are equivalent with the same feasible sets and optimal solutions. The numerical results demonstrated that the stable throughput region of the proposed optimal cooperation policy approaches that of the unconstrained partial cooperation policy, depending on the constraint imposed on the PU packet delay. Furthermore, the average PU packet delay of the proposed optimal cooperation policy is much lower than the one of the unconstrained partial cooperation policy. However, this comes at the expense of an increase in the average SU packet delay and the amount of increase depends on how tight the constraint on the PU packet delay is.

REFERENCES

 Y.-C. Liang, K.-C. Chen, G.Y. Li, and P. Mahonen, "Cognitive radio networking and communications: an overview," *IEEE Trans. Veh. Technol.*, vol. 60, no. 7, pp. 3386–3407, Sept. 2011.

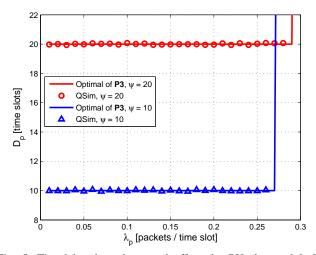


Fig. 5: The delay-throughput tradeoff at the PU, $\lambda_s = 0.2$. The corresponding PU delay of the BL takes arbitrarily large values [9] and, hence, it is not plotted.

- [2] J. N. Laneman, D. N. C. Tse, and G. W. Wornell, "Cooperative diversity in wireless networks: Efficient protocols and outage behavior," *IEEE Trans. Inf. Theory*, vol. 50, no. 12, pp. 3062–3080, Dec. 2004.
- [3] G. Kramer, M. Gastpar, and P. Gupta, "Cooperative strategies and capacity theorems for relay networks," *IEEE Trans. Inf. Theory*, vol. 51, no. 9, pp. 3037–3063, Sept. 2005.
- [4] K. Azarian, H. El Gamal, and P. Schniter, "On the achievable diversity-multiplexing tradeoff in half-duplex cooperative channels," *IEEE Trans. Inf. Theory*, vol. 51, no. 12, pp. 4152–4172, Dec. 2005.
- [5] W. Su, A. K. Sadek, and K. R. Liu, "SER performance analysis and optimum power allocation for decode-and-forward cooperation protocol in wireless networks," *IEEE Wireless Commun. and Networking Conf.* (WCNC), vol. 2, pp. 984–989, Mar. 2005.
- [6] O. Simeone, Y. Bar-Ness, and U. Spagnolini, "Stable throughput of cognitive radios with and without relaying capability," *IEEE Trans. Commun.*, vol. 55, no. 12, pp. 2351–2360, Dec. 2007.
- [7] A. K. Sadek, K. J. R. Liu, and A. Ephremides, "Cognitive multiple access via cooperation: protocol design and performance analysis," *IEEE Trans. Inf. Theory*, vol. 53, no. 10, pp. 3677–3696, Oct. 2007.
- [8] S. Kompella, G. D. Nguyen, J. E. Wieselthier, and A. Ephremides, "Stable throughput tradeoffs in cognitive shared channels with cooperative relaying," *Proc. IEEE INFOCOM*, pp. 1961–1969, Apr. 2011.
- [9] M. Ashour, A. A. El-Sherif, T. ElBatt, and A. Mohamed, "Cognitive radio networks with probabilistic relaying: stable throughput and delay tradeoffs," *IEEE Trans. Commun.*, vol. 63, no. 11, pp. 4002–4014, Nov. 2015.
- [10] A. M. Elmahdy, A. El-Keyi, T. ElBatt, and K. G. Seddik, "On the stable throughput of cooperative cognitive radio networks with finite relaying buffer," *IEEE Int. Symp. on Personal, Indoor, and Mobile Radio Commun. (PIMRC)*, pp. 942–946, Sept. 2014.
- [11] B. Rong and A. Ephremides, "Cooperative access in wireless networks: stable throughput and delay," *IEEE Trans. Inf. Theory*, vol. 58, no. 9, pp. 5890–5907, Sept. 2012.
- [12] R. W. Wolff, Stochastic modeling and the theory of queues, Prentice Hall, 1989.
- [13] R. M. Loynes, "The stability of a queue with non-independent interarrival and service times," *Math. Proc. Cambridge Philos. Soc.*, vol. 58, no. 3, pp. 497–520, Jul. 1962.
- [14] L. Kleinrock, Queueing Systems, Vol. 1: Theory, Wiley-Interscience, New York, 1975.
- [15] M. Sidi and A. Segall, "Two interfering queues in packet-radio networks," *IEEE Trans. Commun.*, vol. 31, no. 1, pp. 123–129, Jan. 1082
- [16] S. Boyd and L. Vandenberghe, Convex Optimization, Cambridge University Press, 2004.