# Utility of a Behavlets approach to a Decision theoretic predictive player model

Benjamin Ultan Cowley BrainWork Research Centre, Finnish Institute of Occupational Health POBox 40, Helsinki 00250, Finland

Cognitive Brain Research Group, University of Helsinki, Finland Email: ben.cowley@helsinki.fi

Darryl Charles
School of Computing &
Information Engineering,
University of Ulster,
Northern Ireland
Email: dk.charles@ulster.ac.uk

Abstract—We present the second in a series of three academic essays which deal with the question of how to build a generalized player model. We begin with a proposition: a general model of players requires parameters for the subjective experience of play, including at least three areas: a) player psychology, b) game structure, and c) actions of play. Based on this proposition, we pose three linked research questions, which make incomplete progress toward a generalized player model: RQ1 what is a necessary and sufficient foundation to a general player model?; RQ2 can such a foundation improve performance of a computational intelligence-based player model?; and RQ3 can such a player model improve efficacy of adaptive artificial intelligence in games? We set out the arguments for each research question in each of the three essays, presented as three preprints. The second essay, in this preprint, illustrates how our 'Behavlets' method can improve the performance and accuracy of a predictive player model in the well-known Pac-Man game, by providing a simple foundation for areas a) to c) above. We then propose a plan for future work to address RQ2 by conclusively testing the Behavlets approach. This plan builds on the work proposed in the first preprint essay to address RQ1, and in turn provides support for work on RQ3. The Behavlets approach was described previously; therefore if citing this work please use the correct citation:

Cowley, B., & Charles, D. (2016). Behavlets: a Method for Practical Player Modelling using Psychology-Based Player Traits and Domain Specific Features. *User Modeling and User-Adapted Interaction*, 26(2), 257-306.

# I. INTRODUCTION

We argue that for generalised game AI to play at a humanlevel will require a model of player psychology. Such a generalised player model requires parameters to describe facets of the player's subjective experience, drawn from a foundation of established models, including at least: a) psychology of behaviour; b) general game design; and c) actions in the context of a given game. This foundation should be integrated with the computational intelligence that drives the model.

These arguments imply several research questions. In the first preprint in this series, [5], we discussed how to improve the theoretical validity of such a foundation by meta-analysis. In this second preprint in the series, we discuss RQ2: can such a foundation improve algorithmic performance of the computational intelligence required for a real-time player model?

In this preprint we give a proof-of-principle that such a

foundation, based on 'Behavlets' approach for linking psychology to game-play, can practically improve a simple predictive model of Pac-Man players. We previously proposed the Behavlets method to build facets a) to c) above into composite features of game-play defined over entire action sequences [1], and thus model players for, e.g. personality type classification [3]. The Behavlet approach is briefly recapped below.

Subsequently in Methods section we report a controlled comparison of the use versus non-use of Behavlets, on two Decision Theory models for predicting player movement in Pac-Man (implemented in C++ Direct X). One model uses simple features calculated for a single state of the game, and the other uses Behavlet-like composite features. Decision theory fundamentals are described below. As described in Results section, the latter model improves speed (from non-real-time to real-time), and accuracy by 35%.

However to *comprehensively* address RQ2 will require further work, by adding a validated foundation to a general player model, both topics for future work as described in Discussion. An empirically-supported answer to RQ2 will advance work on the third planned question, RQ3 *can such a player model improve efficacy and viability of the AI required to power games which adapt to their players?* (addressed in the third preprint in this series [4]).

# A. Behavlets background

For full details of the Behavlet process see [1]; from that paper, the following process description outlines an iterative process for a game designer/developer (GD):

- 1) Gameplay Analysis and Mapping:
  - a) game structure and context (leads to)  $\rightarrow$
  - b) game mechanics and dynamics →
  - c) game design patterns

In this stage, GD should identify which game components give the player *agency*, and are thus central to describing player behaviour. Further, GD must differentiate between game mechanics and the dynamical operations of player-game interaction. Then game-specific design patterns can be identified.

2) Feature/Behavlet Identification:

- a) traits of play behaviour →
- b) traits vs patterns →
- c) observation and Behavlets

In this stage, GD specifies how behaviour would express itself. GD uses a list of descriptive terms for behaviour, to characterise how design patterns would turn into extended sequences of action selection. GD then observes the play of the game to develop Behavlet concepts.

- Behavlet coding: For the informal Behavlets from step
   GD then defines pseudo-code and game engine encodings.
- 4) Feature selection and testing.

The Behavlets used below are from the same set derived and reported in [1]; readers should thus refer to that paper (esp. appendices) when, e.g., examining Table I below.

### B. Decision Theoretic Player Modelling Background

Predictive player modelling works by considering the player's in-game goals as equivalent to some target function of the game state, parameterized by predefined *utilities*; this function is calculated using observed player data [9]. In many classes of games, mechanics of play involve choosing the action which maximises a utility function, from a set of actions situated in a possibility-space evolving toward minimal utility in the absence of player action - in other words, act or lose.

Decision Theory [6] is a formulation of the uncertainty of outcomes due to making non-trivial choices, which adapts well to modelling game-play. Working from the Decision Theory formulation for game-play by [7], we define our own as follows.

A rational player makes decisions by picking from a finite set A of alternative courses of action.  $a \in A$  can be thought of as a plan consisting of consecutive moves extending to the future time  $t_a$ . The limit on this look-ahead time will be  $t_{max}^{-1}$ . An action plan takes place in the set S of all possible game states. So each a corresponds to a sequence of states  $s \in S$  starting with a state 'adjacent' to the current state and ending with  $s^{t_a}$ . Since all the states considered in each decision-making situation are limited by  $t_{max}$  they form a subset of S which we call  $S_t$ . To obtain the necessary ordering of s when selecting from  $S_t$  so that the sequence s makes sense (since s is unordered), we identify each state by its distance in the future, i.e. s.

We represent player uncertainty with a time-wise probability function giving a distribution P(S) over S. This function is a temporal projection expressed as  $proj: S \times A \to P(S)$ ; such that the action a given the current state  $s^0$  results in the probability of the projected states  $proj(s^0, a) = P_a(S)$ . Specifically,  $p_a^t$  will be the probability assigned by  $P_a(S)$  to the state  $s^t$ . The utility function  $util: S \to \mathbb{R}$  encodes how desirable the player finds the projected states.

Using this general notation for Decision Theory in some method-specific formulation of probabilities and utilities, we

 $^{1}$ In a game of Pac-Man  $t_{a}$  will almost always equate  $t_{max}$  since for any one plan, only level-end or Pac-Man's death results in cessation of planning

can predict the maximum utility plan a that a player should perform. The two player modelling approaches compared below each encode their characteristics as a specific formula.

# II. METHODS

To test the two models, we collected a data set of games for testing, using the same methodology as described in [1], including ethical approval from the Research Governance board of the University of Ulster. 37 players participated; each played a number of practice games which were excluded; and generated 105 test games from two to three post-practice plays each. Two tree-search modelling approaches were compared in this experiment: a 'simple-features' model and a 'Behavlet-based' model. Our hypotheses for the comparison were that the Behavlet model would outperform the simple model in terms of: H1 accuracy, because the Behavlets better capture the player's intentions; H2 speed, due to the reduced number of computations required (as explained below); and H3 insights, because an explanatory framework is built into the Behavlet features.

### A. Tree Search Preliminaries

In this tree-search version of Decision Theory, the meaning of some symbols is refined. Thus the subset of states  $S_t$  corresponds to the finite look-ahead tree of future states described below, and  $t_{max}$  is the computational limit on tree size. A plan a corresponds to a path in the tree, with the last state  $s^{t_a}$  equating a leaf which can uniquely identify the path.

A 'classic' look-ahead tree is built by calculating all possible combinations of positions that the in-game actors can occupy in one 'step', and then iterating for a computationally tractable number of steps. Building the tree explores the game's possibility space, ranking each potential future state by calculating the utility to the player of the features found in that state. To calculate the utility weights for the tree, the ideal metric in any game would be the difference between the value of some utility for the current state, and the value for this utility in the final state [8]. Since each possible state at a time-step is ranked by its utility contribution to the path to which its parent belongs, the algorithm navigates the tree of states along the path of highest utility in order to 'back-up' the prediction of which next move is optimal.

The tree *branching rate* corresponds to the number of possible moves available to each actor at each step. Thus branching rate is relevant to computational tractability. Our Pac-Man map has 143 navigable squares with two adjacent squares; 32 with adjacency three; and seven with adjacency four. Therefore, if we consider the future moves of a number of actors w, the minimum rate would be given by equation 1:

$$\frac{143}{182}.2w + \frac{32}{182}.3w + \frac{7}{182}.4w \approx 2.25w \tag{1}$$

In practice the rate is higher because squares with adjacency three or four tend to be entered more often. In our test data we estimate the actual branching rate is  $\sim 2.75w$  on average.

Given this rate we can calculate a default accuracy of 36% generated by random choice of next move.

In both models, two parameters are important to help conserve computation: depth of the look-ahead tree; and a heuristic of player behaviour which we term the 'maximum back-tracking limit'. This heuristic places a limit  $\lambda$  on the number of moves a player can make along a bi-directional corridor before the algorithm ceases to consider the backwards direction in its predictions. Thus, leaves of the tree will be pruned if they extend to the direction the player has come from more than  $\lambda$  moves ago. The premise behind this heuristic is that players are goal-directed.

We conducted a parameter sweep of depth and  $\lambda$  for each model. The range of each parameter was bounded, depth from 4..9 and  $\lambda$  from 3..6. The lower-bound on depth arose because for some Behavlets, estimation from three or less states would be ill-defined. The upper-bound on depth was fixed to limit computation time:  $\sim$ 14 seconds per state was required for depth nine tree-search, totalling  $\sim$ 32 hours per test game. The lower bound on  $\lambda$  was set to allow for backtracking by human error; the upper bound on  $\lambda$  was set to the maximum length of game map corridors. The parameter sweep was conducted in a similar manner for each model, over the same data set. Both models had best accuracy at depth=4 and  $\lambda$ =5.

#### B. Model 1

Model 1, termed the *simple-features* approach, performs classic tree-search, calculating cumulative utility of simple heuristic features in each state in a path. Since the look-ahead tree was extensive, it was run off-line. The operation of model 1 is described schematically in Figure 1, and defined in formula 2:

$$a_t^* = ArgMax(a \in A) \sum_{s \in S_t} p_a^t \times util(s)$$
 (2)

The heuristic features are based on the items and events which reward or threaten the player, i.e. are of importance in the game. These include Pac-Man and Ghosts; *Pills* that the player must collect to pass a Level; Power Pills that switch the roles of Ghosts from hunters to hunted; and Fruit that acts as a bonus reward.

- Threat Ghost proximity (measured by A\* algorithm) and distribution across the map.
- Reward count of each Pill weighted by the number of adjacent Pill and the inverse of distance to Pac-Man.
- Number of Lives left to Pac-Man.
- 'Hunt' reward (when Pac-Man has eaten a Power Pill)
  - If game is in Hunt mode, this is just Ghost proximity.
  - If not, then this is proximity to nearest Power Pill combined with Ghost proximity.

# C. Model 2

In model 2 Behavlets contribute to utility calculation for each *path* from the look-ahead tree, in contrast to model 1 which sums the utilities of every *state* in the tree. For this

model, Behavlets were adapted to work over sequences of states where some proportion of states are *predicted*. Adapted Behavlets retained the core logic defined in [1], but we excluded i) any Behavlet defined only over a long sequence, e.g. game level; ii) Behavlets with logic incompatible with prediction, e.g. those based on speed of movement.

Focusing the model on the player's perspective using Behavlets allows an simple yet effective optimization: to the player, future Ghost positions are estimated as a probability distribution. Branching only for the potential moves of Pac-Man, and not the Ghosts, the branching factor is reduced by >2.25 for every Ghost. Behavlets are calculated using Ghost locations estimated from their movement probability distribution; model 2 can thus discard the proj function and avoid calculating exhaustive look-ahead trees.

Model 2 also dynamically adjusts Behavlet use with a 'state-checker': each tree search is constrained to the Behavlets contextually relevant to the game state.

Formula 3 for model 2 retains the established definitions, but calculates utility for an entire sequence-of-states or plan a, rather than just one state. Plan a is selected from  $S_t \subset S$ , defined by the current state and the computational limit  $t_{max}$ . a defines all *included* Behavlets  $F_a$ , where  $f \in F$  the set of all Behavlets, as input to util. Thus  $util: S \times A \to \mathbb{R}$  assigns value to states; summed output of multiple  $f \in F_a$  gives the utility score of a plan a: best scoring a predicts next move.

In look-ahead tree terms, model 2 calculates utility for an entire look-ahead tree path from Behavlets which trigger for that path. The model 2 algorithm is described schematically in Figure 3.

$$a_t^* = ArgMax(a \in A)util(\sum_{f \in F_a} f)$$
 (3)

## III. RESULTS

Model 1 had a prediction accuracy average of 39%, 3% above the random chance default accuracy of 36%. This meant that for games which had an average length of 327 states, on average only 131 moves were correctly predicted. The number of consecutive predictions (a sign of accurate classification of activity sequences) averaged 2.3 moves in length, with standard deviation of 2.4, implying that model 1 does not predict long sequences of Pac-Man's actions.

Model 2 accuracy was 70.5%: this represents a lift of  $\sim$ 35% from the random chance default of  $\sim$ 36%. The millisecond speed of execution per state was M=81, md=63, SD=37. Given that the state-rendering rate of our Pac-Man engine was 10-11 Hz at 96ms per frame, this performance allowed real-time execution.

Comparing the models, the accuracy difference between 39% and 71% supports H1. To clarify whether Behavlets or the difference in algorithm is responsible for improved accuracy, we performed a simple 'leave-one-out' test, summarised in Table I. The test operates by measuring a baseline for speed and accuracy including all Behavlets and state-checker. Then

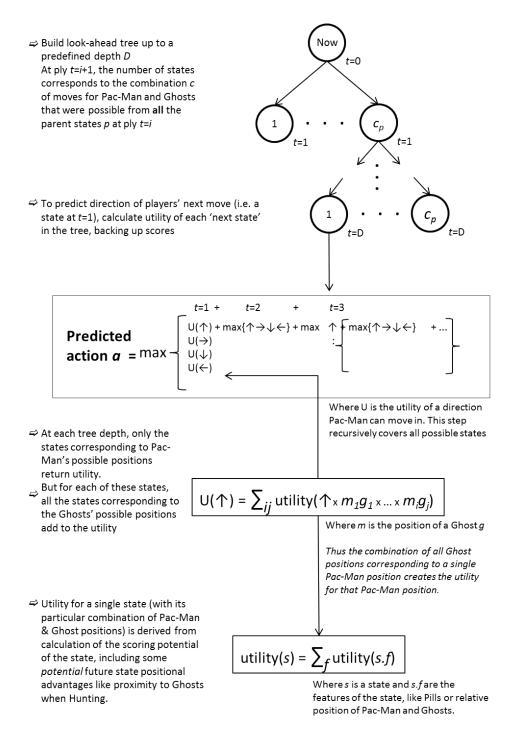
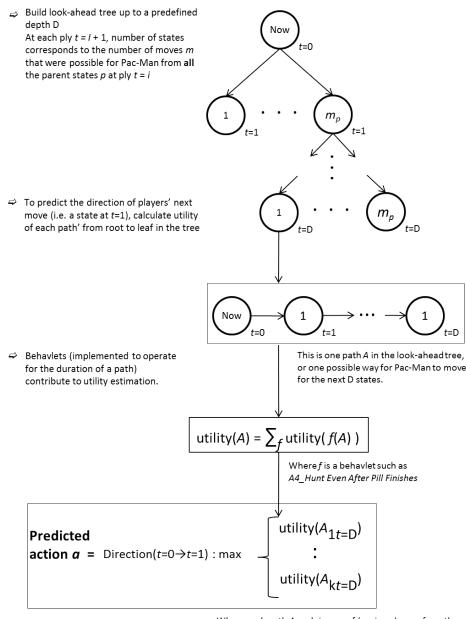


Fig. 1. Schematic of the operation of the model 1 algorithm. All possible future moves are calculated, by generating a look-ahead tree of depth D. The utility of each state in each path is then accumulated to give a final score to each possible direction of movement, allowing a prediction for action a

each Behavlet is iteratively excluded from the model. Compared to baseline, if exclusion of Behavlet i raises execution time (indicated by a negative difference) and lowers accuracy (positive difference), then Behavlet i should improve speed and accuracy. The second row of the table tests the removal of state-checker code. Cutting it means using all Behavlets in any given prediction, increasing execution time to 296ms.

The columns of Table 1 are: name of the **Excluded** Behavlet, or state-checker; **ms/State** millisecond computation time per state *difference from baseline*; **Acc%** accuracy *difference from baseline*; and **Usage**, if the Behavlet should be included in a final model, Yes or No.

An important result here is that the *Points\_Max* feature reduces accuracy by  $\sim 16\%$  when excluded. The Behavlet



Where each path A ends in one of k unique leaves from the look-ahead tree; and Direction() gives the next move direction for Pac-Man from the highest scoring path.

Fig. 2. Schematic of the algorithm for model 2. Multiple Behavlets contribute to utility calculation for each path in the tree, to evaluate action a

exclusions affected accuracy by 0-2%. Thus about half the lift over default is due to this single feature. However the other half is attributable to the combined Behavlets, and the fact that no single Behavlet dominates suggests that all are contributing, perhaps by interaction. The importance of *Points\_Max* can be attributed to frequency: *Points\_Max* influences every single utility calculation, while e.g. *C3\_Close Calls* might only fire a few times per level or per game.

Hypothesis H2 is well supported by the increase in performance to real-time. Dedicating more resources to utility

calculation does not seem to be a requirement for accurate predictions. There is a positive linear relationship between accuracy and longer execution times, shown in Figure 3 below, but the Pearson correlation coefficient of 0.16 is non-significant,  $p\simeq 0.1.$ 

To address hypothesis H3, we examine the correlation between results from model 2 and our work on player type classification [3], where Behavlets were heavily used to generate insights <sup>2</sup>. The same 37 players participated in each

<sup>&</sup>lt;sup>2</sup>Details of this paper cannot be reproduced as licence is not open access.

TABLE I
COMPARATIVE SPEED AND ACCURACY RESULTS OF EXCLUDING EACH
FEATURE IN TURN.

Excluded	ms/State	Acc %	Usage
None baseline	240	72.7	-
State-checking code <sup>1</sup>	-56	0.5	Y
Points_Max	-4	16.2	Y
A1_Hunt Close To Ghost House	-4	0	Y
A4_Hunt Even After Power Pill Finishes	-31	0	Y
A6_ Chase Ghosts or Collect Dots	-13	0.1	Y
C1.b_Times Trapped and Killed	42	0	N
C2.a_Average Distance to Ghosts <sup>2</sup>	-1	0.3	Y
C2.b_Average Distance During Hunt	-23	1.6	Y
C3_Close Calls	-20	0.1	Y
C4_Caught After Hunt	-40	-0.1	Y
C5_Moves With No Points Scored	0	0.9	Y
C7_Killed at Ghost House	-16	0.1	Y
Cherry Onscreen Time	2	-0.3	N
D2_Player Vacillating	-11	0.1	Y
P1_Wait Near Power Pill to Lure Ghosts	120	0.1	N
P1.c_Lure: # Ghosts Eaten After Lure	120	0.1	N
P1.d_Lure: Caught Before Eating Pill	120	0.1	N
P4_SpeedOfHunt	-5	0	Y
S2a_Lives Gained	10	-0.2	N
S2b_Lives Lost	10	-0.2	N
S4_Teleport Use	11	0	N

- 1 determines use of state-dependent features
- 2 outside of Power Pill mode only

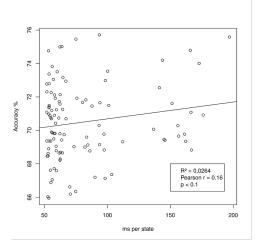


Fig. 3. Scatter plot of individual test games, with linear relationship between accuracy and speed of execution.

study, and we compared the classification score they received in the earlier study to their mean 'Behavlet-based' prediction accuracy. The two sets of results share a Pearson correlation coefficient of 0.5, p=0.001 (two-tailed). The type classifier was a continuous scale between two class labels, termed  $Conqueror/Not\ Conqueror$ ; thus, the correlation indicates that model 2 had better accuracy for Conqueror type. This suggests that Behavlet player type relationships proven in [3] can be used to reason about game periods with accurate predictions.

# IV. DISCUSSION

Comparison of Behavlets with a 'naïve' approach, and earlier work [3], demonstrates some of the value of Behavlets for player modelling. We believe that more can be gained from

the Behavlet approach by fixing some existing limitations. For example, model 2 implies that the algorithm can be biased toward any given pre-classified type, by tuning utility-weights for each Behavlet with respect to correlated type scores. In fact, a simple hill-climbing algorithm for weight tuning was reported in [2], illustrating that simple solutions could address this issue. For more Behavlet issues see [1].

To advance the general player modelling approach, future work will study the efficacy of building state-of-art machine learning models on a foundation of psychology, game design patterns and player action preferences. This foundation will be an evolution of Behavlets informed by the theoretical validation work defined in the previous preprint, [5]. Implementation will include both a modern, commercial-standard game for ecological validity, and a formally well-defined game to facilitate rigorous analysis under a formal model. These implementations will help address the third planned question, RQ3, to investigate whether such general models can not only help understand players, but drive AI to play responsively with players.

#### V. CONCLUSION

We presented a comparative study of two predictive player models in Pac-Man. The outcome shows conclusive improvement with the Behavlet foundation, and suggests the potential for further studies on adding such psychological foundations to computational intelligence for player models.

#### ACKNOWLEDGEMENTS

Partly supported by Tekes, the Finnish Funding Agency for Innovation, project Re:Know #5159/31/2014

#### REFERENCES

- B. Cowley and D. Charles. Behavlets: a Method for Practical Player Modelling using Psychology-Based Player Traits and Domain Specific Features. *User Modeling and User-Adapted Interaction*, 26(2):257–306, Jun 2016.
- [2] B. Cowley, D. Charles, M. Black, and R. Hickey. Analyzing player behavior in pacman using feature-driven decision theoretic predictive modeling. In *Proceedings of the 5th international conference on Computational Intelligence and Games*, pages 170–177, Milano, Italy, 2009. IEEE Press.
- [3] B. Cowley, D. Charles, M. Black, and R. Hickey. Real-time rule-based classification of player types in computer games. *User Modeling and User-Adapted Interaction*, 23(5):489–526, Aug 2013.
- [4] B. U. Cowley and D. Charles. Adaptive Artificial Intelligence in Games: Issues, Requirements, and a Solution through Behavlets-based General Player Modelling. arXiv, 1607.05028, Jul 2016.
- [5] B. U. Cowley and D. Charles. Short Literature Review for a General Player Model Based on Behavlets. arXiv, 1603.06996, Mar 2016.
- [6] S. P. Curley and J. F. Yates. An empirical evaluation of descriptive models of ambiguity reactions in choice situations. *Journal of Mathematical Psychology*, 33(4):397–427, 1989.
- [7] P. J. Gmytrasiewicz and C. L. Lisetti. Modeling users' emotions during interactive entertainment sessions. In *Proceedings of AAAI 2000 Spring Symposium Series*. Artificial Intelligence and Interactive Entertainment, 20-22 March 2000, pages 30–35, Stanford, CA, USA, 2000. AAAI Press.
- [8] A. L. Samuel. Some studies in machine learning using the game of checkers. IBM Journal of Research and Development, 3(3):210,229, 1959.
- [9] D. Thue and V. Bulitko. Modeling Goal-Directed Players in Digital Games. In Proceedings of Artificial Intelligence and Interactive Digital Entertainment 06, pages 86–91, Stanford, CA, USA, 2006. AAAI Press.