

# GU Mon, a high-mass eclipsing overcontact binary in the young open cluster Dolidze 25

J. Lorenzo<sup>1</sup>, I. Negueruela<sup>1</sup>, F. Vilardell<sup>2</sup>, S. Simón-Díaz<sup>3,4</sup>, P. Pastor<sup>5</sup>, and M. Méndez Majuelos<sup>6</sup>

<sup>1</sup> Departamento de Física, Ingeniería de Sistemas y Teoría de la Señal, Escuela Politécnica Superior, Universidad de Alicante, Carretera de San Vicente del Raspeig s/n, E03690, San Vicente del Raspeig, Alicante, Spain

<sup>2</sup> Institut d'Estudis Espacials de Catalunya, Edifici Nexus, c/ Capità, 2-4, desp. 201, E08034 Barcelona, Spain

<sup>3</sup> Instituto de Astrofísica de Canarias, Vía Láctea s/n, E38200, La Laguna, Tenerife, Spain

<sup>4</sup> Departamento de Astrofísica, Universidad de La Laguna, Facultad de Física y Matemáticas, Universidad de La Laguna, Avda. Astrofísico Francisco Sánchez, s/n, E38205, La Laguna, Tenerife, Spain

<sup>5</sup> Departamento de Lenguajes y Sistemas Informáticos, Universidad de Alicante, Apdo. 99, E03080 Alicante, Spain

<sup>6</sup> Departamento de Ciencias, IES Arroyo Hondo, c/ Maestro Manuel Casal 2, E11520, Rota, Cádiz, Spain

Received ; accepted

## ABSTRACT

**Context.** The eclipsing binary GU Mon is located in the star-forming cluster Dolidze 25, which has the lowest metallicity measured in a Milky Way young cluster.

**Aims.** GU Mon has been identified as a short-period eclipsing binary with two early B-type components. We set out to derive its orbital and stellar parameters.

**Methods.** We present a comprehensive analysis, including *B* and *V* light curves and 11 high-resolution spectra, to verify the orbital period and determine parameters. We use the stellar atmosphere code FASTWIND to obtain stellar parameters and create templates for cross-correlation. We obtain a model to fit the light and radial-velocity curves using the Wilson-Devinney code iteratively and simultaneously.

**Results.** The two components of GU Mon are identical stars of spectral type B1 V, with the same mass and temperature. The lightcurves are typical of an EW-type binary. The spectroscopic and photometric analyses agree on a period of  $0.896640 \pm 0.000007$  d. We determine a mass of  $9.0 \pm 0.6 M_{\odot}$  for each component and temperatures of  $28\,000 \pm 2\,000$  K. Both values are consistent with the spectral type. The two stars are overfilling their respective Roche lobes, sharing a common envelope, and therefore the orbit is synchronised and circularised.

**Conclusions.** The GU Mon system has a fill-out factor above 0.8, containing two dwarf B-type stars on the main sequence. The two stars are in a very advanced stage of interaction, with their extreme physical similarity likely due to the common envelope. The expected evolution of such a system will very probably lead to a merger while still on the main sequence.

**Key words.** stars: binaries: spectroscopic – eclipsing – early-type – massive – individual: GU Mon

## 1. Introduction

Understanding the effects of binary interaction on the evolution of high-mass stars has become a very active topic of research. The relationship between fast rotation and binary interactions is widely discussed (e.g. Langer 2012), since it can perhaps explain the observed distribution of rotational velocities among O-type stars (Simón-Díaz & Herrero 2014).

One of the possible consequences of binary interaction is the formation of high-mass stars via a merger channel. Mergers have been considered a possible mechanism to form massive stars. However, direct collisions of stars in open clusters require extremely dense clusters ( $\approx 10^8$  stars  $\text{pc}^{-3}$ ; Clarke 2006). If the merger happens in a binary, the stellar density required to induce mergers is  $\approx 10^6$  stars  $\text{pc}^{-3}$  (Bonnell & Bate 2005), two orders of magnitude smaller than the stellar density with direct collisions. On the other hand, the binary fraction in young clusters can achieve percentages of 75% (Hu et al. 2007; Sana et al. 2012). Thus, it is not difficult to envisage a scenario for high-mass stars forming as a result of binary systems whose components end up merging. Mergers are more likely to occur in dense

stellar environments, where dynamical perturbations may induce them (e.g. Banerjee et al. 2012).

Recently, de Mink et al. (2014) simulated populations of high-mass stars, assuming a constant star formation rate. They found that the products of mergers resulting from close binary systems account for  $8^{+9}_{-4}\%$  of a sample of early-type stars. In total,  $30^{+10}_{-15}\%$  of high-mass main-sequence stars are the products of binary interactions (de Mink et al. 2014). Observationally, the binary star MY Camelopardalis, a member of the very young cluster Alicante 1 (Negueruela & Marco 2008), has been shown to be composed by two rather massive stars ( $M_{*} \gtrsim 30 M_{\odot}$ ) in a close orbit, with orbital parameters such that it should merge according to standard binary evolution models (Lorenzo et al. 2014).

Another possible consequence of binarity is the formation of blue stragglers in young open clusters. The validity of the coalescence of a binary system as a mechanism to form blue stragglers has been discussed in several works (e.g. Zinn & Searle 1976). This kind of mechanism is generally studied with regard to low-mass stars (e.g. Leonard & Linnell 1992; Beccari et al. 2013). However, blue stragglers in young open clusters may also be re-

lated to binary interactions (Marco et al. 2007). There are two possible scenarios, depending on the initial binary separation. A star may become a blue straggler because it accretes material from a companion, thus rejuvenating (Wellstein & Langer 1999). The companion then continues its evolution, leading to the possibility of a second binary interaction, unless the system is disrupted in a supernova explosion. The other option is the merger of two high-mass stars, if the initial separation is sufficiently small, as discussed above.

In this paper we analyse the properties of a probable progenitor to a high-mass merger, GU Mon. GU Mon is an eclipsing binary located in Dolidze 25, a very young open cluster in the Galactic Anticentre associated with the distant H II region Sh-2 284 (Sharpless 1959). Its galactic coordinates are  $l = 212^\circ 0$  and  $b = -1^\circ 4$ . In a recent paper (Negueruela et al. 2015, henceforth Paper I), we derive a distance of 4.5 kpc to the cluster, showing that its stars present very low abundances of oxygen and silicon (about 0.4 dex below the solar value, making Dolidze 25 the young open cluster with the lowest metallicity known in the Milky Way). GU Mon is star 13 in Dolidze 25, according to the numbering system of Moffat & Vogt (1975), who identify it as an early-type star. Using a very-low-dispersion spectrogram, Babu (1983) classified GU Mon as B8 V with an apparent magnitude of  $V = 12.3$ . Later, Lennon et al. (1990) took a spectrum of the star and identified it as an early-B star with broad lines. GU Mon was catalogued as an eclipsing binary of EW type by Zejda (2002), who derived a period of 0.89668149 d. Kreiner (2004) revised the ephemeris for a wide collection of eclipsing binaries, finding for GU Mon a period of 0.8966485 d and HJD 2452500.5891 as time of minimum. Hubscher et al. (2005) calculated new times of minima, using photoelectric photometry, 950 cycles after the previous minimum (HJD 2453352.4110 in the heliocentric system). GU Mon lies within the field of view of the CoRoT space mission. Its photometric lightcurve was analysed by Maciel et al. (2011), who derived a period of 0.897 d, an inclination of the orbit of  $72^\circ 137$  and mass ratio of 0.9, under the hypothesis that the two components had spectral type F2 II. The choice of this spectral type, at odds with all previous determinations, is not explained, and likely based on the assumption that the star is not reddened.

In the following, we present a comprehensive analysis of GU Mon, deriving its orbital and physical parameters. GU Mon represents an example of a high-mass binary system in a young open cluster whose components are already in a common envelope. Due to the fraction of the Roche lobe already shared, both stars will in all likelihood merge. We suggest that GU Mon represents a crucial stage in the evolution of such systems, presenting a “peanut-shaped” surface. The paper is arranged as follows: We first describe the observations consisting of a spectroscopic survey and photometric data. Then we carry out a comprehensive spectroscopic analysis, including spectral classification, morphological description of the spectrum, determination of the radial velocity and spectrum modelling. After this, we analyse the radial velocity and light curves, and show the results of the orbital parameters obtained from the Wilson-Devinney code. Finally, we discuss the evolutionary state of GU Mon and present our conclusions.

## 2. Observations

We carried out the spectroscopic observations with the high-resolution Fibre-fed Echelle Spectrograph (FIES) attached to the Nordic Optical Telescope (NOT), located at the Observatorio del Roque de los Muchachos (La Palma, Spain) between 2011 Jan-

uary 13 and 16. Eleven spectra were registered with exposure times of 1800 s. The signal-to noise ratio achieved is between 30 and 50. We selected the low-resolution mode ( $R=25\,000$ ), which covers the spectral range between 3700 and 7300 Å without gaps in a single, fixed setting (Telting et al. 2014). The spectra were homogeneously reduced using the FIEStool<sup>1</sup> software in advanced mode. A complete set of bias, flat and arc frames, obtained each night, was used to this aim. For wavelength calibration, we used arc spectra of a ThAr lamp. Heliocentric corrections were calculated using the rv program included in the *Starlink* suite. We list the HJD, date, and phase for every spectrum in Tab. 1. Spectra are numbered and sorted by date in ascending order.

**Table 1.** Log of spectroscopic observations. The spectrum #12 was obtained with ISIS spectrograph, described in the text, but not included in the analysis.

#	HJD -2450000	UT date year-month-day	signal-to-noise ratio
1	5574.52029	2011-01-13	45
2	5574.54390	2011-01-13	47
3	5574.59112	2011-01-13	38
4	5574.60709	2011-01-13	38
5	5575.38001	2011-01-13	43
6	5575.45015	2011-01-13	45
7	5575.52237	2011-01-14	40
8	5575.61195	2011-01-14	30
9	5576.37931	2011-01-14	32
10	5577.64320	2011-01-16	37
11	5577.65778	2011-01-16	36
12	5870.62462	2011-11-05	150
13	5874.56900	2011-11-09	150

In addition, lower-resolution spectroscopy was obtained with the ISIS double-beam spectrograph, mounted on the 4.2 m William Herschel Telescope (WHT) in La Palma (Spain). The observations were taken in service mode on the nights of November 2011, 4th and 8th, with exposure time of 900 s ( $2 \times 450$  s poses). The blue arm of the instrument was equipped with the R1200B grating and the EEV12 CCD. This configuration covers an unvignetted range of  $\approx 650$  Å with a nominal dispersion of  $0.23$  Å/pixel. To observe the whole classification range, as displayed in Fig. 3, two exposures were taken, centred on 4250 and 4900 Å. With a  $1''.5$  slit, the resolution element is about  $1.2$  Å, giving a resolving power in the classification region  $R \sim 4\,000$ . The red arm was equipped with the R1200R grating and the Red+ CCD, which gives similar coverage and dispersion. Two exposures, centred on 5600 and 6800 Å were taken. These spectra are listed at the bottom of Tab. 1, as #12 and #13, but they were not used for radial velocity determination because of the lower resolution and lack of radial velocity templates.

Photometric data were obtained with two 8-inch aperture telescopes, a Meade LX200 and a Vixen VISAC, with focal ratios of f/6.3 and f/9, respectively. The observing locations have coordinates:  $36^\circ 37' 31''$  North,  $6^\circ 21' 43''$  West and  $38^\circ 26' 23''$  North,  $0^\circ 26' 15''$  West, respectively. Observations were made through Johnson *B* and *V* filters, with uniform 120-s exposures (though the two filters were used on different nights). We reduced the data with the standard commercial software packages AIP4Win and Mira Pro. We followed the standard procedures for bias and flat corrections. A total of 1138 photometric *V*-band

<sup>1</sup> <http://www.not.iac.es/instruments/fies/fiestool/FIEStool.html>



only the He I lines, we have used all the atmospheric lines in the spectral range chosen. A solution leaving out the Balmer lines results in a slightly higher mass for the stars, by about 4%, but much higher standard deviations in the fit to the radial velocity (typically  $\sigma \approx 24 \text{ km s}^{-1}$ ).

Spectrum modelling was performed using a similar strategy as described in Lorenzo et al. (2014) and Simón-Díaz et al. (2015). In brief, the stellar parameters were obtained from a by-eye comparison of the H and He I/He II profiles from the grid of FASTWIND synthetic spectra described in Simón-Díaz et al. (2011, these are spectra with  $Z = Z_{\odot}$ ), and the spectrum #6 of GU Mon (see numbering in Tab. 1). This spectrum was chosen because the two components are clearly separated, and the wings of the Balmer lines can be used to determine the effective gravity with accuracy. Its S/N ratio is higher than those of other spectra at similar orbital phases. In the analysis process, the synthetic spectra were shifted to the radial velocities indicated in Tab. 2 and convolved with a projected rotational velocity<sup>2</sup> ( $v \sin i$ ) of  $270 \text{ km s}^{-1}$ . We found that both stars are equally contributing to the spectrum and have very similar effective temperatures and gravities ( $T_{\text{eff}} = 28000 \pm 2000 \text{ K}$ ,  $\log g = 4.1 \pm 0.2 \text{ dex}$ ). In addition, a normal Helium abundance<sup>3</sup> ( $Y_{\text{He}} = 0.10$ ) and a low value of the wind strength parameter<sup>3</sup> (Puls et al. 1996) were needed to result in a good fit in the two components.

In Fig. 4, we show the quality of the fitting to the most relevant H, He I and He II diagnostic line-profiles. We note that, while the Si IV/Si III ionization balance is better suited to constrain the effective temperature in the case of B0–B2 stars (e.g. Simón-Díaz 2010), the high  $v \sin i$  of both components of GU Mon, combined with the low signal-to-noise of the spectrum, did not allow us to use these weaker lines; hence, the relatively large uncertainty in the derived temperatures.

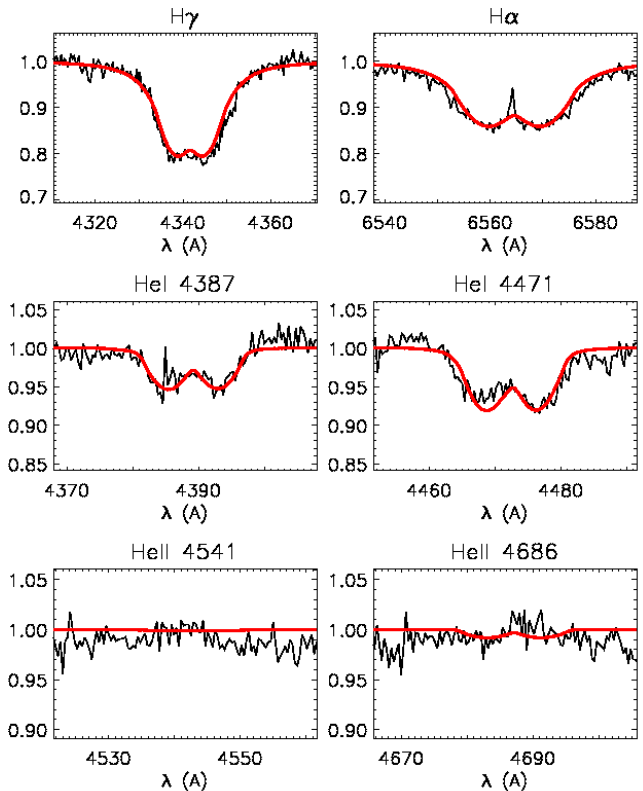
The radial velocities of the spectra observed were obtained by applying the TODCOR technique with the two templates mentioned. Spectra and templates were rebinned to a length of 10000 bins. The centre of the search area was fixed at zero  $\text{km s}^{-1}$ , because all the spectra were corrected to their heliocentric velocities. The apodization factor was set to 5% of the edges of the spectra. Radial velocities and residuals are presented in Tab. 2, which will be commented in the next section.

#### 4. Combined analysis: photometry and spectroscopy

To derive the orbital parameters of GU Mon, we have performed light curve (LC) and radial velocity curve (RVC) analysis together. We have used a program based on the generalised

<sup>2</sup> Given the quality of the spectra, we were only able to roughly constrain the projected rotational velocity between 250 and  $300 \text{ km s}^{-1}$  for each component. The rotational velocities derived from model fitting are susceptible to two possible causes of inaccuracy. On the one hand, the low signal-to-noise of some of the spectral lines can result in inaccurate profile fits. Secondly, the Struve-Sahade effect (Struve 1937; Sahade 1959), i.e. the strengthening of the profile corresponding to the component of a spectroscopic binary that is approaching the observer, can contribute to larger uncertainties. This strengthening could perhaps induce differences in the derivation of the projected rotational velocities of each star. In the end, we decided to fix  $v \sin i$  in both stars to  $270 \text{ km s}^{-1}$ , because we checked by eye that this value seemed to reproduce better most of the spectra (and not only the spectrum used for the fit). The convenience of this choice is supported by the results of the combined analysis of the radial velocity and photometric light curve, which gives a perfectly compatible value (see Tab. 3).

<sup>3</sup>  $Q = \frac{M}{(R v_{\infty})^{1.5}}$



**Fig. 4.** Some representative H, He I and He II lines in the spectrum of GU Mon (#6 in Tab. 1) in used to derive the rotational velocities and stellar parameters of both components. The red solid line is the combined best fitting FASTWIND synthetic spectrum.

Wilson-Devinney (WD) code (Wilson & Devinney 1971) in its 2010 version, assuming the Roche model, the most accurate approximations based on the principle of equipotential surfaces. LCs and RVC models are obtained by fixing some parameters and computing the rest by using differential corrections until free parameter adjustment of LCs and RVC is reached according to the least-squares criterion. We have considered that GU Mon is a contact system, in which case circularisation and synchronisation are acceptable. We have chosen mode 1 of the WD code, corresponding to overcontact binaries. In this case, the surface potentials are the same for both stars ( $\Omega_1 = \Omega_2$ ). The radiative model for both components of the binary system is an atmosphere model by Kurucz (1993). The surface is divided into a grid of  $40 \times 40$  elements for every star. To improve the convergence of the solution, we chose symmetrical derivatives (Wilson & Biermann 1976). The code can apply the detailed reflection model of Wilson (1990), a treatment especially recommended with overcontact binaries. We have also considered proximity effects on both stars. A square root limb-darkening law was applied during the process, as it is an order of magnitude more precise than the linear law (van Hamme 1993). The bolometric albedos of both components were fixed  $A_1 = A_2 = 1$ , because the atmospheres are expected to be in radiative equilibrium (von Zeipel 1924). Because of local energy conservation, this also implies gravity brightening exponents  $g_1 = g_2 = 1$ . Other constraints applied are described in mode 1 of the WD code.

A preliminary analysis of the spectroscopy provided the initial values for parameters such as period, zero point of

ephemeris, and so on. The stellar parameters, such as temperatures, are derived from the atmosphere model. The temperature ratio is not an adjustable parameter during the convergence process. This is a compulsory constraint due to the morphology of the binary star, as both components are sharing a volume of their Roche lobes, and thermal contact is accepted.

The process to convergence of all free parameters is iterative and simultaneous for all observables analysed, i.e. the radial velocity curves and the light curves. The criterion for convergence adopted is that, for three consecutive iterations, all adjustable parameters must be within two standard deviations. Once convergence is reached, five solutions are derived by varying the parameters within the standard deviation and fitting the observations again. We choose the fit with the smallest dispersion as a final solution.

#### 4.1. Light Curves

We classify the lightcurve of GU Mon phenomenologically. GU Mon as an eclipsing variable of the EW type. The differences between star 1 and star 2 are so small that they are almost indistinguishable. To quantify this similarity, we explored if there was any difference between the two photometric minima. We averaged all photometric data points between  $\phi = 0.99$  and  $0.01$ , and all points between  $\phi = 0.49$  and  $0.51$ , obtaining a difference of 6 tenths of a millimagnitude for the *V* filter and 2 millimagnitudes for the *B* filter. In both cases, this is smaller than the intrinsic dispersion ( $\sigma$ ) of the corresponding light curve. Accordingly, it is not possible to decide which is the primary minimum and which the secondary minimum. In this case, any of the eclipses can be considered as primary, and so the zero time of ephemeris can be chosen with half a cycle difference, as has happened in the literature (Zejda 2002). There is no plateau between the eclipses. The light curve exhibits a continuous and monotone shape along the cycle. This shape of the model lightcurve confirms that both stars are filling and sharing their Roche lobes. We have made sure that the zero phase of the LCs fit corresponds to the zero phase of the orbital solution. As a further check, we also determined the period of the system from the LCs and the RVC independently, obtaining the same value for both methods. The difference between the photometric and the spectroscopic period is less than one second, and thus they are the same within errors. As mentioned above, the temperature was assumed to be the same for both stars and fixed to 28 000 K. The luminosity was considered a free parameter, together with the surface potential of the stars (see Tab. 3). LCs for both filters are displayed in Fig. 5 with the model of light curve and residuals yielding a  $\sigma_V \approx 0.013$  and  $\sigma_B \approx 0.019$ . Almost all the residuals are under 0.05 mag for the *V* filter and under 0.09 mag for the *B* filter, showing in any case an excellent fit.

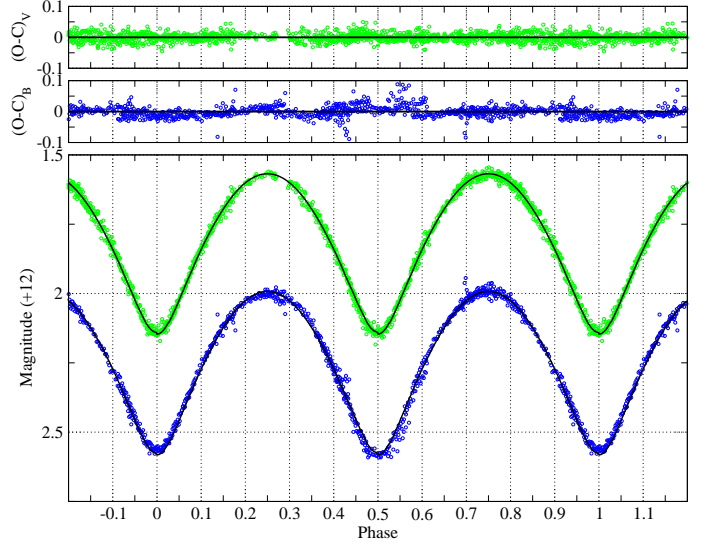
The linear ephemeris equation, where the epoch of successive times of primary-eclipse minima (phase zero),  $T_{\min}$ , is calculated from the period and zero time ephemeris as:

$$T_{\min} = \text{HJD}(2454874.46611 \pm 0.00014) + (0^d.896640 \pm 0^d.000007) \times E$$

where  $E$  is the integer value of the number of orbital cycles.

#### 4.2. Radial velocity curve

Simultaneously to the LCs analysis, we derived some orbital parameters such as systemic velocity, mass ratios and semimajor



**Fig. 5.** Light curve model fitted to the observational data in *V* filter (green) and *B* filter (blue). Residuals are displayed in the top panel.

**Table 2.** Radial velocities and residuals for both components of GU Mon, sorted by orbital phase.

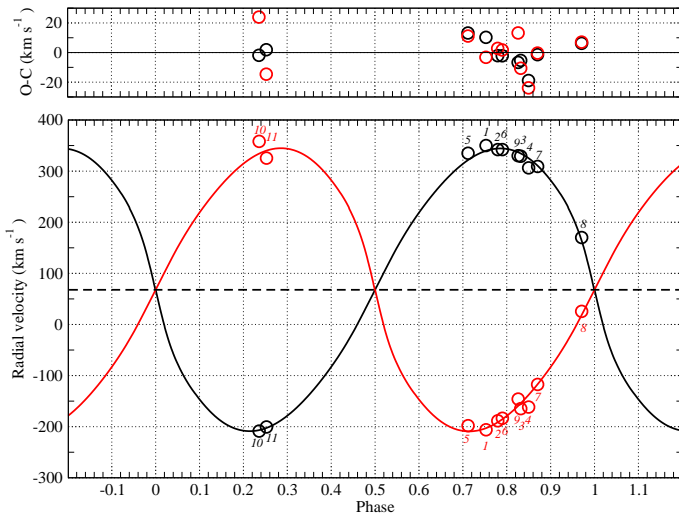
Number	Phase	RV <sub>1</sub> (km s <sup>-1</sup> )	O-C <sub>1</sub> (km s <sup>-1</sup> )	RV <sub>2</sub> (km s <sup>-1</sup> )	O-C <sub>2</sub> (km s <sup>-1</sup> )
10	0.236	-209.0	-1.9	358.0	24.0
11	0.253	-201.0	1.9	326.0	-15.0
5	0.712	335.0	13.0	-198.0	11.0
1	0.753	350.0	10.0	-206.0	-3.0
2	0.780	342.0	-2.1	-188.0	2.8
6	0.790	342.0	-2.2	-184.0	1.8
9	0.826	330.0	-7.0	-146.0	13.0
3	0.832	329.0	-5.0	-165.0	-11.0
4	0.850	306.0	-19.0	-162.0	-24.0
7	0.870	309.0	-1.4	-117.0	-0.4
8	0.971	170.0	6.0	26.0	7.0

axis (see Tab. 3) by fitting the RVC, which is displayed in Fig. 6 (bottom panel). Both stars have the same semi-amplitude of the velocity, and again we cannot assign the classical designation of primary and secondary star: both have the same mass. Therefore we stick to the designations star 1 and star 2, as with the LCs analysis. In Fig. 6, each radial velocity is marked with the number corresponding to the spectrum in Tab. 1. Even though the eccentricity is zero, we can distinguish a significant deviation from a sinusoidal shape. This is likely due to the distortion created in the stars by the proximity effects. Residuals are displayed in Fig. 6 (top). The fit to the RVC of star 1 gives smaller residuals ( $\sigma \approx 8 \text{ km s}^{-1}$ ) than the fit obtained for star 2 ( $\sigma \approx 13 \text{ km s}^{-1}$ ). As expected, the fit shows that both stars share the same systemic velocity.

We have sorted the radial velocities according to the orbital phase (see Tab. 2 and Fig. 6). Residuals are in all cases below  $25 \text{ km s}^{-1}$ . Taking into account the proximity of the stars, and the width of the spectral lines due to high rotational velocity, the model fit can be considered very good.

#### 4.3. Results

We have derived stellar parameters for both components of GU Mon (listed in Tab. 3), using simultaneous solutions for the



**Fig. 6.** Radial velocity curves fitted to the observational data and displayed against orbital phase (black line: star 1; red line: star 2). The dashed line corresponds to the systemic velocity. The residuals are displayed in the top panel.

LCs and RVC, as explained in the previous section. The uncertainties in the parameters were computed by propagating the uncertainties in the observed quantities. The eccentricity was assumed to be zero, as the review of Torres et al. (2010) shows that no measurable eccentricity has been found for any system with a period below 1.5 d. Under these conditions, we can expect the system to have circularised. Based on the time scales for synchronisation and circularisation given by Zahn (1977), we can expect  $t_{\text{sync}} \sim 10^5$  yr and  $t_{\text{circ}} \sim 10^7$  yr for the stellar masses found in GU Mon. These time scales are very strongly dependent on the ratio ( $a/R$ ), the separation divided by the stellar equatorial radius. For very short periods and  $R/a \sim 0.5$ , as we see in GU Mon, we can reasonably expect a synchronous rotation and a circular orbit, as we have verified in the results obtained. The projected rotational velocity obtained from the modelling is  $268 \pm 5$  km s $^{-1}$ , while the semi-amplitude of the orbital velocity is  $276 \pm 6$  km s $^{-1}$ . Given that the spectral modelling supports a rotational velocity for both components in the 250–300 km s $^{-1}$  (with a favoured value around 270 km s $^{-1}$ ), the assumption of synchronisation seems to be fully supported, and we conclude that both stars are tidally locked. In fact, if we study the variation of the equatorial radii due to proximity effects, we can deduce projected rotational velocities in a range from 245 km s $^{-1}$  (corresponding at equatorial angle of 76°2 and its complementary angle of 283°8, both measured from the semimajor axis) until 355 km s $^{-1}$ , close to the point radius, unapproachable for the calculation because both components share their gaseous envelopes.


GU Mon is an overcontact system, because the effective radius of the Roche lobe (Eggleton 1983) is  $3.63 R_{\odot}$ , and so the radii of both stars are larger than the effective radius of the Roche lobe (see Fig. 7). The fill-out factor (here calculated according to the description on page 110 of Kallrath & Milone 2009) expresses the degree of contact for the binary system. If we consider the equatorial radius pointing to the other component, the fill-out factor of GU Mon is  $\sim 0.8$ . A fill-out factor equal to unity would imply that the normalised surface potential is equal to the outer normalised surface potential passing through the Lagrangian point  $L_2$ . Therefore the two stars are not only touching, but sharing a substantial fraction of their envelopes. In view

**Table 3.** Stellar parameters derived from the combined analysis of the radial velocity and photometric light curve.

	Star 1	Star 2
Orbital period (day)	$0.896640 \pm 0.000007$	
Zero point of ephemeris (HJD)	$2454874.46611 \pm 0.00014$	
Eccentricity	0 (assumed)	
Inclination ( $^{\circ}$ )	$72.34 \pm 0.09$	
Longitude of periastron ( $^{\circ}$ )	90	270
Systemic velocity (km s $^{-1}$ )	$68 \pm 5$	
Semi-amplitude of velocity (km s $^{-1}$ )	$276 \pm 6$	$276 \pm 6$
Semimajor axis ( $R_{\odot}$ )	$10.25 \pm 0.22$	
Surface normalised potential	$3.340 \pm 0.006$	
Mass ( $M_{\odot}$ )	$9.0 \pm 0.6$	$9.0 \pm 0.6$
Mass ratio ( $M_2/M_1$ )	$0.999 \pm 0.004$	
Mean equatorial radius ( $R_{\odot}$ )	$4.98 \pm 0.12$	$4.98 \pm 0.12$
Polar radius ( $R_{\odot}$ )	$4.24 \pm 0.10$	$4.24 \pm 0.10$
Side radius ( $R_{\odot}$ )	$4.60 \pm 0.12$	$4.60 \pm 0.12$
Back radius ( $R_{\odot}$ )	$5.48 \pm 0.16$	$5.48 \pm 0.16$
Projected rotational velocity <sup>(1)</sup> (km s $^{-1}$ )	$268 \pm 5$	$268 \pm 5$
Surface effective gravity <sup>(2)</sup> (log $g$ )	$4.07 \pm 0.04$	$4.07 \pm 0.04$
Luminosity ratio ( $L_2/L_1$ )	$0.9999 \pm 0.0015$	

<sup>(1)</sup> calculated from the mean equatorial radius <sup>(2)</sup> calculated from the side radius

of this, we can speculate about the possibility that the indistinguishability of the two stars is a consequence of mass transfer, which has led to an object that is, in many senses, a single star with two cores.



**Fig. 7.** Representative drawing of GU Mon to scale at quadrature phase, created with the *PHOEBE* 2.0-alpha code via the Python interface.

Eclipsing binaries allow the derivation of geometrical distances to the systems, which can be very precise (e.g. Southworth et al. 2004; Vilardell et al. 2010). In overcontact binaries, there are many complications, due to the interaction and geometrical distortion, but a direct distance estimate is still possible from the stellar parameters. We used the effective temperature 28000 K, obtained from the atmosphere model fit to compute a distance-dependent flux, in standard physical units, including those proximity effects supported by the model. This procedure, though approximate, is more accurate than the simple use of the mean radii. We follow the procedure described in Vilardell et al. (2010). The parameters used are showed in Tab. 4, together with our distance calculation,  $3.8 \pm 0.5$  kpc. The large error is mainly due to the relatively large uncertainties in the extinction and the bolometric correction. Indeed, the uncertainty in the extinction is underestimated, because we have simply as-

**Table 4.** Parameters resulting from the direct estimation distance of GU Mon.

Binary properties		
$E(B - V)$ (mag)	$0.71 \pm 0.03$	
$A_V$	$2.2 \pm 0.23$	
$M_V$ (mag)	$-3.56 \pm 0.15$	
$(V_0 - M_V)$ (mag)	$12.92 \pm 0.28$	
distance (pc)	$3800 \pm 500$	
Component properties	star 1	star 2
$M_V$ (mag)	$-2.81 \pm 0.15$	$-2.81 \pm 0.15$
$(B - V)_0$ (mag)	$-0.28 \pm 0.01$	$-0.28 \pm 0.01$

sumed a standard extinction law, as this seemed enough to describe the reddening of most cluster members (Paper I).

## 5. Discussion

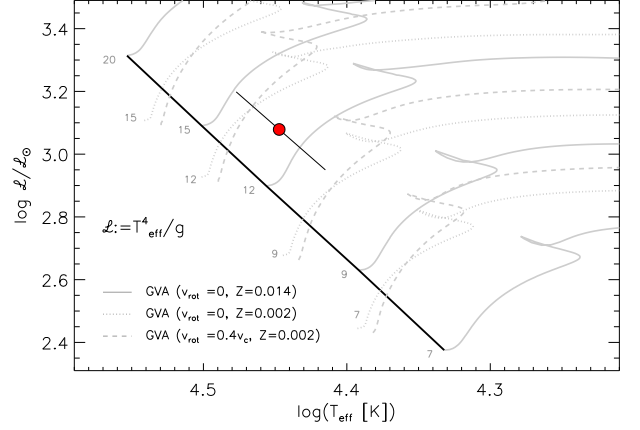
We have calculated full orbital and stellar parameters for GU Mon. Our model fits to the light curves and the RVC are very good given the quality of the spectroscopic data. All the stellar parameters derived from the atmosphere model agree with those deduced from the orbital analysis. The projected rotational velocity has been discussed in the previous section in the context of circularisation. In the case of surface gravity, the agreement is perfect. The atmosphere model gives  $\log g = 4.1 \pm 0.2$  and the orbital analysis,  $\log g = 4.07 \pm 0.04$ . Therefore we can be sure that the stars are on the main sequence, and not far from the ZAMS. Finally, the direct distance estimation to GU Mon is  $3.8 \pm 0.5$  kpc, compatible within errors with the distance derived to the cluster Dolidze 25 of  $4.5 \pm 0.5$  kpc, based on several indicators (Paper I). The systemic velocity of GU Mon is  $68 \pm 5$  km s<sup>-1</sup> in the heliocentric system, which corresponds to  $v_{\text{LSR}} = 54 \pm 5$  km s<sup>-1</sup>. As shown in Paper I, other members of the cluster show radial velocities between  $45 \pm 3$  km s<sup>-1</sup> and  $48 \pm 3$  km s<sup>-1</sup>. The radial velocity of GU Mon is thus fully compatible with cluster membership.

**Table 5.** Close binaries with early-type stars on the main sequence and orbital period shorter than one day (extracted from Polushina 2004).

Name	Period (d)	Spectral type	Mass ( $M_\odot$ )
BH Cen	0.792	B3+B3	$9.4 \pm 5.4 + 7.9 \pm 5.4$ (1)
V593 Cen	0.755	B1 Vn	unknown
EM Cep	0.806	B0.5 V+B1 Ve	$10.51 + 9.46$ (2)
BR Mus	0.798	B3	unknown
V701 Sco	0.762	B1 V-B1.5 V	$10.3 + 10.2$ (3)
CT Tau	0.667	B2+B2	unknown

References: (1) Leung et al. (1984), (2) Hohle et al. (2010); (3) Polushina (2004).

The masses of the two components of GU Mon are broadly compatible with their spectral type, but slightly lower than expected. The solution obtained by applying TODCOR while masking the Balmer lines gives masses of  $9.4 M_\odot$ . This value lies within the uncertainty calculated (see Tab. 3). Given the much higher residuals in the radial velocity curve fit, we decided to stick to the result obtained with the whole set of lines. For comparison, we can consider some other binaries with B1 V components. The overcontact system V701 Sco, which will be discussed below, contains two identical stars with mass  $\approx 10.2 M_\odot$  (Tab. 5). Among detached binaries, one of the best examples is DW Car, a member of the very young open cluster Collinder 228,

**Fig. 8.** Location of the two "twin" components of GU Mon in the spectroscopic HR diagram, including the uncertainties in  $T_{\text{eff}}$  and  $\log L$ . Three sets of tracks from the Geneva group are overplotted to illustrate the effects of metallicity and rotation. Only the ZAMS for the non-rotating models at solar metallicity is shown.

whose components have been both classified as B1 V. With an orbital period of 1.3 d, they have masses of  $11.34 \pm 0.12$  and  $10.63 \pm 0.14 M_\odot$  (Southworth & Clausen 2007; Clausen et al. 2007). This object is almost certainly a pre-contact binary, and both components seem to be still very compact, as in GU Mon. The cooler component of V578 Mon, in the very young cluster NGC 2244, has a temperature and radius similar to those of GU Mon, and a mass of  $10.3 M_\odot$  (Hensberge et al. 2000). This is also a pre-contact system. Finally, V Pup is a post-mass transfer system, where the B1 V primary (very likely the mass gainer) has a mass of  $12.5 M_\odot$  (Stickland et al. 1998).

The relatively low masses for the components of GU Mon may be partially explained by the low metallicity of Do 25. With an oxygen abundance  $-0.4$  dex below solar, Do 25 has a metallicity lower than the LMC. Stars at lower metallicity are known to be more compact and hotter at a given mass. To check this effect, in Fig. 8 we plot the position of the components of GU Mon in the spectroscopic HR diagram (Langer & Kudritzki 2014), together with theoretical isochrones from the Geneva group corresponding to solar and SMC-like metallicities (Ekström et al. 2012; Georgy et al. 2013). The metallicity of Do 25 falls approximately between the two, somewhat closer to the SMC. The solar metallicity tracks would indicate masses of  $\approx 13 \pm 2 M_\odot$  for each of the stars, higher than any of the B1 V stars in eclipsing binaries, even though the values of  $T_{\text{eff}}$  and  $\log g$  that we find for GU Mon can be considered typical of the spectral type. This is probably a reflection of the well-known discrepancy between evolutionary masses and other determinations. For SMC metallicity, the mass of the stars would be  $\approx 11 \pm 2 M_\odot$ , still higher than the dynamical values, but now compatible within errors.

On the other hand, the fact that numerous metallic lines are clearly seen in the spectrum even at this low metallicity means that the spectral type cannot be later than B1. Several weak O II lines that have disappeared by B2 V are clearly seen in Fig. 3 in spite of the high rotational velocity. Even at B1.5 V, the C II 4267 Å line should be rather stronger than the lines surrounding it, unless Carbon is severely depleted. But the spectrum shows no evidence for the Nitrogen enhancement that generally accompanies Carbon depletion, and that could be a signature of chemical mixing. Therefore we have to conclude that the components of GU Mon are two "normal" low-metallicity B1 V stars.

A possible reason for their anomalous position in the sHR diagram is the inability of theoretical models of single stars to reproduce the properties of stars in close contact. As of now, there are no theoretical models for high-mass binaries able to predict the physical properties of the stars during the overcontact phase. In support of this possibility, we have to note that all the B1 V stars with dynamical masses listed in the preceding paragraphs have lower masses than predicted by the solar-metallicity tracks. According to Almeida et al. (2015), this also implies that a realistic treatment of heat transfer during the contact phase is missing. If so, the masses derived from our analysis could be less accurate than what the formal errors of the WD code would indicate or perhaps the stars could be hotter than corresponds to their mass because of the common envelope.

Our results show that GU Mon is in an advanced stage of interaction. Even so, its parameters are not very unusual. In Table 5, we list known binaries whose components are OB stars on the main sequence with a period shorter than a day, as in GU Mon. For three of them, accurate parameters have not been derived. The components of BH Cen have spectral types later than those of GU Mon, and their masses are not known with accuracy. BH Cen belongs to the young open cluster IC 2944, where star formation is in process (Qian et al. 2006), as in Dolidze 25. Two systems, EM Cep and V701 Sco, are very similar to GU Mon, having comparable masses. However, we must caution that Hilditch et al. (1982) argued that EM Cep is not an eclipsing binary at all, but instead a  $\beta$  Cep pulsator, with the photometric variability being due to pulsations. This hypothesis has not been refuted to date<sup>4</sup>. V701 Sco, on the other hand, seems an excellent analogue to GU Mon. It is a member of the very young open cluster NGC 6383 (Sahade & Berón Dávila 1963; Lloyd Evans 1978). Again, star formation is still active in this cluster, centred on the 3.4 d binary HD 159 176 (O7 V((f))+O7 V((f)); Linder et al. 2007). Like Do 25, NGC 6383 has an estimated age slightly below 3 Ma, and contains many pre-main-sequence stars (Rauw et al. 2010). Bell & Malcolm (1987) studied the evolutionary state of V701 Sco, coming to the conclusion that the system had formed already close to contact, with a mass ratio close to unity. Qian et al. (2006) go as far as suggesting that V701 Sco formed already in an overcontact configuration. By analogy, GU Mon, that has a similar age and orbital period, should also have formed in a configuration very similar to the present one.

The presence of all these systems in young open clusters suggests that similar systems, with twin components in a contact configuration are quite common. Recent spectroscopic surveys (e.g. Sota et al. 2014) are showing that most of the stars classified as “n” or “nn” (i.e. with broad lines) in photographic spectra are in reality close binaries with high rotational velocities. However, moderately-high spectral resolution is needed to see the two components, and so many more similar binaries may be hidden in young open clusters.

The evolution of such systems is not clear. Given the very short orbital periods and mass ratios close to unity, slow case A mass transfer is likely to dominate their evolution (Pols 1994; de Mink et al. 2007). According to Wellstein et al. (2001), if the two systems fill their Roche lobes while the primary is still burning hydrogen in its core, a merger is the most likely outcome, as the short orbital period is believed to preclude common enve-

lope ejection. Given the age of Do 25 ( $\lesssim 3$  Ma), the components of GU Mon are still quite close to the ZAMS, and they have already filled their respective lobes. As a matter of fact, unless the original orbital period was considerably longer, evolutionary models indicate that they were already in contact at age zero (Wellstein et al. 2001). The exact initial period for which merger is unavoidable is not known, because of the extreme difficulty in reproducing the physics of the common envelope phase. Some semi-detached systems with short periods are believed to be post-contact binaries, whose orbital periods are increasing after a minimum was reached during fast case A mass transfer. Examples of this are TU Mus ( $P_{\text{orb}} = 1.4$  d, O7 V+O8 V; Penny et al. 2008), or IU Aur<sup>5</sup> ( $P_{\text{orb}} = 1.8$  d, O9.5 V+B0.5 V; Özdemir et al. 2003). In these cases, the contact phase should be short lived (Qian et al. 2013, and references therein). In contrast, the detection of several systems with early B components in a contact configuration with orbital periods  $< 1$  d suggests that they are in a long-lived phase that will lead to merger. The only way in which a merger could be avoided is if rotational mixing leads to homogeneous evolution, forcing the two stars to become hotter and more compact. However, the observed rotational velocity for the components of GU Mon, about  $270 \text{ km s}^{-1}$ , seems far too small to lead to homogeneous evolution. In this aspect, it is similar to the much more massive system MY Cam (Lorenzo et al. 2014). In addition, the lack of nitrogen enhancement does not support rotationally-induced chemical mixing, though this could be hidden if the common envelope is effectively detached from the cores. In all, however, the current evidence strongly supports a future evolution leading to merger and the formation of a blue straggler in Do 25.

## 6. Conclusions

Our analysis has shown that GU Mon is an overcontact eclipsing binary with almost identical components. The two stars present parameters typical of main sequence stars of spectral type B1 V. Given the age of the cluster Do 25, of which they are members, they cannot be very far away from the ZAMS. The derivation of accurate stellar parameters is hindered by the shallowness of all lines, caused by the high rotational velocity of the stars. The present-day rotational velocity of the stars, however, is far too low for homogeneous evolution. According to evolutionary models (Wellstein et al. 2001), the system should be transferring material slowly and will evolve towards a merger. The result of this merger will probably be a main-sequence star with a mass close to the total mass of the system, which would then be a blue straggler in Do 25. Our modelling shows that, at this stage, the binary already possesses a single atmosphere wrapping both cores. The transfer of material from the inner layers to the common envelope in this type of overcontact binaries has not been studied, and so we cannot obtain information from the stellar interior (for example, we do not know if we should expect evidence of chemical mixing). From the outside, the stellar atmosphere resembles that of a single star but with a very specific morphology, a “peanut shape”. GU Mon is not unique, as there seem to be several similar systems, with periods shorter than one day. For all these objects, reversal of the orbital evolution seems unlikely, as no examples of high-mass systems with increasing periods and orbital periods shorter than  $\sim 1.5$  d are known. Therefore

<sup>4</sup> We note that this possibility is ruled out for GU Mon, which clearly shows double lines moving in phase with the photometric lightcurve and becoming a single line at the times of eclipses. Moreover, there are no noticeable variations in the depth of the spectral lines.

<sup>5</sup> However, we have to note that in both TU Mus and IU Aur, there is a fair chance that the binary evolution is driven by a third body in the system (Qian et al. 2006).

GU Mon seems to represent a point in evolution between the initial contact and the definitive merger of both components.

**Acknowledgements.** Partially based on observations made with the Nordic Optical Telescope, operated by the Nordic Optical Telescope Scientific Association, and the WHT, operated on the island of La Palma by the Isaac Newton Group, both in the Spanish Observatorio del Roque de Los Muchachos of the Instituto de Astrofísica de Canarias. The WHT observations were taken as part of the service programmes, and we would like to thank the staff astronomers for their diligence. This research is partially supported by the Spanish Ministerio de Economía y Competitividad under grants AYA2012-39364-C02-01/02 and AYA2015-68012-C2-1/2, and the European Union. This research has made use of the Simbad service developed at the Centre de Données Astronomiques de Strasbourg, France.

## References

- Almeida, L.A., Sana, H., de Mink, S.E., et al. 2015, *ApJ*, 812, 102
- Andersen, J., Clausen, J. V., & Nordstrom, B. 1980, *Close Binary Stars: Observations and Interpretation*, 88, 81
- Auvergne, M., Bodin, P., Boissard, L., et al. 2009, *A&A*, 506, 411
- Babu, G.S.D. 1983, *JApA*, 4, 235
- Banerjee, S., Kroupa, P., & Oh, S. 2012, *MNRAS*, 426, 1416
- Beccari, G., Dalessandro, E., Lanzoni, B., et al. 2013, *ApJ*, 776, 60
- Bell, S.A., & Malcolm, G.J. 1987, *MNRAS*, 226, 899
- Bonnell, I. A., & Bate, M. R. 2005, *MNRAS*, 362, 915
- Clarke, C. 2006, *Journal of Physics Conference Series*, 54, 190
- Clausen, J. V., Helt, B. E., Giménez, A., et al. 2007, *A&A*, 461, 1065
- de Mink, S. E., Pols, O.R., & Hilditch, R.W. 2007, *A&A*, 467, 1181
- de Mink, S. E., Cantiello, M., Langer, N., et al. 2009, *A&A*, 497, 243
- de Mink, S. E., Sana, H., Langer, N., Izzard, R. G., & Schneider, F. R. N. 2014, *ApJ*, 782, 7
- Eggleton, P. P. 1983, *ApJ*, 268, 368
- Ekström, S., Georgy, C., Eggenberger, P., et al. 2012, *A&A*, 537, A146
- Georgy, C., Ekström, S., Eggenberger, P., et al. 2013, *A&A*, 558, A103
- Hensberge, H., Pavlovski, K., & Verschueren, W. 2000, *A&A*, 358, 395
- Hilditch, R. W., McLean, B. J., & Reid, I. N. 1982, *MNRAS*, 200, 1153
- Hohle, M. M., Neuhäuser, R., & Schutz, B. F. 2010, *Astronomische Nachrichten*, 331, 349
- Hu, Y., Liu, Q., Deng, L., & de Grijs, R. 2007, *IAU Symposium*, 241, 347
- Hubscher, J., Paschke, A., & Walter, F. 2005, *Information Bulletin on Variable Stars*, 5657, 1
- Kallrath, J., & Milone, E. F. 2009, *Eclipsing Binary Stars: Modeling and Analysis: Astronomy and Astrophysics Library*. ISBN 978-1-4419-0698-4. Springer-Verlag New York, 2009,
- Kreiner, J. M. 2004,
- Kurucz, R. L. 1993, *VizieR Online Data Catalog*, 6039
- Langer, N. 2012, *ARA&A*, 50, 107
- Langer, N., & Kudritzki, R. P. 2014, *A&A*, 564, A52
- Lennon, D. J., Dufton, P. L., Fitzsimmons, A., Gehren, T., & Nissen, P. E. 1990, *A&A*, 240, 349
- Leonard, P. J. T., & Linnell, A. P. 1992, *AJ*, 103, 1928
- Leung, K.-C., Zhai, D.-S., Sistero, R. F., Grieco, A., & Candellero, B. 1984, *AJ*, 89, 872
- Linder, N., Rauw, G., Sana, H., De Becker, M., & Gosset, E. 2007, *A&A*, 474, 193
- Lorenzo, J., Negueruela, I., Baker, A. K. F. V., et al. 2014, *A&A*, 572, A110
- Lloyd Evans, T. 1978, *MNRAS*, 184, 661
- Maciel, S. C., Osorio, Y. F. M., & De Medeiros, J. R. 2011, *New A*, 16, 68
- Marco, A., Negueruela, I., & Motch, C. 2007, *Astronomical Society of the Pacific Conference Series*, Volume 361, 388
- Moffat, A. F. J., & Vogt, N. 1975, *A&AS*, 20, 85
- Negueruela, I., & Marco, A. 2008, *A&A*, 492, 441
- Negueruela, I., Simón-Díaz, S., Lorenzo, J., Castro, N., & Herrero, A. 2015, *A&A*, 584, A77
- Özdemir, S., Mayer, P., Drechsel, H., Demircan, O., & Ak, H. 2003, *A&A*, 403, 675
- Penny, L.R., Ouzts, C., & Gies, D.R. 2008, *ApJ*, 681, 554
- Pols, O.R. 1994, *A&A*, 290, 119
- Polushina, T. S. 2004, *Astronomical and Astrophysical Transactions*, 23, 213
- Puls, J., Kudritzki, R.-P., Herrero, A., et al. 1996, *A&A*, 305, 171
- Puls, J., Urbaneja, M.A., Venero, R., et al. 2005, *A&A*, 435, 669
- Qian, S.-B., Liu, L., & Kreiner, J. M. 2006, *New A*, 12, 117
- Qian, S.-B., Zhang, J., Wang, J.-J., et al. 2006, *ApJ*, 207, 22
- Rauw, G., Manfroid, J., & De Becker, M. 2010, *A&A*, 511, A25
- Sahade, J. 1959, *PASP*, 71, 151
- Sahade, J., & Berón Dávila, F. 1963, *Annales d'Astrophysique*, 26, 153
- Sana, H., Gosset, E., Nazé, Y., Rauw, G., & Linder, N. 2008, *MNRAS*, 386, 447
- Sana, H., de Mink, S. E., de Koter, A., et al. 2012, *Science*, 337, 444
- Santolaya-Rey, A.E., Puls, J., & Herrero, A. 1997, *A&A*, 323, 488
- Sharpless, S. 1959, *ApJS*, 4, 257
- Simón-Díaz, S. 2010, *A&A*, 510, A22
- Simón-Díaz, S., Castro, N., Herrero, A., et al. 2011, *Journal of Physics Conference Series*, 328, 012021
- Simón-Díaz, S. & Herrero, A. 2014, *A&A*, 562, 135
- Simón-Díaz, S., Caballero, J. A., Lorenzo, J., et al. 2015, *ApJ*, 799, 169
- Smith, N. 2014, *ARA&A*, 52, 487
- Snow, T. P., Jr., & Smith, W. H. 1977, *ApJ*, 217, 68
- Southworth, J., & Clausen, J. V. 2007, *A&A*, 461, 1077
- Southworth, J., Maxted, P. F. L., & Smalley, B. 2004, *MNRAS*, 351, 1277
- Sota, A., Maíz Apellániz, J., Morrell, N.I., et al. 2014, *ApJS*, 211, 10
- Stickland, D.J., Lloyd, C., Pachoulakis, I., & Koch, R.H. 1998, *The Observatory*, 118, 356
- Struve, O. 1937, *ApJ*, 85, 41
- Telting, J. H., Avila, G., Buchhave, L., et al. 2014, *Astronomische Nachrichten*, 335, 41
- Torres, G., Andersen, J., & Giménez, A. 2010, *A&A Rev.*, 18, 67
- van Hamme, W. 1993, *AJ*, 106, 2096
- Vilardell, F., Ribas, I., Jordi, C., Fitzpatrick, E. L., & Guinan, E. F. 2010, *A&A*, 509, A70
- von Zeipel, H. 1924, *MNRAS*, 84, 665
- Walborn, N.R. & Fitzpatrick, E.L. 1990, *PASP*, 102, 379
- Wellstein, S., & Langer, N. 2001, *A&A*, 350, 148
- Wellstein, S., Langer, N., & Braun, H. 2001, *A&A*, 369, 939
- Wilson, R. E., & Devinney, E. J. 1971, *ApJ*, 166, 605
- Wilson, R. E., & Biermann, P. 1976, *A&A*, 48, 349
- Wilson, R. E. 1990, *ApJ*, 356, 613
- Zahn, J.-P. 1977, *A&A*, 57, 383
- Zejda, M. 2002, *Information Bulletin on Variable Stars*, 5287, 1
- Zinn, R., & Searle, L. 1976, *ApJ*, 209, 734
- Zucker, S., & Mazeh, T. 1994, *ApJ*, 420, 806