SGO: An ultrafast engine for ab initio atomic structure global optimization by differential evolution

Zhanghui Chen*

Materials Sciences Division, Lawrence Berkeley National Laboratory, One Cyclotron Road, Mail Stop 50F, Berkeley, California 94720, United States and State Key Laboratory of Superlattices and Microstructures, Institute of Semiconductors, Chinese Academy of Sciences, P.O. Box 912, Beijing 100083, People's Republic of China

Weile Jia and Lin-Wang Wang[†]

Materials Sciences Division, Lawrence Berkeley National Laboratory, One Cyclotron Road, Mail Stop 50F, Berkeley, California 94720, United States (Dated: October 8, 2018)

Abstract

This paper presents a fast method for global search of atomic structures at ab initio level. The structures global optimization (SGO) engine consists of a high-efficiency differential evolution algorithm, accelerated local relaxation methods and an ultrafast plane-wave density functional theory code run on GPU machines. It can search the global-minimum configurations of crystals, two-dimensional materials and quantum clusters without symmetry restriction in a very short time (half or several hours). The engine is also able to search the energy landscape of a given system, which is useful for exploration of materials properties for emerging applications. The exploration of carbon monolayer and platinum atomic clusters found several new stable configurations.

I. INTRODUCTIONS

Global search of atomic structures¹⁻⁶ is very useful in material science, especially for the exploration of new materials that play important roles in emergent applications such as energy-storage⁷, superconductivity^{8,9}, photocatalytic water splitting^{10,11} and high-pressure materials^{12–15}. Due to the complex energy landscape, the theoretical prediction of atomic structures is extremely difficult^{1,16}. The conventional global search methods need tens of thousands of atomic structure local relaxations to locate the target minimum^{1,2,17}. Since each local relaxation is performed by density functional theory (DFT) calculations or other ab initio methods, the whole search procedure is very time consuming^{16,18}. A simple search job could cost several days or even several weeks. Therefore, it is critical to accelerate the search by highly efficient algorithms.

There have been some groups that developed efficient global search engine for atomic structures. For example, Oganov et al. developed a package USPEX (Universal Structure Predictor: Evolutionary Xtallography) for crystal structure prediction based on genetic algorithm^{2,19}. Ma et al. set up a crystal searching method through particle-swarm optimization, and obtained great success in high-pressure materials^{14,15,20}. Catlow et al. used genetic algorithm to generate plausible crystal structures from the knowledge of only the unit cell dimensions and constituent elements^{1,21}. Zunger and Zhang et al. used genetic algorithm and global space-group optimization for inverse design of materials^{22,23}. Besides, basin/minima hopping algorithms have been adopted by many groups for atomic clusters searches^{17,24,25}. Our own PDECO (parallel differential evolution cluster optimization) procedure also showed superior performance in the search of various clusters²⁶. These activities in this area indicate the importance of high-efficiency search algorithms for crystals, clusters and other atomic structures from emergent applications.

In this paper, we present an ultrafast engine for structures global optimization $(SGO)^{27}$ with acceleration on all the levels of searches. The algorithm on the level of global search uses parallel differential evolution (DE) that has been demonstrated to be of high efficiency in searching structures^{26,28,29}. On the middle level, the local relaxation of atomic structures employ curved-line-search (CLS) method³⁰ and preconditioned conjugate gradient (PCG) algorithm³¹, both of which are based on force fitting and have been demonstrated to be 2-6 times faster than conventional conjugate gradient (CG) algorithm^{32,33}. On the level of

the energy and force evaluation, we use an ultrafast DFT plane-wave code run on GPU machines^{34–37}. The integration of three-level acceleration enables the ultrafast global search of atomic structures. Symmetry restriction that is widely used for acceleration in other packages^{2,14,20} is not required here. Tests for crystals, two-dimensional (2D) materials and quantum clusters demonstrate the superior search performance of SGO engine. Moreover, this engine can also search the energy landscape of given systems, which is useful for exploration of materials properties.

The paper is organized as follows. Section 2 introduces the search engine with the threelevel acceleration algorithms. Section 3 presents the tests on crystals, 2D materials and quantum clusters as well as the searches of energy landscape. The concluded remarks are drawn in Section 4.

II. METHODS

A. Overview of the SGO engine

Our search engine SGO consists of three levels, as shown in Figure 1. On the top level, we employ an improved parallel DE algorithm for global search. On the middle level, CLS and PCG algorithms are employed for accelerated local relaxation of each atomic structure into its nearest local minimum. On the bottom level, the energy and atomic force of each structure are calculated self-consistently by the DFT plane-wave code run on GPU machines.

B. Fast global search

The global search is implemented by a high-efficiency parallel DE algorithm. DE^{28,29,38–42} belongs to the family of evolutionary algorithms (EAs)^{43–45}. It employs multiple individuals' cooperation and evolutionary operators to find the global minimum of the objective function. Compared to most other EAs, it is much more simple and straightforward to implement. The main search engine requires less than 30 lines of C or FORTRAN code^{29,42}. Due to very robust control parameters and low space complexity^{29,39,42}, DE is highly efficient. Since its proposal in 1995²⁸, DE continues to secure front ranks in various competitions and exhibits superior performance than all the other EAs in most of optimization problems^{28,29,38–42}.



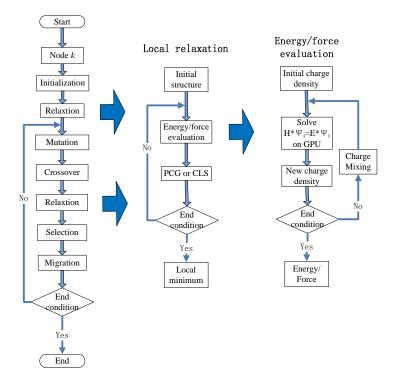


FIG. 1. Flow chart of the SGO engine. It consists of three modules: global search (left), local relaxation (middle) and energy/force evaluation (right).

Assuming an optimization problem is formulated as: $\min_{X} f(X)$, where X is a vector of $1 \times n$ variables, DE works with a population of N_p candidate solutions, i.e., $X_{i,G}$, $i = 1, ..., N_p$, where *i* is the index of the individual and *G* is the generation in the evolution. Random initialization, mutation, crossover and selection operators are then employed to evolve the population. These operators are similar as other EAs except the mutation one which applies the vector differential between the existing population members for determining both the degree and direction of the perturbation to the individual subject. A conventional differential mutation is designed to be a linear combination between a randomly selected base individual and a scaled difference between two other donor individuals:

$$V_{i,G} = X_{r3,G} + F\left(X_{r1,G} - X_{r2,G}\right) \tag{1}$$

where $i = 1, \dots, N_p$; $r1, r2, r3 \in 1, \dots, N_p$ are randomly selected and satisfy $r1 \neq r2 \neq r3 \neq i$; $V_{i,G} = (v_{1,i,G}, \dots, v_{j,i,G}, \dots, v_{n,i,G})$ is the perturbed individual and the scaling factor F ($F \in [0, 1]$) is a control parameter.

Our DE search engine is an improved version of the conventional procedure based on

the characteristics of atomic structures optimization. The complete search flow chart (left module of Figure 1) consists of initialization of individuals (i.e., atomic structures) on each node followed by local relaxation to their nearest local minimum. Then, improved mutation and crossover operators are implemented to produce possible descendant which are further locally relaxed. We then use greedy selection and migration operators to determine the final descendant to next evolution. Such procedure is repeated until the global minimum is found or end condition is reached.

In details, the population initialization includes the following operations. Firstly, the supercell box size of each atomic structure is generated by a slightly random perturbation of the values set by the user. The atoms are then randomly arranged inner the supercell. The atom coordinates are constricted depending on the type of systems (atomic clusters, 2D materials, 3D periodic systems, adsorption systems, etc.). For example, atoms will be placed at a slab space for 2D materials. To guarantee the individual quality and population diversity, SGO will check distance between atoms in one structure and check similarity between different structures. Chaos operator and growing operator (see Ref. 26 for details) are also considered to improve the sampling.

For the mutation scheme, the following triangle differential mutation³⁸ is used:

$$V_{i,G+1} = (X_{r1,G} + X_{r2,G} + X_{r3,G})/3 + (p_2 - p_1) (X_{r1,G} - X_{r2,G}) + (p_3 - p_2) (X_{r2,G} - X_{r3,G}) + (p_1 - p_3) (X_{r3,G} - X_{r1,G})$$
(2)

where $p_1 = |f(X_{r1,G})|/p'$, $p_2 = |f(X_{r2,G})|/p'$, $p_3 = |f(X_{r3,G})|/p'$ and $p' = |f(X_{r1,G})| + |f(X_{r2,G})| + |f(X_{r3,G})|$. $i = 1, \dots, N_p$; $r1, r2, r3 \in 1, \dots, N_p$ are randomly selected and satisfy $r1 \neq r2 \neq r3 \neq i$. Compared to Formula (1), this scheme is shown to well maintain the balance between the local convergent speed and the global search possibility when the population size is small.

For the crossover scheme, the conventional multi-point crossover is replaced by the cutand-splice crossover^{6,46} which can makes use of the three-dimensional space distribution information of the parent structures. SGO provides two schemes: plane-cut-splice and sphere-cut-splice. Assuming the two parent structures are noted as P1 and P2, the first scheme chooses a random plane passing through the mass center of each structure. Then it cuts the structures on this plane, and assembles one child from the atoms of P1 which lie above the plane, and the atoms of P2 which lie below the plane. If the child does not contain the correct number of atoms, the operator rotates the plane until the generated offspring contain the correct number of atoms. The second scheme chooses a random sphere around each structure. Parent structures exchange their atoms inner the sphere to produce the offspring. It is found that the sphere scheme has better performance in large systems or core-shell systems⁶. Figure 2(a) and 2(b) illustrate the plane-cut-splice and sphere-cut-splice crossover, respectively.

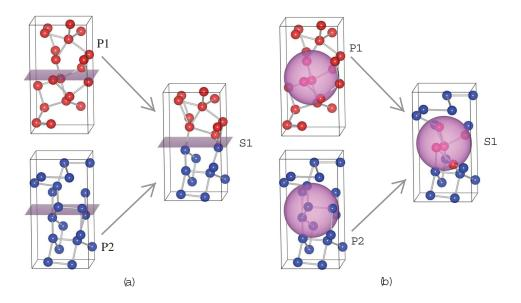


FIG. 2. Schematic diagram for the cut-and-splice crossover. (a) is the plane scheme and (b) is the sphere scheme. P1 and P2 are the two parent structures while S1 is the generated offspring structure.

For the selection scheme, SGO uses a simple greedy operator, i.e., the lower-energy one between parents and offsprings survives. For the parallel scheme, SGO employs a subpopulation-type parallelization. The whole population is partitioned into several subpopulations, each of which communicates with others by the migration operator^{41,42}. Such improvements have shown better search efficiency. More details about these evolutionary operators can be found in Ref. 6 and 26.

C. Accelerated local relaxation

The initial structure passed to the module of local relaxation (middle module of Figure 1) is usually far from its nearest local minimum. Conventional relaxation methods, such as CG algorithm³², need hundreds of steps to reach convergence^{30,31}. It is thus crucial to speed

up this process.

We have proposed two accelerated local relaxation algorithms in Ref. 30 and Ref. 31. One is CLS algorithm³⁰, which is based on on-the-flight force learning and a corresponding curved line minimization algorithm. CLS algorithm firstly call a non-linear force-fitting procedure to improve the classical force field to reproduce the DFT atomic forces. The fitted force field provides a guided search curve from the initial configuration to its minimum. CLS then implements ab initio line minimization along this guided curve on DFT energy landscape. The algorithm repeats force fitting, constructing guided search curve and ab initio line minimization until locating the DFT local minimum.

The other one is PCG algorithm³¹, in which the pre-conditioner is provided by an approximate inverse Hessian matrix. In details, PCG also firstly call force-fitting procedure to improve the parameters of classical force field, so as to reproduce the DFT atomic forces. Then, the corresponding Hessian matrix is given by calculating the second-order finite difference of the force-fitted potential energy. Because there are three zero eigenvalues for Hessian matrix corresponding to three translational modes, we constructed the inverse Hessian matrix H^{-1} as $\sum_{j}^{\tau_{j}\neq 0} V_{j}^{T}V_{j}/\tau_{j}$, where V_{j} and τ_{j} are the eigenvector and eigenvalue of H, respectively. Finally, this inverse Hessian matrix is taken as the pre-conditioner of the common PCG procedure. Such force-fitted pre-conditioner might be updated during the relaxation process, depending on how far away the initial structure is from its local minimum.

Both CLS and PCG algorithms have shown a speedup factor of 2 to 6 on the relaxation of most atomic systems. CLS, PCG, conventional CG and Broyden-Fletcher-Goldfarb-Shanno $(BFGS)^{47}$ algorithms are provided to the user as the input relaxation option. Note that SGO does not require a high-precision local relaxation, especially at the initial stage of the evolution. Parameter such as rough K-points sampling grid, small plane-wave energy cutoff and low force convergence criteria (e.g., $0.02 \text{ eV}/\text{\AA}$) can be used to save the computational cost.

D. DFT plane-wave code on GPU

The computations of energy and atomic force of each structure (right module of Figure 1) are performed by PWmat^{34–37}, a DFT **P**lane **W**ave **mat**erials simulation code run on

GPU clusters. PWmat is developed based on a CPU DFT plane-wave psedudopotentials code: PEtot⁴⁸. Compared to PEtot, lots of implementations have been greatly improved in terms of algorithms and stabilities. It has simple input, very easy to use. It supports a serial of tested set of pseudopontentials such as norm-conserving, utrasoft and PBE. The current PWmat version $(v1.5)^{34}$ has $18 \sim 30$ times of speedup over the CPU PEtot code^{36,37}.

Algorithm 1 All-band conjugate-gradient (CG) method for solving Kohn-Sham equation $\hat{H}|\Psi_i\rangle = \varepsilon_i|\Psi_i\rangle$ in GPU. The time consuming steps indicated by bold numbers are implemented by CUBLAS library, wavefunction data compression or hybrid parallelization of GPU and CPU. Others are implemented by hand-written CUDA kernel subroutines.

1:
$$k \leftarrow 0$$

2: Calculate $\hat{H}|\Psi_i\rangle$ and $H(i,j) = \langle \Psi_i | \hat{H} | \Psi_j \rangle$.

3: Calculate the eigen value ε_i by H matrix subspace diagonalization.

4: while (\sim convergence) do

5:
$$k \leftarrow k+1$$

- 6: Residual: $P_i(k) = \hat{H} |\Psi_i\rangle \varepsilon_i |\Psi_i\rangle$
- 7: if k = 1 then

8: Preconditioned: $P_i(k) = A \cdot P_i(k)$. A is the preconditioned matrix.

9: **else**

10: Preconditioned-CG: $P_i(k) = A \cdot (P_i(k) - \alpha_i \cdot P_i(k-1))$. α_i is CG coefficient.

11: **end if**

12: Projection: $P_i(k) = P_i(k) - \sum_{j=1,i} |\Psi_j\rangle \langle \Psi_j | P_i \rangle$

13: Update wavefunction by line minimization: $|\Psi_i\rangle = |\Psi_i\rangle \cos\theta_i + P_i(k)\sin\theta_i$.

14: Orthogonalization:
$$|\Psi_i\rangle = |\Psi_i\rangle - \sum_{j=1,i-1} |\Psi_j\rangle \langle \Psi_j |\Psi_i\rangle$$

15: Update $\hat{H}|\Psi_i\rangle$ and $H(i,j) = \langle \Psi_i | \hat{H} | \Psi_j \rangle$.

16: Update the eigen value ε_i by H matrix subspace diagonalization.

17: end while

This is achieved mainly by adapting the self-consistent electronic structure calculation to the heterogeneous computer architecture. One self-consistent step begins with an initial charge density ρ_{in} , then Kohn-Sham equation is solved to get the converged wavefunction Ψ_i and the output charge density ρ_{out} . ρ_{out} is then mixed with ρ_{in} for the next step. In this procedure, the most time consuming computation is to iteratively solve Kohn-Sham equation by the all-band conjugate-gradient (CG) method. This method begins with a initial set of wavefunctions, Hamiltonian matrix $\langle \Psi_i | \hat{H} | \Psi_j \rangle$ and the corresponding eigen values ε_i . Then the residual P_i is calculated and transformed to a preconditioned CG vector, which is further projected by wavefunctions. Such CG vector is used to relax the wavefunction by a line minimization procedure. Updated wavefunction is then orthogonalized and used to update the Hamiltonian matrix. Finally new eigen values are calculated by subspace diagonalization. Such CG steps will be repeated several times until the residual P_i reaches the convergence condition. Flow chart of this all-band CG method is detailed in Algorithm 1. In the PWmat, we have moved the entire all-band CG method into GPU by using the CUBLAS library, hybrid parallelization, and wavefunction data compression to reduce MPI communication^{36,37}. Note that the hybrid parallelization scheme is also used in the occupation in the self-consistent charge density calculation, thus moving the entire electronic structure calculation into GPU to fully utilize the GPU computing power.

The PWmat and SGO codes can be run on common GPU machines (e.g., Titan of Oak Ridge Leadership Computing Facility) or our own custom-made GPU machines: Mstation (Material Station)^{34,36,37}. One Mstation has 4 NVIDIA Titan X GPU processors and 128 GB RAM, supporting the DFT calculations of as large as 1,000 atoms.

Note that the local relaxation of all the individuals in one generation can be implemented in parallel or in serial, depending on the available computational resources. For an example with 8-individuals population, the 8 atomic structures can relaxed at the same time by 8 chips of GPU, one of which runs one local relaxation job. This can be achieved by two Mstations. They also can be relaxed one by one serially using only 1 chip of GPU resource. In general, 8 individuals could be qualified for the search of systems with 20 atoms or less, because of the improvement of global search ability. Multiple independent runs might be needed to compensate the stochastic feature of differential evolution algorithms.

III. RESULTS

Because of acceleration on all the levels of searches, the SGO engine is expected to be very fast. We tested SGO on the search of global minimum of various systems (crystals, 2D materials and clusters), and presented its results on the search of energy landscape. The tests were run on the custom-made Mstation machine.

A. Search of global minimum

1. Three-dimensional crystals

We first tested SGO on some well-known crystals with one (Si and Mg), two (SiO₂ and ZnO) or three elements (CaCO₃ and BiFeO₃). Table 1 lists the settings and the search performance. During these global searches, the number of atoms for each element in the supercell are fixed.

We can see that SGO can find the known ground-state structures of Si and Mg in one or two generations with a small population (8 individuals). For the other cases with two or three elements, SGO are still able to locate the targeted global minimum in less than 15 generations. These systems cost very few numbers of local relaxations and demonstrate the global search efficiency of the designed DE algorithm. Moreover, all the calculations are completed in only two hours on two Mstations.

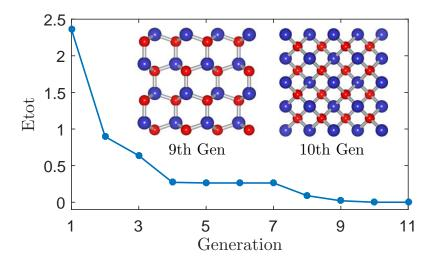


FIG. 3. Evolution of the best individual of the population in one search of ZnO. Etot indicates the total energy of one structure compared to the global-minimum structure in the unit of eV. SGO finds the wurtzite structure in the 9^{th} generation and the targeted zincblende structure in the 10^{th} generation.

Note that we do not use any symmetry restriction during the initialization and local relaxation. This type of free search is more difficult than the one using specific symmetry restriction, but is able to search all the possible configurations in the whole energy landscape. Figure 3 shows the evolution of the best ZnO individual in the population. SGO not only

TABLE I. Global search of the ground-state structure of various systems. The target structure is indicated by space group for crystals and 2D materials or point group for clusters. N(atoms) is the number of atoms in the searching supercell. N(Gen) is the number of generations on average needed to locate the global minimum in multiple independent runs. N(LM) is the corresponding average number of local minimization. T(hours) is the average computational time for running on 2 Mstations. The time will be double if tests are run on only 1 Mstation. The population size is set to 8 for all the tests.

| Systems | | Structures | N(atoms) | $N(\mathrm{Gen})$ | N(LM) | T(hours) |
|-----------------|--------------------------|------------------------|----------|-------------------|-------|----------|
| Crystals | Si | ${ m Fd}\bar{3}{ m m}$ | 8 | 1.89 | 15.1 | 0.081 |
| | Mg | $P6_3/mmc$ | 8 | 1.08 | 8.64 | 0.034 |
| | SiO_2 | $P3_{1}21$ | 9 | 5.22 | 41.8 | 0.37 |
| | ZnO | $F\bar{4}3m$ | 8 | 3.25 | 26.0 | 0.36 |
| | BiFeO_3 | R3c | 10 | 7.43 | 59.4 | 0.83 |
| | $CaCO_3$ | $R\bar{3}c$ | 10 | 12.4 | 99.2 | 1.53 |
| 2D materials | Graphene | P_6/mmm | 8 | 8.75 | 70.0 | 0.16 |
| | MoS_2 | $P\bar{6}m2$ | 12 | 29.4 | 235.2 | 1.36 |
| Atomic clusters | Pt_{10} | T_d | 10 | 22.7 | 181.6 | 2.18 |
| | Pt_{23} | C_1 | 23 | 78.0 | 624.0 | 10.4 |

finds the targeted zincblende structure (space group $F\bar{4}3m$) but also the wurtzite structure (space group $P6_3mc$). In the used PBE potential, zincblende structure has slightly lower energy than wurtzite structure.

2. Two-dimensional materials

Now we tested two known 2D materials: graphene and MoS_2 . The known ground state of 2D carbon materials is a monolayer of six-member rings (i.e., graphene) while the ground state of 2D MoS_2 is a three-layer hexagonal structure with two S layers at both sides of Mo layer. SGO spends 8.75 and 29.4 generations to locate these two configurations, respectively. The costing time is a little longer than the one for crystals with the same number of elements because there is one free dimension without periodic restriction. SGO does not constrain atoms on a fixed plane, but allows them moving freely in a big enough slab. This free dimension will produce a larger number of possible configurations and a corresponding harder search.

Figure 4 shows the evolution of the best individual of the population in one search of graphene. This search costs 8 generations to reach the global minimum. The lowest-energy configuration in the first generation is a monolayer consisting of five-member rings and sevenmember rings. This new configuration also owns to the search without symmetry restriction. It costs 7 more generations for SGO to evolve to the targeted monolayer consisting of sixmember rings.

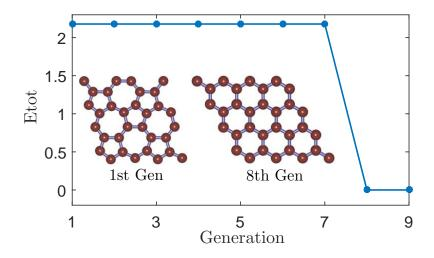


FIG. 4. Evolution of the best individual of the population in one search of graphene. Etot indicates the total energy of one structure compared to the global-minimum structure in the unit of eV. The configuration found in the 1^{st} generation is a monolayer consisting of five-member rings and sevenmember rings while the ground state found in the 8^{th} generation is six-member rings' structure.

3. Atomic clusters

The energy landscape of atomic clusters is more complex than the one of crystals and 2D materials because there is no periodic boundary restriction. There will be a large number of free clusters with stable configurations. We tested SGO on two Pt clusters: Pt₁₀ and Pt₂₃. The known global minima of Pt₁₀ and Pt₂₃ have the point symmetry of T_d and C_{4v}, respectively⁴⁹. In our searches, SGO find the T_d-symmetry Pt₁₀ in 37th generations and the C_{4v}-symmetry Pt₂₃ in 78th generations. For Pt₂₃, SGO even finds a few structures with

lower energy. Figure 5 shows the corresponding evolution process of Pt_{23} clusters. We can see that the final minimum is about 0.35 eV lower in energy than the known C_{4v} structure. This new minimum configuration has no symmetry operation.

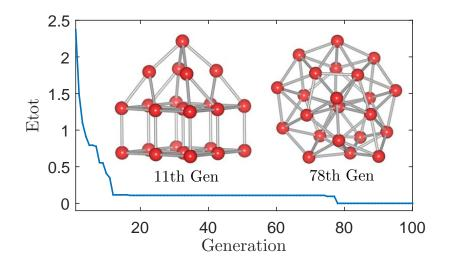


FIG. 5. Evolution of the best individual of the population in one search of Pt_{23} clusters. Etot indicates the total energy of one structure compared to the global-minimum structure in the unit of eV. The configuration found in the 11^{th} generation is a known structure with C_{4v} point symmetry and the one in the 78^{th} generation is the new minimum.

Compared to the searches of other systems, Pt clusters cost more computer time. There are several reasons. First, the big vacuum around clusters and the large number of valance electrons in pseudopotential magnify each electronic self-consistent calculation time. Second, the complex energy landscape results in that each local relaxation needs more iterations to reach convergence and the global search needs more evolving generations. Nevertheless, several hours are still acceptable in exploring new stable configurations.

B. Search of energy landscape

Due to the ultrafast search speed, SGO is able to explore the energy landscape of a given system in an affordable time, especially exploring the landscape around the global minimum. We tested this function on the systems of SiO₂ crystal, carbon monolayer and Pt₂₃ atomic clusters. We adopted 9-atoms supercell for SiO₂ and 8-atoms supercell for carbon. Pt₂₃ cluster is contained in a $24\text{\AA} \times 24\text{\AA} \times 24\text{\AA}$ supercell. About 500 local minimizations are

searched for SiO_2 and carbon systems, and about 3000 for Pt clusters. Figure 6 shows their found landscape, depicted by local-minima energy spectrum.

For SiO₂, SGO finds a few stable crystals in the energy region of [0, 1.0] eV close to the ground state. The space group of the ground-state structure is P3₁21 (Figure 6d). The configuration 0.11 eV above the ground state has a higher symmetry with space group P6₂22 (Figure 6c) while the one with 0.15 eV energy has space group P3₂21 (Figure 6b), very similar to the ground-state structure. Both P6₂22 and P3₂21 structures have been confirmed in other studies^{50,51}. Note that the relative energy between different configurations could be changed at different pseudopential, external pressure or temperature.

For 2D carbon monolayer, there is no other stable configuration except the well-known graphene (Figure 6h) in the energy region of [0 2.0] eV. This indicates to some extent that there is a large energy barrier from graphene to other structures. Thus, graphene is very stable, even at high temperature or strong external interaction. The configuration (Figure 6g) with 2.2 eV above the graphene consists of five-member and seven-member carbon rings. It has the symmetry Cmmm and is also very stable. There are two stable configurations with about 0.7 eV higher than the five-seven membered rings' structure. The lower-energy one

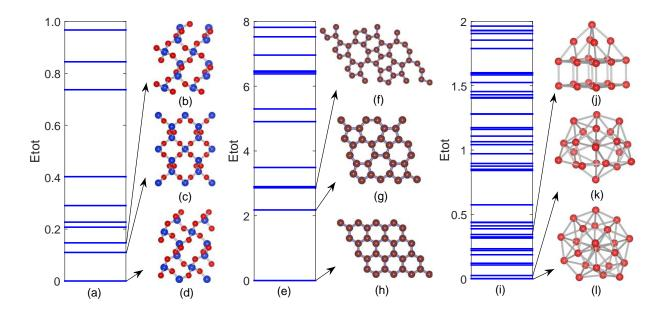


FIG. 6. The energy landscape of (a-d) SiO_2 crystal, (e-h) 2D carbon monolayer and (i-l) Pt_{23} atomic cluster. Each blue line in (a), (e) and (i) indicates one configuration. (b-d), (f-g) and (j-l) are several representative configurations. Etot is the total energy of one configuration compared to the global-minimum configuration in the unit of eV.

(Figure 6f, space group Pmmm) is made up of five-member, six-member and eight-member rings, while the higher-energy one (space group Cmmm) is made up of four-member, six-member and eight-member rings. Their energy difference is only 0.036 eV. Above these configurations, there are a few other stable isomers with different rings structures, such as four-five-ten membered rings.

For Pt_{23} cluster, the energy spectrum is much dense than the ones of SiO₂ crystal and carbon monolayer. There are a lot of local minima configurations in the energy region of [0 2.0] eV. Especially, a few of them have lower energy than the putative global minimum with C_{4v} symmetry in literatures⁴⁹ (Figure 6(j)). Most of these lower-energy configurations have lower-symmetry geometry. This dense local minima spectrum indicates a complex "glasslike" or "fluxional" energy landscape. Such landscape feature can be further identified by calculating energy barrier between different local minima.

Note that the energy landscapes of Figure 6 are given by a limited number of searches with a fixed number of atoms in the supercell. There could be more configurations when we use a different number of atoms and spend more searches. Such energy landscape is helpful to understand the known materials properties and to explore new configurations.

IV. CONCLUSIONS

An ultrafast engine SGO for atomic structure global optimization is proposed. We speeded up the engine by a high-efficiency DE algorithm, accelerated local relaxation methods and an ultrafast DFT code run on GPU machines. We tested SGO on well-known crystals, 2D materials and atomic clusters. SGO can find the targeted minimum in half or several hours. SGO are also able to explore the energy landscape of a given system in an affordable computer time. The code will be presented soon at the websites: www.sgo.ac.cn and www.pwmat.com.

^{*} zhanghuichen 88@gmail.com

[†] lwwang@lbl.gov

¹ S. M. Woodley and R. Catlow, Nat. Mater. 7, 937 (2008).

² C. W. Glass, A. R. Oganov, and N. Hansen, Comput. Phys. Commun. **175**, 713 (2006).

- ³ D. J. Wales, Science **293**, 2067 (2001).
- ⁴ L. B. Vilhelmsen and B. Hammer, Phys. Rev. Lett. **108**, 126101 (2012).
- ⁵ G. H. Johannesson, T. Bligaard, A. V. Ruban, H. L. Skriver, K. W. Jacobsen, and J. K. Nørskov, Phys. Rev. Lett. 88, 255506 (2002).
- ⁶ Z. Chen, X. Jiang, J. Li, and S. Li, J. Chem. Phys. **138**, 214303 (2013).
- ⁷ X.-F. Zhou, A. R. Oganov, G.-R. Qian, and Q. Zhu, Phys. Rev. Lett. **109**, 245503 (2012).
- ⁸ A. R. Oganov, Y. Ma, Y. Xu, I. Errea, A. Bergara, and A. O. Lyakhov, Proc. Natl. Acad. Sci. 107, 7646 (2010).
- ⁹ X. Zhong, Y. Wang, H. Liu, S. Zhang, G. Yang, L. Zhang, and Y. Ma, arXiv:1503.00396 (2015).
- ¹⁰ M. Chen and D. A. Dixon, J. Chem. Theory Comput. **9**, 3189 (2013).
- ¹¹ Y.-F. Li and Z.-P. Liu, WIREs Comput. Mol. Sci. **6**, 47 (2016).
- ¹² A. R. Oganov, J. Chen, C. Gatti, Y. Ma, Y. Ma, C. W. Glass, Z. Liu, T. Yu, O. O. Kurakevych, and V. L. Solozhenko, Nature 457, 863 (2009).
- ¹³ W. Zhang, A. R. Oganov, A. F. Goncharov, Q. Zhu, S. E. Boulfelfel, A. O. Lyakhov, E. Stavrou,
 M. Somayazulu, V. B. Prakapenka, and Z. Konôpková, Science **342**, 1502 (2013).
- ¹⁴ Q. Li, D. Zhou, W. Zheng, Y. Ma, and C. Chen, Phys. Rev. Lett. **115**, 185502 (2015).
- ¹⁵ M. Zhang, H. Liu, Q. Li, B. Gao, Y. Wang, H. Li, C. Chen, and Y. Ma, Phys. Rev. Lett. **114**, 015502 (2015).
- ¹⁶ T. L. Beck, Rev. Mod. Phys. **72**, 1041 (2000).
- ¹⁷ D. J. Wales and H. A. Scheraga, Science **285**, 1368 (1999).
- ¹⁸ N. Schuch and F. Verstraete, Nat. Phys. **5**, 732 (2009).
- ¹⁹ A. O. Lyakhov, A. R. Oganov, H. T. Stokes, and Q. Zhu, Comput. Phys. Commun. **184**, 1172 (2013).
- ²⁰ Y. Wang, J. Lv, L. Zhu, and Y. Ma, Phys. Rev. B **82**, 094116 (2010).
- ²¹ S. Woodley, P. Battle, J. Gale, and C. A. Catlow, Phys. Chem. Chem. Phys. **1**, 2535 (1999).
- ²² L. Zhang, J.-W. Luo, A. Saraiva, B. Koiller, and A. Zunger, Nat. Commun. 4 (2013).
- ²³ X. Zhang, G. Trimarchi, and A. Zunger, Phys. Rev. B **79**, 092102 (2009).
- ²⁴ S. Goedecker, W. Hellmann, and T. Lenosky, Phys. Rev. Lett. **95**, 055501 (2005).
- ²⁵ S. De, B. Schaefer, A. Sadeghi, M. Sicher, D. Kanhere, and S. Goedecker, Phys. Rev. Lett. 112, 083401 (2014).
- ²⁶ Z. Chen, X. Jiang, J. Li, S. Li, and L. Wang, J. Comput. Chem. **34**, 1046 (2013).

- ²⁷ https://www.sgo.ac.cn.
- ²⁸ R. Storn and K. Price, "Differential evolution a simple and efficient adaptive scheme for global optimization over continuous spaces," (1995).
- ²⁹ R. Storn and K. Price, J. Global Optim. **11**, 341 (1997).
- ³⁰ Z. Chen, L. Wang, J. Li, and S. Li, arXiv:1506.04242 (2015).
- ³¹ Z. Chen, J. Li, S. Li, and L. Wang, Phys. Rev. B **89**, 144110 (2014).
- ³² J. R. Shewchuk, An Introduction to the Conjugate Gradient Method Without the Agonizing Pain, Tech. Rep. (Pittsburgh, PA, USA, 1994).
- ³³ G. Kresse and J. Furthmüller, Phys. Rev. B **54**, 11169 (1996).
- ³⁴ https://www.pwmat.com.
- ³⁵ L. Wang, Y. Wu, W. Jia, W. Gao, X. Chi, and L.-W. Wang, in *Proceedings of 2011 International Conference for High Performance Computing, Networking, Storage and Analysis* (ACM, 2011) p. 71.
- ³⁶ W. Jia, J. Fu, Z. Cao, L. Wang, X. Chi, W. Gao, and L.-W. Wang, J. Comput. Phys. **251**, 102 (2013).
- ³⁷ W. Jia, Z. Cao, L. Wang, J. Fu, X. Chi, W. Gao, and L.-W. Wang, Comput. Phys. Commun. 184, 9 (2013).
- ³⁸ H. Y. Fan and J. N. Lampinen, J. Global Optim. **27**, 105 (2003).
- ³⁹ J. Brest, S. Greiner, B. Boskovic, M. Mernik, and V. Zumer, IEEE Trans. Evol. Comput. 10, 646 (2006).
- ⁴⁰ F. Neri and V. Tirronen, Artif. Intell. Rev. **33**, 61 (2010).
- ⁴¹ B. Dorronsoro and P. Bouvry, IEEE Trans. Evol. Comput. **15**, 67 (2011).
- ⁴² S. Das and P. N. Suganthan, IEEE Trans. Evol. Comput. **15**, 4 (2011).
- ⁴³ E. Zitzler, M. Laumanns, L. Thiele, E. Zitzler, E. Zitzler, L. Thiele, and L. Thiele, "Spea2: Improving the strength pareto evolutionary algorithm," (2001).
- ⁴⁴ J. L. Llanio-Trujillo, J. M. C. Marques, and F. B. Pereira, J. Phys. Chem. A **115**, 2130 (2011).
- ⁴⁵ L. Davis, *Handbook of genetic algorithms* (Van Nostrand Reinhold New York, 1991).
- ⁴⁶ D. M. Deaven and K. M. Ho, Phys. Rev. Lett. **75**, 288 (1995).
- ⁴⁷ D. C. Liu and J. Nocedal, Math. Prog. **45**, 503 (1989).
- ⁴⁸ http://cmsn.lbl.gov/html/PEtot/PEtot.html.
- ⁴⁹ X. Wang and D. Tian, Comput. Mater. Sci. **46**, 239 (2009).

- ⁵⁰ P. Kroll and M. Milko, Z. Anorg. Allg. Chem. **629**, 1737 (2003).
- ⁵¹ F. Liu, S. H. Garofalini, D. King-Smith, and D. Vanderbilt, Phys. Rev. B 49, 12528 (1994).