Block-Wise Pseudo-Marginal Metropolis-Hastings

M.-N. Tran^{*} R. Kohn[†] M. Quiroz^{$\ddagger \S$} M. Villani[‡]

February 22, 2019

Abstract

The pseudo-marginal Metropolis-Hastings (PMMH) approach is increasingly used for Bayesian inference in statistical models where the likelihood is intractable but can be estimated unbiasedly, such as random effects models and state-space models, or for data subsampling in big-data settings. Dahlin et al. (2015) and Deligiannidis et al. (2015) show how the PMMH approach can be made much more efficient by correlating the underlying pseudo random numbers used to form the estimate of the likelihood at the current and proposed values of the unknown parameters. Their approach greatly speeds up the standard PMMH algorithm, as it requires a much smaller number of particles to form the optimal likelihood estimate. We present an alternative PMMH approach that divides the underlying random numbers into blocks so that the likelihood estimates for the proposed and current values of the likelihood only differ by the random numbers in one block. Our approach has several advantages. First, it provides a direct way to control the correlation between the logarithms of the estimates of the likelihood at the current and proposed values of the parameters. Second, under some conditions, the mathematical properties of the method are simplified and made more transparent compared to the treatment in Deligiannidis et al. (2015). Third, blocking is shown to be a natural way to carry out PMMH in many problems, especially when the likelihood is estimated using randomised quasi numbers. We show that, if quasi numbers are used for estimating the likelihood, the optimal number of particles required in the block-wise PMMH is much smaller than that in Deligiannidis et al.. We obtain theory and guidelines for selecting the optimal number of particles, and document large speed-ups in a wide range of applications.

Keywords. Intractable likelihood; Unbiasedness; Panel data; Data subsampling; Quasi Monte Carlo

^{*}Discipline of Business Analytics, University of Sydney

[†]School of Economics, UNSW School of Business

[‡]Department of Computer and Information Science, Linköping University

[§]Research Division, Sveriges Riksbank

1 Introduction

In many statistical applications the likelihood is analytically or computationally intractable, making it difficult to carry out Bayesian inference. An example of models where the likelihood is often intractable are generalised linear mixed models (GLMM) for longitudinal data, where random effects are used to account for the dependence between the observations measured on the same individual (Fitzmaurice et al., 2011; Bartolucci et al., 2012). The likelihood is intractable because it is an integral over the random effects, but it can be easily estimated unbiasedly using importance sampling. The second example that uses a variant of the unbiasedness idea, is that of unbiasedly estimating the log likelihood by subsampling, as in Quiroz et al. (2016). Subsampling is useful when the log likelihood is a sum of terms, with each term in the log likelihood expensive to evaluate, or when there is a very large number of such terms. Quiroz et al. (2016) estimate the log-likelihood unbiasedly in this way and then bias correct the resulting likelihood estimator to use within a PMMH algorithm. They show analytically that the resulting posterior distribution of the parameters is a perturbation of the true target distribution, with the perturbation error being very small. State space models are a third class of models where the likelihood is often intractable but can be unbiasedly estimated using an importance sampling estimator (Shephard and Pitt, 1997; Durbin and Koopman, 1997) or by a particle filter estimator (Del Moral, 2004; Andrieu et al., 2010).

It is now well known in the literature that a direct way to overcome the problem of working with an intractable likelihood is to estimate the likelihood unbiasedly and use this estimate within a Markov chain Monte Carlo (MCMC) simulation on an expanded space that includes the random numbers used to construct the likelihood estimator. This was first considered by Lin et al. (2000) in the Physics literature and Beaumont (2003) in the Statistics literature; it was formally studied in Andrieu and Roberts (2009), who called the method pseudo-marginal Metropolis-Hastings and gave conditions for the chain to converge. Andrieu et al. (2010) use MCMC for inference in state space models where the likelihood is estimated unbiasedly by the particle filter. Flury and Shephard (2011) give an excellent discussion with illustrative examples of PMMH. Pitt et al. (2012) and Doucet et al. (2015) analyse the effect of estimating the likelihood and show that the variance of the log-likelihood estimator should be around 1 to obtain an optimal tradeoff between the efficiency of the Markov chain and the computational cost. See also Sherlock et al. (2015), who consider random walk proposals for the parameters, and show that the optimal variance of the log of the likelihood estimator can be somewhat higher in this case.

A key issue in estimating models by standard PMMH is that the variance of the log of the estimated likelihood grows linearly with the number of observations T. Hence, to keep the variance of the log of the estimated likelihood small and around 1 it is necessary for the number of particles N, used in constructing the likelihood estimator, to increase in proportion to T, which means that PMMH requires $O(T^2)$ operations at every MCMC iteration. Deligiannidis et al. (2015) and Dahlin et al. (2015) propose correlating the pseudo random numbers used in constructing the estimators of the likelihood at the current and proposed values of the parameters; see also Stramer and Bognar (2011), Murray and Graham (2016) and Lee and Holmes (2010). Deligiannidis et al. (2015) show that by inducing a high correlation between these ensembles of pseudo random numbers it is only necessary to increase the number of particles N in proportion to $T^{\frac{1}{2}}$, reducing the PMMH algorithm to $O(T^{3/2})$ per iteration. This is a breakthrough in the ability of PMMH to be competitive with more traditional MCMC methods.

Our article proposes an alternative approach to Deligiannidis et al. (2015) and Dahlin et al. (2015) called the block-wise PMMH that requires a much smaller number of particles for optimal performance. The block-wise PMMH divides the set of underlying random numbers into blocks and updates one block at a time, thus reducing the variation in the Metropolis-Hastings acceptance probability. This helps the chain to mix well even if highly variable estimates of the likelihood are used. As a result, only a small number of particles is needed at every iteration. We obtain theory and guidelines for selecting an optimal number of particles in the block-wise PMMH. The block-wise PMMH has a number of advantages over the correlated PMMH method for models where the likelihood can be divided into independent blocks. First, the correlation between the proposed and current values of the log likelihood estimators is controlled directly rather than indirectly and nonlinearly through the correlated ensembles of random numbers. Second, we show that blocking is a natural way to carry out a dependent PMMH in many problems such as subsampling, panel data,

diffusion processes and Approximate Bayesian Computation. Third, under some conditions, the theoretical justification and optimality properties of the block-wise PMMH are more transparent and easier to prove than the derivations in Deligiannidis et al. (2015). In particular, similarly to Deligiannidis et al. (2015), we show that the optimal number of particles required at each iteration of the block-wise PMMH is $O(T^{3/2})$. Forth, the blockwise PMMH takes a less CPU time than the standard and correlated PMMH as we do not need to generate the full set of random numbers in each iteration. Fifth, the block-wise PMMH offers a natural way to use randomised quasi numbers for estimating the likelihood. Numerical integration using randomised quasi Monte Carlo numbers achieves, in many cases, a better convergence rate than using Monte Carlo pseudo random numbers. A thorough treatment of quasi Monte Carlo can be found in the monographs by Niederreiter (1992) and Dick and Pillichshammer (2010). Using quasi numbers has proven successful in the intractable likelihood literature recently; see, e.g., Gerber and Chopin (2015); Tran et al. (2015). We show that, if quasi numbers are used for estimating the likelihood, the optimal number of particles required at each iteration of the PMMH is approximately $O(T^{7/6})$, compared to $O(T^{3/2})$ in the correlated PMMH (Deligiannidis et al., 2015). Correlating quasi numbers for their use in the correlated PMMH is not trivial as this might break down the desired uniformity property of quasi numbers, and this is recently studied in Gunawan et al. (2016).

We obtain a large-sample property showing that, under some conditions, slowly updating the underlying random numbers in likelihood estimation does not have any negative effect on the mixing of the chain on the parameters of interest. We apply the proposed method to a wide range of applications and document large speed-ups compared to the other approaches.

2 Block-wise pseudo-marginal Metropolis-Hastings algorithm

2.1 The PMMH algorithm

Let y be a set of observations with density $p(y|\theta)$, where $\theta \in \Theta$ is the vector of unknown parameters. We are interested in sampling from the posterior $\pi(\theta) \propto p(\theta)p(y|\theta)$ in models where the likelihood $p(y|\theta)$ is analytically or computationally intractable. We assume that $p(y|\theta)$ can be unbiasedly estimated by $\hat{p}_N(y|\theta) = \hat{p}_N(y|\theta, u)$, with u the set of pseudo random numbers or randomised quasi numbers used to compute $\hat{p}_N(y|\theta)$; N is the number of importance samples or number of particles used and the dimension of u is proportional N. We will however call N the number of particles throughout. Denote the density function of u by $p_N(u)$ and define a joint density of θ and u as

$$\pi_N(\theta, u) := p(\theta)\widehat{p}_N(y|\theta, u)p_N(u)/p(y).$$
(1)

Then, $\pi_N(\theta, u)$ admits $\pi(\theta)$ as its marginal density because $\int \hat{p}_N(y|\theta, u)p(u)du = p(y|\theta)$ by unbiasedness. Therefore, we obtain samples from the posterior $\pi(\theta)$ by sampling from $\pi_N(\theta, u)$.

Let $q(\theta|\theta')$ be a proposal density for θ , conditional on θ' , with θ' the current state. Let u' be the corresponding current set of random numbers used to compute $\hat{p}_N(y|\theta',u')$. The standard PMMH algorithm generates samples from $\pi(\theta)$ by generating a Markov chain with invariant density based on $\pi_N(\theta,u)$ using the Metropolis-Hastings algorithm with proposal density $q(\theta,u|\theta',u') = q(\theta|\theta')p_N(u)$. The proposal (θ,u) is accepted with probability

$$\alpha(\theta', u'; \theta, u) := \min\left(1, \frac{\pi_N(\theta, u)}{\pi_N(\theta', u')} \frac{q(\theta', u'|\theta, u)}{q(\theta, u|\theta', u')}\right) = \min\left(1, \frac{p(\theta)\widehat{p}_N(y|\theta, u)}{p(\theta')\widehat{p}_N(y|\theta', u')} \frac{q(\theta'|\theta)}{q(\theta|\theta')}\right), \quad (2)$$

which is computable. In the standard PMMH scheme, a new independent set of pseudorandom numbers u is generated each time the likelihood estimate is computed, so it is usually unnecessary to store u and u'.

For the standard PMMH algorithm, Pitt et al. (2012) and Doucet et al. (2015) show

that the variance of $\log \hat{p}_N(y|\theta, u)$ should be around 1 in order to obtain an optimal tradeoff between the computational cost and efficiency of the Markov chain in θ and u. However, in some problems it may be prohibitively expensive to take an N large enough to ensure that $\mathbb{V}(\log \hat{p}_N(y|\theta, u)) \approx 1$.

2.2 The block-wise PMMH algorithm

In our block-wise PMMH algorithm, instead of generating a completely new set u when estimating the likelihood as previously done in the literature, we update u in blocks. Let us divide the set of variables u into G sets $u_{(1)},...,u_{(G)}$. The extended target (1) can be re-written as

$$\pi_N(\theta, u_{(1)}, ..., u_{(G)}) = p(\theta)\hat{p}_N(y|\theta, u_{(1)}, ..., u_{(G)})p_N(u_{(1)}, ..., u_{(G)})/p(y).$$
(3)

Instead of updating the full set of (θ, u) as in the standard PMMH, we propose to update θ and a block $u_{(K)}$ at a time. The block index K is randomly selected from 1,...,G with P(K=k)>0 for every k=1,...,G. Typically, P(K=k)=1/G. This is similar to componentwise MCMC whose convergence is well established in the literature; see, e.g., Johnson et al. (2013). The acceptance probability (2) becomes

$$\min\left(1, \frac{p(\theta)\widehat{p}_{N}(y|\theta, u_{(1)}', ..., u_{(k)}, ..., u_{(G)}')}{p(\theta')\widehat{p}_{N}(y|\theta', u_{(1)}', ..., u_{(k)}', ..., u_{(G)}')} \frac{q(\theta'|\theta)}{q(\theta|\theta')}\right).$$
(4)

Intuitively, by fixing all $u_{(j)}$'s except $u'_{(k)}$, the variation in the ratio of the likelihood estimates is reduced, which helps the chain to mix well.

Instead of updating u in blocks, Deligiannidis et al. (2015) and Dahlin et al. (2015) move u slowly by making the proposed u and the current u' correlated. Suppose that the underlying pseudo random numbers u are standard univariate normal variables and $\rho > 0$ is a number close to 1, they propose $u = \rho u' + \sqrt{1 - \rho^2} \epsilon$ with ϵ a set of standard normal variables of the same size as u'. We note that it's not trivial to extend this framework to the case where u are randomised quasi numbers, as u is a set of uniform rather than standard random variables, and correlating u in this way will break down the desired uniformity property of quasi numbers.

3 Analysis of the block-wise PMMH

We now suppose that the likelihood can be written as a product of G independent terms,

$$p(y|\theta) = \prod_{k=1}^{G} p(y_{(k)}|\theta).$$
(5)

Example: panel data models. Consider a panel-data model with T panels, which we divide into G groups $y_{(1)},...,y_{(G)}$ with approximately T/G panels in each.

Example: big data. Consider a big data set with T independent observations, which we divide into G groups $y_{(1)}, \dots, y_{(G)}$ with T/G observations in each.

Example: time series data. Consider a time series data $y = \{y_1, ..., y_T\}$, which we divide into G groups $y_{(1)} = y_{1:t_1}, y_{(2)} = y_{t_1+1:t_2}...$ Then $p(y|\theta)$ can be written in the form of (5) with

$$p(y_{(k)}|\theta) = p(y_{t_{k-1}+1}|y_{t_{k-1}},\theta) \dots p(y_{t_k}|y_{t_k-1},\theta), k = 1, \dots, G.$$

Here, $t_0 = 0$, $t_G = T$ and $p(y_1|y_0, \theta) = p(y_1|\theta)$.

We assume that the k^{th} likelihood term $p(y_{(k)}|\theta)$ is estimated unbiasedly by $\hat{p}_{N_{(k)}}(y_{(k)}|\theta,u_{(k)})$, where the $u_{(k)}$ are independent with $u_{(k)} \sim p_{N_{(k)}}(\cdot)$, and $N_{(k)}$ is the number of particles or importance samples or the size of $u_{(k)}$. Let $N := N_{(1)} + \cdots N_{(G)}$. An unbiased estimator of the likelihood is

$$\widehat{p}_N(y|\theta) := \prod_{k=1}^G \widehat{p}_{N_{(k)}}(y_{(k)}|\theta, u_{(k)}).$$

Our analysis of the block-wise PMMH is built on the framework of Pitt et al. (2012). We follow Pitt et al. (2012) and define $z_{(k)} = z_{(k)}(\theta, u_{(k)}) := \log \hat{p}_{N_{(k)}}(y_{(k)}|\theta, u_{(k)}) - \log p(y_{(k)}|\theta)$ as the error in the log likelihood estimate of the *k*th block. Then, $z = z(\theta, u) := \log \hat{p}_N(y|\theta, u) - \log p(y|\theta) = \sum_{k=1}^G z_{(k)}$ is the error in the log-likelihood estimate.

Suppose that $u_{(1)},...,u_{(G)}$ are independent and generated from $p_{N_{(k)}}(u_{(k)})$ and suppose

that $g_{N_{(k)}}(z_{(k)};\theta)$ is the distribution of the corresponding $z_{(k)}$. Then, the distribution of $\theta, z_{(1)}, \dots, z_{(G)}$ is

$$\pi_N(\theta, z_{(1)}, \dots, z_{(G)}) = \pi(\theta) \prod_{k=1}^G \exp(z_{(k)}) g_{N_{(k)}}(z_{(k)}|\theta),$$
(6)

which means that, at stationary, $\pi_{N_{(k)}}(z_{(k)}|\theta) = \exp(z_{(k)})g_{N_{(k)}}(z_{(k)}|\theta)$ and the $z_{(k)}$ are independent conditional on θ , i.e., in the posterior $\pi_N(\cdot|\theta)$.

We note that it is straightforward to show that the acceptance probability (2) can be rewritten as

$$\min\left\{1, \exp(z-z')\frac{\pi(\theta)}{\pi(\theta')}\frac{q(\theta'|\theta)}{q(\theta|\theta')}\right\}$$
(7)

where $z' = z(\theta', u')$. This is also the acceptance probability if we consider a Metropolis-Hastings scheme that samples from

$$\pi_N(\theta, z) = \pi(\theta) e^z g_N(z|\theta), \tag{8}$$

with $g_N(z|\theta)$ the density of z. Thus, as noted in Pitt et al. (2012), the properties of the Metropolis-Hastings scheme based on $\pi_N(\theta, u)$ are the same as those based on $\pi_N(\theta, z)$. As we show below, it will be easier to work with $\pi_N(\theta, z)$ than with $\pi_N(\theta, u)$ because z is a scalar.

Instead of updating θ and u as in the standard PMMH, the block-wise PMMH updates θ and a single block, $u_{(k)}$. The terms z and z' in the acceptance probability (7) are $z = \sum_{j=1, j \neq k}^{G} z_{(j)}(\theta, u_{(j)} = u'_{(j)}) + z_{(k)}(\theta, u_{(k)}), \ z' = \sum_{j=1}^{G} z_{(j)}(\theta', u'_{(j)})$. We use the following notation: $w \sim \mathcal{N}(a, b^2)$ means that w has a normal distribution with mean a and variance b^2 , and denote the density of w as $\mathcal{N}(w; a, b^2)$.

We make the following assumptions.

Assumption 1. Suppose that $u_{(1)},...,u_{(G)}$ are independent and generated from $p_{N_{(k)}}(u_{(k)})$ and, (i) For each group k, there is a $\gamma_{(k)}^2(\theta) > 0$ and an N_k such that

$$z_{(k)}(\theta, u_{(k)}) \sim \mathcal{N}\left(-\frac{\gamma_{(k)}^2(\theta)}{2N_k^{2\varpi}}, \frac{\gamma_{(k)}^2(\theta)}{N_k^{2\varpi}}\right)$$

for some $\varpi > 0$.

(ii) For a given $\sigma^2 > 0$, let N_k be a function of θ , σ^2 and G such that $\mathbb{V}(z_{(k)}(\theta, u_{(k)})) = \sigma^2/G$, i.e. $N_k = N_k(\theta, \sigma^2, G) = [G\gamma_{(k)}^2(\theta)/\sigma^2]^{1/(2\varpi)}$. This means that $z_{(k)}(\theta, u_{(k)}) \sim \mathcal{N}(-\sigma^2/(2G), \sigma^2/G)$ for each k.

As will be clear in Lemma 5, $\varpi = 1/2$ if the likelihood is estimated using pseudo random numbers, and $\varpi = 3/2 - \epsilon$ for any arbitrarily small $\epsilon > 0$ if the likelihood is estimated using quasi numbers. We note that $N_{(k)}$ is the total number of particles used for the kth group, and will usually be different from N_k . In panel data models, $N_{(k)} = (T/G)N_k$. Assumption 1 is a stylized set of assumptions that will hold approximately when the N_k are sufficiently large. Part (i) is similar to the assumption made in Pitt et al. (2012) and ensures that if $z_{(k)}$ is normally distributed then the expected value $\mathbb{E}(\exp(z_{(k)})) = 1$ for each k; this is consistent with the estimator $\widehat{p}_{N_{(k)}}(y_{(k)}|\theta)$ being unbiased. For panel data models, part (i) is justified by Lemma 5 in this article. Assumption 1(ii) can be enforced for most panel data models and subsampling approaches because it is straightforward to estimate the variance of $z_{(k)}$ accurately for each k and θ .

We can now obtain the following lemma whose proof is straightforward and omitted.

Lemma 1. Suppose that Assumption 1 holds and define z' and z as above. Let $\rho = 1 - 1/G$. Then,

(i)

$$z' \sim \mathcal{N}\left(\frac{\sigma^2}{2}, \sigma^2\right)$$
 and $z \sim \mathcal{N}\left(\frac{\sigma^2(2\rho-1)}{2}, \sigma^2\right)$.

(*ii*) $\operatorname{Corr}(z, z') = \rho$.

(iii)

$$z|z' \sim \mathcal{N}\left(-\frac{\sigma^2}{2}(1-\rho)+\rho z', \sigma^2(1-\rho^2)\right).$$

We follow Pitt et al. (2012) and assume that the proposal for θ is perfect. That is,

Assumption 2. $q(\theta|\theta') = \pi(\theta)$.

This assumption helps identify the effect of estimating the likelihood, as we assume a perfect proposal, and helps to simplify the derivation of the guidelines for the optimal number of particles. Under Assumption 2, the acceptance probability (7) of the Metropolis-Hastings scheme becomes

$$\alpha(z', z; \rho, \sigma) = \min\left(1, e^{z-z'}\right),\tag{9}$$

The next lemma gives the conditional and unconditional acceptance probabilities of the Metropolis-Hastings scheme for z and θ and is proved in Appendix A

Lemma 2. Suppose Assumptions 1 and 2 hold and $\rho = 1 - 1/G$.

(i) The acceptance probability of the Metropolis-Hastings scheme conditional on $z' = z(\theta', u')$ is

$$P(accept|z',\rho,\sigma) = \exp(-x + \tau^2/2)\Phi\left(\frac{x}{\tau} - \tau\right) + \Phi\left(\frac{-x}{\tau}\right)$$

with
$$x := \left(z' + \frac{\sigma^2}{2}\right)(1-\rho)$$
 and $\tau = \sigma \sqrt{1-\rho^2}$.

(ii) The unconditional acceptance probability of the Metropolis-Hastings scheme is

$$P(accept|\rho,\sigma) = 2\left(1 - \Phi\left(\frac{\sigma\sqrt{1-\rho}}{\sqrt{2}}\right)\right).$$
(10)

Suppose that we are interested in estimating $\pi(\varphi) = \int \varphi(\theta) \pi(\theta) d\theta$ for some scalar function $\varphi(\theta)$ of θ . Let $\{\theta^{[j]}, z^{[j]}, j = 1, ..., M\}$ be the draws obtained from the PMMH sampler after it has converged, and let the estimator of $\pi(\varphi)$ be $\hat{\pi}(\varphi) := \frac{1}{M} \sum \varphi(\theta^{[j]})$. Then, we define the inefficiency of the estimator $\hat{\pi}(\varphi)$ relative to an estimator based on an i.i.d. sample

from $\pi(\theta)$ (as in Assumption 2) as

$$\mathrm{IF}(\varphi,\sigma,\rho) := \lim_{M \to \infty} M \mathbb{V}_{\mathrm{PMMH}}(\widehat{\pi}(\varphi)) / \mathbb{V}(\varphi|y), \tag{11}$$

where $\mathbb{V}_{\text{PMMH}}(\widehat{\pi}(\varphi))$ is the posterior variance of the estimator $\widehat{\pi}(\varphi)$ and $\mathbb{V}(\varphi|y) := \mathbb{E}_{\pi}(\varphi(\theta)^2) - [\mathbb{E}_{\pi}(\varphi(\theta))]^2$ is the posterior variance of φ so that $\mathbb{V}(\varphi|y)/M$ is the variance of the ideal estimator when $\theta^{[j]} \stackrel{iid}{\sim} \pi(\theta)$. We obtain the following result which shows that under our assumptions the inefficiency IF (φ, σ, ρ) is independent of φ and is a function only of σ and $\rho = 1 - 1/G$. The proof is Appendix A. We call IF (σ, ρ) the inefficiency of the PMMH algorithm, for given ρ and σ . From (8) and Lemma 1, we note that the posterior density of z conditional on θ is $\pi_N(z|\theta) = e^z g_N(z|\theta) = \mathcal{N}(z;\sigma^2/2,\sigma^2)$, which does not depend on θ and is denoted $\pi(z|\sigma)$.

Lemma 3. The inefficiency is given by

$$\mathrm{IF}(\sigma,\rho) = 1 + 2\mathbb{E}_{z'\sim\pi(z'|\sigma)} \left(\frac{1 - k(z'|\sigma,\rho)}{k(z'|\sigma,\rho)}\right),\tag{12}$$

where $k(z'|\rho,\sigma) = \Pr(accept|z',\rho,\sigma)$ is the acceptance probability of the MCMC scheme conditional on the previous iterate z' and is given by part (i) of Lemma 2.

Similarly to Pitt et al. (2012), we obtain in Appendix B the computing time of the sampler as

$$CT(\sigma,\rho) := \frac{IF(\sigma,\rho)}{\sigma^{1/\varpi}}$$
(13)

which takes into account the total number of particles needed to obtain a given precision and the mixing rate of the PMMH chain.

To simplify the notation in this section we often do not show dependence on ρ as it is assumed constant. In Section 5 we show that if we take $G = O(T^{\frac{1}{2}})$, then $\rho = 1 - O(T^{-\frac{1}{2}})$ and $N_k = O(T^{1/(4\varpi)})$ are optimal.

The next lemma shows the optimal σ under our assumptions as well as the corresponding acceptance rate. Its proof is in Appendix A.

Lemma 4. Given that $\rho = 1 - 1/G$ is fixed and close to 1, the optimal σ_{opt} that minimizes $CT(\sigma,\rho)$ is $\sigma_{opt} \approx 2.16/\sqrt{1-\rho^2}$ if $\varpi = 1/2$, and $\sigma_{opt} \approx 0.82/\sqrt{1-\rho^2}$ if $\varpi = 3/2 - \epsilon$. The unconditional acceptance rate (10) under this optimal choice of the tuning parameters is approximately 0.28 and 0.68, respectively.

Lemma 4 provides a theory for selecting the optimal σ_{opt} given that G is fixed. Because the optimal variance σ_{opt} is much bigger than 1, the optimal variance in the standard PMMH, Lemma 4 shows that the bockwise PMMH is much more robust than the standard PMMH in the sense that the former can tolerate highly noisy estimates of the likelihood. Let M be the length of the Markov chain to be generated. The average number of times that a block $u_{(k)}$ is updated is M/G. In general, G should be selected such that M/G is not too small so that the space if z is well explored. In the examples in this paper, if not otherwise stated, we set G=100, as we found that the efficiency is relatively insensitive to larger values of G.

A toy example. Suppose that we wish to sample from $\pi(\theta, z) = \pi(\theta)e^z g(z|\sigma)$ in which θ is the parameter of interest, with $\pi(\theta) = \mathcal{N}(0,1)$ and $g(z|\sigma) = \mathcal{N}(-\sigma^2/2,\sigma^2)$. Suppose further that z is divided into blocks $z = \sum_{k=1}^{G} z_{(k)}$ with $z_{(k)} \stackrel{iid}{\sim} \mathcal{N}(-\sigma_G^2/2,\sigma_G^2), \sigma_G^2 = \sigma^2/G$ and G = 100.

First, we consider two sampling schemes, the standard PMMH and the block-wise PMMH, to sample from $\pi(\theta, z)$ with $\sigma_G^2 = 2.34$, i.e. $\sigma^2 = 234$. Suppose that (θ', z') is the current state. The proposal (θ, z) in the standard PMMH is generated by $\theta \sim \pi(\theta)$ and $z \sim g(z|\sigma)$. The proposal (θ, z) in the block-wise PMMH scheme is generated as follows. Let $z' = \sum_{k=1}^{G} z'_{(k)}$ be the current z-state and let k be an index uniformly generated from the set $\{1, ..., G\}$. Sample $z_{(k)} \sim \mathcal{N}(-\sigma_G^2/2, \sigma_G^2)$ and let $z = \sum_{j \neq k} z'_{(k)} + z_{(k)}$ be the proposal. Both schemes accept (θ, z) with probability $\min(1, e^{z-z'})$. In this setting, the blockwise PMMH scheme is exactly the correlated PMMH algorithm of Dahlin et al. (2015) and Deligiannidis et al. (2015) where the proposal density q(z|z') is normal with mean $-(\sigma^2/2)(1-\rho)+\rho z'$ and variance $\sigma^2(1-\rho^2), \rho=1-1/G$.

Figure 1 plots the θ -samples generated by the standard PMMH scheme (left panel) and by the block-wise PMMH scheme (right panel). As expected, the standard PMMH chain is sticky because of the big variance of z, $\sigma^2 = 234$.

Now, in order to study the effect of σ^2 on the acceptance rate and computing time $CT(\sigma)$

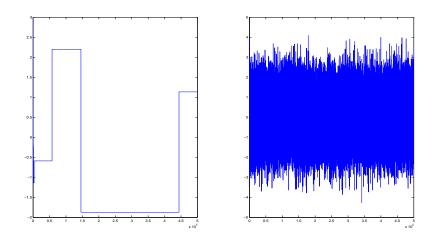


Figure 1: The samples of θ generated by the standard PMMH scheme (left) and the blockwise PMMH scheme (right). Both chains are initialised at 3 and run for 500,000 iterations.

of the blockwise sampler, Figure 2 shows the $CT(\sigma)$ and acceptance rates for various values of σ^2 . The figure shows that $CT(\sigma)$ has a minimum value of 0.0263 at $\sigma^2 = 234$, where the acceptance rate is 0.279, which agrees with the theory. Among all standard PMMH schemes with different σ^2 , Pitt et al. (2012) show that the optimal scheme is the one with $\sigma^2 \approx 1$. We also run this optimal standard PMMH scheme and obtain a computing time value of $CT(\sigma=1)=5.32$. Hence, the optimal block-wise PMMH is 5.32/0.0263 approximately 202 times more efficient than the optimal standard PMMH.

3.1 Guidelines for selecting the optimal number of particles for panel data

We now consider the case with the likelihood factorised as in (5). From Lemma 4, for pseudo numbers where $\varpi = 1/2$, the optimal variance of the log-likelihood estimator based on each group is $\sigma_{\text{opt}}^2/G \approx 2.16^2/(1+\rho)$, which is approximately 2.34 given that G approximately 100 is large. For quasi numbers, the optimal variance of the log-likelihood estimator based on each group is $\sigma_{\text{opt}}^2/G \approx 0.82^2/(1+\rho) \approx 0.34$, given that G is large. Hence, for each group, k, we propose tuning the number of particles $N_{(k)} = N_{(k)}(\theta)$ such that $\mathbb{V}(z_{(k)}|\theta, N_{(k)})$ is approximately 2.34 and 0.34 if the likelihood is estimated using pseudo numbers and quasi numbers, respectively. In many cases, it's more convenient to tune $N_{(k)} = N_{(k)}(\bar{\theta})$ at some

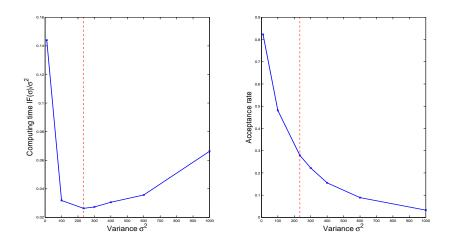


Figure 2: Blockwise PMMH: The left panel shows the computing time $CT(\sigma)$ and the right panel shows the acceptance rate v.s. the variance σ^2 . The dashed lines indicate the values w.r.t. the optimal variance $\sigma^2_{opt} = 234$.

central value $\bar{\theta}$ and then fix $N_{(k)}$ across all MCMC iterations.

4 Applications

4.1 Panel data example

A clinical trial is conducted to test the effectiveness of beta-carotene in preventing nonmelanoma skin cancer (Greenberg et al., 1989). Patients were randomly assigned to a control or treatment group and biopsied once a year to ascertain the number of new skin cancers since the last examination. The response y_{ij} is a count of the number of new skin cancers in year j for the *i*th subject. Covariates include age, skin (1 if skin has burns and 0 otherwise), gender, exposure (a count of the number of previous skin cancers), year of follow-up and treatment (1 if the subject is in the treatment group and 0 otherwise). There are T = 1683 subjects with complete covariate information.

Following Donohue et al. (2011) we consider the mixed Poisson model with a random intercept

$$p(y_{ij}|\beta,\alpha_i) = \text{Poisson}(\exp(\eta_{ij})),$$

$$\eta_{ij} = \beta_0 + \beta_1 \text{Age}_i + \beta_2 \text{Skin}_i + \beta_3 \text{Gender}_i + \beta_4 \text{Exposure}_{ij} + \alpha_i,$$

where $\alpha_i \sim \mathcal{N}(0, \rho^2)$, i = 1, ..., T = 1683, $j = 1, ..., n_i = 5$. The likelihood is

$$p(y|\theta) = \prod_{i=1}^{T} p(y_i|\theta), \quad p(y_i|\theta) = \int \left(\prod_{j=1}^{n_i} p(y_{ij}|\beta, \alpha_i)\right) p(\alpha_i|\varrho^2) d\alpha_i$$

with $\theta = (\beta, \rho^2)$ the vector of model parameters to be estimated.

We run both the optimal standard PMMH and the optimal block-wise PMMH for 50,000 iterations with the first 10,000 discarded as burnin. For simplicity, each likelihood $p(y_i|\theta)$ is estimated by importance sampling based on N_i i.i.d. samples from the natural importance sampler $p(\alpha_i|\varrho^2)$. For the standard PMMH, for each θ , the number of particles $N_i = N_i(\theta)$ is tuned so as the variance of the log-likelihood estimator $\mathbb{V}(\log \hat{p}(y_i|\theta))$ is not bigger than 1/T. This is done as follows. We start from some small N_i and increase N_i if this variance is bigger than 1/T. Note that the variance $\mathbb{V}(\log \hat{p}(y_i|\theta))$ can be approximated in closed form. The CPU time spent on tuning N_i is taken into account in the comparison. In the block-wise PMMH, we divide the data into G=99 groups, so that each group has 17 panels, and the variance of log-likelihood estimator in each group is tuned to not be bigger than 2.34. Figure 3 plots the samples generated by the two algorithms.

As performance measures, we report the acceptance rate, the integrated autocorrelation time (IACT), the CPU times, and the time normalised variance (TNV). For a univariate Markov chain, the IACT is estimated by

$$IACT = 1 + 2\sum_{t=1}^{1000} \widehat{\rho}_t$$

where $\hat{\rho}_t$ are the sample autocorrelations. The IACT for a multivariate chain is averaged over the IACT values for the parameters. The time normalised variance is the product of the IACT and the CPU time. The TNV is proportional to the computing time defined in (13) if the CPU time to generate N particles is linearly proportional to N.

Table 1 summarises the acceptance rates, the IACT ratio, the CPU ratio, and the TNV ratio, with the blockwise PMMH as the baseline. As shown, the block-wise PMMH outperforms the standard PMMH. In particular, the block-wise PMMH is around 25 times more efficient than the standard PMMH in terms of the time normalised variance.

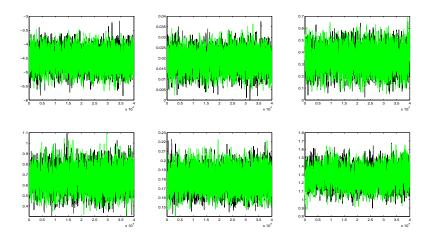


Figure 3: Plots of the standard PMMH chain (black) and block-wise PMMH chain (green) for the 6 parameters.

Methods	Acceptance	IACT ratio	CPU ratio	TVN ratio
Standard PMMH	0.222	1.080	23.095	24.938
Block-wise PMMH	0.243	1	1	1

Table 1: Skin cancer example using the block-wise PMMH as the baseline

Choice of the numbers of samples N

We demonstrate the usefulness of Lemma 4 as guidelines for selecting suitable numbers of samples N_i in each estimation of $p(y_i|\theta)$. Here we use the static strategy where N_i are fixed across θ and are tuned at a central $\bar{\theta}$ obtained by a short pilot run. Because there are 17 panels in each group, given a target group-variance σ_G^2 , $N_i = N_i(\bar{\theta})$ is selected such that $\mathbb{V}(\log \hat{p}(y_i|\bar{\theta})) \approx \sigma_G^2/17$, then, $\mathbb{V}(z_{(k)}) \approx \sigma_G^2$. It is easier in terms of implementation to keep N_i fixed, furthermore tuning N_i for each proposal θ will add more computational cost.

Figure 4 shows the average $\bar{N} = \sum N_i/T$, IACT and computing time CT for various group-variance σ_G^2 , when the likelihood is estimated using pseudo numbers. Here, CT is computed as the product of \bar{N} and IACT. CT has a minimum at $\sigma_G^2 \approx 2.3$, which requires 40 samples on average to estimate each $p(y_i|\theta)$. In this example we found that CT does not change much when σ_G^2 is in between 2 and 2.4. CT increases slowly when we choose N_i such that σ_G^2 is smaller 2.3, whereas it increases quite dramatically when σ_G^2 is higher than the optimal. To be on the safe side, we therefore advocate a conservative choice of N_i in practice.

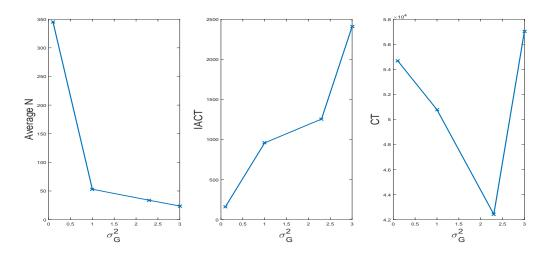


Figure 4: Pseudo numbers: Average \bar{N} , IACT and CT = $\bar{N} \times$ IACT for various σ_G^2 .

We now consider using quasi numbers, generated using the scrambled net algorithm of Matousek (1998), to estimate the likelihood. Because scrambled quasi numbers are dependent, it is necessary to generate a different set of scrambled quasi numbers to compute each unbiased estimate $\hat{p}(y_i|\theta)$. Then, $\hat{p}(y_i|\theta)$ are independent of each other, so $\hat{p}(y|\theta) = \prod_i \hat{p}(y_i|\theta)$ is a unbiased estimate of $p(y|\theta) = \prod_i p(y_i|\theta)$. We compute $\mathbb{V}(\log \hat{p}(y_i|\bar{\theta}))$ by replications as its closed-form approximation is no longer available. Figure 5 shows that CT has a minimum at $\sigma_G^2 \approx 0.3$, which agrees with the theory in Lemma 4. CT increases slowly when σ_G^2 is smaller 0.3, and it increases quickly when σ_G^2 is higher than this value.

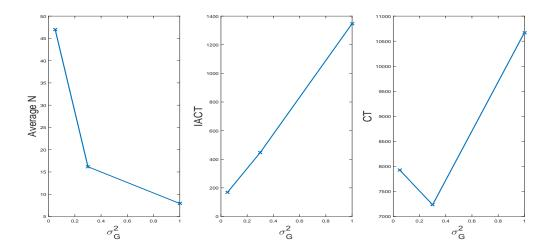


Figure 5: Quasi numbers: Average \bar{N} , IACT and CT = $\bar{N} \times$ IACT for various σ_G^2 .

Pseudo numbers vs quasi numbers

We now compare the performance of the standard PMMH using pseudo random numbers, the blockwise PMMH using pseudo random numbers, and the blockwise PMMH using randomised quasi numbers. Here, we fix the number of samples $N_i = 50$ across all θ and i.

Table 2 summarises the performance measures with the quasi blockwise PMMH as the baseline. The two blockwise PMMH frameworks outperform the standard PMMH. The quasi blockwise PMMH outperforms the pseudo blockwise PMMH in terms of acceptance rates, IACT and TNV, but not the CPU time. We note that the CPU times depend heavily on the programming language and the implementation. Our implementation of the quasi blockwise PMMH is suboptimal as we first generate scrambled quasi numbers then transform them into standard normal variates which are needed for estimating the likelihood. For the pseudo blockwise PMMH, we generate standard normal variates directly using the optimal builtin function in Matlab.

Methods	Acceptance	IACT ratio	CPU ratio	TNV ratio
Standard PMMH	0.002	12.005	0.927	11.133
pseudo blockwise PMMH	0.179	4.121	0.742	3.057
quasi blockwise PMMH	0.225	1	1	1

Table 2: Skin cancer example using the quasi blockwise PMMH as the baseline

4.2 Subsampling MCMC

Quiroz et al. (2016) propose a data subsampling approach, based on the correlated PMMH algorithm in Deligiannidis et al. (2015), to speed up MCMC. As in Quiroz et al. (2016), we consider the following two AR(1) processes with Student-t iid errors $\epsilon_t \sim t(\nu)$ with known degrees of freedom ν . We demonstrate the PMMH methods using two models whose data generating processes are

$$y_t = \begin{cases} \beta_0 + \beta_1 y_{t-1} + \epsilon_t & , [M_1, \theta = (\beta_0 = 0.3, \beta_1 = 0.6)] \\ \mu + \rho(y_{t-1} - \mu) + \epsilon_t & , [M_2, \theta = (\mu = 0.3, \rho = 0.99)], \end{cases}$$
(14)

t=1,...,T, where $p(\epsilon_t) \propto (1+\epsilon_t^2/\nu)^{-(\nu+1)/2}$ with $\nu=5$ and the uniform priors

$$p(\beta_0,\beta_1) = \mathcal{U}(-5,5) \cdot \mathcal{U}(0,1)$$
 and $p(\mu,\rho) = \mathcal{U}(-5,5) \cdot \mathcal{U}(0,1).$

Define $\ell_t(\theta) := \log p(y_t | y_{t-1}, \theta)$ and rewrite the log likelihood $\ell(\theta)$ as

$$\ell(\theta) = q(\theta) + d(\theta), \quad q(\theta) = \sum_{t=1}^{T} q_t(\theta), \quad d(\theta) = \sum_{t=1}^{T} d_t(\theta), \text{ with } d_t(\theta) = \ell_t(\theta) - q_t(\theta),$$

where $q_t(\theta) \approx \ell_t(\theta)$ is a control variate. We set $q_t(\theta)$ to a Taylor series approximation of $l_t(\theta)$ evaluated at the nearest centroid from a clustering in data space. This has the effect of reducing the complexity of computing $q(\theta)$ from O(T) to O(C), where C is the number of centroids. The reader is referred to (Quiroz et al., 2016) for the details. Now, an unbiased estimate of $\ell(\theta)$ based on a simple random sample with replacement is

$$\widehat{\ell}(\theta) = \frac{T}{N} \sum_{i=1}^{N} d_{u_i}(\theta) + q(\theta), \quad \text{with } u_i \in \{1, \dots, T\}, \Pr(u_i = t) = \frac{1}{T}, \quad t = 1, \dots, T.$$
(15)

Here N is the subsample size and $u = (u_1, ..., u_N)$ represents a vector of observation indices. The resulting likelihood estimate is $\hat{p}_N(y|\theta, u) = \exp(\hat{\ell}(\theta) - \hat{\sigma}^2(\theta)/2)$, where $\hat{\sigma}^2(\theta)$ is an unbiased estimate of the variance of $\hat{\ell}(\theta)$ in (15). Quiroz et al. (2016) show that carrying out MCMC with this slightly biased likelihood estimator samples from a perturbed posterior that is very close to the correct posterior if N is sufficiently large in relation to $\sigma^2(\theta)$.

Block-wise PMMH creates G blocks, each with N/G indices. For large G, a high correlation in the MH log-ratio is naturally induced, since u and u' differ only at a small number of positions.

We generate T = 100,000 observations from the models in (14) and run both the correlated PMMH and the block-wise PMMH for 55,000 iterations from which we discard the first 5,000 draws as burn-in. Using the same $\sigma^2(\theta)$ as in Quiroz et al. (2016) results in sample sizes N approximately 1300 and N approximately 2600 for models M_1 and M_2 , respectively. For the block-wise PMMH we use G = 100 so that each block has ≈ 13 observations for M_1 and ≈ 26 observations for M_2 . Also, following Quiroz et al. (2016), the persistence parameter in the correlated PMMH is set to $\phi = 0.9999$, and we use a random walk proposal which is adapted during the burn-in phase to target $\alpha \approx 0.15$ (Sherlock et al., 2015).

Table 3 summarises the performance measures introduced in Section 4.1. It is evident that the block-wise PMMH dramatically outperforms the correlated PMMH on the speed measures. This is because, as discussed above, the correlated PMMH requires N operations for generating the vector u. The block-wise PMMH moves only one block at a time, so that the update of the vector u requires N/G operations.

Methods	Acce	Acceptance IACT ratio		' ratio	CPU ratio		TNV ratio	
	M_1	M_2	M_1	M_2	M_1	M_2	M_1	M_2
Correlated PMMH	0.149	0.140	1.110	1.124	62.893	38.610	69.444	43.478
Block-wise PMMH	0.160	0.151	1	1	1	1	1	1

Table 3: Data subsampling example using block-wise PMMH as a baseline.

4.3 Diffusion process example

This section applies the PMMH approaches to estimating diffusion processes. Consider a diffusion process $X = \{X_t, t \ge 0\}$ governed by the stochastic differential equation (SDE)

$$dX_t = \mu(X_t, \theta)dt + \sigma(X_t, \theta)dW_t, \tag{16}$$

with W_t a Wiener process. We assume that regularity conditions on $\mu(\cdot, \cdot)$ and $\sigma(\cdot, \cdot)$ are met so that the solution to the SDE in (16) exists and is unique. We are interested in estimating the vector of parameters θ based on discrete-time observations $\boldsymbol{x} = \{x_0, x_1, ..., x_n\}$, where x_i is the observation of X at time $t_i = i\Delta$ with Δ some time-interval. The likelihood is

$$p(\boldsymbol{x}|\theta) = \prod_{i=0}^{n-1} p_{\Delta}(x_{i+1}|x_i,\theta)$$

where the Δ -interval Markov transition density $p_{\Delta}(x_{i+1}|x_i,\theta)$ is typically intractable. In order to make the discrete approximation of the continuous-time process X sufficiently accurate, it is common to represent

$$p_{\Delta}(x_{i+1}|x_i,\theta) = \int p_h(x_{i+1}|z_{i,M-1},\theta) p_h(z_{i,M-1}|z_{i,M-2},\theta) \dots p_h(z_{i,1}|x_i,\theta) dz_{i,1} \dots dz_{i,M-1}$$
(17)

where $p_h(\cdot|\cdot,\theta)$ is the Markov transition density of X after time-step $h = \Delta/M$. Given that h is small enough, $p_h(u|v,\theta)$ is well approximated by the Euler approximation

$$p_h^{euler}(u|v,\theta) = \mathcal{N}(u;v + h\mu(v,\theta),h\Sigma(v,\theta)),$$

where $\mathcal{N}(\cdot;a,S)$ denotes the normal density with mean *a* and covariance *S*, here $\Sigma(v,\theta) = \sigma(v,\theta)\sigma'(v,\theta)$. The transition density in (17) is then approximated by

$$p_{\Delta}^{euler}(x_{i+1}|x_i,\theta) = \int p_h^{euler}(x_{i+1}|z_{i,M-1},\theta) p_h^{euler}(z_{i,M-1}|z_{i,M-2},\theta) \dots p_h^{euler}(z_{i,1}|x_i,\theta) dz_{i,1} \dots dz_{i,M-1}, \theta dz_{i,M-1}, \theta$$

Finally, we are interested in the posterior

$$p(\theta|\boldsymbol{x}) \propto p(\theta) p^{euler}(\boldsymbol{x}|\theta), \ p^{euler}(\boldsymbol{x}|\theta) = \prod_{i=0}^{n-1} p_{\Delta}^{euler}(x_{i+1}|x_i,\theta).$$

The likelihood $p^{euler}(\boldsymbol{x}|\theta)$ is intractable but can be estimated unbiasedly. We follow Stramer and Bognar (2011) and estimate $p_{\Delta}^{euler}(x_{i+1}|x_i,\theta)$ by importance sampling using the importance sampler of Durham and Gallant (2002)

$$z_{i,m+1} \sim \mathcal{N}\left(z_{i,m} + \frac{x_{i+1} - z_{i,m}}{M - m}, h\frac{M - m - 1}{M - m}\Sigma(z_{i,m}, \theta)\right), m = 0, \dots, M - 2,$$

where $z_{i,0} = x_i$. The density of this sampler is

$$g(z_{i}) = g(z_{i,1}, \dots, z_{i,M-1}) = \prod_{m=0}^{M-2} \mathcal{N}\left(z_{i,m+1}; z_{i,m} + \frac{x_{i+1} - z_{i,m}}{M - m}, h\frac{M - m - 1}{M - m}\Sigma(z_{i,m}, \theta)\right).$$

We sample N such trajectories $z_i^{(j)} = (z_{i,1}^{(j)}, ..., z_{i,M-1}^{(j)}), j = 1, ..., N$ and denote by u_i the set of all required random variates. Then, the unbiased estimator of $p_{\Delta}^{euler}(x_{i+1}|x_i,\theta)$ is

$$\widehat{p}_{\Delta}^{euler}(x_{i+1}|u_i, x_i, \theta) = \frac{1}{N} \sum_{j=1}^{N} \frac{p_h^{euler}(x_{i+1}|z_{i,M-1}^{(j)}, \theta) p_h^{euler}(z_{i,M-1}^{(j)}|z_{i,M-2}^{(j)}, \theta) \dots p_h^{euler}(z_{i,1}^{(j)}|x_i, \theta)}{g(z_i^{(j)})}$$

The likelihood $p^{euler}(\boldsymbol{x}|\theta)$ is estimated unbiasedly and in the form of factorisation (5), so all the theory developed is applicable.

We apply the proposed method to fit the FedFunds dataset to the Cox-Ingersoll-Ross (CIR) model

$$dX_t \!=\! \beta(\alpha \!-\! X_t) dt \!+\! \sigma \sqrt{X_t} dW_t$$

The FedFunds dataset we use consists of 745 monthly federal funds rates in the US from July 1954 to August 2016.

Following Stramer and Bognar (2011) we use the prior $p(\alpha,\beta,\sigma)=I_{(0,1)}(\alpha)I_{(0,\infty)}(\beta)\sigma^{-1}I_{(0,\infty)}(\sigma)$. As in Stramer and Bognar (2011), we set $\Delta = 1/12$, N = 5. We set M = 300 to make the Euler approximation highly accurate, Stramer and Bognar (2011) use M = 20. We use G = 184 groups. Table 4 summarises the results, which show that the blockwise PMMH works better than the standard PMMH. However, we note that the improvement is not as much as we archieve in the previous examples.

Our findings quite contradict the results in Stramer and Bognar (2011) who report that the blocking strategy does not work better than the standard PMMH. The setting in Stramer and Bognar (2011) is different from ours. First, their updating scheme alternates between θ and the blocks $u_{(1)},...,u_{(G)}$, rather updating θ together with one of the blocks at a time as we do. So their scheme updates the main parameter θ one every G iterations, which is very inefficient when G is large. Second, Stramer and Bognar's dataset consists of 432 monthly rates from January 1963 to December 1998, which is a small portion of our dataset. Third, they set M=20 while we set M=300. Our setting is much more challenging for the standard PMMH because the estimates of the likelihood are highly variable. The setting in Stramer and Bognar (2011) is doable for the standard PMMH and therefore it is not necessary to use the blockwise strategy.

Methods	Acceptance	IACT ratio	CPU ratio	TNV ratio
Standard PMMH	0.246	1.657	1.146	1.899
Blockwise PMMH	0.383	1	1	1

Table 4: FedFunds data example using the pseudo blockwise PMMH as the baseline

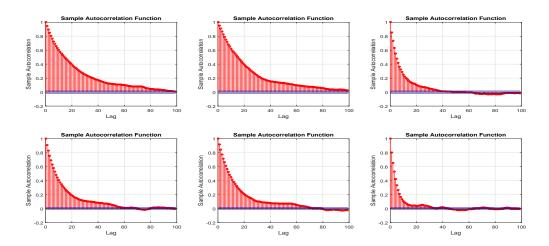


Figure 6: Autocorrelations for the standard PMMH chains (first row) and the blockwise PMMH chains (second row)

4.4 ABC example: Bayesian inference for α -stable models

 α -stable distributions (Nolan, 2007) are a class of heavy-tailed distributions used in many statistical applications. The main difficulty when working with α -stable distributions is that they do not have closed form densities, which makes it difficult to do inference. However, as it is easy to sample from an α -stable distribution, one can use Approximate Bayesian Computation techniques (ABC) for Bayesian inference (Tavare et al., 1997; Peters et al., 2012). ABC approximates the likelihood by the so-called likelihood-free

$$p_{\rm LF}(y|\theta) = \int K_{\epsilon}(S(y'), S(y))p(y'|\theta)dy', \qquad (18)$$

where $K_{\epsilon}(.,.)$ is a kernel with the bandwidth ϵ and S(.) is a summary statistics. Inferences are then based on the approximate posterior $p_{ABC}(\theta|y) \propto p(\theta) p_{LF}(y|\theta)$ where the likelihoodfree $p_{LF}(y|\theta)$ is unbiasedly estimated by an average of $K_{\epsilon}(S(y^{[i]}), S(y))$ with $y^{[i]} \stackrel{iid}{\sim} p(\cdot|\theta)$. We illustrate in this example that the block-wise PMMH scheme is still applicable, although the likelihood can't be factorised as in (5).

We use the example in Peters et al. (2012) and generate a data set $y = \{y_1, ..., y_n\}$ with n = 200 from a univariate α -stable distribution with parameters $\alpha = 1.7$, $\beta = 0.9$, $\gamma = 10$ and $\delta = 10$. The summary statistics of a pseudo-dataset $y' = \{y'_1, ..., y'_n\}$ is $S(y') = (\hat{v}_{\alpha}(y'), \hat{v}_{\beta}(y'), \hat{v}_{\gamma}(y'), \hat{v}_{\delta}(y'));$ see Peters et al. (2012) for details. The likelihood-free $p_{\text{LF}}(y|\theta)$ in (18) is estimated by $\hat{p}_{LF}(y|\theta) = K_{\epsilon}(S(y'), S(y))$ with K_{ϵ} the Gaussian kernel with covariance matrix ϵI_4 . We use only one pseudo-dataset to estimate the likelihood-free as suggested in Peters et al. (2012).

Both the standard PMMH and the block-wise PMMH are run for 50,000 iterations with the first 10,000 discarded as burnins. The block-wise PMMH scheme is carried out as follows. Given a vector of parameters θ , write the pseudo-data point y'_i as $f(\theta, u_i)$ with u_i the set of random numbers used to generate y'_i . We divide the set $u = \{u_i, i=1,...,200\}$ into G=100 blocks with block k consisting of u_{2k-1} and u_{2k} , k=1,...,G. The block-wise PMMH is now used to update θ and each block of u at a time.

Table 5 summarises the performance measures for different values of ϵ , averaged over 10 replications. Here, the mean squared error (MSE) is the l_2 -norm of the difference between the estimated posterior mean and the true parameters. See Pasarica and Gelman (2010) for a definition of averaged squared distance (ASD) as a performance measure in MCMC. It is understood that the bigger ASD the better. The results show that the block-wise PMMH works better than the standard PMMH in this example.

ϵ	Methods	Acc. rate	MSE	IACT	ASD
10	Standard	0.31	1.41	359.75	3.14
	Block-wise	0.37	1.29	174.11	3.43
2	Standard	0.20	1.14	345.60	0.70
	Block-wise	0.30	1.17	224.28	0.96
1	Standard	0.10	0.96	659.50	0.18
	Block-wise	0.21	0.95	376.80	0.32

Table 5: α -stable distribution example

4.5 A time series example

We consider a time series $\{y_t, t=1, ..., T=1000\}$ generated from the state space model

$$y_t | x_t \sim \text{Poisson}(\lambda_t), \lambda_t = e^{\beta + x_t},$$

$$x_{t+1} = \phi x_t + \eta_t, \eta_t \sim N(0, \sigma^2), x_1 \sim N(0, \sigma^2/(1 - \phi^2)).$$
(19)

The model parameters are $\theta = (\beta, \phi, \sigma^2)$. We generate the data using the parameter values $\beta = 1, \phi = 0.5$ and $\sigma^2 = 2(1-\phi^2)$.

We employ the high-dimensional importance sampling method of Shephard and Pitt (1997) and Durbin and Koopman (1997) to obtain an unbiased likelihood estimator $\hat{p}(y|\theta, u)$. The simulation smoothing step requires 2T independent univariate normal variates to generate each sample path of the states, so the set of random variates u needed is a matrix of size $N \times (2T)$ with N the number of samples. We divide u into G = 100 blocks where u_1 consists of the first 2T/G columns of u, u_2 consists of the next 2T/G columns of u, etc.

We use the static strategy in this example, i.e. the number of sample paths N is fixed. Let $\bar{\theta}$ be some central value of θ , e.g. the MLE estimate using the simulated maximum likelihood method (Gourieroux and Monfort, 1995). For simplicity, we set $\bar{\theta}$ to the true value. For the standard PMMH, the value of N is chosen such that $\mathbb{V}(\hat{p}_N(y|\bar{\theta},u)) \approx 1$, where the variance $\mathbb{V}(\hat{p}_N(y|\bar{\theta},u))$ is estimated by replications. For the two block-wise PMMH schemes, one with pseudo numbers and the other with quasi numbers, we select N such that $\mathbb{V}(\hat{p}_N(y|\bar{\theta},u)) \approx 2.16^2/(1-\rho^2)$ and $\approx 0.82^2/(1-\rho^2)$ respectively, with the correlation ρ estimated as follows. Let N_0 be some large value of N. Let $z = \log \hat{p}_{N_0}(y|\bar{\theta},u)$ and $z' = \log \hat{p}_{N_0}(y|\bar{\theta},u')$ with u' obtained from u by generating a new set for a randomlyselected block u_k , with the other blocks kept fixed. We generate J = 1000 realisations $(z_j, z'_j)_{j=1}^J$ of (z, z') and estimate ρ by the sample correlation $\hat{\rho}$. For the correlated PMMH of Deligiannidis et al., we set the correlation $\rho=0.99$ and use the same N as in the pseudo block-wise PMMH. Each MCMC scheme is run for 25,000 iterations with 5000 burn-ins.

Methods	N	Acc. rate	IACT ratio	CPU ratio	CT ratio
standard PMMH	3500	-	-	-	-
correlated PMMH ($\rho = .99$)	56	0.18	1.613	1.336	2.155
pseudo block-wise PMMH	56	0.23	1.154	1.257	1.451
quasi block-wise PMMH	16	0.23	1	1	1

Table 6: State space example: performance measure ratios with the quasi block-wise PMMH as the baseline

Table 6 summarises the results. The standard PMMH requires around N=3500 samples and is therefore very computationally demanding. So we do not run the standard PMMH in this case. The quasi block-wise PMMH outperforms the others in this example. Although both the correlated PMMH and pseudo block-wise PMMH use the same number of particles N, the latter has a less CPU time because it generates only one block of u in each iteration.

5 Large sample in T analysis for panel data

In this section we discuss properties of the block-wise PMMH for large T for the panel data model discussed in Sections 3 and 4.1 and show that the total number of particles required per MCMC iteration is $O(T^{3/2})$ if pseudo random numbers are used and roughly $O(T^{7/6})$ if quasi random numbers are used, rather than $O(T^2)$ as in the standard PMMH. We also justify part (i) of Assumption 1 and show a weak posterior correlation between θ and z.

Consider the panel data model, with the panels in the kth group denoted by \mathcal{G}_k , and suppose that we use the same $N_i = N_k$ particles for all panels $i \in \mathcal{G}_k$. Let $p(y_i|\theta)$ be the likelihood of the *i*th panel, and let $\hat{p}_{N_i}(y_i|\theta, u_i)$ be the unbiased estimate of $p(y_i|\theta)$. We make the following assumption

Assumption 3. For each $i \in \mathcal{G}_k$ and parameter value θ , there exists a $A_i(\theta)^2$ such that as $N_k \to \infty$

$$N_{k}^{\varpi}\left(\widehat{p}_{N_{i}}(y_{i};\theta,u_{i})-p(y_{i}|\theta)\right) \stackrel{d}{\Rightarrow} \mathcal{N}(0,A_{i}(\theta)^{2}),$$

$$(20)$$

for some $\varpi > 0$.

The central limit theorem (20) holds for most importance sampling estimates of the likelihood, where $\varpi = 1/2$ if using pseudo random numbers and $\varpi = 3/2 - \epsilon$ with an arbitrarily small $\epsilon > 0$ if randomised quasi numbers are used; see, e.g., Loh (2003); Owen (1997).

Let $\gamma_i(\theta)^2 = A_i(\theta)^2 / p(y_i|\theta)^2$ and define $z_i(\theta, u_i) := \log\left(\widehat{p}_{N_i}(y_i;\theta, u_i) / p(y_i|\theta)\right)$. The following result holds and is similar to Lemma 2(ii) in Pitt et al. (2012). Its proof is straightforward and is omitted.

Lemma 5. Suppose that Assumption 3 holds. Then, for $i \in \mathcal{G}_k$, as $N_k \to \infty$,

$$N_k^{\varpi}\left(z_i(\theta, u_i) + \frac{\gamma_i^2(\theta)}{2N_k^{2\varpi}}\right) \stackrel{d}{\Rightarrow} \mathcal{N}(0, \gamma_i^2(\theta)).$$

So, informally, $z_i(\theta, u_i) \approx \mathcal{N}\left(-\gamma_i^2(\theta)/(2N_k^{2\varpi}), \gamma_i^2(\theta)/N_k^{2\varpi}\right)$. The next corollary formalises the results of this section. Its proof follows from the discussion immediately above and Lemma 5.

Corollary 1. Define $\gamma_{(k)}^2(\theta) := \sum_{i \in \mathcal{G}_k} \gamma_i^2(\theta)$. Suppose that we take $G_T = O(T^{\frac{1}{2}})$, where the subscript T, here and below, indicates dependence on T. Then,

(i) The number of elements in each group is $|\mathcal{G}_k| = O(T/G_T) = O(T^{\frac{1}{2}}), \gamma_{(k)}^2(\theta) = O(T/G_T) = O(T^{\frac{1}{2}}), and$

$$\rho_T = 1 - O(T^{-\frac{1}{2}}), \ \sigma_{opt,T}^2 = O(T^{\frac{1}{2}}) \quad and \quad N_{k,T} = N_k(\theta, \sigma_{opt,T}^2, G_T) = O(T^{1/(4\varpi)}).$$

(ii) The total number of particles used to estimate the likelihood is

$$\sum_{k=1}^{G} N_{k,T}(\theta) \times (T/G) = O(T^{1+1/(4\varpi)}) = \begin{cases} O(T^{3/2}), & \text{if } \varpi = 1/2 \\ O(T^{\frac{7-4\epsilon}{6-4\epsilon}}), & \text{if } \varpi = 3/2 - \epsilon \end{cases}$$

(iii) Part (i) of Assumption 1 holds.

We now present an important result that justifies that slowly moving z does not have any undesired effect on the mixing of the chain on θ . Suppose that the same $N_T = O(T^{1/(4\varpi)})$ particles is used for all panels.

Lemma 6 (Posterior orthogonality of θ and z). Assume that

- (i) $z = \sum_{i=1}^{T} z_i(\theta, u_i) \sim \mathcal{N}(-\zeta_T(\theta)/2, \zeta_T(\theta))$ with $\zeta_T(\theta) = (T/N_T^{2\varpi})\eta_T(\theta), \eta_T(\theta) = \frac{1}{T} \sum_{i=1}^{T} \gamma_i^2(\theta)$ and $\mu_\eta = \mathbb{E}_{\pi}(\eta_T(\theta))$ is bounded (in T).
- (ii) For any bounded and differentiable function $h(\theta)$,

$$T \times \mathbb{E}_{\pi} \left[(\theta - \bar{\theta})' \frac{\partial h(\bar{\theta})}{\partial \theta} \frac{\partial \eta_T(\bar{\theta})}{\partial \theta'} (\theta - \bar{\theta}) \right] \stackrel{T \to \infty}{\longrightarrow} v$$

for some constant v > 0. Here $\overline{\theta}$ denotes the posterior mean $\mathbb{E}_{\pi}(\theta)$ and θ' denotes the transpose of vector θ . Furthermore

$$T \times \mathbb{V}_{\pi}(h(\theta)) \xrightarrow{T \to \infty} v_h$$
, and $T \times \mathbb{V}_{\pi}(\eta_T(\theta)) \xrightarrow{T \to \infty} v_\eta$

for some constants $v_h > 0$, $v_\eta > 0$.

Then the posterior correlation of $h(\theta)$ and the log-likelihood estimation error z is approximately zero, i.e., $Corr(h(\theta), z|y) \rightarrow 0$, as $T \rightarrow \infty$.

Assumption (i) is justified by Lemma 5 and (ii) is justified by the Berstein von-Mises theorem.

Proof. See the Appendix.

6 Conclusion

We have presented an efficient block-wise PMMH algorithm for Bayesian inference for models where the likelihood is a product as in panel data models and can be estimated unbiasedly or for big data problems where the log likelihood is a sum with many terms which can be estimated unbiasedly. The proposed algorithm divides the set of random numbers used to estimate the likelihood into blocks, and then updates the parameters of interest and one block at a time. The block-wise PMMH approach requires a much smaller number of particles in the likelihood estimation than the standard PMMH. Applications strongly confirm the usefulness of the proposed methodology. The blocking approach can in principle be generalised to any model that is estimated by PMMH, including intractable time series problems. The blocking approach can also be combined with the autocorrelation approach in Dahlin et al. (2015) and Deligiannidis et al. (2015).

Using a random truncation to obtain unbiased estimates (Rhee and Glynn, 2015) is currently attracting significant attention. The resulting debiased estimates are highly variable that makes it challenging to use the standard PMMH. The block-wise PMMH based on quasi numbers can offer an efficient method in this situation.

References

Andrieu, C., Doucet, A., and Holenstein, R. (2010). Particle Markov chain Monte Carlo methods. Journal of the Royal Statistical Society, Series B, 72:1–33.

- Andrieu, C. and Roberts, G. (2009). The pseudo-marginal approach for efficient Monte Carlo computations. The Annals of Statistics, 37:697–725.
- Bartolucci, F., Farcomeni, A., and Pennoni, F. (2012). Latent Markov Models for Longitudinal Data. Chapman and Hall/CRC press.
- Beaumont, M. A. (2003). Estimation of population growth or decline in genetically monitored populations. *Genetics*, 164:1139–1160.
- Dahlin, J., Lindsten, F nad Kronander, J., and Schon, T. B. (2015). Accelerating pseudomarginal Metropolis-Hastings by correlating auxiliary variables. Technical report. arXiv:1511.05483v1.
- Del Moral, P. (2004). Feynman-Kac Formulae: Genealogical and Interacting Particle Systems with Applications. Springer, New York.
- Deligiannidis, G., Doucet, A., and Pitt, M. (2015). The correlated pseudo-marginal method. Technical report.
- Dick, J. and Pillichshammer, F. (2010). *Digital nets and sequence. Discrepancy theory and quasi-Monte Carlo integration*. Cambridge University Press, Cambridge.
- Donohue, M. C., Overholser, R., Xu, R., and Vaida, F. (2011). Conditional Akaike information under generalized linear and proportional hazards mixed models. *Biometrika*, 98:685–700.
- Doucet, A., Pitt, M., Deligiannidis, G., and Kohn, R. (2015). Efficient implementation of Markov chain Monte Carlo when using an unbiased likelihood estimator. *Biometrika*, 102(2):295–313.
- Durbin, J. and Koopman, S. J. (1997). Monte Carlo maximum likelihood estimation for non-Gaussian state space models. *Biometrika*, 84:669–684.
- Durham, G. B. and Gallant, A. R. (2002). Numerical techniques for maximum likelihood estimation of continuous-time diffusion processes. *Journal of Business & Economic Statistics*, 20(3):335–338.

- Fitzmaurice, G. M., Laird, N. M., and Ware, J. H. (2011). Applied Longitudinal Analysis. John Wiley & Sons, Ltd, New Jersey, 2nd edition.
- Flury, T. and Shephard, N. (2011). Bayesian inference based only on simulated likelihood: Particle filter analysis of dynamic economic models. *Econometric Theory*, 1:1–24.
- Gerber, M. and Chopin, N. (2015). Sequential quasi Monte Carlo. J. R. Stat. Soc. Ser. B. Stat. Methodol., 77(3):509–579.
- Gourieroux, C. and Monfort, A. (1995). *Statistics and Econometric Models*, volume 2. Cambridge University Press, Melbourne.
- Greenberg, E. R., Baron, J. A., Stevens, M. M., Stukel, T. A., Mandel, J. S., Spencer, S. K., Elias, P. M., Lowe, N., Nierenberg, D. N., G., B., and Vance, J. C. (1989). The skin cancer prevention study: design of a clinical trial of beta-carotene among persons at high risk for nonmelanoma skin cancer. *Controlled Clinical Trials*, 10:153–166.
- Gunawan, D., Tran, M.-N., Suzuki, K., Dick, J., and Kohn, R. (2016). Computationally efficient bayesian estimation of high dimensional copulas with discrete and mixed margins. Technical report.
- Johnson, A. A., Jones, G. L., and Neath, R. C. (2013). Component-wise Markov Chain Monte Carlo: Uniform and geometric ergodicity under mixing and composition. *Statistical Science*, 28(3):360–375.
- Lee, A. and Holmes, C. (2010). Discussion on particle Markov chain Monte Carlo methods. Journal of the Royal Statistical Society, Series B, 72:1–33.
- Lin, L., Liu, K., and Sloan, J. (2000). A noisy Monte Carlo algorithm. *Physical Review D*, 61.
- Loh, W.-L. (2003). On the asymptotic distribution of scrambled net quadrature. Ann. Statist., 31(4):1282–1324.
- Matousek, J. (1998). On the l2-discrepancy for anchored boxes. *Journal of Complexity*, 14:527–556.

- Murray, I. and Graham, M. M. (2016). Pseudo-marginal slice sampling. In Proceedings of the 19th International Conference on Artificial Intelligence and Statistics, JMLR W&CP, volume 51, pages 911–19.
- Niederreiter, H. (1992). Random Number Generation and Quasi-Monte Carlo Methods. Society for Industrial and Applied Mathematics, Philadelphia.
- Nolan, J. (2007). Stable Distributions: Models for Heavy-Tailed Data. Birkhauser, Boston.
- Owen, A. B. (1997). Scrambled net variance for integrals of smooth functions. The Annals of Statistics, 25(4):1541–1562.
- Pasarica, C. and Gelman, A. (2010). Adaptively scaling the Metropolis algorithm using expected squared jumped distance. *Statistica Sinica*, 20:343–364.
- Peters, G., Sisson, S., and Fan, Y. (2012). Likelihood-free Bayesian inference for α-stable models. Computational Statistics & Data Analysis, 56(11):3743 – 3756.
- Pitt, M. K., Silva, R. S., Giordani, P., and Kohn, R. (2012). On some properties of Markov chain Monte Carlo simulation methods based on the particle filter. *Journal of Econometrics*, 171(2):134–151.
- Quiroz, M., Villani, M., and Kohn, R. (2016). Speeding up MCMC by efficient data subsampling. Technical report.
- Rhee, C.-H. and Glynn, P. W. (2015). Unbiased estimation with square root convergence for sde models. *Operations Research*, 63(5):1026–1043.
- Shephard, N. and Pitt, M. K. (1997). Likelihood analysis of non-Gaussian measurement time series. *Biometrika*, 84:653–667.
- Sherlock, C., Thiery, A., Roberts, G., and Rosenthal, J. (2015). On the efficiency of the pseudo marginal random walk Metropolis algorithm. *The Annals of Statistics*, 43(1):238– 275.
- Stramer, O. and Bognar, M. (2011). Bayesian inference for irreducible diffusion processes using the pseudo-marginal approach. *Bayesian Analysis*, 6(2):231–258.

- Tavare, S., Balding, D. J., Griffiths, R. C., and Donnelly, P. (1997). Inferring coalescence times from DNA sequence data. *Genetics*, 145(2):505–518.
- Tran, M.-N., Nott, D. J., and Kohn, R. (2015). Variational Bayes with intractable likelihood. Technical report. arXiv:1503.08621.

Appendix A Proofs

Proof of Lemma 2. To obtain the conditional acceptance probability, we use the following results,

$$\int_{-\infty}^{A} \exp(z) \mathcal{N}(z;a,b^2) dz = \exp(a+b^2/2) \Phi\left(\frac{A-a-b^2}{b}\right)$$
(21)

$$\int_{A}^{\infty} \mathcal{N}(z;a,b^2) dz = \Phi\left(\frac{a-A}{b}\right).$$
(22)

Now, as in Lemma 1, let $a(z') = \mathbb{E}(z|z') = -\sigma^2/2G + \rho z'$ and $\tau^2 = \mathbb{V}(z|z') = \sigma^2(1-\rho^2)$, so that the conditional density of z given z' is $\mathcal{N}(z;a(z'),\tau^2)$, and using (21) and (22), the conditional probability of acceptance is

$$\begin{split} \int \min(1, \exp(z-z')) \mathcal{N}(z; a(z'), \tau^2) dz &= \int_{-\infty}^{z'} \exp(z-z') \mathcal{N}(z; a(z'), \tau^2) dz + \int_{z'}^{\infty} \mathcal{N}(z; a(z'), \tau^2) dz \\ &= \exp\left(a(z') - z' + \tau^2/2\right) \Phi\left(\frac{z' - a(z') - \tau^2}{\tau}\right) + \Phi\left(\frac{a(z') - z'}{\tau}\right) \\ &= \exp\left(-y + \tau^2/2\right) \Phi\left(\frac{y - \tau^2}{\tau}\right) + \Phi\left(\frac{-y}{\tau}\right), \end{split}$$

where $y := z' - a(z') = (1 - \rho)(z' + \sigma^2/2)$. To obtain the unconditional acceptance probability, we need to take the expectation of the conditional probability with respect to z'. We note that $y \sim \mathcal{N}\left(\frac{\sigma^2}{2G}, \frac{\sigma^2}{G^2}\right)$. Hence, the unconditional probability of acceptance is

$$\int \exp\left(-y+\tau^2/2\right) \Phi\left(\frac{y-\tau^2}{\tau}\right) \mathcal{N}(y;\sigma^2/(2G),\sigma^2/G^2) dy + \int \Phi\left(\frac{-y}{\tau}\right) \mathcal{N}(y;\sigma^2/(2G),\sigma^2/G^2) dy$$
(23)

To proceed further we use the following elementary results,

$$\exp(-y)\mathcal{N}(y;a,b^2) = \exp(b^2/2 - a)\mathcal{N}(y;a-b^2,b^2)$$
(24)

$$\Phi\left(\frac{-a-c}{\sqrt{b^2+d^2}}\right) = \int \Phi\left(\frac{-y-a}{b}\right) \mathcal{N}(y;c,d^2) dy$$
(25)

$$\Phi\left(\frac{-a+c}{\sqrt{b^2+d^2}}\right) = \int \Phi\left(\frac{y-a}{b}\right) \mathcal{N}(y;c,d^2) dy.$$
(26)

Hence,

$$\begin{split} \exp\left(-y+\tau^{2}/2\right)\mathcal{N}(y;\sigma^{2}/G,\sigma^{2}/G^{2}) &= \exp(\tau^{2}/2+\sigma^{2}/2G^{2}-\sigma^{2}/G)\mathcal{N}(y;\sigma^{2}/G-\sigma^{2}/G^{2},\sigma^{2}/G^{2})\\ &= \mathcal{N}(y;\rho\sigma^{2}/G,\sigma^{2}/G^{2})\\ \int \Phi\left(\frac{y-\tau^{2}}{\tau}\right)\mathcal{N}(y;\rho\sigma^{2}/G,\sigma^{2}/G^{2})dy &= \Phi\left(\frac{\rho\sigma^{2}/G-\sigma^{2}(1-\rho^{2})}{\sqrt{\sigma^{2}/G^{2}+\sigma^{2}(1-\rho^{2})}}\right)\\ &= \Phi\left(-\frac{\sigma\sqrt{1-\rho}}{\sqrt{2}}\right)\\ \int \Phi\left(\frac{-y}{\tau}\right)\mathcal{N}(y;\sigma^{2}/G,\sigma^{2}/G^{2})dy &= \Phi\left(-\frac{\sigma\sqrt{1-\rho}}{\sqrt{2}}\right). \end{split}$$

Proof of Lemma 3. For notational simplicity, we write the proposal density $q(z|z';\rho,\sigma)$ as q(z|z'), the acceptance probability in (9) as $\alpha(z',z;\rho,\sigma)$ as $\alpha(z',z)$ and the acceptance probability $k(z'|\sigma,\rho)$, conditional on the previous iterate, as k(z'). Let $\{(\theta_j,z_j), j=1,...,M\}$ be iterates, after convergence, for the Markov chain produced by the PMMH sampling scheme. Then, the Markov transition distribution from (θ',z') to (θ,z) is

$$p(\theta', z'; d\theta, dz) = \alpha(z', z)\pi(\theta)q(z|z')d\theta dz + \left(1 - \int \alpha(z', z^*)\pi(\theta^*)q(z^*|z')d\theta^* dz^*\right)\delta_{(\theta', z')}(\theta, z)$$

$$= \alpha(z', z)\pi(\theta)q(z|z')d\theta dz + (1 - k(z'|\sigma, \rho))\delta_{(\theta', z')}(d\theta, dz),$$

 $\delta_{\theta',z'}(d\theta,dz)$ is the probability measure concentrated at (θ',z') .

Consider now the space of functions

$$\begin{split} \mathfrak{F} = & \left\{ \widetilde{\varphi} : \widetilde{\Theta} = \Theta \otimes \mathbb{R} \mapsto \mathbb{R}, \widetilde{\varphi} = \varphi(\theta) \psi(z), \pi(\varphi) := \mathbb{E}_{\theta \sim \pi(\theta)}(\varphi) = 0, \pi(\varphi^2) := \mathbb{E}_{\theta \sim \pi(\theta)}(\varphi^2) < \infty, \\ & \pi(\psi^2) := E_{z \sim \pi(z)}(\psi)^2 < \infty \right\}. \end{split}$$

We define the operator $P:\mathfrak{F}\mapsto\mathfrak{F}$ as

$$\begin{split} (P\widetilde{\varphi})(\theta,z) &:= \int \widetilde{\varphi}(\theta^*,z^*) p(\theta,z;\theta^*,z^*) d\theta^* dz^* \\ &= \pi(\varphi) \int \psi(z) \alpha(z,z^*) q(z^*|z) dz^* + \widetilde{\varphi}(\theta) (1-k(z)) \\ &= \varphi(\theta) \psi(z) (1-k(z)). \end{split}$$

as $\pi(\varphi) = 0$ by assumption. It is straightforward to check that $(P^{j}\widetilde{\varphi})(\theta, z) = \varphi(\theta)\psi(z)(1 - k(z))^{j}$ and that $(P\widetilde{\varphi})(\theta_{j-1}, z_{j-1}) = E(\widetilde{\varphi}(\theta_{j}, z_{j})|\theta_{j-1}, z_{j-1})$. Hence, $(P^{j}\varphi)(\theta_{0}, z_{0}) = \widetilde{\varphi}(\theta_{0}, z_{0})(1 - k(z_{0}))^{j}$.

We now consider $\widetilde{\varphi}(\theta, z) = \varphi(\theta)\psi(z)$ with $\psi(z) \equiv 1$ so that $\widetilde{\varphi} \in \mathfrak{F}$; suppose also that $(\theta_0, z_0) \sim \widetilde{\pi}_N$. Define $c_j := \operatorname{Cov}(\widetilde{\varphi}(\theta_j, z_j), \widetilde{\varphi}(\theta_0, z_0)) = \operatorname{Cov}(\varphi(\theta_j), \varphi(\theta_0))$. Then,

$$c_{j} = \mathbb{E} \left(\widetilde{\varphi}(\theta_{j}, z_{j}) \widetilde{\varphi}(\theta_{0}, z_{0}) \right)$$

$$= \mathbb{E}_{(\theta_{0}, z_{0}) \sim \widetilde{\pi}_{N}} \left(\mathbb{E} \left(\widetilde{\varphi}(\theta_{j}, z_{j}) | \theta_{0}, z_{0} \right) \widetilde{\varphi}(\theta_{0}, z_{0}) \right)$$

$$= \mathbb{E}_{(\theta_{0}, z_{0}) \sim \widetilde{\pi}_{N}} \left((1 - k(z_{0}))^{j} \widetilde{\varphi}(\theta_{0}, z_{0})^{2} \right)$$

$$= \mathbb{E}_{z_{0} \sim \widetilde{\pi}_{N}(z)} \left((1 - k(z_{0}))^{j} \right) \mathbb{E}_{\theta_{0} \sim \pi} \left(\varphi(\theta_{0})^{2} \right)$$

because z_0 only depends on σ by construction

$$= \mathbb{E}_{z_0 \sim \widetilde{\pi}_N(z)} \big((1 - k(z_0))^j \big) c_0.$$

The inefficiency IF is defined as

$$\mathrm{IF} = (c_0 + 2\sum_{j=1}^{\infty} c_j)/c_0 = 1 + 2\sum_{j=1}^{\infty} \mathbb{E}_{z \sim \tilde{\pi}_N(z)} \left(\left(1 - k(z)\right)^j \right) = 1 + 2\mathbb{E}_{z \sim \tilde{\pi}_N(z)} \left(\frac{1 - k(z)}{k(z)} \right)$$

as required.

Proof of Lemma 4. From Lemma 1, $\pi(z'|\sigma) = \mathcal{N}(z';\sigma^2/2,\sigma^2)$. Let $\omega := [(1-\rho)(z'+\sigma^2/2) - \tau^2]/\tau$ with $\tau = \sigma \sqrt{1-\rho^2}$. Then,

$$\omega \sim \mathcal{N}\left(-\frac{\rho\tau}{1+\rho}, \frac{1-\rho}{1+\rho}\right),$$

and we note that the variance of ω just depends on ρ . For ρ close to 1, the variance of ω is approximately 1/(2G), which is very small. Thus, ω will be concentrated close to its mean $\omega^* := -\rho \tau/(1+\rho)$. Define $p^*(\omega|\tau) := 1 - k(z'|\rho,\sigma) = \Phi(\omega+\tau) + \exp(-\omega\tau - \tau^2/2)\Phi(\omega)$. Then,

$$\operatorname{IF}(\sigma,\rho) = \int \frac{1 + p^*(\omega|\tau)}{1 - p^*(\omega|\tau)} \mathcal{N}\left(\omega; -\frac{\rho\tau}{1 + \rho}, \frac{1 - \rho}{1 + \rho}\right) d\omega.$$

It is convenient to write $IF(\sigma,\rho)$ as $IF(\tau|\rho)$, which we will optimize the computing time over τ keeping ρ fixed. Let,

$$f(\omega;\tau) := \frac{1 + p^*(\omega|\tau)}{1 - p^*(\omega|\tau)}$$

Using the 4th order Taylor series expansion of $f(w;\tau)$ at $\omega = \omega^*$, the inefficiency factor can be approximated by

$$\mathrm{IF}_{\mathrm{approx}}(\tau|\rho) = f(\omega^*|\tau) + \frac{1}{2}\frac{1-\rho}{1+\rho}f^{(2)}(\omega^*|\tau) + \frac{1}{8}\left(\frac{1-\rho}{1+\rho}\right)^2 f^{(4)}(\omega^*|\tau),$$

which is considered as a function of τ with ρ fixed. This approximation is very accurate because, as noted, the variance of ω is very small for large G. So the computing time $\operatorname{CT}(\sigma,\rho) = \operatorname{IF}(\sigma,\rho)/\sigma^{1/\varpi}$ is approximated by

$$\mathrm{CT}_{\mathrm{approx}}(\tau|\rho) = (1-\rho^2)^{\frac{1}{2\varpi}} \frac{\mathrm{IF}_{\mathrm{approx}}(\tau|\rho)}{\tau^{1/\varpi}} \propto \frac{\mathrm{IF}_{\mathrm{approx}}(\tau|\rho)}{\tau^{1/\varpi}}$$

Minimizing this term over τ , for ρ close to 1, we find that $CT_{approx}(\tau|\rho)$ is minimized at $\tau \approx 2.16$ for $\varpi = 1/2$, and at $\tau \approx 0.82$ for $\varpi \approx 3/2$. So the optimal $\sigma_{opt} \approx 2.16/\sqrt{1-\rho^2}$ for $\varpi = 1/2$ and $\sigma_{opt} \approx 0.82/\sqrt{1-\rho^2}$ for $\varpi = 3/2 - \epsilon$ with any arbitrarily small ϵ .

Then the unconditional acceptance rate (10) is

$$P(\operatorname{accept}|\rho, \sigma_{\operatorname{opt}}) = 2\left(1 - \Phi\left(\frac{\sigma_{\operatorname{opt}}\sqrt{1-\rho}}{\sqrt{2}}\right)\right)$$
$$= 2\left(1 - \Phi\left(\frac{\sigma_{\operatorname{opt}}\sqrt{1-\rho^{2}}}{\sqrt{2(1+\rho)}}\right)\right)$$
$$\approx 2\left(1 - \Phi\left(\frac{2.16}{2}\right)\right) \approx 0.28.$$

Proof of Lemma 6. The joint posterior density of θ and z in (8) can be written as $\pi(\theta, z) = \pi(\theta)\pi(z|\theta)$ with $\pi(z|\theta) \sim \mathcal{N}(\zeta_T(\theta)/2, \zeta_T(\theta))$. We have

$$\begin{split} \operatorname{Cov}(h(\theta), z|y) &= \mathbb{E}[h(\theta)z|y] - \mathbb{E}[h(\theta)|y]\mathbb{E}[z|y] \\ &= \frac{1}{2}\mathbb{E}_{\pi}[h(\theta)\zeta_{T}(\theta)] - \frac{1}{2}\mathbb{E}_{\pi}[h(\theta)]\mathbb{E}_{\pi}[\zeta_{T}(\theta)] \\ &= \frac{1}{2}\mathbb{E}_{\pi}[(h(\theta) - \mu_{h})\zeta_{T}(\theta)], \text{ with } \mu_{h} = \mathbb{E}_{\pi}[h(\theta)] \\ &\approx \frac{1}{2}\mathbb{E}_{\pi}\Big[\left(h(\theta) - \mu_{h}\right) \left(\zeta_{T}(\bar{\theta}) + \frac{\partial\zeta_{T}(\bar{\theta})}{\partial\theta'}(\theta - \bar{\theta})\right) \Big] \\ &= \frac{1}{2}\mathbb{E}_{\pi}\Big[\left(h(\theta) - \mu_{h}\right) \frac{\partial\zeta_{T}(\bar{\theta})}{\partial\theta'}(\theta - \bar{\theta}) \Big] \\ &\approx \frac{1}{2}\mathbb{E}_{\pi}\Big[\left(h(\bar{\theta}) + \frac{\partial h(\bar{\theta})}{\partial\theta'}(\theta - \bar{\theta}) - \mu_{h}\right) \frac{\partial\zeta_{T}(\bar{\theta})}{\partial\theta'}(\theta - \bar{\theta}) \Big] \\ &= \frac{1}{2}\mathbb{E}_{\pi}\Big[\left(\theta - \bar{\theta}\right)' \frac{\partial h(\bar{\theta})}{\partial\theta} \frac{\partial\zeta_{T}(\bar{\theta})}{\partial\theta'}(\theta - \bar{\theta}) \Big] \\ &= \frac{1}{2N_{T}^{2\varpi}}T \times \mathbb{E}_{\pi}\Big[\left(\theta - \bar{\theta}\right)' \frac{\partial h(\bar{\theta})}{\partial\theta} \frac{\partial\eta_{T}(\bar{\theta})}{\partial\theta'}(\theta - \bar{\theta}) \Big] \\ &\approx \frac{v}{2N_{T}^{2\varpi}}. \end{split}$$

$$\mathbb{V}(z|y) = \mathbb{E}[z^2|y] - (\mathbb{E}[z|y])^2 = \mathbb{E}_{\pi}[\frac{\zeta_T(\theta)^2}{4} + \zeta_T(\theta)] - \frac{1}{4}(\mathbb{E}_{\pi}[\zeta_T(\theta)])^2$$
$$= \frac{1}{4}\mathbb{V}_{\pi}(\zeta_T(\theta)) + \mathbb{E}_{\pi}(\zeta_T(\theta)) \approx \frac{T}{4N_T^{4\varpi}}v_\eta + \frac{T}{N_T^{2\varpi}}\mu_\eta.$$

$$\mathbb{V}(h(\theta)|y) = \mathbb{V}_{\pi}(h(\theta)) \approx \frac{v_h}{T}.$$

Hence,

$$\operatorname{Corr}(h(\theta), z|y) = \frac{\operatorname{Cov}(h(\theta), z|y)}{\sqrt{\mathbb{V}(h(\theta)|y)\mathbb{V}(z|y)}} \approx \frac{\frac{v}{2N_T^{2\varpi}}}{\sqrt{\frac{v_h}{T}(\frac{T}{4N_T^{4\varpi}}v_\eta + \frac{T}{N_T^{2\varpi}}\mu_\eta)}} = \frac{v}{\sqrt{v_h(v_\eta + 4N_T^{2\varpi}\mu_\eta)}} \to 0$$
as $T \to \infty$.

Appendix B Derivation of the expression (13) for Computing Time

The average number of particles required in each MCMC iteration to give the same accuracy in terms of variance as M iid iterates $\theta_1, \dots, \theta_M$ from $\pi(\theta)$ is proportional to

$$\frac{1}{M} \sum_{i=1}^{M} \sum_{k=1}^{G} N_k(\theta_i) \mathrm{IF}(\sigma, \rho) = \frac{1}{M} \sum_{i=1}^{M} \sum_{k=1}^{G} \frac{G^{\frac{1}{2\varpi}} \gamma_{(k)}^{1/\varpi}(\theta_i)}{\sigma^{1/\varpi}} \mathrm{IF}(\sigma, \rho) \rightarrow \left(G^{\frac{1}{2\varpi}} \sum_{k=1}^{G} \overline{\gamma_{(k)}^{1/\varpi}} \right) \frac{\mathrm{IF}(\sigma, \rho)}{\sigma^{1/\varpi}}$$

as $M \to \infty$, where $\overline{\gamma_{(k)}^{1/\varpi}} = \mathbb{E}_{\theta \sim \pi}(\gamma_{(k)}^{1/\varpi}(\theta))$. The factor in the brackets are independent of σ^2 , hence the computing time is proportional to $\operatorname{CT} = \frac{\operatorname{IF}(\sigma, \rho)}{\sigma^{1/\varpi}}$.

This figure "ARplainKDEBlocking1.png" is available in "png" format from:

This figure "ARsteadyKDEBlocking1.png" is available in "png" format from:

This figure "ARplainKDEBlocking2.png" is available in "png" format from:

This figure "ARsteadyKDEBlocking2.png" is available in "png" format from: